A q-enumeration of lozenge tilings of a hexagon with three dents

Tri Lai^{*}

Institute for Mathematics and its Applications University of Minnesota Minneapolis, MN 55455

email: tmlai@ima.umn.edu

website: http://www.ima.umn.edu/~tmlai/

Mathematics Subject Classifications: 05A15, 05C30, 05C70

Abstract

We q-enumerate lozenge tilings of a hexagon with three bowtie-shaped regions have been removed from three non-consecutive sides. The unweighted version of the result generalizes a problem posed by James Propp on enumeration of lozenge tilings of a hexagon of side-lengths 2n, 2n + 3, 2n, 2n + 3, 2n, 2n + 3 (in cyclic order) with the central unit triangles on the (2n + 3)-sides removed.

Keywords: perfect matching, lozenge tiling, dual graph, graphical condensation.

1 Introduction

A plane partition is a rectangular array of non-negative integers so that all rows are weakly decreasing from left to right and all columns are weakly decreasing from top to bottom. Plane partitions having a rows and b columns with entries at most c are usually identified with their 3-D interpretations—piles of unit cubes fitting in an $a \times b \times c$ box. The latter are in bijection with the lozenge tilings of a semi-regular hexagon of side-lengths a, b, c, a, b, c (in clockwise order, starting from the northwest side) on the triangular lattice, denoted by Hex(a, b, c). Here, a lozenge is a union of any two unit equilateral triangles sharing an edge; and a lozenge tiling of a region¹ is a covering of the region by lozenges so that there are no gaps or overlaps. The volume (or the norm) of the plane partition π is defined to be the sum of all its entries, and denoted by $|\pi|$.

Let q be an indeterminate. The q-integer is defined by $[n]_q := 1+q+q^2+q^{n-1}$. We also define the q-factorial $[n]_q! := [1]_q[2]_q \dots [n]_q$, and the q-hyperfactorial $H_q(n) := [0]_q! [1]_q! \dots [n-1]_q!$. MacMahon's classical theorem [Ma] states that

$$\sum_{\pi} q^{|\pi|} = \frac{\mathrm{H}_q(a) \,\mathrm{H}_q(b) \,\mathrm{H}_q(c) \,\mathrm{H}_q(a+b+c)}{\mathrm{H}_q(a+b) \,\mathrm{H}_q(b+c) \,\mathrm{H}_q(c+a)},\tag{1.1}$$

^{*}This research was supported in part by the Institute for Mathematics and its Applications with funds provided by the National Science Foundation (grant no. DMS-0931945).

¹The regions considered in our paper are always finite connected regions on the triangular lattice.

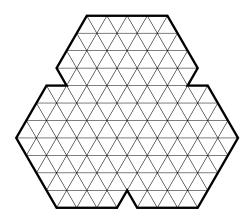


Figure 1.1: A hexagon of side-length 4, 7, 4, 7, 4, 7 with three central unit triangles removed from the 7-sides.

where the sum of the left-hand side is taken over all plane partitions π fitting in an $a \times b \times c$ box.

The q = 1 specialization of MacMahon's theorem is equivalent to the fact that the number of lozenge tilings of the hexagon Hex(a, b, c) is equal to

$$\frac{\mathrm{H}(a)\,\mathrm{H}(b)\,\mathrm{H}(c)\,\mathrm{H}(a+b+c)}{\mathrm{H}(a+b)\,\mathrm{H}(b+c)\,\mathrm{H}(c+a)},\tag{1.2}$$

where $H(n) = H_1(n) = 0!1! \dots (n-1)!$ is the ordinary hyperfactorial. The theorem of MacMahon inspired a large body of work, focusing on enumeration of lozenge tilings of hexagons with defects (see e.g. [Ci98, Ci05, CF14, CF15, CK, CLP, Ei, CEKZ, HG], or the references in [Pr99, Pr15] for a more extensive list). Put differently, the MacMahon's theorem give a *q*-enumeration of lozenge tilings of a semi-regular hexagon. However, such *q*-enumerations are *rare* in the domain of enumeration of lozenge tilings. Together with the related work [La14], this paper gives such a rare *q*-enumeration.

In 1999, James Propp [**Pr99**] published a list of 32 open problems in the field of enumeration of tilings (equivalently, perfect matchings). Problem 3 on this list asks for the number of lozenge of tilings of a hexagon of side-lengths² 2n + 3, 2n, 2n + 3, 2n, 2n + 3, 2n, where three central unit triangles have been removed from its long sides (see Figure 1.1 for the case when n = 2). Theresia Eisenkölbl [Ei] solved and generalized this problem by computing the number of lozenge tilings of a hexagon with side-lengths a, b + 3, c, a + 3, b, c + 3, where an arbitrary unit triangle has been removed from each of the (a+3)-, (b+3)- and (c+3)-sides. Her proof uses non-intersecting lattice paths, determinants, and the Desnanot-Jacobi determinant identity [Mu, pp. 136-149] (sometimes mentioned as *Dodgson condensation* [Dod]).

One can view the unit triangles removed in the Propp's problem as triangular dent of size 1. In this paper, we consider a more general situation when our hexagon has three triangular dents of *arbitrary* sizes on three non-consecutive sides. Moreover, these triangular dents can be extended to bowtie-shaped dents consisting of two adjacent triangles as follows.

Assume that a, b, c, d, e, f, x, y, z are 9 non-negative integers. We consider the hexagon of side-lengths z + x + a + b + c, x + y + d + e + f, y + z + a + b + c, z + x + d + e + f, x + y + a + b + c,

 $^{^{2}}$ From now on, we always list the side-lengths of a hexagon in clockwise order, starting from the northwest side.

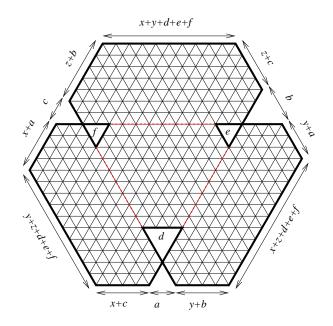


Figure 1.2: A hexagon with three bowtie-shaped dents on three non-consecutive sides.

y + z + d + e + f. Next, we remove three bowties along the northeast, south and northwest sides of the hexagon at the locations specified as in Figure 1.2 (for the case of $a = 2, b = 3, c = 2, d = \begin{pmatrix} x & y & z \end{pmatrix}$

$$3, e = 2, f = 2, x = 2, y = 1, z = 2$$
). We denote by $F\begin{pmatrix} a & b & c \\ d & e & f \end{pmatrix}$ the resulting region.

We call the common vertex of two triangles in a bowtie the *center* of the bowtie. We notice that the centers of the three bowtie-shaped dents in our F-type region are always the vertices of a down-pointing equilateral triangle of side-length x + y + z + d + e + f (indicated by the dotted triangle in Figure 1.2).

Theorem 1.1. For non-negative integers a, b, c, d, e, f, x, y, z, the number of lozenge tilings $\begin{pmatrix} x & y & z \end{pmatrix}$

of the region $F\begin{pmatrix} x & y & z \\ a & b & c \\ d & e & f \end{pmatrix}$ is equal to

$$\frac{\mathrm{H}(x) \mathrm{H}(y) \mathrm{H}(z) \mathrm{H}(a)^{2} \mathrm{H}(b)^{2} \mathrm{H}(c)^{2} \mathrm{H}(d) \mathrm{H}(e) \mathrm{H}(f) \mathrm{H}(d+e+f+x+y+z)^{4}}{\mathrm{H}(a+d) \mathrm{H}(b+e) \mathrm{H}(c+f) \mathrm{H}(d+e+x+y+z) \mathrm{H}(e+f+x+y+z) \mathrm{H}(f+d+x+y+z)} \\ \times \frac{\mathrm{H}(A+2x+2y+2z) \mathrm{H}(A+x+y+z)^{2}}{\mathrm{H}(A+2x+y+z) \mathrm{H}(A+x+2y+z) \mathrm{H}(A+x+y+2z)} \\ \times \frac{\mathrm{H}(a+b+d+e+x+y+z) \mathrm{H}(A+x+2y+z) \mathrm{H}(a+c+d+f+x+y+z) \mathrm{H}(b+c+e+f+x+y+z)^{2}}{\mathrm{H}(a+d+e+f+x+y+z)^{2} \mathrm{H}(b+d+e+f+x+y+z)^{2} \mathrm{H}(c+d+e+f+x+y+z)^{2}} \\ \times \frac{\mathrm{H}(a+d+e+f+x+y+z) \mathrm{H}(b+e+y+z) \mathrm{H}(c+f+z+x)}{\mathrm{H}(a+b+y) \mathrm{H}(b+c+z) \mathrm{H}(c+a+x)} \\ \times \frac{\mathrm{H}(A-a+x+y+2z) \mathrm{H}(A-b+2x+y+z) \mathrm{H}(A-c+x+2y+z)}{\mathrm{H}(b+c+e+f+x+y+2z) \mathrm{H}(c+a+d+f+2x+y+z) \mathrm{H}(a+b+d+e+x+2y+z)}, \quad (1.3)$$

where A = a + b + c + d + e + f.

By letting x = y = n, a = b = c = 1 and d = e = f = 0 in Theorem 1.1, we obtain the

solution of the Propp's problem. Moreover, the region $F\begin{pmatrix} x & y & z \\ 0 & 0 & 0 \\ d & 0 & 0 \end{pmatrix}$ has several lozenges on

the base that are forced to be in any tiling. By removing these forced lozenges, we obtain a semi-regular hexagon Hex(z + x, x + y + d, y + z) that has the same number of tilings as the original *F*-type region. Therefore, Theorem 1.1 implies MacMahon's tiling formula (1.2).

Next, we consider a q-analogue of Theorem 1.1 as follows.

Similar to the case of semi-regular hexagons, the lozenge tilings of our *F*-type region can also be viewed as piles of unit cubes fitting in a *compound box* $\mathcal{B} := \mathcal{B}\begin{pmatrix} x & y & z \\ a & b & c \\ d & e & f \end{pmatrix}$ consisting

of 10 non-overlapping component (rectangular) boxes B_1, B_2, \ldots, B_{10} (see Figure 1.3(a)). More precise, Figure 1.3(b) gives a 3-D picture of the compound box \mathcal{B} by showing the empty pile; the bases of the component boxes B_i 's are labelled by $1, 2, \ldots, 10$. If two component boxes B_i and B_j are adjacent, we remove the common portion of their faces to make them connected. The connectivity of the component boxes in \mathcal{B} is illustrated by the graph in Figure 1.3(c): the vertices are B_i 's, and the edges connect precisely two adjacent component boxes. One more way to determine precisely the structure of the component box \mathcal{B} is to project it on the **Oij** plane (see Figure 1.3(d)). In this projection, each component box B_i is represented by the rectangle *i* associated with a pair of integers (s, t), where *s* is the level of the base of the box and *t* is its height. We notice that the rectangles corresponding to B_3 and B_6 are overlapped (shown by the shaded area in Figure 1.3(d)), but the boxes themselves are not overlapped (the base of B_6 is above the top of B_3).

We call the latter piles of unit cubes generalized plane partitions (or GPPs), since they satisfy the same monotonicity as the ordinary plane partitions: the tops of the columns (shown as right lozenges in Figure 1.3(a)) are weakly decreasing along \overrightarrow{Oi} and \overrightarrow{Oj} . We also use the notation $|\pi|$ for the volume of the GPP π .

Similar to MacMahon's classical theorem, we have a simple product formula for the generating function of (the volume of) the GPPs.

Theorem 1.2. For non-negative integers a, b, c, d, e, f, x, y, z

$$\begin{split} &\sum_{\pi} q^{|\pi|} = \\ &= \frac{\mathrm{H}_q(x) \,\mathrm{H}_q(y) \,\mathrm{H}_q(z) \,\mathrm{H}_q(a)^2 \,\mathrm{H}_q(b)^2 \,\mathrm{H}_q(c)^2 \,\mathrm{H}_q(d) \,\mathrm{H}_q(e) \,\mathrm{H}_q(f) \,\mathrm{H}_q(d+e+f+x+y+z)^4}{\mathrm{H}_q(a+d) \,\mathrm{H}_q(b+e) \,\mathrm{H}_q(c+f) \,\mathrm{H}_q(d+e+x+y+z) \,\mathrm{H}_q(e+f+x+y+z) \,\mathrm{H}_q(f+d+x+y+z)} \\ &\times \frac{\mathrm{H}_q(A+2x+2y+2z) \,\mathrm{H}_q(A+x+y+z)^2}{\mathrm{H}_q(A+2x+y+z) \,\mathrm{H}_q(A+x+2y+z) \,\mathrm{H}_q(A+x+y+2z)} \\ &\times \frac{\mathrm{H}_q(a+b+d+e+x+y+z) \,\mathrm{H}_q(a+c+d+f+x+y+z) \,\mathrm{H}_q(b+c+e+f+x+y+z)}{\mathrm{H}_q(a+d+e+f+x+y+z)^2 \,\mathrm{H}_q(b+d+e+f+x+y+z)^2 \,\mathrm{H}_q(c+d+e+f+x+y+z)^2} \\ &\times \frac{\mathrm{H}_q(a+d+e+f+x+y+z) \,\mathrm{H}_q(b+e+y+z) \,\mathrm{H}_q(c+f+z+x)}{\mathrm{H}_q(a+d+x+y) \,\mathrm{H}_q(b+c+z) \,\mathrm{H}_q(c+f+z+x)} \\ &\times \frac{\mathrm{H}_q(A-a+x+y+2z) \,\mathrm{H}_q(c+f+z+x)}{\mathrm{H}_q(a+b+d+e+x+y+z) \,\mathrm{H}_q(c+a+d+f+2x+y+z) \,\mathrm{H}_q(a+b+d+e+x+2y+z)}, \ (1.4) \end{split}$$

where the sum on the left-hand side is taken over all GPPs π fitting in the compound box

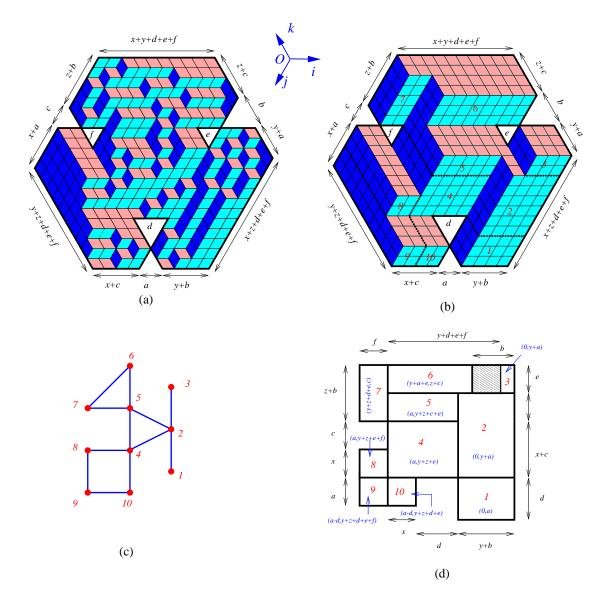


Figure 1.3: (a) Viewing a tiling of a F-type region as a pile of cubes in fitting in a compound box \mathcal{B} . (b) The empty pile — a 3-D picture of the compound box \mathcal{B} . (c) The connectivity of the component boxes B_i 's in \mathcal{B} . (d) The projection of the compound box \mathcal{B} on the **Oij** plane.

$$\mathcal{B}\begin{pmatrix} x & y & z \\ a & b & c \\ d & e & f \end{pmatrix}, and where A = a + b + c + d + e + f.$$

The goal of this paper is to prove Theorem 1.2 by using Kuo's graphical condensation method, or simply *Kuo condensation*. The method was introduced by Eric H. Kuo [Ku04] in his elegant proof of the well-known Aztec diamond theorem by Elkies, Kuperberg, Larsen and Propp [EKLM1, EKLM2]. Kuo condensation has become a powerful tool in enumeration of tilings. We refer the reader to e.g. [YYZ, YZ, Ku06, Sp, Ci15, Fu] for various aspects and generalizations of Kuo condensation; and e.g. [CK, CL, CF14, CF15, KW, La15a, La15b, La15c, La14, LMNT, Zh] for recent applications of the method.

The rest of the paper is organized as follows. In Section 2, we quote several fundamental results, which will be employed in our proofs. Section 3 is devoted to the q-enumerations of lozenge tilings of two new families of dented hexagons. These q-enumerations are the key of the proof of Theorem 1.2 in Section 4. We will show a consequence of Theorem 1.1 in enumeration of (ordinary) plane partitions with certain constrains in Section 5. Finally, we conclude the paper by giving serval remarks.

2 Preliminaries

A perfect matching of a graph G is a collection of disjoint edges covering all vertices of G. The dual graph of a region R is the graph whose vertices are unit triangles in R and whose edges connect precisely two unit triangles sharing an edge. Each edge of the dual graph carries the same weight as the corresponding lozenge in the region. The tilings of a region can be identified with the perfect matchings of its dual graph. The weight of a perfect matching is the product of the weights of its edges. The sum of the weights of all perfect matchings in G is called the matching generating function of G, and denoted by M(G). We define similarly the tiling generating function M(R) of the weighted region R.

A forced lozenge in a region R is a lozenge contained in any tiling of R. Assume that we remove several forced lozenges $l_1, l_2 \ldots, l_n$ from the region R, and denote by R' the resulting region. Then one readily obtains that

$$M(R) = M(R') \prod_{i=1}^{n} wt(l_i),$$
 (2.1)

where $wt(l_i)$ is the weight of the lozenge l_i . The equality (2.1) will be employed often in our proofs.

It is easy to see that if a region R admits a tiling, then the numbers of up-pointing and downpointing unit triangles in R are equal. If a region R satisfies the above balancing condition, we say that R is *balanced*. We have the following generalization of (2.1):

Lemma 2.1 (Region Splitting Lemma). Let R be a balanced region. Assume that a sub-region Q of R satisfies the following two conditions:

(i) (Separating Condition) There is only one type of unit triangles (up-pointing or downpointing unit triangles) running along each side of the border between Q and R - Q.

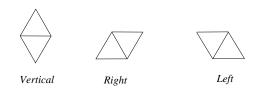


Figure 2.1: Three orientations of lozenges.

(*ii*) (Balancing Condition) Q is balanced.

Then

$$M(R) = M(Q) M(R - Q).$$
(2.2)

Proof. Let G be the dual graph of R, and H the dual graph of Q. Then H satisfies the conditions in [La14, Lemma 3.6(a)], so M(G) = M(H) M(G - H). Then (2.2) follows.

The following Kuo's theorems are the key of our proofs.

Theorem 2.2 (Theorem 5.1 in [Ku04]). Let $G = (V_1, V_2, E)$ be a (weighted) bipartite planar graph in which $|V_1| = |V_2|$. Assume that u, v, w, s are four vertices appearing in a cyclic order on a face of G so that $u, w \in V_1$ and $v, s \in V_2$. Then

$$M(G) M(G - \{u, v, w, s\}) = M(G - \{u, v\}) M(G - \{w, s\}) + M(G - \{u, s\}) M(G - \{v, w\}).$$
(2.3)

Theorem 2.3 (Theorem 5.3 in [Ku04]). Let $G = (V_1, V_2, E)$ be a (weighted) bipartite planar graph in which $|V_1| = |V_2| + 1$. Assume that u, v, w, s are four vertices appearing in a cyclic order on a face of G so that $u, v, w \in V_1$ and $s \in V_2$. Then

$$M(G-\{v\})M(G-\{u,w,s\}) = M(G-\{u\})M(G-\{v,w,s\}) + M(G-\{w\})M(G-\{v,w,s\}).$$
(2.4)

The GPPs fitting in the compound box $\mathcal{B} = \mathcal{B} \begin{pmatrix} x & y & z \\ a & b & c \\ d & e & f \end{pmatrix}$ yields a natural *q*-weight assignment on the tilings of the region $F = F \begin{pmatrix} x & y & z \\ a & b & c \\ d & e & f \end{pmatrix}$ as follows. View each lozenge tiling *T* of *F*

as a pile of unit cubes π_T (i.e. a GPP). Each right lozenge is now the top of a column of unit cubes in π_T . Assign to each right lozenge in T a weight q^x , where x is the number of unit cubes in the corresponding column. In particular, the weight of T is exactly $q^{|\pi_T|}$. We denote by wt_0 this weight assignment (see Figure 2.2(a)).

Besides the natural q-weight assignment, we consider the following two q-weight assignments. In both weight assignments, all left and vertical lozenges are weighted by 1. The right lozenges are weighted as below:

- (1) Assignment 1. Each right lozenge is weighted by q^l , where l is the distance between its left side and the southeast side of the region.
- (2) Assignment 2. Each right lozenge is weighted by q^k , where k is the distance between its top and the base of the region.

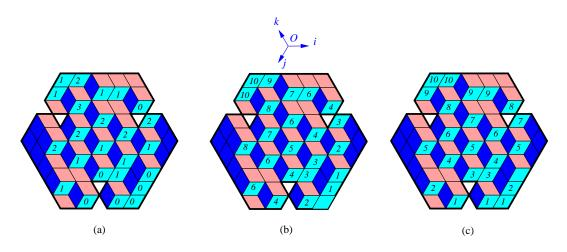


Figure 2.2: Three q-weight assignments of a lozenges in a sample tiling of a F-type region: (a) wt_0 , (b) wt_1 , (c) wt_2 . The right lozenges with label l have weight q^l .

We denote by wt_1 and wt_2 the above weight assignments. Figure 2.2 shows the three q-weight assignments for a sample tiling of the region $F\begin{pmatrix} 1 & 1 & 1 \\ 1 & 1 & 1 \\ 1 & 1 & 1 \end{pmatrix}$. Unlike wt_0 , the weight assignments wt_1 and wt_2 are independent from the choice of the tiling T of F. Thus, wt_1 and wt_2 can be applied to any hexagon with defects. Hereafter, we use the notation $wt_i(T)$ and $M_i(F)$ for the weight of the tiling T and the tiling generating function of F corresponding to the weight

assignment wt_i , for i = 0, 1, 2. In the next part of this section, we will show that the two assignments wt_1 and wt_2 are the same up to a multiplicative factor.

We define two 9-variable functions from $\mathbb{Z}_{\geq 0}^9$ to $\mathbb{Z}_{\geq 0}$ as follows:

$$\begin{aligned} \mathbf{g} &= \mathbf{g} \begin{pmatrix} x & y & z \\ a & b & c \\ d & e & f \end{pmatrix} \\ &:= (x+z+d+f) \begin{pmatrix} y+b+1 \\ 2 \end{pmatrix} + e \begin{pmatrix} b+1 \\ 2 \end{pmatrix} + a(c+x)(a+b+y) + a \begin{pmatrix} x+c+1 \\ 2 \end{pmatrix} \\ &+ (x+d)(a+b+y)(f+x+z) + (x+z+f) \begin{pmatrix} d+x+1 \\ 2 \end{pmatrix} + b(d+e+x+y)(a+b+y) \\ &+ b \begin{pmatrix} x+y+d+e+1 \\ 2 \end{pmatrix} + f(z+b)(a+b+d+e+x+2y+z) + (z+b) \begin{pmatrix} f+1 \\ 2 \end{pmatrix} \\ &+ xc(a+b+d+x+y) + x \begin{pmatrix} c+1 \\ 2 \end{pmatrix} \end{aligned}$$
(2.5)

and

$$\mathbf{h} = \mathbf{h} \begin{pmatrix} x & y & z \\ a & b & c \\ d & e & f \end{pmatrix}$$

$$:= b \begin{pmatrix} x+z+d+e+f+1 \\ 2 \end{pmatrix} + y \begin{pmatrix} x+z+d+f+1 \\ 2 \end{pmatrix} + (x+c) \begin{pmatrix} a+1 \\ 2 \end{pmatrix} + xc(a+d) + c \begin{pmatrix} x+1 \\ 2 \end{pmatrix}$$

$$+ (x+d) \begin{pmatrix} x+z+f+1 \\ 2 \end{pmatrix} + (x+d)(x+z+f)(a+d) + f \begin{pmatrix} b+z+1 \\ 2 \end{pmatrix} + (x+y+d+e) \begin{pmatrix} b+1 \\ 2 \end{pmatrix}$$

$$+ f(z+b)(x+y+z+a+d+e+f) + b(x+y+z+a+d+e+f)(x+y+d+e).$$

$$(2.6)$$

Proposition 2.4. For any non-negative integers a, b, c, d, e, f, x, y, z

$$M_1 \left(F \begin{pmatrix} x & y & z \\ a & b & c \\ d & e & f \end{pmatrix} \right) = q^g \sum_{\pi} q^{|\pi|}$$
(2.7)

and

$$M_2 \left(F \begin{pmatrix} x & y & z \\ a & b & c \\ d & e & f \end{pmatrix} \right) = q^h \sum_{\pi} q^{|\pi|}, \qquad (2.8)$$

where the sums are taken over all GPPs π fitting in the compound box $\mathcal{B} := \mathcal{B}\begin{pmatrix} x & y & z \\ a & b & c \\ d & e & f \end{pmatrix}$.

The proof of Proposition 2.4 follows the lines of the proof of Proposition 3.1 in [La14].

Proof. We assume that the component box B_i $(1 \le i \le 10)$ in the compound box \mathcal{B} has size $a_i \times b_i \times c_i$ (where a_i, b_i, c_i can be determined explicitly from Figure 1.3(d)). The base of B_i is pictured by an $a_i \times b_i$ parallelogram P_i as in Figure 1.3(b). Assume that the southeast side of P_i is x_i units to the left of the southeast side of F, and that the bottom of P_i is y_i units above the bottom of the region F (we can get exactly the formulas of x_i and y_i from Figure 1.3(b)).

Let T be any lozenge tiling of F. View T as a pile of unit cubes (i.e. a GPP) $\pi = \pi_T$. Divide π into 10 disjoint sub-piles π_i 's fitting respectively in the component boxes B_i 's, for i = 1, 2, ..., 10. Each sub-pile π_i in turn yields a lozenge tiling T_i of the hexagon $Hex(a_i, b_i, c_i)$ (see Figure 2.3(a) for an example).

Assume that the tiling T is weighted by wt_1 . This weight assignment yields a weight assignment for the lozenges in the tiling T_i , for i = 1, 2, ..., 10. In particular, each right lozenge in T_i is weighted by q^{x_i+l} , where l is the distance between the left side of the lozenge and the southeast side of the hexagon $Hex(a_i, b_i, c_i)$; and all left and vertical lozenges are weighted by 1. Encode the tiling T_i as a family of b_i disjoint lozenge-paths connecting the top and the bottom of the hexagon (see Figure 2.3(b)). Dividing the weight of each right lozenge on the lozenge-path j (from right to left) in T_i by q^{x_i+j} , for i = 1, 2, ..., 10 and $j = 1, 2, ..., b_i$, we get back the weight assignment wt_0 on the tiling T. Since the end points of the lozenge-paths in each tiling T_i are

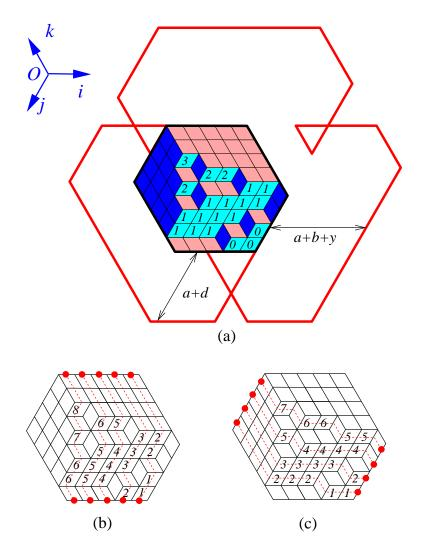


Figure 2.3: (a) The sub-pile π_4 corresponding to the tiling in Figure 1.3(a). (b) Encoding T_4 as a family of b_4 disjoint lozenge-paths. (c) Encoding T_4 as an a_4 -tuple of disjoint lozenge-paths.

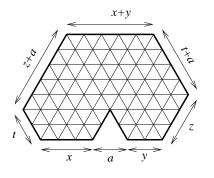


Figure 2.4: The region $K_2(3, 2, 3, 2)$.

fixed, each of the above lozenge-path has exactly a_i right lozenges. Thus, the weight changing gives

$$\frac{\operatorname{wt}_1(T)}{\operatorname{wt}_0(T)} = \frac{\operatorname{wt}_1(T)}{q^{|\pi|}} = q^{\sum_{i=1}^{10} a_i b_i x_i + a_i b_i (b_i + 1)/2}.$$
(2.9)

Next, we assume that the tiling T is weighted by wt_2 . We now encode each tiling T_i of $Hex(a_i, b_i, c_i)$ as an a_i -tuple of disjoint lozenge-paths connecting the northwest and the southeast sides of the hexagon (illustrated in Figure 2.3(b)). By dividing the weight of each right lozenge on the lozenge-path j (from bottom to top) of each tiling T_i by q^{y_i+j} , for i = 1, 2, ..., 10 and $j = 1, 2, ..., a_i$, we also get back the weight assignment wt_0 of T. Similar to the case of wt_1 , we obtain

$$\frac{\operatorname{wt}_2(T)}{wt_0(T)} = \frac{\operatorname{wt}_2(T)}{q^{|\pi|}} = q^{\sum_{i=1}^{10} a_i b_i y_i + b_i a_i (a_i + 1)/2}.$$
(2.10)

From Figures 1.3(b) and (d), one gets the formulas for a_i, b_i, x_i, y_i in terms of the 9 parameters a, b, c, d, e, f, x, y, z. Plugging these formulas into (2.9) and (2.10), we get respectively (2.7) and (2.8).

Apply the arguments in the above proof to the case when the compound box consists of a single component box, and using MacMahon's theorem, we get the following corollary.

Corollary 2.5. For any non-negative integers a, b, c

$$M_1(Hex(a, b, c)) = q^{ab(b+1)/2} \frac{H_q(a) H_q(b) H_q(c) H_q(a+b+c)}{H_q(a+b) H_q(b+c) H_q(c+a)}$$
(2.11)

and

$$M_2\left(Hex(a,b,c)\right) = q^{ba(a+1)/2} \frac{H_q(a) H_q(b) H_q(c) H_q(a+b+c)}{H_q(a+b) H_q(b+c) H_q(c+a)}.$$
(2.12)

This corollary was also introduced as Corollary 3.2 in [La14].

We remove an equilateral triangle of side-length a from the south side of a hexagon with side-lengths z + a, x + y, t + a, z, x + y + a, t as in Figure 2.4. Denote by $K_a(x, y, z, t)$ the resulting region. The following result was proven in [Lai15d, Lemma 3.3], based on a well-known bijection between the lozenge tilings of a K-type region and column-strict plane partitions (see e.g. [CLP] and [CS]), and the explicit formula of the generating function of the column-strict plane partitions (see e.g. [St, pp. 374–375]).

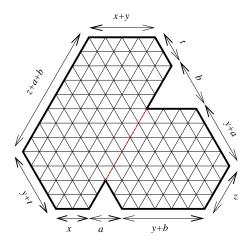


Figure 3.1: The hexagon with two triangular dents $Q_{2,3}(2,2,3,2)$.

Lemma 2.6. For any non-negative integers a, x, y, z, t

$$M_{2}(K_{a}(x, y, z, t)) = q^{y\binom{z+1}{2} + x\binom{z+a+1}{2}} \frac{H_{q}(a) H_{q}(x) H_{q}(y) H_{q}(z) H_{q}(t)}{H_{q}(a+x) H_{q}(a+y) H_{q}(y+z) H_{q}(t+x)} \times \frac{H_{q}(a+x+y) H_{q}(a+y+z) H_{q}(a+t+x) H_{q}(a+x+y+z+t)}{H_{q}(a+x+y+z) H_{q}(a+x+y+t) H_{q}(a+z+t)}.$$
 (2.13)

3 Two new families of hexagons with dents

In this section we q-enumerate lozenge tilings of two new hexagons with dents. We need these q-enumerations for the proof of Theorem 1.2 in the next section.

Starting with a hexagon of side-lengths z + a + b, x + y, y + t + a + b, z, x + y + a + b, y + t, we remove an *a*-triangle along the south side and a *b*-triangle along the northeast side of the hexagon as in Figure 3.1. Denote by $Q_{a,b}(x, y, z, t)$ the resulting region. We note that the left sides of the two triangular dents in our region are always on the same lattice line (illustrated by the dotted line in Figure 3.1).

Similar to the case of F-type regions, the lozenge tilings of $Q_{a,b}(x, y, z, t)$ are in bijection with the piles³ of unit cubes fitting in the compound box $\mathcal{C} := \mathcal{C}_{a,b}(x, y, z, t)$ (see Figure 3.2(a)). To precise, the box \mathcal{C} consists of 4 component (rectangular) boxes C_1, C_2, C_3, C_4 , whose bases are labelled by 1, 2, 3, 4 as in Figure 3.2(b). Figure 3.2(c) presents the projection of the box \mathcal{C} on the **Oij** plane. Finally, the connectivity of the component boxes in \mathcal{C} is shown in 3.2(d). Here we still use the notation $|\pi|$ for the volume of a pile of unit cubes π .

³Hereafter, we always assume that all piles of unit cubes have the same monotonicity as the GPPs.

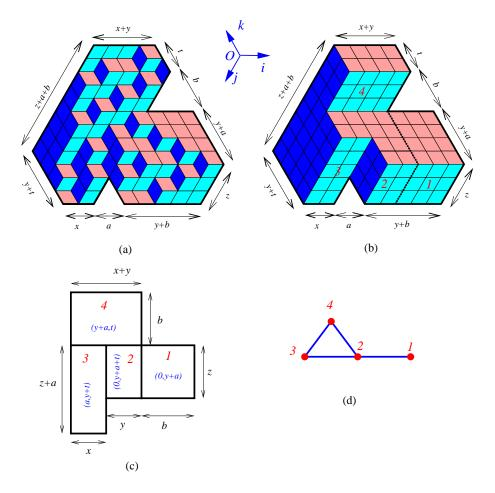


Figure 3.2: (a) Viewing a lozenge tiling of the region $Q_{a,b}(x, y, z, t)$ as a pile of unit cubes fitting in the compound box C. (b) The 3-D picture of the compound box C. (c) The projection of the box C on the **Oij** plane. (d) The connectivity of the component boxes in C.

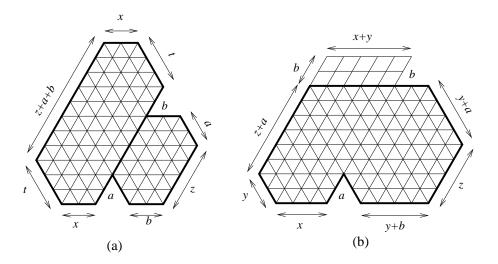


Figure 3.3: The base cases when (a) y = 0 and (b) t = 0 in the proof of Theorem 3.1.

Theorem 3.1. For non-negative integers a, b, x, y, z, t

$$q^{E} \sum_{\pi} q^{|\pi|} = M_{2} \left(Q_{a,b}(x, y, z, t) \right)$$

$$= q^{E} \frac{H_{q}(x) H_{q}(y) H_{q}(z) H_{q}(t) H_{q}(a) H_{q}(b)}{H_{q}(a + x) H_{q}(b + t) H_{q}(a + b + y)}$$

$$\times \frac{H_{q}(a + b + x + 2y + z + t) H_{q}(a + b + x + 2y + t) H_{q}(a + b + x + y + t)}{H_{q}(a + b + y + z + t) H_{q}(a + b + x + 2y + t) H_{q}(a + b + x + y + z)}$$

$$\times \frac{H_{q}(a + x + y) H_{q}(b + y + t) H_{q}(a + b + y + t)^{2}}{H_{q}(x + y + t) H_{q}(a + y + z) H_{q}(b + y + z)},$$
(3.1)

where

$$E = (y+b)\binom{z+1}{2} + x\binom{a+z+1}{2} + b(x+y)(a+y+z) + (x+y)\binom{b+1}{2}$$

and where the sum is taken over all piles π fitting in the compound box C.

Proof. First, by the same arguments as in the proof of Proposition 2.4, we have for any tiling T of the region $Q := Q_{a,b}(x, y, z, t)$:

$$\operatorname{wt}_{2}(T)/q^{|\pi_{T}|} = q^{\sum_{i=1}^{4} a_{i}b_{i}y_{i} + b_{i}a_{i}(a_{i}+1)/2},$$
(3.2)

where the component box C_i of C has size $a_i \times b_i \times c_i$, and the base P_i of C_i is y_i units above the base of the region in Figure 3.2(b). Obtaining the formulas for a_i, b_i, y_i in terms of a, b, x, y, z, t from Figure 3.2, and summing the equation (3.2) over all tilings T of Q, we get

$$M_2(Q) / \sum_{\pi} q^{|\pi|} = q^E.$$
 (3.3)

This means that we only need to prove the second equal sign in (3.1).

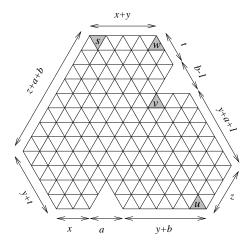


Figure 3.4: How we apply Kuo condensation to a Q-type region.

Next, we prove the second equal sign in (3.1) by induction on y + t + 2b. Our base cases are the situations when at least one of the three parameters b, y, t is equal to 0.

Assume that our region Q is weighted by wt₂. If b = 0, our region is exactly a K-type region in Lemma 2.6, and the second equal sign in (3.1) follows. If y = 0, Region-splitting Lemma 2.1 gives us

$$M_2(Q_{a,b}(x,0,z,t)) = M_2(Hex(z+a+b,x,t)) M_2(Hex(z,b,a))$$
(3.4)

(see Figure 3.3(a)). Then the second equal sign of (3.1) follows from Corollary 2.5. If t = 0, there are several forced right lozenges on the top of our region as in Figure 3.3(b). By removing these forced lozenges, we obtain a K-type region weighted by wt_2 . Collecting the weights of those forced lozenges, we get

$$M_2\left(Q_{a,b,}(x,y,z,0)\right) = q^{b(x+y)(y+z+a)+(x+y)\binom{b+1}{2}} M_2\left(K_a(x,y+b,z,y)\right),\tag{3.5}$$

and the second equal sign in (3.1) follows from Lemma 2.6 again.

For the induction step, we assume that b, t, y > 0, and that (3.1) holds for any Q-type regions in which the sum of the y-parameter, the t-parameter, and twice the b-parameter is strictly less than y + t + 2b.

We apply Kuo's Theorem 2.3 to the dual graph G of the region R weighted by wt₂, where R is the region obtained from the region $Q_{a,b}(x, y, z, t)$ by adding a band of 2b - 1 unit triangles along the bottom of the *b*-hole (see Figure 3.4). The unit triangles corresponding to the four vertices u, v, w, s are illustrated as the four shaded unit triangles in Figure 3.4. In particular, the bottommost shaded unit triangle corresponds to u, and the unit triangles corresponding to v, w, s are the next shaded unit triangles when we move counter-clockwise from the bottommost one. By collecting the weights of the lozenges forced by the removal of the shaded unit triangles as in Figures 3.5(a)-(f), we have respectively

$$M(G - \{v\}) = M_2 \left(Q_{a,b}(x, y, z, t) \right), \tag{3.6}$$

$$\mathcal{M}(G - \{u, w, s\}) = q^{(x+y-1)(y+z+t+a+b)} \mathcal{M}_2(Q_{a,b-1}(x, y, z+1, t-1)),$$
(3.7)

$$M(G - \{u\}) = M_2 \left(Q_{a,b-1}(x, y, z+1, t) \right), \tag{3.8}$$

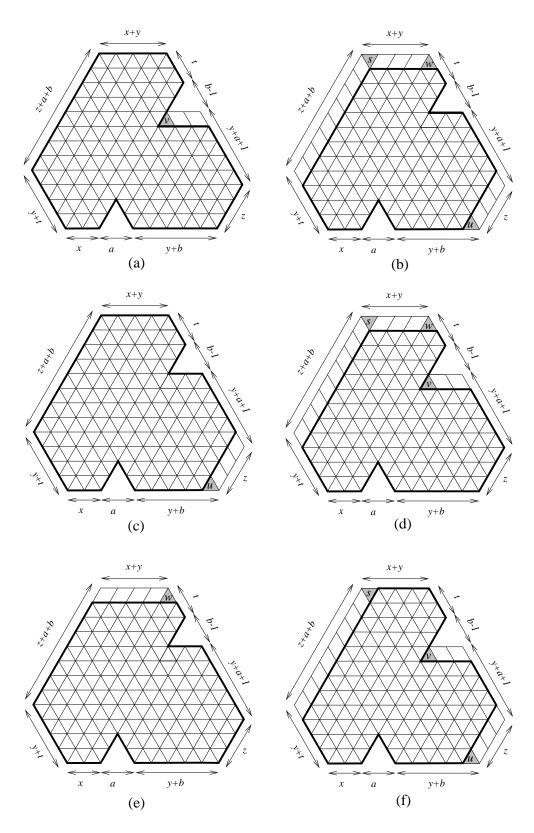


Figure 3.5: Obtaining recurrence of the tiling generating functions of Q-type regions.

$$M(G - \{v, w, s\}) = q^{(x+y-1)(y+z+t+a+b)} M_2 \left(Q_{a,b}(x, y, z, t-1)\right),$$
(3.9)

$$M(G - \{w\}) = q^{(x+y)(y+z+t+a+b)} M_2 \left(Q_{a,b-1}(x,y+1,z,t-1) \right),$$
(3.10)

and

$$M(G - \{u, v, s\}) = M_2 \left(Q_{a,b}(x, y - 1, z + 1, t) \right).$$
(3.11)

Substituting the above six identities (3.6) - (3.11) into the equation (2.4) in Kuo's Theorem 2.3, we get

$$M_{2} \left(Q_{a,b}(x, y, z, t) \right) M_{2} \left(Q_{a,b-1}(x, y, z+1, t-1) \right) = M_{2} \left(Q_{a,b-1}(x, y, z+1, t) \right) M_{2} \left(Q_{a,b}(x, y, z, t-1) \right) + q^{y+z+t+a+b} M_{2} \left(Q_{a,b-1}(x, y+1, z, t-1) \right) M_{2} \left(Q_{a,b}(x, y-1, z+1, t) \right).$$
(3.12)

By the induction hypothesis, all regions in (3.12), except for the first one, have the tiling generating function given by (3.1). Substituting these formulas into (3.12) and simplifying, one gets that $M_2(Q_{a,b}(x, y, z, t))$ is given exactly by the expression after the second equal sign of (3.12). We finish our proof here.

To prove Theorem 1.2, we need also the following variation of Theorem 3.1.

Theorem 3.2. Assume that all right and vertical lozenges of the region $Q_{a,b}(x, y, z, t)$ have weight 1. We now assign to any left lozenge a weight q^l , where l is the distance from the top of the lozenge to the bottom of the region. Denote by $M_3(Q_{a,b}(x, y, z, t))$ the tiling generating function of $Q_{a,b}(x, y, z, t)$ with respect to the new weight assignment. Then

$$M_{3}\left(Q_{a,b}(x,y,z,t)\right) = q^{b\binom{a+y+1}{2}+y\binom{a+y+t+1}{2}+x\binom{y+t+1}{2}} \frac{H_{q}(x)H_{q}(y)H_{q}(z)H_{q}(t)H_{q}(a)H_{q}(b)}{H_{q}(a+x)H_{q}(b+t)H_{q}(a+b+y)} \\ \times \frac{H_{q}(a+b+x+2y+z+t)H_{q}(a+b+x+2y+t)H_{q}(a+b+x+y+t)}{H_{q}(a+b+y+z+t)H_{q}(a+b+x+2y+t)H_{q}(a+b+x+y+z)} \\ \times \frac{H_{q}(a+x+y)H_{q}(b+y+t)H_{q}(a+b+y+z)^{2}}{H_{q}(x+y+t)H_{q}(a+y+z)H_{q}(b+y+z)}.$$
(3.13)

We give here two different proofs of Theorem 3.2. The first proof follows the lines of the proof of Theorem 3.1, while the second proof is based on the arguments in the proof of Proposition 2.4.

The first proof of Theorem 3.2. Similar to Theorem 3.1, we prove (3.13) by induction on y+t+2b with the base cases are: b = 0, y = 0, and t = 0.

Consider the region $Q_{a,b}(x, y, z, t)$ weighted by the new weight assignment.

If b = 0, we reflect our region about a vertical line to get the region $K_a(y, x, y+t, z)$ weighted by wt₂. Then (3.13) follows from Lemma 2.6. If y = 0, we also split the region into two parts by using Region-splitting Lemma 2.1 as in Figure 3.3(a). However, we need to reflect these parts about a vertical line to get two hexagons weighted by wt₂. In particular, we get

$$M_3(Q_{a,b}(x,0,z,t)) = M_2(Hex(t,x,z+a+b)) M_2(Hex(a,b,z)),$$
(3.14)

then (3.13) follows from Corollary 2.5. Finally, if t = 0, by removing the forced right lozenges (which have all weight 1 in the new weight assignment) as in Figure 3.3(b), we get a K-type

region. However, we also need to reflect this region about a vertical line to get back the weight assignment wt_2 . To precise, we get

$$M_3(Q_{a,b}(x,y,z,0)) = M_2(K_a(y+b,x,y,z)), \qquad (3.15)$$

and (3.13) is implied by Lemma 2.6 again.

The induction step is completely analogous to the induction step in the proof of Theorem 3.1, the only difference is that the forced lozenges have *different* weights. In particular, by collecting the new weights of the forced lozenges in Figure 3.5, we get the following new recurrence for M_3 -generating functions:

$$M_{3} (Q_{a,b}(x, y, z, t)) M_{3} (Q_{a,b-1}(x, y, z+1, t-1)) = M_{3} (Q_{a,b-1}(x, y, z+1, t)) M_{3} (Q_{a,b}(x, y, z, t-1)) + M_{3} (Q_{a,b-1}(x, y+1, z, t-1)) M_{3} (Q_{a,b}(x, y-1, z+1, t)),$$
(3.16)

and by the induction hypothesis and some simplifications, one gets that $M_3(Q_{a,b}(x, y, z, t))$ is given exactly by the expression on the right-hand side of (3.13).

The second proof of Theorem 3.2. Let T be any lozenge tiling the region $Q := Q_{a,b}(x, y, z, t)$. We introduce an analog wt' of the natural q-weight assignment wt_0 as follows. View T as a pile $\pi = \pi_T$ of unit cubes fitting in the compound box C. Each left lozenge is now the front face of a column of unit cubes parallel to \overrightarrow{Oj} . To distinguish to the normal columns, we call these columns *j*-columns. We assign to each left lozenge a weight $\left(\frac{1}{q}\right)^x$, where x is the number of unit cubes in the corresponding *j*-column (see Figure 3.6(a); the left lozenge having label x is weighted by $\left(\frac{1}{q}\right)^x$). Finally, all right and vertical lozenges are weighted by 1. It is easy to see that

$$wt'(T) = \left(\frac{1}{q}\right)^{|\pi|} = \frac{1}{wt_0(T)}.$$

Next, we show that the new weight assignment and wt' are only different by a multiplicative factor. Partition C into four new component boxes C'_1, C'_2, C'_3, C'_4 with the far faces are labelled by 1, 2, 3, 4 as in Figure 3.6(b). The base of the component box C'_i is pictured as a parallelogram P'_i staying x_i units above the base of the region Q. This yields a partition of the pile π into four sub-piles π_i 's fitting in C'_i of size $a_i \times b_i \times c_i$. Each sub-pile π_i in turn gives a tiling T_i of the hexagon $Hex(a_i, b_i, c_i)$. Encode each tiling T_i as a c_i -tuple of disjoint lozenge-paths connecting the northeast and the southwest sides of the hexagon. Divide the weight of each left lozenge in path j (from right to left) of each tiling T_i by q^{x_i+j} , we get back the weight assignment wt' and

$$\frac{wt_3(T)}{wt'(T)} = q^{(x+y)\left(\binom{a+b+y+z+t+1}{2} - \binom{a+b+y+z+1}{2}\right) + x\left(\binom{a+y+z+1}{2} - \binom{a+z+1}{2}\right) + (y+b)\left(\binom{a+y+z+1}{2} - \binom{z+1}{2}\right)}.$$
 (3.17)

Summing up over all tilings T of Q, we get

$$\frac{\mathcal{M}_{3}(Q)}{\sum_{\pi} q^{-|\pi|}} = q^{(x+y)\left(\binom{a+b+y+z+t+1}{2} - \binom{a+b+y+z+1}{2}\right) + x\left(\binom{a+y+z+1}{2} - \binom{a+z+1}{2}\right) + (y+b)\left(\binom{a+y+z+1}{2} - \binom{z+1}{2}\right)},$$
(3.18)

and the theorem follows from Theorem 3.1 (with q is repaired by q^{-1}) and the simple fact $[n]_{q^{-1}} = [n]_q/q^{n-1}$.

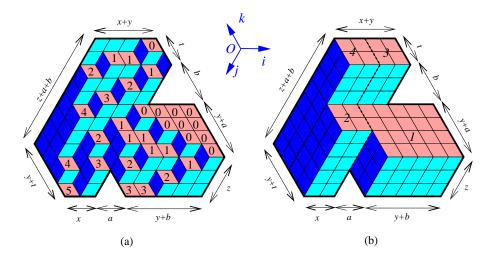


Figure 3.6: (a) The weight assignment wt' on the lozenges of $Q_{a,b}(x, y, z, t)$. (b) New decomposition of the compound box C into 4 component boxes with bases labelled by 1, 2, 3, 4.

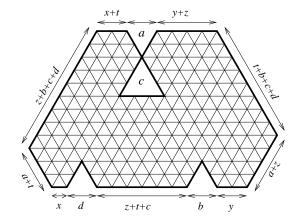


Figure 3.7: A *B*-type region.

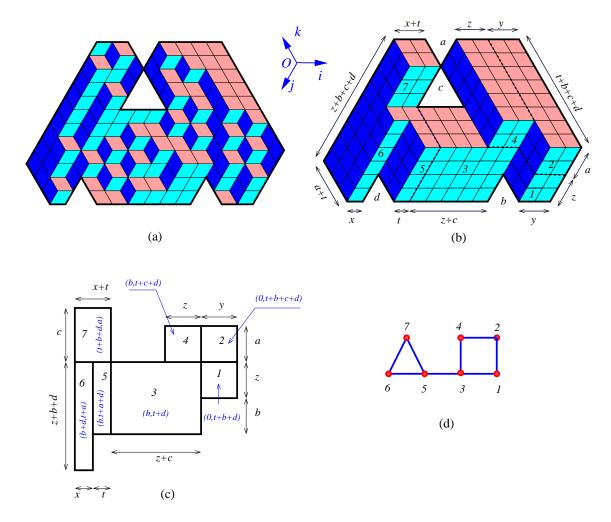


Figure 3.8: (a) Viewing a lozenge tiling of a *B*-type region as a pile of unit cubes fitting in the compound box \mathcal{D} . (b) A 3-D picture of the compound box \mathcal{D} (or the empty pile). (c) The projection of \mathcal{D} on the **Oij** plane. (d) The connectivity of the component boxes in \mathcal{D} .

Next, we consider a new family of hexagons with three dents.

Let a, b, c, d, x, y, z, t be eight non-negative integers. We remove a bowtie from the north side, and two triangles from the south side of a hexagon of side-lengths z + b + c + d, x + y + z + t + a, t + b + c + d, z + a, x + y + z + t + b + c + d, t + a. The locations and the sizes of the dents are indicated as in Figure 3.7 (for the case a = 2, b = 2, c = 3, d = 2, x = 1, y = 2, z = 2, t = 1). Denote by $B\begin{pmatrix} x & y & z & t \\ a & b & c & d \end{pmatrix}$ the resulting region.

The lozenge tilings of the region $B\begin{pmatrix} x & y & z & t \\ a & b & c & d \end{pmatrix}$ can be viewed as piles of unit cubes fitting in the 7-component compound box $\mathcal{D} := \mathcal{D}\begin{pmatrix} x & y & z & t \\ a & b & c & d \end{pmatrix}$ illustrated in Figure 3.8. In particular, \mathcal{D} is decomposed into 7 component boxes D_1, D_2, \ldots, D_7 with bases labelled by $1, 2, \ldots, 7$ in Figure 3.8(b).

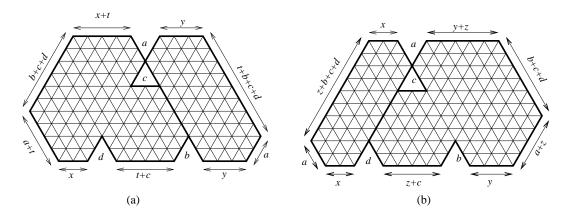


Figure 3.9: Base cases of Theorem 3.3 when (a) z = 0 and (b) t = 0.

Theorem 3.3. For non-negative integers a, b, c, d, x, y, z, t

$$\begin{split} q^{A} \sum_{\pi} q^{|\pi|} &= \mathrm{M}_{2} \left(B \begin{pmatrix} x & y & z & t \\ a & b & c & d \end{pmatrix} \right) \\ &= q^{A} \frac{\mathrm{H}_{q}(x) \,\mathrm{H}_{q}(y) \,\mathrm{H}_{q}(z) \,\mathrm{H}_{q}(t) \,\mathrm{H}_{q}(a)^{2} \,\mathrm{H}_{q}(b) \,\mathrm{H}_{q}(c) \,\mathrm{H}_{q}(d)}{\mathrm{H}_{q}(a+c) \,\mathrm{H}_{q}(b+x) \,\mathrm{H}_{q}(d+y)} \\ &\times \frac{\mathrm{H}_{q}(a+b+c+d+y+z+2t) \,\mathrm{H}_{q}(a+b+c+d+x+2z+t)}{\mathrm{H}_{q}(a+c+d+y+z+2t) \,\mathrm{H}_{q}(a+b+c+x+2z+t)} \\ &\times \frac{\mathrm{H}_{q}(a+b+c+d+x+y+2z+2t) \,\mathrm{H}_{q}(a+b+c+d+x+y+z+t)}{\mathrm{H}_{q}(a+b+c+d+x+y+z+2t) \,\mathrm{H}_{q}(a+b+c+d+x+y+2z+t)} \\ &\times \frac{\mathrm{H}_{q}(a+b+c+x+z+t) \,\mathrm{H}_{q}(a+c+d+y+z+t) \,\mathrm{H}_{q}(b+c+d+z+t)^{3}}{\mathrm{H}_{q}(b+c+d+x+z+t) \,\mathrm{H}_{q}(b+c+d+y+z+t) \,\mathrm{H}_{q}(a+c+z+t)} \\ &\times \frac{\mathrm{H}_{q}(d+y+t) \,\mathrm{H}_{q}(b+c+d+x+z+t) \,\mathrm{H}_{q}(b+c+d+z+t)^{3}}{\mathrm{H}_{q}(b+c+z+t) \,\mathrm{H}_{q}(c+d+z+t) \,\mathrm{H}_{q}(a+x+z) \,\mathrm{H}_{q}(a+y+t) \,\mathrm{H}_{q}(b+d+z+t)}, \quad (3.19) \end{split}$$

where

$$A = A \begin{pmatrix} x & y & z & t \\ a & b & c & d \end{pmatrix} := y \begin{pmatrix} a+z+1 \\ 2 \end{pmatrix} + (c+z+t) \begin{pmatrix} z+b+1 \\ 2 \end{pmatrix} + x \begin{pmatrix} b+d+z+1 \\ 2 \end{pmatrix} + az(b+z) + z \begin{pmatrix} a+1 \\ 2 \end{pmatrix} + c(x+t)(b+d+z+t) + (x+t) \begin{pmatrix} c+1 \\ 2 \end{pmatrix}$$
(3.20)

and where the sum is taken over all piles π fitting in the compound box \mathcal{D} .

Proof. Similar to the proof of Theorem 3.1, we have

$$\frac{\mathrm{M}_2\left(B\begin{pmatrix}x & y & z & t\\a & b & c & d\end{pmatrix}\right)}{\sum_{\pi} q^{|\pi|}} = q^{\sum_{i=1}^7 a_i b_i y_i + b_i a_i (a_i+1)/2},\tag{3.21}$$

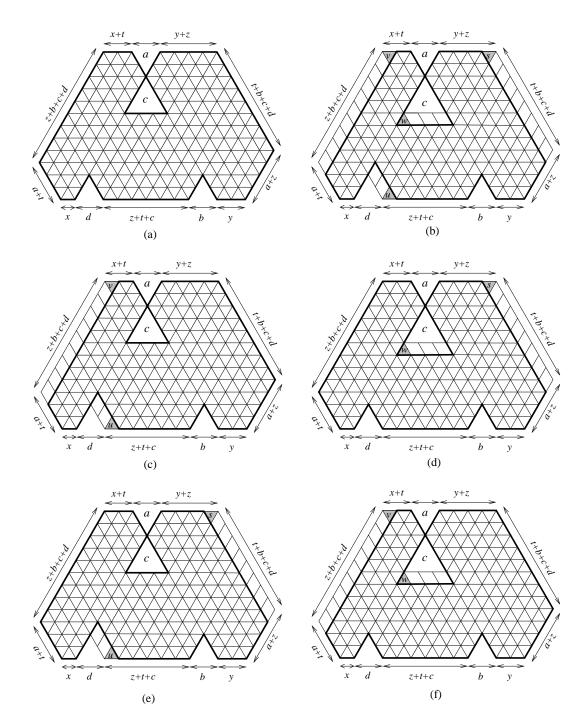


Figure 3.10: Obtaining recurrence of the tiling generating function of B-regions.

where the component box D_i in \mathcal{D} has size $a_i \times b_i \times c_i$ and where the base P_i of D_i is y_i units above the base of the region (shown in Figure 3.8(b)), for i = 1, 2, ..., 7. Writing a_i, b_i, y_i in terms of a, b, c, d, x, y, z, t from Figures 3.8(b) and (c), we get

$$\sum_{i=1}^{7} a_i b_i y_i + b_i a_i (a_i + 1)/2 = A.$$
(3.22)

Thus, we only need to prove the second equal sign in (3.19).

Next, we prove the second equal sign in (3.19) by induction on z + t. Our base cases are the cases when z = 0 or t = 0.

Assume that our region are weighted by wt₂. If z = 0, we use Region-splitting Lemma 2.1 to separate our region into two parts as in Figure 3.9(a). The right part is the hexagon Hex(a, y, t+b+c+d) and the left part is $Q_{d,c}(x, t, b, a)$; both parts are weighted by wt₂. Then, we get

$$M_2\left(B\begin{pmatrix}x & y & 0 & t\\a & b & c & d\end{pmatrix}\right) = M_2\left(Hex(a, y, t+b+c+d)\right)M_2\left(Q_{d,c}(x, t, b, a)\right),$$
(3.23)

and the second equal sign in (3.19) follows from Corollary 2.5 and Theorem 3.1. If t = 0, we also split our region into two subregions as in Figure 3.9(b). The left subregion is the hexagon Hex(z+b+c+d, x, a) weighted by wt₂. For the right subregion, we reflect it about a vertical line, and get the region $Q_{b,c}(y, z, d, a)$ weighted by the weight assignment in Theorem 3.2. Therefore, we get

$$M_2\left(B\begin{pmatrix}x & y & z & 0\\a & b & c & d\end{pmatrix}\right) = M_2\left(Hex(z+b+c+d, x, a)\right)M_3\left(Q_{b,c}(y, z, d, a)\right),\tag{3.24}$$

and the second equal sign in (3.19) is implied by Corollary 2.5 and Theorem 3.2.

For the induction step, we assume that z, t > 0 and that (3.19) holds for any *B*-type regions having the sum of the *z*- and *t*-parameters strictly less than z + t.

We apply Kuo's Theorem 2.2 to the dual graph G of $B\begin{pmatrix} x & y & z & t \\ a & b & c & d \end{pmatrix}$ weighted by wt₂ as in Figure 3.10. In particular, the four shaded unit triangles in Figure 3.10(b) correspond to the four vertices u, v, w, s. The lowest shaded unit triangle corresponds to u, and v, w, s correspond to the next shaded unit triangles as we move clockwise from the lowest one. Figure 3.10 tells us that the product of the M_2 -generating functions of the two regions on the top is equal to the product of the M_2 -generating functions of the two regions in the middle, plus the product of the M_2 -generating functions of the two regions in the middle, plus the product of the M_2 -generating functions of the two regions on the bottom. Since all lozenges forced by the shaded unit triangles in Figure 3.10 have weight 1, we get

$$M_{2}\left(B\begin{pmatrix}x & y & z & t\\a & b & c & d\end{pmatrix}\right)M_{2}\left(B\begin{pmatrix}x & y & z-1 & t-1\\a & b & c+1 & d+1\end{pmatrix}\right) = M_{2}\left(B\begin{pmatrix}x & y & z-1 & t\\a & b & c & d+1\end{pmatrix}\right)M_{2}\left(B\begin{pmatrix}x & y & z & t-1\\a & b & c+1 & d\end{pmatrix}\right) + M_{2}\left(B\begin{pmatrix}x & y & z-1 & t\\a & b & c+1 & d\end{pmatrix}\right)M_{2}\left(B\begin{pmatrix}x & y & z & t-1\\a & b & c & d+1\end{pmatrix}\right).$$
(3.25)

Finally, we only need to show that the expression after the second equal sign in (3.19) satisfies the same recurrence.

By definition of the exponent A, we have

$$A\begin{pmatrix} x & y & z & t \\ a & b & c & d \end{pmatrix} + A\begin{pmatrix} x & y & z - 1 & t - 1 \\ a & b & c + 1 & d + 1 \end{pmatrix} = A\begin{pmatrix} x & y & z & t - 1 \\ a & b & c & d + 1 \end{pmatrix} + A\begin{pmatrix} x & y & z - 1 & t \\ a & b & c + 1 & d \end{pmatrix} - d - x - t, \quad (3.26)$$

$$A\begin{pmatrix} x & y & z & t \\ a & b & c & d \end{pmatrix} + A\begin{pmatrix} x & y & z-1 & t-1 \\ a & b & c+1 & d+1 \end{pmatrix} = A\begin{pmatrix} x & y & z-1 & t \\ a & b & c & d+1 \end{pmatrix} + A\begin{pmatrix} x & y & z & t-1 \\ a & b & c+1 & d \end{pmatrix}.$$
 (3.27)

We denote by $\Phi\begin{pmatrix} x & y & z & t \\ a & b & c & d \end{pmatrix}$ the expression after the second equal sign in (3.19) divided by q^{A} . By (3.26) and (3.26), we need to show that

$$q^{d+x+t} \frac{\Phi\begin{pmatrix} x & y & z & t-1 \\ a & b & c & d+1 \end{pmatrix}}{\Phi\begin{pmatrix} x & y & z & t \\ a & b & c & d \end{pmatrix}} \frac{\Phi\begin{pmatrix} x & y & z-1 & t & 1 \\ a & b & c+1 & d & 1 \end{pmatrix}}{\Phi\begin{pmatrix} x & y & z & t-1 \\ a & b & c+1 & d+1 \end{pmatrix}} + \frac{\Phi\begin{pmatrix} x & y & z & t-1 \\ a & b & c+1 & d & 1 \end{pmatrix}}{\Phi\begin{pmatrix} x & y & z & t-1 \\ a & b & c+1 & d & 1 \end{pmatrix}} \frac{\Phi\begin{pmatrix} x & y & z-1 & t & t \\ a & b & c & d+1 \end{pmatrix}}{\Phi\begin{pmatrix} x & y & z & t \\ a & b & c & d & 1 \end{pmatrix}} = 1.$$
(3.28)

Let us simplify the first term on the left-hand side of (3.28). We note that the numerator and the denominator of the first fraction in the first term are different only at their d- and t-parameters. By cancelling out all terms without d- or t-parameter and using the simple fact $H_q(n+1) = [n]_q! H_q(n)$, we can evaluate the first fraction as

$$\frac{\Phi\begin{pmatrix}x & y & z & t-1\\a & b & c & d+1\end{pmatrix}}{\Phi\begin{pmatrix}x & y & z & t\\a & b & c & d\end{pmatrix}} = \frac{[d]_q!}{[t-1]_q!} \frac{[a+b+c+x+y+z+2t-1]_q![a+x+t-1]_q!}{[a+b+c+d+x+z+2t-1]_q![a+c+z+t-1]_q!} \times \frac{[a+c+d+x+z+2t-1]_q![a+b+c+y+2z+t-1]_q![b+c+z+t-1]_q!}{[a+b+c+d+x+y+2z+2t-1]_q![a+b+c+y+z+t-1]_q!}.$$
(3.29)

Similarly, the second fraction of the first term can be written as

$$\frac{\Phi\begin{pmatrix}x & y & z-1 & t\\a & b & c+1 & d\end{pmatrix}}{\Phi\begin{pmatrix}x & y & z-1 & t-1\\a & b & c+1 & d+1\end{pmatrix}} = \frac{[t-1]_q!}{[d]_q!} \frac{[a+b+c+x+z+2t-1]_q![a+c+z+t-1]_q!}{[a+b+c+d+x+y+z+2t-1]_q![a+x+t-1]_q!} \times \frac{[a+b+c+d+x+y+2z+2t-2]_q![a+b+c+y+z+t-1]_q!}{[a+c+d+x+z+2t-1]_q![a+b+c+y+2z+t-2]_q![b+c+z+t-1]_q!}.$$
(3.30)

By (3.29) and (3.30), we obtain

$$\frac{\Phi\begin{pmatrix}x & y & z & t-1\\a & b & c & d+1\end{pmatrix}}{\Phi\begin{pmatrix}x & y & z & t\\a & b & c & d\end{pmatrix}} \frac{\Phi\begin{pmatrix}x & y & z-1 & t\\a & b & c+1 & d\end{pmatrix}}{\Phi\begin{pmatrix}x & y & z-1 & t-1\\a & b & c+1 & d+1\end{pmatrix}} = \frac{[a+b+c+y+2z+t-1]_q}{[a+b+c+d+x+y+2z+2t-1]_q}.$$
(3.31)

Similarly, we can simplify the second term as

$$\frac{\Phi\begin{pmatrix} x & y & z & t-1 \\ a & b & c+1 & d \end{pmatrix}}{\Phi\begin{pmatrix} x & y & z & t \\ a & b & c & d \end{pmatrix}} \frac{\Phi\begin{pmatrix} x & y & z-1 & t \\ a & b & c & d+1 \end{pmatrix}}{\Phi\begin{pmatrix} x & y & z-1 & t-1 \\ a & b & c+1 & d+1 \end{pmatrix}} = \frac{[d+x+t]_q}{[a+b+c+d+x+y+2z+2t-1]_q}.$$
(3.32)

Then (3.28) becomes the following equation

$$\frac{q^{d+x+t}[a+b+c+y+2z+t-1]_q}{[a+b+c+d+x+y+2z+2t-1]_q} + \frac{[d+x+t]_q}{[a+b+c+d+x+y+2z+2t-1]_q} = 1, \quad (3.33)$$

which follows directly from the definition of the *q*-integer. This completes our proof.

4 Proof of Theorem 1.2

By the equality (2.4) in Proposition 2.4, we only need to show that

$$\begin{split} \mathrm{M}_{2}(F) &= \\ &= q^{\mathbf{h}} \frac{\mathrm{H}_{q}(x) \mathrm{H}_{q}(y) \mathrm{H}_{q}(z) \mathrm{H}_{q}(a)^{2} \mathrm{H}_{q}(b)^{2} \mathrm{H}_{q}(c)^{2} \mathrm{H}_{q}(d) \mathrm{H}_{q}(e) \mathrm{H}_{q}(f) \mathrm{H}_{q}(d+e+f+x+y+z)^{4}}{\mathrm{H}_{q}(a+d) \mathrm{H}_{q}(b+e) \mathrm{H}_{q}(c+f) \mathrm{H}_{q}(d+e+x+y+z) \mathrm{H}_{q}(e+f+x+y+z) \mathrm{H}_{q}(f+d+x+y+z)} \\ &\times \frac{\mathrm{H}_{q}(A+2x+2y+2z) \mathrm{H}_{q}(A+x+y+z)^{2}}{\mathrm{H}_{q}(A+2x+y+z) \mathrm{H}_{q}(A+x+2y+z) \mathrm{H}_{q}(A+x+y+2z)} \\ &\times \frac{\mathrm{H}_{q}(a+b+d+e+x+y+z) \mathrm{H}_{q}(A+x+2y+z) \mathrm{H}_{q}(A+x+y+z)}{\mathrm{H}_{q}(a+d+e+f+x+y+z)^{2} \mathrm{H}_{q}(b+d+e+f+x+y+z)^{2} \mathrm{H}_{q}(c+d+e+f+x+y+z)^{2}} \\ &\times \frac{\mathrm{H}_{q}(a+d+e+f+x+y+z) \mathrm{H}_{q}(b+d+e+f+x+y+z) \mathrm{H}_{q}(c+f+z+x)}{\mathrm{H}_{q}(a+d+x+y) \mathrm{H}_{q}(b+c+z) \mathrm{H}_{q}(c+f+z+x)} \\ &\times \frac{\mathrm{H}_{q}(a+d+x+y) \mathrm{H}_{q}(b+e+y+z) \mathrm{H}_{q}(c+f+z+x)}{\mathrm{H}_{q}(a+b+y) \mathrm{H}_{q}(b+c+z) \mathrm{H}_{q}(c+a+x)} \\ &\times \frac{\mathrm{H}_{q}(A-a+x+y+2z) \mathrm{H}_{q}(A-b+2x+y+z) \mathrm{H}_{q}(A-c+x+2y+z)}{\mathrm{H}_{q}(b+c+e+f+x+y+2z) \mathrm{H}_{q}(c+a+d+f+2x+y+z) \mathrm{H}_{q}(a+b+d+e+x+2y+z)}.$$
(4.1)

We prove (4.1) by induction on y + z, with the base cases are y = 0 and z = 0.

If y = 0, assume that our region is weighted by wt_1 . We split up the region into two parts by using Region-splitting Lemma 2.1 as in Figure 4.1(a). The right part is the hexagon Hex(x + z, d + e + f, b, a) weighted by wt_1 . For the left part, we rotate it 60° clockwise, and reflect the resulting region about a vertical line. This way, we get the region $B\begin{pmatrix} b & a & x & z \\ c & d & f & e \end{pmatrix}$ weighted by wt_2 . In particular, we get

$$M_1\left(F\begin{pmatrix}x&0&z\\a&b&c\\d&e&f\end{pmatrix}\right) = M_1\left(Hex(x+z+d+e+f,b,a)\right)M_2\left(B\begin{pmatrix}b&a&x&z\\c&d&f&e\end{pmatrix}\right).$$
 (4.2)

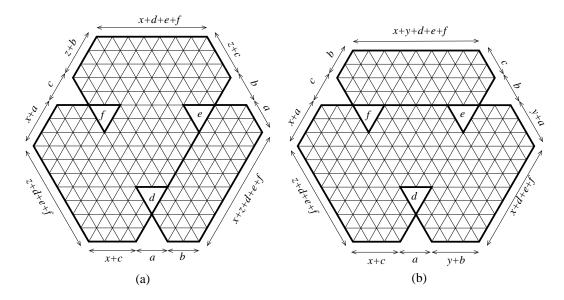


Figure 4.1: Base cases of the Theorem 1.1: (a) y = 0 and (b) z = 0.

Then (4.1) follows from Proposition 2.4, Corollary 2.5 and Theorem 3.3.

If z = 0, we weight our region by wt_2 , and split it into two parts as in Figure 4.1(b). Dividing the weight of each right lozenge in the upper part by $q^{x+z+a+d+e+f}$, we get the hexagon Hex(b, x + y + d + e + f, c) weighted by wt_2 . For the bottom part, we rotate it 180° counter-clockwise, and get the region $B\begin{pmatrix} b & c & x & y \\ a & f & d & e \end{pmatrix}$ in which a right lozenge is weighted by $q^{x+z+a+d+e+f+1-l}$, where l is the distance between the top of the lozenge and the bottom of the B-type region (and all left and vertical lozenges are weighted by 1 as usual). Dividing the weight of each right lozenge by $q^{x+z+a+d+e+f+1}$, we get back the weight wt₂, where q is replaced by q^{-1} . By Corollary 2.5, Theorem 3.3 and the simple fact $[n]_{q^{-1}} = [n]_q/q^{n-1}$, we obtain (4.1).

For induction step, we assume that y and z are positive, and that (4.1) holds for any F-type region having the sum of y- and z-parameters strictly less than y + z.

Apply Kuo's Theorem 2.3 to the dual graph G of the region R weighted by wt₂, where R is

the region obtained from $F\begin{pmatrix} x & y & z \\ a & b & c \\ d & e & f \end{pmatrix}$ by adding a band of 2(z + d + r + f) - 1 unit triangles

along the southwest side (see Figure 4.2; the four vertices u, v, w, s correspond to the four shaded unit triangles). By removing lozenges forced by the shaded unit triangles as in Figure 4.3, we get a new F-type region having the same M_2 -generating function (since all the forced lozenges

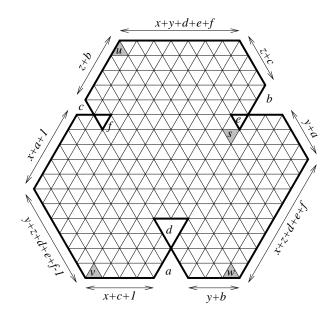


Figure 4.2: How we apply Kuo condensation to a hexagon with three dents.

have weight 1). Theorem 2.3 and Figure 4.3 gives us the following recurrence:

$$\mathbf{M}_{2}\left(F\begin{pmatrix}x & y & z\\a & b & c\\d & e & f\end{pmatrix}\right)\mathbf{M}_{2}\left(F\begin{pmatrix}x+1 & y-1 & z-1\\a & b & c\\d & e+1 & f\end{pmatrix}\right) = \mathbf{M}_{2}\left(F\begin{pmatrix}x+1 & y & z-1\\a & b & c\\d & e & f\end{pmatrix}\right)\mathbf{M}_{2}\left(F\begin{pmatrix}x & y-1 & z\\a & b & c\\d & e+1 & f\end{pmatrix}\right) + \mathbf{M}_{2}\left(F\begin{pmatrix}x+1 & y-1 & z\\a & b & c\\d & e & f\end{pmatrix}\right)\mathbf{M}_{2}\left(F\begin{pmatrix}x & y & z-1\\a & b & c\\d & e+1 & f\end{pmatrix}\right). \quad (4.3)$$

Our next job is checking that the expression on the right-hand side of (4.1) satisfies the same recurrence.

By definition of the exponent \mathbf{h} , we have

$$\mathbf{h}\begin{pmatrix} x+1 & y & z-1\\ a & b & c\\ d & e & f \end{pmatrix} + \mathbf{h}\begin{pmatrix} x & y-1 & z\\ a & b & c\\ d & e+1 & f \end{pmatrix} = \mathbf{h}\begin{pmatrix} x & y & z\\ a & b & c\\ d & e & f \end{pmatrix} + \mathbf{h}\begin{pmatrix} x+1 & y-1 & z-1\\ a & b & c\\ d & e+1 & f \end{pmatrix}$$
(4.4)

and

$$\mathbf{h} \begin{pmatrix} x+1 & y-1 & z \\ a & b & c \\ d & e & f \end{pmatrix} + \mathbf{h} \begin{pmatrix} x & y & z-1 \\ a & b & c \\ d & e+1 & f \end{pmatrix} = \\ a+d+x+y+\mathbf{h} \begin{pmatrix} x & y & z \\ a & b & c \\ d & e & f \end{pmatrix} + \mathbf{h} \begin{pmatrix} x+1 & y-1 & z-1 \\ a & b & c \\ d & e+1 & f \end{pmatrix}.$$
(4.5)

Denote by $\Psi\begin{pmatrix} x & y & z \\ a & b & c \\ d & e & f \end{pmatrix}$ the expression on the right-hand side of (4.1) divided by q^h (i.e. the

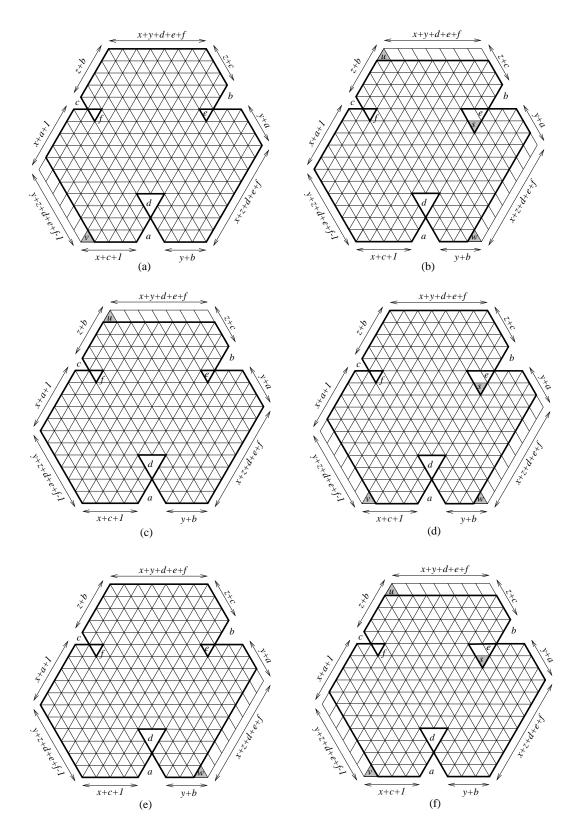


Figure 4.3: Obtaining recurrence of the M_2 -generating functions of tilings of F-type regions.

expression on the right-hand side of the equation (1.4)). We need to show that

$$\frac{\Psi\begin{pmatrix} x+1 & y & z-1\\ a & b & c\\ d & e & f \end{pmatrix}}{\Psi\begin{pmatrix} x & y & z\\ a & b & c\\ d & e & f \end{pmatrix}} \frac{\Psi\begin{pmatrix} x & y-1 & z\\ a & b & c\\ d & e+1 & f \end{pmatrix}}{\Psi\begin{pmatrix} x+1 & y-1 & z-1\\ a & b & c\\ d & e+1 & f \end{pmatrix}} + q^{a+d+x+y} \frac{\Psi\begin{pmatrix} x+1 & y-1 & z\\ a & b & c\\ d & e & f \end{pmatrix}}{\Psi\begin{pmatrix} x & y & z\\ a & b & c\\ d & e & f \end{pmatrix}} \frac{\Psi\begin{pmatrix} x & y & z-1\\ a & b & c\\ d & e+1 & f \end{pmatrix}}{\Psi\begin{pmatrix} x+1 & y-1 & z\\ a & b & c\\ d & e & f \end{pmatrix}} = 1. \quad (4.6)$$

We will simplify the two terms on the left-hand side of (4.6). First, we evaluate the first fraction in the first term with the notice that its numerator and denominator are different only at xand t-parameters. Cancelling out all terms without x- or t-parameter and using the trivial fact $H_q(n+1) = [n]_q! H_q(n)$, we get

$$\frac{\Psi\begin{pmatrix}x+1 & y & z-1\\a & b & c\\d & e & f\end{pmatrix}}{\Psi\begin{pmatrix}x & y & z\\a & b & c\\d & e & f\end{pmatrix}} = \frac{[x]_q!}{[z-1]_q!} \frac{[A+x+y+2z-1]_q!}{[A+2x+y+z]_q!} \frac{[a+d+x+y]_q![b+c+z-1]_q!}{[b+e+y+z]_q![a+c+x]_q!} \times \frac{[A-b+2x+y+z]_q![b+c+e+f+x+y+z-1]_q!}{[A-a+x+y+2z-1]_q![a+c+d+f+2x+y+z]_q!}.$$
(4.7)

Similarly, one can evaluate the second fraction of the first term as

$$\frac{\Psi\begin{pmatrix}x & y-1 & z\\a & b & c\\d & e+1 & f\end{pmatrix}}{\Psi\begin{pmatrix}x+1 & y-1 & z-1\\a & b & c\\d & e+1 & f\end{pmatrix}} = \frac{[z-1]_q!}{[x]_q!} \frac{[A+2x+y+z]_q!}{[A+x+y+2z-1]_q!} \frac{[b+e+y+z-1]_q![a+c+x]_q!}{[a+d+x+y-1]_q![b+c+z-1]_q!} \times \frac{[A-a+x+y+2z-1]_q![a+c+d+f+2x+y+z-1]_q!}{[A-b+2x+y+z]_q![b+c+e+f+x+y+z-1]_q!}.$$
(4.8)

By (4.7) and (4.8), we get the first term simplified as

$$\frac{\Psi\begin{pmatrix} x+1 & y & z-1\\ a & b & c\\ d & e & f \end{pmatrix}}{\Psi\begin{pmatrix} x & y & z\\ a & b & c\\ d & e & f \end{pmatrix}} \frac{\Psi\begin{pmatrix} x & y-1 & z\\ a & b & c\\ d & e+1 & f \end{pmatrix}}{\Psi\begin{pmatrix} x+1 & y-1 & z-1\\ a & b & c\\ d & e+1 & f \end{pmatrix}} = \frac{[a+d+x+y]_q}{[a+c+d+f+2x+y+z]_q}.$$
 (4.9)

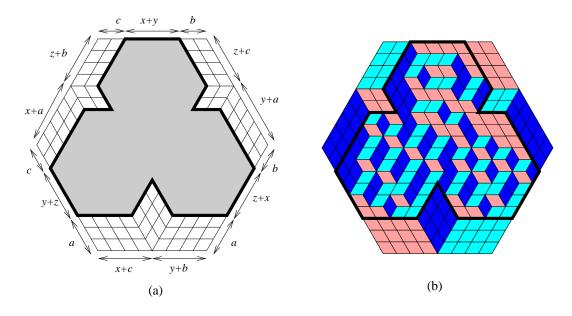


Figure 5.1: (a) Adding forced lozenges along the northeast, the northwest and the south sides of the region $N_{3,2,2}(2,2,2,2)$ (the shaded region restricted by the bold contour) (b) Viewing a the lozenge tiling of $N_{3,2,2}(2,2,2)$, where forced lozenges have been added, as a pile of unit cubes fitting in a $9 \times 8 \times 9$ box.

Similarly, we have

$$\frac{\Psi\begin{pmatrix}x+1 & y-1 & z\\a & b & c\\d & e & f\end{pmatrix}}{\Psi\begin{pmatrix}x & y & z\\a & b & c\\d & e & f\end{pmatrix}} \frac{\Psi\begin{pmatrix}x & y & z-1\\a & b & c\\d & e+1 & f\end{pmatrix}}{\Psi\begin{pmatrix}x+1 & y-1 & z-1\\a & b & c\\d & e+1 & f\end{pmatrix}} = \frac{[c+f+x+z]_q}{[a+c+d+f+2x+y+z]_q}.$$
(4.10)

Therefore, the equation (4.6) is equivalent to the following equation

$$\frac{[a+d+x+y]_q}{[a+c+d+f+2x+y+z]_q} + \frac{q^{a+d+x+y}[c+f+x+z]_q}{[a+c+d+f+2x+y+z]_q} = 1,$$
(4.11)

which is obviously true by the definition of the q-integer. This finishes our proof.

5 Plane partitions with constraints

In this section, we present a consequence of Theorem 1.1 on enumeration of (ordinary) plane partitions with certain constraints.

Let us assume that the d-, e- and f-parameters in our F-type region are equal to 0. The region $N_{a,b,c}(x,y,z) := F\begin{pmatrix} x & y & z \\ a & b & c \\ 0 & 0 & 0 \end{pmatrix}$ becomes a hexagon with three triangular dents on three non-

consecutive sides. By adding the forced lozenges as in Figure 5.1(a) to each tiling of $N_{a,b,c}(x, y, z)$, we get a lozenge tiling of the semi-regular hexagon Hex(z + x + a + b, x + y + b + c, y + z + c + a).

The latter lozenge tiling in turn corresponds to a plane partition (in the tabular form) having z + x + a + b rows and x + y + b + c columns with entries at most y + z + c + a (or, a pile of unit cubes fitting in a $(z + x + a + b) \times (x + y + b + c) \times (y + z + c + a)$ box as in Figure 5.1(b)). The forced lozenges give certain constraints on this plane partition. In particular, the forced lozenges on the northwest side imply that:

(i). The first z+b entries of the columns 1, 2, ..., c are all y+z+c+a. Moreover, the remaining entries in these columns are at most y+z+a.

The forced lozenges on the northeast side say:

(ii). The last a entries of the rows $1, 2, \ldots, b$ are all y + a.

Finally, the forced lozenges along the south side is equivalent to the fact that:

(iii). The last y + b entries of the rows z + x + b + 1, z + x + b + 2, ..., z + x + b + a are all 0; and the remaining entries of these rows are at least a.

Thus by Theorem 1.1, we get the following enumeration.

Corollary 5.1. Let a, b, c, x, y, z be non-negative integers. The number of plane partitions having z + x + a + b rows and x + y + b + c columns with entries at most y + z + c + a, where the constraints (i), (ii) and (iii) hold, is equal to

$$\begin{split} & H(x) H(y) H(z) H(a) H(b) H(c) H(x+y+z) \\ & \times \frac{H(a+b+c+2x+2y+2z) H(a+b+c+x+y+z)^2}{H(a+b+c+2x+y+z) H(a+b+c+x+y+2z)} \\ & \times \frac{H(a+b+x+y+z) H(a+c+x+y+z) H(b+c+x+y+z)}{H(a+x+y+z)^2 H(b+x+y+z)^2 H(c+x+y+z)^2} \\ & \times \frac{H(a+x+y) H(b+y+z) H(c+z+x)}{H(a+b+y) H(b+c+z) H(c+a+x)}. \end{split}$$
(5.1)

6 Concluding remarks

This paper gives an instance of the great power of Kuo condensation in q-enumeration of lozenge tilings of hexagons with dents. The author has realized that there are many more 'nice' q-enumerations that can be proven by the same method (details will appear in a separate paper).

Moreover, Kuo condensation can be used to give direct proofs for Corollary 2.5 and Lemma 2.6.

Finally, the author wants to thank David Wilson for introducing the q-mode of his software, vaxmacs 1.6e (available for downloading at http://dbwilson.com/vaxmacs/), which is really helpful in verifying the formulas in this paper.

References

[CS] L. Carlitz and R. Stanley, Branching and partitions, Proc. Amer. Math. Soc. 53(1) (1975), 246–249.

- [Ci98] M. Ciucu, Enumeration of lozenge tilings of punctured hexagons, J. Combin. Theory Ser. A 88 (1998), 268–272.
- [Ci05] M. Ciucu, Plane partitions I: A generalization of MacMahon's formula, Memoirs of Amer. Math. Soc. 178 (2005), no. 839, 107–144.
- [Ci15] M. Ciucu, A generalization of Kuo condensation, J. Combin. Theory Ser. A 134 (2015), 221–241.
- [CEKZ] M. Ciucu, T. Eisenkölbl, C. Krattenthaler, and D. Zare, *Enumeration of lozenge tilings* of hexagons with a central triangular hole, J. Combin. Theory Ser. A **95** (2001), 251–334.
- [CF14] M. Ciucu and I. Fischer, Lozenge tilings of hexagons with arbitrary dents (2014), Preprint arXiv:math/1412.3945.
- [CF15] M. Ciucu and I. Fischer, Proof of two conjectures of Ciucu and Krattenthaler on the enumeration of lozenge tilings of hexagons with cut off corners, J. Combin. Theory Ser. A 133 (2015), 228–250.
- [CK] M. Ciucu and C. Krattenthaler, A dual of MacMahon's theorem on plane partions, Proc. Natl. Acad. Sci. USA 110 (2013), 4518–4523.
- [CL] M. Ciucu and T. Lai, Proof of Blum's conjecture on hexagonal dungeons, J. Combin. Theory Ser. A 125 (2014), 273–305.
- [CLP] H. Cohn, M. Larsen and J. Propp, The Shape of a Typical Boxed Plane Partition, New York J. Math. 4 (1998), 137–165.
- [Dod] C.L. Dodgson, Condensation of determinants, Proc. Roy. Soc. London 15 (1866), 150– 155.
- [Ei] T. Eisenkölbl, Rhombus tilings of a hexagon with three fixed border tiles, J. Combin. Theory Ser. A 88(2) (1999), 368–378.
- [EKLM1] N. Elkies, G. Kuperberg, M. Larsen, and J. Propp, Alternating-sign matrices and domino tilings (Part I), J. Algebraic Combin. 1 (1992), 111–132.
- [EKLM2] N. Elkies, G. Kuperberg, M. Larsen, and J. Propp, Alternating-sign matrices and domino tilings (Part II), J. Algebraic Combin. 1 (1992), 219–234.
- [Fu] M. Fulmek, Graphical Condensation, Overlapping Pfaffians and Superpositions of Matchings, Electron. J. Combin. 17(1) (2010), R83.
- [HG] H. Helfgott and I. M. Gessel, Enumeration of tilings of diamonds and hexagons with defects, Electron. J. Combin. 6 (1999), R16.
- [KW] R. Kenyon and D. Wilson, *The space of circular planar electrical networks* (2014), Preprint arXiv:math/1411.7425.
- [Ku04] E. H. Kuo, Applications of Graphical Condensation for Enumerating Matchings and Tilings, Theoret. Comput. Sci. 319 (2004), 29–57.
- [Ku06] E. H. Kuo, Graphical Condensation Generalizations Involving Pfaffians and Determinants (2006), Preprint arXiv:math/0605154.
- [La14] T. Lai, Enumeration of hybrid domino-lozenge tilings, J. Combin. Theory Ser. A 122 (2014), 53–81.
- [La15a] T. Lai, A generalization of Aztec dragons (2015), Preprint arXiv:math/1504.00303.
- [La15b] T. Lai, A new proof for the number of lozenge tilings of quartered hexagons, Discrete Math. 338 (2015), 1866–1872.

- [La15c] T. Lai, Proof of a conjecture of Kenyon and Wilson on semicontiguous minors (2015), Preprint arXiv:math/1507.02611.
- [Lai15d] T. Lai, A q-enumeration of generalized plane partitions (2015), Preprint arXiv:math/1502.01679.
- [LMNT] M. Leoni, G. Musiker, S. Neel, and P. Turner, Aztec Castles and the dP3 Quiver, J. Phys. A: Math. Theor. 47 474011.
- [Ma] P. A. MacMahon, Combinatory Analysis, vol. 2, Cambridge Univ. Press, Cambridge 1916, reprinted by Chelsea, New York, 1960.
- [Mu] T. Muir, The Theory of Determinants in the Historical Order of Development, vol. I, Macmillan, London, 1906.
- [Pr99] J. Propp, Enumeration of matchings: Problems and progress, New Perspectives in Geometric Combinatorics, Cambridge Univ. Press, Cambridge, 1999, 255–291.
- [Pr15] J. Propp, Enumeration of tilings, Handbook of enumerative combinatorics, edited by M. Bóna, CRC Press, 2015, 541–588.
- [Sp] D. E Speyer, Perfect Matchings and the Octahedron Recurrence, J. Algebraic Combin., 25(6) (2007), 309–348.
- [St] R. Stanley, *Enumerative combinatorics*, Vol 2, Cambridge Univ. Press, Cambridge 1999.
- [YYZ] W. Yan, Y. Yeh, and F. Zhang, Graphical condensation of plane graphs: A combinatorial approach, Theoret. Comput. Sci. 349(3) (2005), 452–461.
- [YZ] W. Yan and F. Zhang, Graphical condensation for enumerating perfect matchings, J. Combin. Theory Ser. A 110 (2005), 113–125.
- [Zh] S. Zhang, Cluster Variables and Perfect Matchings of Subgraphs of the dP₃ Lattice (2012). URL: http://www.math.umn.edu/~reiner/REU/Zhang2012.pdf.