Fast, memory efficient low-rank approximation of SimRank

I.V. Oseledets * G.V. Ovchinnikov [†]

October 6, 2014

Abstract

SimRank is a well-known similarity measure between graph vertices. In this paper novel low-rank approximation of SimRank is proposed. **Keywords:** SimRank, low-rank approximations, SVD

1 Introduction

SimRank [4] is a topologically induced similarity measure between graph vertices which could be very useful in many applications, such as relation mining or document-by-document querying but, high computational $\mathcal{O}(n^3)$ and storage $\mathcal{O}(n^2)$ costs (here *n* is number of vertexes in the graph) hinder it wider adoption. There have been numerous attempts at solving those issues. [5] proposes solution of Sylvester equation as an approximation of SimRank. [3] proposes GPU-based solvers, and [6] describes some optimizations via threshold-sieving heuristics. While some of those techniques improve computational costs or propose hardware efficient methods none of the papers takes on improving memory consumption asymptotic. There is an empirical data from [1] which suggests an existence of low-dimensional 'core' of SimRank for many real-world data, yet authors do not explore this idea. In this paper we propose to use low-rank matrices for efficient storage and computation of SimRank at the price of slightly lower accuracy of SimRank scores.

2 Definitions

In the foundation of SimRank definition lies idea that "two objects are similar if they are referenced by the similar objects". Next, it is proposed that object similarity lies between 0 and 1 with object being maximally similar to itself

^{*...}

[†]The work is supported by RFBR grant 14-07-31297 mol_a

with similarity 1. Similarity between objects a and b, s(a, b) is defined in the following way:

$$s(a,b) = \begin{cases} 1, \ a = b, \\ 0, \ \text{if } I(a) = \emptyset \text{ or } I(b) = \emptyset, \\ \frac{c}{|I(a)||I(b)|} \sum_{i=1}^{|I(a)|} \sum_{j=1}^{|I(b)|} s(I_i(a), I_j(b)), \text{ otherwise}, \end{cases}$$

here I(v) is the set of in-neighbours of vertex v, constant $c \in (0, 1)$. Writing n^2 equations (one equation for each pair of vertices) gives us a system with unique solution [4].

One can find a solution of such system by using the following iterative process:

$$R_0(a,b) = \begin{cases} 1, \ a = b, \\ 0, \text{ otherwise,} \end{cases}$$
(1)

$$R_{k+1}(a,b) = \begin{cases} 1, a = b, \\ 0, \text{ if } I(a) = \emptyset \text{ or } I(b) = \emptyset, \\ \frac{c}{|I(a)||I(b)|} \sum_{v \in I(a)} \sum_{w \in I(b)} R_k(w,v), \text{ otherwise.} \end{cases}$$
(2)

It is shown in [4] that $R_k(a, b)$ converges to s(a, b).

The iterative process (2) can be written in the matrix form as follows:

$$S_{k+1} = cW^T S_k W - c \operatorname{diag}(W^T S_k W) + I, \, S_0 = I,$$
(3)

here W is the adjacency matrix A normalized by columns $W = AD^{-1}$ with D being a diagonal matrix with

$$D_{i,i} = \sum_{j=1}^{n} A_{i,j}.$$

3 Low-rank approximation

Due to SimRank itself being a symmetric matrix (which can be seen from (3)) we choose symmetric form for the low-rank approximation

$$\tilde{S} = I + UDU^T,\tag{4}$$

where I is an identity matrix of n-th order, U and D are correspondingly orthonormal and diagonal matrices of sizes $n \times m$ and $m \times m$.

Instead of the iterative process (3) converging to the precise SimRank matrix S we consider the following iterative process:

$$\tilde{S}_{k+1} = W^T \tilde{S}_k W - \operatorname{diag}(W^T \tilde{S}_k W) + I.$$
(5)

Substituting (4) into (5) with arbitrary initial matrices U_0 and D_0 gives us the following equation for U_{k+1} and D_{k+1} :

$$I + U_{k+1}D_{k+1}U_{k+1}^{T} = W^{T}(I + U_{k}D_{k}U_{k}^{T})W - \text{diag}(W^{T}W + W^{T}U_{k}DU_{k}^{T}W) + I,$$

from which we derive

$$U_{k+1}D_{k+1}U_{k+1}^T = M_k,$$

where $M_k = W^T (I + U_k U_k^T) W - \text{diag}(W^T W + W^T U_k U_k^T W)$. Calculation of matrices U_{k+1} and D_{k+1} is based on the eigenvalue decomposition of matrix M:

$$M_k = \tilde{U}\tilde{D}\tilde{U}^T$$

here \tilde{U}, \tilde{D} are matrices of eigenvectors and eigenvalues correspondingly, and \tilde{D} is ordered from greatest to least along its diagonal. Using a priori chosen approximation rank r we from matrices U_{k+1} and D_{k+1} :

$$U_{k+1} = \tilde{U}_r, D_{k+1} = \tilde{D}_r,$$

here \tilde{U}_r is matrix of the first r eigenvectors and \tilde{D}_r is a matrix of first r eigenvalues. Convergence analysis is complicated due to k-rank projection operation not being Lipschitz.

4 Advantages over existing methods

The proposed method has memory requirements $O(n \max(r, d))$ and computational complexity $O(rkn^2)$. The iterative algorithm from the original paper [4] has memory requirements $O(n^2)$ and computational complexity $O(kn^2d^2)$ which is $O(kn^4)$ in worst-case scenario. A number of attempts was made to speedup SimRank computation. [6] proposes three optimization strategies: skipping computation of similarity between some node pairs, optimizations of SimRank iterative process and pruning. In the end it improves worst-case computational complexity of algorithm to $\min(O(nl), O(n^3/\log_2(n)))$, with *l* denoting the number of object-to-object relationships. The memory requirements are the same as with the original paper, namely $O(n^2)$.

Another approach, based on the approximation of SimRank by Sylvester equation is pioneered in [5]. While this approach provides nice and well understood algebraic equation with already available solvers implemented in all popular programming languages, it requires computation of W^{-1} which is a full matrix, while W is usually sparse. There are number of works extending on this idea, for example [7] proposes low-rank approximation to Sylvester equation or [8] proposes low-rank approximation for SimRank equation written in the form of discrete Lyapunov equation. It should be noted that those equations are in fact only approximation to SimRank. It can be easily seen from an example graph provided in original paper [4]. The adjacency matrix is

The result for original iterative simrank algorithm gives the following SimRank matrix:

1	1.0	0	0	0.1323	0.03388	
	0	1.0	0	0.4136	0.1059	
	0	0	1.0	0.04235	0.3308	
	0.1323	0.4136	0.04235	1.0	0.08822	
ſ	0.03388	0.1059	0.3308	0.08822	1.0	J

The result of the Lyapunov equation based approximation from [5] gives:

(1.0	$3.013 \cdot 10^{-15}$	$8.797 \cdot 10^{-16}$	0.1323	0.03388
	$6.25 \cdot 10^{-16}$	1.0	$2.796 \cdot 10^{-15}$	0.4136	0.1059
	$3.2 \cdot 10^{-15}$	$6.729 \cdot 10^{-16}$	1.0	0.04235	0.3308
	0.1323	0.4136	0.04235	0.5399	0.08822
	0.03388	0.1059	0.3308	0.08822	0.632

As we can see even for such small and simple example the discrepancy not negligible: the $S_{4,4}$ and $S_{5,5}$ significantly differ from 1. On slightly more complex tests non-diagonal elements will differ, too. For example, we can modify this graph adding an edge between StudentA and StudentB (see the Figure 1) which gives us the following adjacency matrix:

The result for original iterative SimRank algorithm:

1	1.0	0.1809	0.2262	0.1993	0.5523	
	0.1809	1.0	0.2933	0.6209	0.1702	
			1.0		0.2721	,
	0.1993	0.6209	0.3807	1.0	0.1744	
	0.5523	0.1702	0.2721	0.1744	1.0)

and result of algorithm from [5]:

(0.5653	0.08779	0.1097	0.09898	0.2538		
	0.08779	0.6522	0.1366	0.3276	0.08348		
		0.1366					
		0.3276					
	0.2538	0.08348	0.1377	0.08661	0.4639	Ι	

As one can see the differences are too large to be ignored.

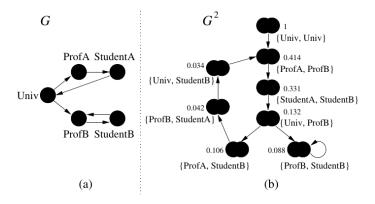


Figure 1: Example graph from original SimRank paper. a) Graph b) Corresponding SimRank scores

5 Speeding up with probabilistic spectral decomposition

Spectral decomposition of the matrix M could be replaced by its probabilistic approximation from work [2]. Here is a short description of used algorithm, provided for readers convenience.

Algorithm 1: Probabilistic spectral decomposition				
Data : Symmetric matrix M , approximation rank r , oversampling				
parameter p				
Result : Approximate eigenvalue decomposition $M \approx U \Lambda U^T$				
1. Select approximation rank r and oversampling parameter p ;				
2. Generate $n \times (r+p)$ matrix Z with elements drawn from standard				
Gaussian distribution;				
3. Form $n \times (r+p)$ matrix $Y = MZ$;				
4. Construct an $n \times (r+p)$ matrix Q whose columns form an				
orthonormal basis for the range of Y ;				
5. Form $(r+p) \times (r+p)$ matrix $B = Q^T M Q$;				
6. Compute spectral decomposition $B = V^T \Lambda V$;				
7. Use QV as approximation of eigenvectors of matrix M ;				

For more detailed information about probabilistic approaches for low-rank approximation we direct reader to [2].

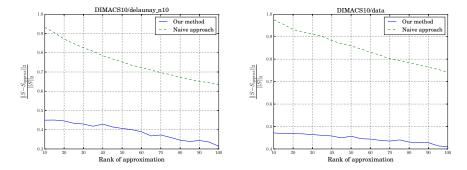


Figure 2: Dependence of relative error on approximation rank

Using this our final algorithm can be formulated as follows:

 Algorithm 2: Low-rank SimRank approximation

 Data: Column normalized adjacency matrix W, approximation rank r, oversampling parameter p, number of iterations k

 Result: Matrices U and D such $S \approx I + UDU^T$ set initial values for U, D;

 for i=1...k do

 $A_1 \leftarrow W^T WZ$;

 $A_2 \leftarrow W^T UDU^T WZ$;

 $A_3 \leftarrow diag(A_1 + A_2)Z$;

 U, D \leftarrow probabilistic spectral decomposition of $A_1 + A_2 - A_3$;

We can also have a better approximation of SimRank in the form

$$S \approx I + W^T W + W^T U D U^T W - W^T diag(W^T W + W^T U D U^T W)W, \quad (6)$$

which is essentially one iterative step done as in original iterative algorithm (3) with approximative SimRank used as initial guess. While this form will result in dense matrix this is form can be effectively used for querying.

6 Numerical experiments

The proposed method provides fixed memory and computation complexity, but the question about the approximation quality is still open. While no amount of numerical experiments can replace good theoretical estimates it nevertheless sheds some light on proposed method behaviour. All experiments are done in MATLAB 2014a.

In this section we present our experimental study of proposed algorithm on a graphs from DIMACS10 Challenge Collection¹. First we studied dependence

¹https://www.cise.ufl.edu/research/sparse/matrices/DIMACS10/

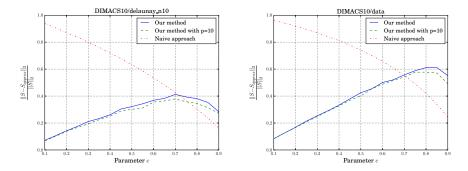


Figure 3: Dependence of relative error on c

of relative error of our method on approximation rank. For comparison we used best rank r approximation of the SimRank matrix. We call this method naive because it does not take into account structure of the SimRank matrix. Methods based on Sylvester or Lyapunov equation usually employ some kind of lowrank approximation and, if those equations would describe SimRank precisely, it would be their upper limit. As can be seen from Figure 2 the proposed method provides superior accuracy. For those experiments c = 0.5 was selected and no oversampling (p = 0) was used. The second part of the experiments shows dependence of relative error on c with and without oversampling. Based on estimations from [2] p = 10 is chosen. As we can see from Figure 3 our method provides better approximation for most part of values of c. As expected oversampling provides some improvement.

name	n	rank	nnz	nnz/n	corr	err
chesapeake	39	3	340	8.72	0.57	0.12
data	2851	285	30186	10.59	0.82	0.42
delaunay n10	1024	102	6112	5.97	0.67	0.30
delaunay n11	2048	204	12254	5.98	0.67	0.41
delaunay n12	4096	409	24528	5.99	0.68	0.60
delaunay n13	8192	819	49094	5.99	0.68	0.82
uk	4824	482	13674	2.83	0.24	0.66
vsp data and seymourl	9167	916	111732	12.19	0.89	0.39

Here nnz is the number of nonzero elements in the adjacency matrix, nnz/n is the average degree of vertex, corr is correlation between S and \tilde{S} with diagonals removed and

$$\operatorname{err} = \|\frac{S}{\|S\|_2} - \frac{S}{\|\tilde{S}\|_2}\|_2$$

From this table is clearly seen that the accuracy of our method depends on the connectivity of the given graph, the higher the connectivity the greater accuracy will be.

6.1 Experiment with Wikipedia

We used Simple English Wikipedia corpus to find semantic relatedness between concepts. We had 150495 entities(order of our matrix) which was a slightly higher than the number of articles in the given wiki at the time of writing, because some of those entities are redirection stubs. We used undirected graph representation of inter-wiki links which gave us 4454023 non zero elements in adjacency matrix. For graph that large direct computation of SimRank is infeasible. We used the following parameters for the experiment: c = 0.3, rank = 6000, no-oversampling and did ten iterations. While original paper [4] suggests c = 0.3 later it was suggested to use c = 0.6 for better results [6] and we choose c = 0.3 because it gave us subjectively better results. In experiment we used virtual server (VZ container) with 16 CPU cores and 100GiB RAM available (host node has 32 cores: 4 CPUs, each is 8-core AMD Opteron Processor 6272, 128GiB RAM). With this setup computations took roughly 40 hours.

Some examples provided in the table below. The first row is the word for which most similar words were queried, then in each of the columns most similar words are listed ordered by their SimRank score. The scores themselves would take too much space (they differ in 4-th or 5-th significant figures) and hence are omitted.

GNU	Earth (planet)	Liquid		
Richard Matthew Stallman	Planet earth	Plasma (matter)		
Linux operating system	SOL III	Matters		
*nix	Geomagnetic	Particle theory of matter		
Debian linux	Kola superdeep borehole	Potable water		
Linux (kernel)	Oblate	Watery		
Hurd	Guns, Germs, and Steel	Dihydrogen monoxide		
Kernel (Computer science)	Ganges Plain	Hematological		

Those results look very promising, despite small approximation rank (compared to matrix order). Two factors contribute to this: high average vertex degree of ≈ 29.6 and empirically observed localization of errors in more dissimilar items. Investigation of both factors requires further work.

7 Acknowledgements

We are particularly grateful for the valuable technical assistance given by A.A. Sadovsky and D.A. Podlesnykh.

References

- Yuanzhe Cai, Gao Cong, Xu Jia, Hongyan Liu, Jun He, Jiaheng Lu, and Xiaoyong Du. Efficient algorithm for computing link-based similarity in real world networks. In *Data Mining*, 2009. ICDM '09. Ninth IEEE International Conference on, pages 734–739, Dec 2009.
- [2] N. Halko, P. Martinsson, and J. Tropp. Finding structure with randomness: Probabilistic algorithms for constructing approximate matrix decompositions. SIAM Review, 53(2):217–288, 2011.
- [3] Guoming He, Cuiping Li, Hong Chen, Xiaoyong Du, and Haijun Feng. Using graphics processors for high performance simrank computation. *Knowledge* and Data Engineering, IEEE Transactions on, 24(9):1711–1725, Sept 2012.
- [4] Glen Jeh and Jennifer Widom. Simrank: A measure of structural-context similarity. In Proceedings of the Eighth ACM SIGKDD International Conference on Knowledge Discovery and Data Mining, KDD '02, pages 538–543, New York, NY, USA, 2002. ACM.
- [5] Cuiping Li, Jiawei Han, Guoming He, Xin Jin, Yizhou Sun, Yintao Yu, and Tianyi Wu. Fast computation of simrank for static and dynamic information networks. In *Proceedings of the 13th International Conference on Extending Database Technology*, EDBT '10, pages 465–476, New York, NY, USA, 2010. ACM.
- [6] Dmitry Lizorkin, Pavel Velikhov, Maxim Grinev, and Denis Turdakov. Accuracy estimate and optimization techniques for simrank computation. *The VLDB Journal*, 19(1):45–66, 2010.
- [7] Makoto Onizuka, Yasuhiro Fujiwara, Hiroaki Shiokawa, and Makoto Nakatsuji. Efficient search algorithm for simrank. In *Proceedings of the 2013 IEEE International Conference on Data Engineering (ICDE 2013)*, ICDE '13, pages 589–600, Washington, DC, USA, 2013. IEEE Computer Society.
- [8] Weiren Yu and Julie A. McCann. Sig-sr: Simrank search over singular graphs. In Proceedings of the 37th International ACM SIGIR Conference on Research & Development in Information Retrieval, SIGIR '14, pages 859–862, New York, NY, USA, 2014. ACM.