Utility indifference pricing and hedging for structured contracts in energy markets*

Giorgia Callegaro[†] Luciano Campi[‡] Valeria Giusto[§] Tiziano Vargiolu[†] February 20, 2016

Abstract

In this paper we study the pricing and hedging of structured products in energy markets, such as swing and virtual gas storage, using the exponential utility indifference pricing approach in a general incomplete multivariate market model driven by finitely many stochastic factors. The buyer of such contracts is allowed to trade in the forward market in order to hedge the risk of his position. We fully characterize the buyer's utility indifference price of a given product in terms of continuous viscosity solutions of suitable nonlinear PDEs. This gives a way to identify reasonable candidates for the optimal exercise strategy for the structured product as well as for the corresponding hedging strategy. Moreover, in a model with two correlated assets, one traded and one nontraded, we obtain a representation of the price as the value function of an auxiliary simpler optimization problem under a risk neutral probability, that can be viewed as a perturbation of the minimal entropy martingale measure. Finally, numerical results are provided.

Keywords: Swing contract, virtual storage contract, utility indifference pricing, HJB equations, viscosity solutions, minimal entropy martingale measure.

1 Introduction

In the last fifteen years, since the start of the energy market deregulation and privatization in Europe and in the U.S., the study of energy markets became a challenging topic from both a practical and a theoretical perspective. Especially important is the problem of pricing and hedging of energy contracts. This is far from being trivial because of the peculiarity of the models and since these contracts typically have a very complex structure, incorporating optionality features which can be exercised by the buyer at multiple times. The two main examples of products used in energy markets for primary supply are swing contracts and forward contracts. While the structure of the forward contracts is rather simple, swing contracts are

^{*}This work was partly supported by the grant CPDA138873-2013 of the University of Padova "Stochastic models with spatial structure and applications to new challenges in Mathematical Finance, with a focus on the post-2008 financial crisis environment and on energy markets". Part of this work was done while the first and fourth authors were visiting LSE in November 2013 and while the second author was Visiting Scientist at the University of Padova in June 2014 and July 2015: the financial contribution of the two institutions is kindly acknowledged. Moreover, the authors wish to thank René Aïd, Enrico Edoli, Paola Mannucci and the participants to the 2014 ISEFI Conference in Paris for valuable comments.

[†]Department of Mathematics, University of Padova, via Trieste 63, 35121 Padova, Italy.

[‡]Corresponding author. Address: London School of Economics, Department of Statistics, Columbia House, 10 Houghton Street, London WC2A 2AE, United Kingdom. Email: L.Campi@lse.ac.uk

[§]Phinergy S.r.l.s., Via della Croce Rossa 112, 35129 Padova, Italy.

much more involved as they give the buyer some degrees of freedom about the quantity of energy to buy for each sub-period, usually with daily or monthly scale, subject to a cumulated constraint over the contract period. This flexibility is much welcomed by the contract buyers, as energy markets are affected by many unexpected events such as peaks in consumption related to sudden weather changes, breakdowns of power plants, financial turmoils and so on. Many other kinds of contract are traded in the energy market, they are often negotiated over-the-counter, and some of them, e.g. virtual storage contracts, also include optionality components similar to the ones of swing contracts.

The pricing of these products has a consolidated tradition in discrete time models (see, e.g. [20] or [27] and references therein), which is manly based on dynamic programming. The two papers [36] and [37] propose a different method based on optimal quantization theory. In continuous time models, the first approaches were based on optimal switching techniques (e.g., [13]) or multiple stopping (e.g., [14]). In all these articles the optionality features of the structured product can be exercised over a discrete set of stopping times, that can be chosen by the buyer.

A different approach consists in approximating the contract payoff with its continuous time counterpart. This idea has been proposed in [11] (and further exploited in [3]) for swing contracts and in [16, 22, 45] for virtual storage contracts. Other examples of structured contracts can be treated with the same methodology, see e.g. Benth and Eriksson [8] for flexible load contracts and tolling agreements. The main advantage of this approach is that it makes the pricing problem more tractable, since it allows using the stochastic control theory in continuous time, based on PDE methods. In those papers, the price of a structured contract is defined - in analogy with American options - as the supremum, over all the strategies available to the buyer, of the expected payoff, where the expectation is taken under a given risk-neutral measure. When the model for the underlying of the structured contract is Markovian, as it happens in most of the models used in practice, the pricing problem reduces to solving the corresponding Hamilton-Jacobi-Bellman (HJB) equation. Notice that the choice of the riskneutral measure is not at all obvious since energy market models are typically incomplete, because of the presence of assets bearing non tradable risks. Moreover, with the exception of [46] which focuses on gas storage contracts and uses a delta-hedging approach, the problem of hedging the risk coming from a long position in those structured products is not considered in those papers. Hedging such contracts can be quite a delicate task in energy markets, since the underlying of the contracts is often not tradable, hence the buyer has to trade in some other asset with a good correlation with the underlying. For an extensive review of the existing literature with descriptions of the most traded contracts and a detailed comparison between the main articles we refer to the very recent book [1].

Our contribution to the literature consists in building on the idea of continuously approximating the payoff as in [3, 11], in order to provide a general framework, where both problems of pricing and hedging of structured contracts can be solved in a consistent fashion. The main novelty of this paper is that the buyer of the given structured contract is allowed to (at least partially) hedge his position by trading in forward contracts, written on the underlying of the structured contract itself or on some asset correlated with the underlying. We model the forward market as a general incomplete multivariate market model with finitely many forward contracts (with different maturities), evolving over time as diffusions whose coefficients depend on a certain number of exogenous stochastic factors with Markovian dynamics. The underlying of the structured contract is defined as a function of such factors. This setting includes many models that have been previously proposed and studied in the literature, e.g. [2, 12, 15, 44] to

cite a few.

Being the market incomplete, we adopt the utility in difference price (henceforth UIP) approach, which is one of the most appealing ways of pricing in incomplete markets, since it naturally incorporates the buyer preferences in the price of the contract. We assume that the preferences of the buyer can be encoded in an exponential utility function with a risk aversion parameter $\gamma > 0$. The UIP approach has been extensively used for pricing European and American options in a wide range of financial market models. We refer to [29] for an excellent survey on this approach. This approach was already used for energy derivatives in Fiorenzani [23], but to our knowledge never for the evaluation of structured products.

We apply this method for evaluating a rather general structured derivative. Its buying UIP will be characterized as the difference between the two log-value functions of the agent (with and without the contract), that can be obtained as the unique viscosity solutions of a suitable HJB equations. Our results are consistent with the ones in [3, 11, 16, 22, 45], in the case of complete market models. Moreover, the shape of such HJB equation gives reasonable candidates for the optimal withdrawal strategy of the structured product, as well as for the related hedging strategy.

Finally, we push our general results further in two specific examples. One of them is a class of models with two risky assets, one traded and one nontraded, and constant correlation. This includes models with a nontraded asset and basis risk, which have been studied by many authors (see, e.g., the papers [18, 28, 34] to cite only a few). For these models, we obtain a representation of the price as the value function of an auxiliary simpler optimization problem under a risk-neutral probability, that can be viewed as a perturbation of the minimal entropy martingale measure. Such a perturbation is due to the dependence of drift and volatility of the traded asset on the nontraded one and depends on the value function without the contract. It seems that such a measure change is new to the incomplete market literature. The second example is based on a slight generalization of the two-factor model developed in [15] for energy markets, where the factors can be correlated.

The paper is organized as follows. In Section 2 we formulate the problem of pricing, by introducing the general payoff of the structured contracts, the market model and the (exponential) utility indifference price. In Section 3, we characterize the UIP in terms of viscosity solutions of suitable HJB equations. In Section 4 we consider the two examples described above while Section 5 presents some numerical applications of our results. Finally, Section 6 concludes.

Notation. In what follows, unless explicitly stated, vectors will be column vectors, the symbol "*" will denote transposition and the trace of a square matrix A will be denoted by $\operatorname{tr}(A)$. Furthermore, $\langle a,b\rangle:=a^*b$ will stand for the Euclidean scalar product. We choose as matricial norm $|A|=\sqrt{\operatorname{tr}(AA^*)}$. On the set \mathcal{S}_n of all symmetric squared matrices of order n, we define the order $A\leq B$ if and only if $B-A\in\mathcal{S}_n^+$, the subspace of nonnegative definite matrices in \mathcal{S}_n . We will denote by I_n the identity matrix of dimension n.

2 Formulation of the problem

Let T > 0 be a finite time horizon. All the processes introduced below will be defined on the canonical probability space $(\Omega, \mathcal{F}, \mathbb{P})$, where $\Omega := C([0,T]; \mathbb{R}^d)$ is the space of all continuous functions from [0,T] into \mathbb{R}^d . For $\omega \in \Omega$, we set $W_t(\omega) = \omega(t)$ and define $(\mathcal{F}_t)_{t \in [0,T]}$ as the smallest right-continuous filtration such that W is optional. Moreover, $\mathcal{F} := \mathcal{F}_T$. We let \mathbb{P} be

the Wiener measure on (Ω, \mathbb{F}_T) . We can assume without loss of generality that such a filtration is complete.

2.1 Structured products

In this section we give a short description of the main structured products that are traded in energy markets. The typical payoff is given by a family of random variables

$$C_T^u := \int_0^T L(P_s, Z_s^u, u_s) ds + \Phi(P_T, Z_T^u), \tag{2.1}$$

indexed by a control u, which typically represents the marginal quantity of commodity purchased and it belongs to a suitable set of admissible controls \mathcal{U} that we will specify later. In particular, the admissible controls take values in some bounded interval $[0, \bar{u}]$ for a given threshold $\bar{u} > 0$. The variable P in the equation (2.1) above denotes the spot price of the commodity (e.g., gas) and $Z_t^u := z_0 + \int_0^t u_s ds$ for all $t \in [0, T]$, for some initial value $z_0 \geq 0$. For technical reasons, that will become clear in the proofs of our results, we will need the following assumption on the structured products.

Assumption 2.1. The functions $L : \mathbb{R} \times [0, \bar{u}T] \times [0, \bar{u}] \to \mathbb{R}$ and $\Phi : \mathbb{R} \times [0, \bar{u}T] \to \mathbb{R}$ in (2.1) are continuous and bounded.

The most common structured products in energy markets are swing and virtual storage contracts. More details are given just below. See also the subsequent Remark 2.4 explaining how one can safely modify these contracts in order to satisfy Assumption 2.1.

Example 2.2 (Swing contract). For a swing contract one has (see, e.g., [3, 11])

$$L(p, z, u) = u(p - K),$$

where K is the purchase price or strike price, and u is any admissible control. These products usually include some additional features, such as inter-temporal constraints on u or on the cumulated control Z^u or some penalty function appearing in the payoff. More precisely, constraints on u and Z^u are typically of the form $Z_T^u \in [m, M]$, with $0 \le m < M$, with possibly further intermediate constraints on $Z_{t_i}^u$, $t_i < T$, i = 1, ..., k. In the absence of such additional constraints, a penalty is usually present which can be expressed as a function Φ of the terminal spot price P_T and cumulated consumption Z_T^u . A typical form of Φ is

$$\Phi(p,z) = -C\left((m-z)^{+} + (z-M)^{+}\right) \tag{2.2}$$

for constants C > 0 and $0 \le m < M$ (see [3, 11] and references therein). We will focus on the latter case, i.e., a non-zero penalty function $\Phi(P_T, Z_T^u)$ without any other contraints on the admissible controls.

Example 2.3 (Virtual storage contract). These products replicate a physical gas storage position, while being handled as pure trading contracts. In this case one has

$$L(p, z, u) = p(u - a(z, u)),$$
 $\Phi(p, z) = -C(M - z),$

with C, M > 0 suitable constants, $a(z, u) := \bar{a} \mathbb{1}_{u < 0}$ and where the control u is such that

$$u_t \in [u_{\text{in}}(Z_t^u), u_{\text{out}}(Z_t^u)], \quad t \in [0, T],$$

where u_{in} , u_{out} are suitable deterministic functions given by the physics of fluids: their typical shapes are

$$u_{\text{in}}(z) := -K_1 \sqrt{\frac{1}{z + Z_b} + K_2}, \qquad u_{\text{out}}(z) := K_3 \sqrt{z}$$

with $Z_b, K_i > 0$, i = 1, 2, 3, given constants [16, 22, 45].

Remark 2.4. The boundedness of L as in Assumption 2.1 is not verified in the two Examples 2.2 and 2.3, where L is linear in p, which can in principle take any real value. In practice, one can artificially bound L, for example by introducing

$$\tilde{L}(p, z, u) := \max(-\kappa, \min(L(p, z, u), \kappa)),$$

so that $|\tilde{L}(p,z,u)| \leq \kappa$ for all (p,z,u), for a suitably chosen and large enough threshold $\kappa > 0$ such that the instantaneous profit should not be larger than κ in absolute value with high probability. The same truncation argument can be applied to the penalty function $\Phi(p,z)$. Alternatively, one could truncate the unbounded variable p appearing in both payoffs L and Φ .

2.2 The market model

The spot price of the commodity, P, underlying the structured products, is modelled as $P_t := p(t, X_t)$, where $p : [0, T] \times \mathbb{R}^m \to \mathbb{R}$ is a measurable function and X represents the factors driving the market. We assume that the process X has Markovian dynamics

$$dX_t = b(t, X_t) dt + \Sigma^*(t, X_t) dW_t, \quad X_0 = x \in \mathbb{R}^m,$$
 (2.3)

with drift $b:[0,T]\times\mathbb{R}^m\to\mathbb{R}^m$ and volatility matrix $\Sigma:[0,T]\times\mathbb{R}^m\to\mathbb{R}^{d\times m}$.

We also assume that $n \leq d$ forward contracts on the commodity P are traded in the market, with maturities $T_1 < \ldots < T_n$, with $T_1 \geq T$. Letting F^i to denote the price of the forward contract with maturity T_i , $i = 1, \ldots, n$, we assume that the dynamics of $F := (F^1, \ldots, F^n)$ is given by

$$dF_t = \text{diag}(F_t) \left(\mu_F(t, X_t) dt + \sigma_F^*(t, X_t) dW_t \right), \quad F_0 = f_0 \in \mathbb{R}^n,$$
 (2.4)

for some functions $\mu_F : [0,T] \times \mathbb{R}^m \to \mathbb{R}^n$ and $\sigma_F : [0,T] \times \mathbb{R}^m \to \mathbb{R}^{d \times n}$.

Assumptions on the coefficients of X and F are given below. We will always assume throughout the paper that the interest rate is zero.

Notice that the forward contracts are not necessarily written on the commodity with spot price P, as they could also be written on some correlated commodity. For instance, P could be the spot price of gasoline, while the F's are written on oil, as in [12, 23]. This can be also due to illiquidity or to the fact that forward contracts relative to the commodity do not exist: for a detailed discussion of this phenomenon, see [12, Section 2.3].

We will always work under the following standing assumptions on the coefficients of the model:

Assumption 2.5. (i) The function $p:[0,T]\times\mathbb{R}^m\to\mathbb{R}$ is continuous.

(ii) The coefficients $b:[0,T]\times\mathbb{R}^m\to\mathbb{R}^m$ and $\Sigma:[0,T]\times\mathbb{R}^m\to\mathbb{R}^{d\times m}$ of the factor process X are continuous functions, Lipschitz in x uniformly in t and with linear growth in x uniformly in t.

(iii) The drift $\mu_F : [0,T] \times \mathbb{R}^m \to \mathbb{R}^n$ and the volatility $\sigma_F : [0,T] \times \mathbb{R}^m \to \mathbb{R}^{d \times n}$ are continuous functions, Lipschitz in x uniformly in t and with linear growth in x uniformly in t.

Under such assumptions, the SDEs (2.3) and (2.4) are well-known to admit a unique strong solution (X, F) such that $X_0 = x$ and $F_0 = f_0$ (see, e.g., Theorem 13.1 in [43, Chapter V]).

2.3 Admissible strategies and utility indifference price

We consider an agent whose preferences are modelled by an exponential utility function $U(x) = -\frac{1}{\gamma}e^{-\gamma x}$, $x \in \mathbb{R}$, with risk aversion parameter $\gamma > 0$. We assume that (s)he has a long position in $q \geq 0$ units of a given structured product with payoff $C_T = (C_T^u)_{u \in \mathcal{U}}$ with C_T^u as in (2.1). Moreover, in order to hedge away the risk attached to such a contract, (s)he trades in the financial market of forward contracts described in the previous section. At any time $s \in [0, T]$, the agent invests the amount of wealth π_s^i in the forward contracts F^i with $i = 1, \ldots, n$. Hence the evolution of the agent's portfolio is

$$\left\langle \pi_s, \frac{dF_s}{F_s} \right\rangle = \sum_{i=1}^n \pi_s^i \frac{dF_s^i}{F_s^i} = \left\langle \pi_s, \mu_F(s, X_s) ds + \sigma_F^*(s, X_s) dW_s \right\rangle,$$

where we recall that $\langle \cdot, \cdot \rangle$ denotes the Euclidean scalar product in \mathbb{R}^n and we use the notation

$$\frac{dF_s}{F_s} := \left(\frac{dF_s^i}{F_s^i}\right)_{i=1,\dots,n} = \mu_F(s, X_s) ds + \sigma_F^*(s, X_s) dW_s, \quad s \in [0, T].$$

At this point, we need to specify the set A of admissible strategies.

Definition 2.6. Let $\bar{u} > 0$ be a given threshold. The set of admissible controls \mathcal{A} is the set of all couples (u, π) , where u is any adapted process such that $u_t \in [0, \bar{u}]$ for all $t \in [0, T]$, and π is any progressively measurable \mathbb{R}^n -valued process such that

$$\sup_{t \in [0,T]} \mathbb{E}\left[\exp\left(\varepsilon |\pi_t|^2\right)\right] < \infty, \tag{2.5}$$

for some $\varepsilon > 0$. We will denote by \mathcal{U} the set of all admissible controls u. Moreover, \mathcal{A}_t (resp. \mathcal{U}_t) will be the set of admissible controls (u, π) (resp. admissible controls u) starting from t.

Now, we are ready to introduce the utility indifference (buying) price of q units of the structured product C_T . We will use the notation $C_{t,T}^u$ for the payoff of the structured contract C_T^u starting at time t, i.e.,

$$C_{t,T}^{u} = \int_{t}^{T} L(P_s, Z_s^{u}, u_s) ds + \Phi(P_T, Z_T^{u}), \quad t \in [0, T].$$

Moreover, we set $C_T^u = C_{0,T}^u$.

Definition 2.7. The utility indifference (buying) price at time t for a position $q \geq 0$ in the structured product, when starting from the initial portfolio value y_t , is defined as the unique \mathcal{F}_t -measurable random variable v_t solution (whenever it exists) to

$$V(y_t - v_t, q) = V(y_t, 0), (2.6)$$

where

$$V(y_t, q) := \sup_{(u, \pi) \in \mathcal{A}_t} \mathbb{E}_t \left[-\frac{1}{\gamma} \exp\left(-\gamma \left(y_t + \int_t^T \left\langle \pi_s, \frac{dF_s}{F_s} \right\rangle + qC_{t, T}^u \right) \right) \right], \tag{2.7}$$

and \mathbb{E}_t stands for the conditional expectation given \mathcal{F}_t .

Clearly, $V(y_0, q)$ gives the maximal expected utility from terminal wealth, computed at time 0, that an agent with an exponential utility can obtain starting from an initial wealth y_0 and having a position $q \ge 0$ in the structured product. Therefore, the (buying) UIP defined above represents the highest price the buyer is willing to pay for q units of the structured contract.

The maximization problem (2.7) can be easily translated into a standard Markovian control problem by suitably redefining the set of state variables as follows. Let $t \in [0, T]$. First, using Equation (2.1), we can rewrite the terminal wealth as follows

$$y_t + \int_t^T \left\langle \pi_s, \frac{dF_s}{F_s} \right\rangle + qC_{t,T}^u = y_t + \int_t^T \left\langle \pi_s, \frac{dF_s}{F_s} \right\rangle + q \int_t^T L(P_s, Z_s^u, u_s) ds + q \Phi(P_T, Z_T^u).$$

Using the fact that $P_t = p(t, X_t)$ is a function of the factor process X, we obtain that the value function in (2.7) equals

$$V(t, x, y, z; q) := \sup_{(u, \pi) \in \mathcal{A}_t} \mathbb{E}_{t, x, y, z} \left[G\left(X_T, Y_T^{u, \pi}, Z_T^u \right) \right], \tag{2.8}$$

where the reward function G is given by

$$G(x, y, z) := -\frac{1}{\gamma} e^{-\gamma(y + q\Phi(p(T, x), z))}, \tag{2.9}$$

and the state variables $(X, Y^{u,\pi}, Z^u)$ evolve as

$$\begin{cases}
dX_s = b(s, X_s)ds + \Sigma^*(s, X_s)dW_s, \\
dY_s^{u,\pi} = (\langle \pi_s, \mu_F(s, X_s) \rangle + qL(p(s, X_s), Z_s^u, u_s)) ds + \langle \pi_s, \sigma_F^*(s, X_s)dW_s \rangle, \\
dZ_s^u = u_s ds,
\end{cases} (2.10)$$

with initial conditions $(X_t, Y_t^{u,\pi}, Z_t^u) = (x, y, z)$. Notice that the linear growth properties set in Assumption 2.5 combined with the boundedness of L in Assumption 2.1 give the following estimate for the controlled state process $(X, Y^{u,\pi}, Z^u)$:

$$\mathbb{E}_{t,x,y,z} \left[\sup_{t \le \tau \le T} |(X_{\tau}, Y_{\tau}^{u,\pi}, Z_{\tau}^{u})|^{p} \right] \le C_{u,\pi} (1 + |(x, y, z)|^{p}), \quad t \in [0, T), \quad p \ge 1,$$
 (2.11)

for some constant $C_{u,\pi} > 0$, which depends possibly on the control (π, u) and is uniform in t.

Remark 2.8. Observe that the linear growth condition on b and Σ (cf. Assumption 2.5(ii)) imply, through an application of Gronwall's lemma, that

$$\sup_{t \in [0,T]} \mathbb{E}\left[e^{\eta |X_t|^2}\right] < \infty,\tag{2.12}$$

for some $\eta > 0$.

Within this formulation, the UIP of $q \ge 0$ units of the structured product is the unique solution $v_t = v(t, x, y, z; q)$ (whenever it exists) to

$$V(t, x, y - v_t, z; q) = V(t, x, y, z; 0).$$

Remark 2.9. In principle, the controls associated to the virtual storage contract described in Example 2.3 do not satisfy Definition 2.6, where the control u_t belongs to $[0, \bar{u}]$ with \bar{u} constant. However, this example can be reduced to our setting by simply reparameterizing the control. In fact, one could define a new control c with values in [-1,1] such that the old control u satisfies $u_t = f(c_t, Z_t)$ for a suitable function f(c, z) given by

$$f(c,z) := \begin{cases} cK_1 \sqrt{\frac{1}{z+Z_b} + K_2}, & 0 \le c \le 1, \\ cK_3 \sqrt{z}, & -1 \le c \le 0, \end{cases}$$

and Z solves

$$dZ_t = f(c_t, Z_t) dt$$
, $Z_0 = z_0$.

Remark 2.10. Here, we briefly discuss two papers, [31] and [40], that do not fit (strictly speaking) the literature on structured products but that are somewhat related. Indeed, they both deal with the pricing of a physical/industrial asset using a UIP approach with an investment component. However, even though the optimization problems in [31, 40] are mathematically similar to the one considered here, the controls affecting the asset are switching controls with finitely many states. Hence their methods, that are based on optimal switching and BSDEs, are different from ours. Finally, our model is more specific than theirs as it is tailor-made for the pricing and hedging of structured contracts on energy.

3 Characterization of the UIP with viscosity solutions

In this section we characterize, under some further technical assumptions given below, the UIP in terms of viscosity solutions of suitable Cauchy problems. More precisely, we prove that the log-value functions for problem (2.8) with zero initial wealth, defined as

$$J(t, x, z; q) := -\frac{1}{\gamma} \log \left(-V(t, x, 0, z; q) \right), \quad q \ge 0, \tag{3.1}$$

can be characterized as the unique continuous viscosity solutions with quadratic growth to a suitable Cauchy problem. The UIP is obtained from there as the difference between the two log-value functions, corresponding to the problems with and without the structured products. This is done using some techniques developed in Pham [38] together with recent results on uniqueness for a class of second order Bellman-Isaacs equations, established in Da Lio and Ley [17].

3.1 Heuristics on the value function PDE

In this section we derive, in a heuristic way, the PDE that the value functions appearing in the definition of UIP are expected to satisfy. It is a classical property in the presence of an exponential utility function (see, e.g., the papers [4, 5, 6, 29, ?]) that one can factor out the initial wealth y so that

$$V(t, x, y, z; q) = e^{-\gamma y} V(t, x, 0, z; q), \quad y \in \mathbb{R}.$$

Hence, by definition of UIP, we deduce

$$e^{-\gamma(y-v)}V(t,x,0,z;q) = V(t,x,y-v,z;q) = V(t,x,y,z;0) = e^{-\gamma y}V(t,x,0,z;0)$$

so that the UIP v is given by

$$v = -\frac{1}{\gamma} \log \frac{V(t, x, 0, z; q)}{V(t, x, 0, z; 0)} = J(t, x, z; q) - J(t, x, z; 0), \tag{3.2}$$

where J denotes the log-value function defined in (3.1). From the general theory of stochastic optimal control with Markovian state variables it is clear that the value function V is expected to satisfy the following HJB equation

$$V_t(t, x, y, z; q) + \sup_{(u, \pi) \in [0, \bar{u}] \times \mathbb{R}^n} \mathcal{L}^{u, \pi} V(t, x, y, z; q) = 0,$$
(3.3)

with terminal condition V(T, x, y, z; q) = G(x, y, z) and where

$$\mathcal{L}^{u,\pi}V = (\langle \pi, \mu_F \rangle + qL) V_y + \langle b, V_x \rangle + uV_z + \frac{1}{2} |\pi^* \sigma_F^*|^2 V_{yy} + \frac{1}{2} \text{tr} \left(\Sigma \Sigma^* V_{xx} \right) + \pi^* \sigma_F^* \Sigma^* V_{xy}$$

is the generator of the state variable (X,Y,Z). Recalling that $V(t,x,y,z;q) = -e^{-\gamma y - \gamma J(t,x,z;q)}$, we can easily deduce from (3.3) the following PDE for the log-value function J := J(t,x,y,z;q):

$$J_t + \sup_{\substack{(u,\pi)\in[0,\bar{u}]\times\mathbb{R}^n\\-\frac{1}{2}\gamma|\Sigma J_x|^2 + \frac{1}{2}\operatorname{tr}\left(\Sigma^*\Sigma J_{xx}\right) - \gamma\pi^*\sigma_F^*\Sigma J_x\right]} \left[\langle \pi,\mu_F\rangle + qL + \langle b,J_x\rangle + uJ_z - \frac{1}{2}\gamma|\pi^*\sigma_F^*|^2\right]$$
(3.4)

The Hamiltonian therein is maximised by the control $\hat{\pi}$, given by

$$\hat{\pi}^q = (\sigma_F^* \sigma_F)^{-1} \left(\frac{\mu_F}{\gamma} - \sigma_F^* \Sigma J_x \right). \tag{3.5}$$

Substituting $\hat{\pi}^q$ into the equation (3.4) leads to

$$J_t + \frac{1}{2\gamma} \langle (\sigma_F^* \sigma_F)^{-1} \mu_F, \mu_F \rangle + \langle \bar{b}, J_x \rangle + \sup_{u \in [0, \bar{u}]} \left[u J_z + q L \right]$$

$$-\frac{1}{2} \gamma J_x^* B J_x + \frac{1}{2} \operatorname{tr} \left(\Sigma^* \Sigma J_{xx} \right) = 0,$$

$$(3.6)$$

where

$$\bar{b} := b - \Sigma^* \sigma_F (\sigma_F^* \sigma_F)^{-1} \mu_F \tag{3.7}$$

and B is a $m \times m$ symmetric matrix given by

$$B := \Sigma^* \Sigma - (\sigma_F^* \Sigma)^* (\sigma_F^* \sigma_F)^{-1} (\sigma_F^* \Sigma) = \Sigma^* (I_d - \sigma_F (\sigma_F^* \sigma_F)^{-1} \sigma_F^*) \Sigma.$$

$$(3.8)$$

The terminal condition for V translates into

$$J(T, x, z; q) = \frac{\log \gamma}{\gamma} + q\Phi(p(T, x), z), \quad (x, z) \in \mathbb{R}^m \times [0, \bar{u}T]. \tag{3.9}$$

Remark 3.1. In order to compute the UIP as in Equation (2.6), we first calculate J(t,x,z;0), which satisfies Equation (3.6) with the terminal condition $J(T,x,z;0) = \frac{\log \gamma}{\gamma}$. It is a classical and intuitive result that, in this situation, J(t,x,z;0) does not depend on z. Denoting J(t,x,z;0) by $J^0(t,x)$ for simplicity, we have that it fulfills

$$J_t^0 + \frac{1}{2\gamma} \langle (\sigma_F^* \sigma_F)^{-1} \mu_F, \mu_F \rangle + \langle \bar{b}, J_x^0 \rangle - \frac{1}{2} \gamma J_x^{0,*} B J_x^0 + \frac{1}{2} \text{tr} \left(\Sigma^* \Sigma J_{xx}^0 \right) = 0.$$
 (3.10)

Thus, subtracting Equation (3.10) from Equation (3.6) and using the fact that

$$-\frac{1}{2}\gamma J_x^* B J_x + \frac{1}{2}\gamma J_x^{0,*} B J_x^0 = -\frac{1}{2}\gamma v_x^* B v_x - \gamma J_x^{0,*} B v_x$$

we obtain the following PDE for the UIP v:

$$v_t + \langle \bar{b}, v_x \rangle + \sup_{u \in [0, \bar{u}]} \left[uv_z + qL \right] + \frac{1}{2} \text{tr} \left(\Sigma^* \Sigma v_{xx} \right) - \frac{1}{2} \gamma v_x^* B v_x - \gamma J_x^{0,*} B v_x = 0, \tag{3.11}$$

with the terminal condition

$$v(T, x, z; q) = q \Phi(p(T, x), z).$$
 (3.12)

Notice that solving the HJB equation for the UIP v(t, x, z; q) above requires the knowledge of J^0 , which is the log-value function of the optimal investment problem with no claim. This phenomenon is due to the presence of the non-tradable factors X in the dynamics of the forward contracts F and it has been observed in a somewhat different model in [5], where the non-tradable factors follow a pure jump dynamics.

3.2 Existence and uniqueness results

In this section we show that the log-value function J is the unique continuous viscosity solution with quadratic growth of equation (3.6) with the terminal condition (3.9). From there, the UIP v is easily found via the equality (3.2). We will work under the following standing assumption. Recall that the matrix B has been defined in (3.8).

Assumption 3.2. The following properties hold:

- (i) b is C^1 , B and $\langle \Sigma^* \sigma_F (\sigma_F^* \sigma_F)^{-1}, \mu_F \rangle$ are C^1 and Lipschitz in x uniformly in t.
- (ii) μ_F is bounded and $\langle (\sigma_F^* \sigma_F)^{-1} \mu_F, \mu_F \rangle$ is C^1 and Lipschitz in x uniformly in t.
- (iii) $\sigma_F^* \sigma_F$ is bounded and uniformly elliptic, i.e., for some $\epsilon > 0$,

$$(\sigma_F^* \sigma_F)(t, x) \ge \epsilon I_n, \quad \text{for all } (t, x) \in [0, T] \times \mathbb{R}^m.$$
 (3.13)

(iv) The matrix B is positive semidefinite and there exists a constant $\delta > 0$ (uniform in t, x) such that

$$\frac{1}{\delta}|\xi|^2 \le \langle \xi, B\xi \rangle \le \delta|\xi|^2 \tag{3.14}$$

for all vectors $\xi \in \text{Im}(B)$, the image of B.

Some comments on these hypotheses are in order. All the assumptions above, with the exception of C^1 -regularities and boundedness of μ_F (linear growth is actually sufficient) have to be imposed in order to apply the method and the results established in [17]. In particular, condition (iv) on B is related to the coercivity hypothesis in Assumption A1 in [17], which has a crucial role in the proof of their comparison theorem. Such a property has to be verified on a case-by-case basis. Some examples where this assumption is verified are provided in Section 4.

The additional C^1 -regularity assumptions as well as the boundedness of μ_F allow us to adapt results from [38] to get the quadratic growth condition of the log-value function J^0 of the investment problem with no claim. Furthermore, thanks to Assumption 2.1 on the structured contract, the latter property will be inherited by the log-value function, J, with the claim.

We are now ready to state the main result of the paper.

Theorem 3.3. Let Assumptions 2.1 and 2.5 hold. Under Assumption 3.2, the log-value function J, defined in (3.1), is the unique continuous viscosity solution with quadratic growth of the Cauchy problem (3.6) with terminal condition (3.9).

Before proving the theorem, we give a preliminary result showing that the value function V is a (possibly discontinuous) viscosity solution of a Hamilton-Jacobi-Bellman (HJB) equation in the interior of its domain. Its proof is postponed to the Appendix.

Proposition 3.4. Let Assumptions 2.1 and 2.5 hold. Under Assumption 3.2, the value function V in (2.8) is a (possibly discontinuous) viscosity solution of the HJB equation

$$V_t(t, x, y, z; q) + \sup_{(u, \pi) \in [0, \bar{u}] \times \mathbb{R}^n} \mathcal{L}^{u, \pi} V(t, x, y, z; q) = 0, \qquad (t, x, y, z) \in [0, T) \times \mathbb{R}^m \times \mathbb{R} \times \mathbb{R}$$
 (3.15)

with terminal condition V(T, x, y, z; q) = G(x, y, z), where

$$\mathcal{L}^{u,\pi}V = (\langle \pi, \mu_F \rangle + qL) V_y + \langle b, V_x \rangle + uV_z + \frac{1}{2} |\pi^* \sigma_F^*|^2 V_{yy} + \frac{1}{2} \operatorname{tr} \left(\Sigma \Sigma^* V_{xx} \right) + \pi^* \sigma_F^* \Sigma^* V_{xy}.$$

At this point we are in position to prove Theorem 3.3.

Proof of Theorem 3.3. We consider the existence first. This is an easy consequence of Proposition 3.4 above, which gives that the value function V is a viscosity solution of equation (3.15). It then suffices to use the definition of viscosity solution to check that the log-value function J defined in (3.1) is a (possibly discontinuous) viscosity solution of the PDE (3.6).

To complete the proof, it remains to show that J is unique in the class of all continuous viscosity solutions with quadratic growth for the Cauchy problem (3.6) and (3.9). The main idea for uniqueness is to use the comparison theorem in [17, Th. 2.1]. For reader's convenience, we split the rest of the proof into two steps.

(i) Reduction to Da Lio and Ley [17] setting. First, we use a Fenchel-Legendre transform to express the quadratic term in our pricing PDE (3.6) into an infimum over the image of B of a suitable function. More precisely, we apply a classical result in convex analysis (e.g. [42, Ch.III, Sect. 12]) to get

$$F(w) := -\frac{1}{2} \langle w, Bw \rangle = \inf_{\alpha \in \text{Im}(B)} \{ -\tilde{F}(\alpha) - \langle \alpha, w \rangle \} = \inf_{\alpha \in \mathbb{R}^m} \{ -\tilde{F}(\alpha) - \langle \alpha, w \rangle \}, \tag{3.16}$$

for all vectors $w \in \mathbb{R}^m$, where \tilde{F} is the conjugate of F, which is also given by

$$\tilde{F}(\alpha) = -\frac{1}{2} \langle \alpha, B^{-1} \alpha \rangle,$$

when $\alpha \in \text{Im}(B)$ and $-\infty$ otherwise. Notice that the first infimum in (3.16) is computed over the image of B since the matrix B is not necessarily invertible in our framework. Using (3.16), we can rewrite equation (3.6) as

$$J_t + \frac{1}{2\gamma} \langle (\sigma_F^* \sigma_F)^{-1} \mu_F, \mu_F \rangle + \langle \bar{b}, J_x \rangle + \sup_{u \in [0, \bar{u}]} \left[u J_z + q L \right] + \gamma F(J_x) + \frac{1}{2} \operatorname{tr} \left(\Sigma^* \Sigma J_{xx} \right) = 0,$$
(3.17)

with \bar{b} as in (3.7) and with terminal condition $J(T, x, z; q) = \frac{\log \gamma}{\gamma} + q\Phi(p(T, x), z)$. In order to reduce this PDE to the one in [17, Eq. (1.1)], we apply the time reversal transformation $\hat{J}(t, x, z; q) := J(T - t, x, z; q)$, turning the PDE (3.17) into the following

$$-\widehat{J}_t + \frac{1}{2\gamma} \langle (\sigma_F^* \sigma_F)^{-1} \mu_F, \mu_F \rangle + \langle \overline{b}, \widehat{J}_x \rangle + \sup_{u \in [0, \overline{u}]} \left[u \widehat{J}_z + q L \right] + \gamma F(\widehat{J}_x) + \frac{1}{2} \operatorname{tr} \left(\Sigma^* \Sigma \widehat{J}_{xx} \right) = 0,$$
(3.18)

with the initial condition

$$\widehat{J}(0, x, z; q) = \frac{\log \gamma}{\gamma} + q\Phi(p(T, x), z). \tag{3.19}$$

Notice that this Cauchy problem is a particular case of the one studied in [17] since our Assumptions 2.1, 2.5 and 3.2 imply Assumptions (A1), (A2), (A3) in [17]. In particular, Assumption 3.2(iv) implies the same property for B^{-1} , giving (A1)(iii) in [17]. Indeed on the image of B, $B^{1/2}$ as well its inverse $B^{-1/2}$ are well-defined. Since $B^{-1/2}: \text{Im}(B) \to \text{Im}(B)$, we have that, e.g., the LHS in (3.14) implies $\delta^{-1}|B^{-1/2}y|^2 \leq \langle B^{-1/2}y, BB^{-1/2}y \rangle$ for all $y \in \text{Im}(B)$, leading to $\langle y, B^{-1}y \rangle \leq \delta |y|^2$ for all $y \in \text{Im}(B)$. The other inequality is obtained in a similar way.

(ii) Uniqueness. We proceed by contradiction. Assume that there exists another continuous viscosity solution with quadratic growth \tilde{J} of the Cauchy problem (3.18) with terminal condition (3.19). Then, by calling J^* and \tilde{J}^* their u.s.c. envelopes and J_* and \tilde{J}_* their l.s.c. envelopes, we have, by definition of viscosity solution, that J^* , \tilde{J}^* are u.s.c. viscosity subsolutions and J_* , \tilde{J}_* are l.s.c. viscosity supersolutions of equation (3.18), obviously with $\tilde{J}_* \leq \tilde{J}^*$. We also have $J_*(T,x,z;q) \leq \frac{\log \gamma}{\gamma} + q\Phi(p(T,x),z) \leq J^*(T,x,z;q)$, by definition of upper and lower envelopes. We now want to prove that

$$J^{*}(T, x, z; q) \le \frac{\log \gamma}{\gamma} + q\Phi(p(T, x), z) \le J_{*}(T, x, z; q), \tag{3.20}$$

for all $q \ge 0$, $x \in \mathbb{R}^m$, $z \in [0, \bar{u}T]$. To prove the inequalities (3.20) it suffices to apply Theorem 4.3.2 and subsequent Remark 4.3.5 in [39].¹

Moreover it can be proved that J(t, x, z; q) has quadratic growth in (x, z), uniformly in t, for all $q \ge 0$ (ref. Lemma B.1 in the Appendix). Then, by the comparison theorem [17, Theorem 2.1], we have that

$$J_* \le J^* \le \tilde{J}_* \le \tilde{J}^* \le J_*$$

on $[0,T] \times \mathbb{R}^m \times \mathbb{R}$. This implies that $J_* = J^* = J = \tilde{J}$, and that J is continuous. The proof is therefore complete.

As a consequence of the result in Theorem 3.3, we have a good candidate for the optimal hedging strategy, which is given by

$$\hat{h}^q := \hat{\pi}^q - \hat{\pi}^0 = -(\sigma_F^* \sigma_F)^{-1} \sigma_F^* \Sigma v_x, \tag{3.21}$$

where v_x is the gradient with respect to the factor variables, when it exists, of the UIP. Indeed, the candidate optimal strategy with or without the structured product in the portfolio is given

¹Notice that in our case the function G appearing in the statement of Theorem 4.3.2 in [39] can be chosen to be any positive number.

by equation (3.5), where J = J(t, x, z; q) with q > 0 or q = 0 in the two cases, respectively. Thus the optimal hedging strategy \hat{h}^q is given by

$$\hat{\pi}^{q} - \pi^{0} = \hat{\pi}(t, x, z; q) - \hat{\pi}(t, x, z; 0)$$

$$= -(\sigma_{F}^{*} \sigma_{F})^{-1} \sigma_{F}^{*} \Sigma (J_{x}(t, x, z; q) - J_{x}(t, x, z; 0))$$

$$= -((\sigma_{F}^{*} \sigma_{F})^{-1} \sigma_{F}^{*} \Sigma v_{x})(t, x, z; q),$$

in analogy with [4, 5]. Concerning the optimal exercise policy \hat{u} of the structured contract, a candidate in feedback form is given by solving the maximization problem

$$\max_{u \in [0,\bar{u}]} \left[uv_z(t,x,z;q) + qL(p,z,u) \right].$$

For an explicit formula, consider the case $L(p, z, u) = u\ell(p, z)$ with ℓ bounded. In this case, it is easy to see that

$$\hat{u}(t, x, z; q) = \bar{u} \mathbf{1}_{[v_z(t, x, z; q) > q\ell(p, z)]}.$$

Even though working with viscosity solutions does not allow to justify rigorously the optimality of such controls, we observe that they are consistent with the optimal policies that have been obtained in the past literature for more specific models (see e.g. [3, 11]).

Remark 3.5. Note that we have worked on the log-value function's PDE (3.6) instead of on the PDE for the price v (cf. equation (3.11)). The reason for doing so is that the latter is more delicate to handle due to the fact that it contains the first derivative J_x^0 of the log-value function with no claim. Applying Da Lio and Ley results directly to equation (3.11) would require a Lipschitz continuity for J_x^0 uniformly in t, which is difficult to have in general. Nonetheless, when this condition is satisfied as in Cartea-Villaplana (see Subsection 4.2) and in the linear dynamics model in Example 4.6, the same arguments go through with less assumptions than in Theorem 3.3. Indeed, the boundedness of the payoffs L and Φ implies that the UIP v is bounded and so it has quadratic growth. Therefore, Lemma B.1 is not needed anymore and neither are all the C^1 -regularities and the boundedness of μ_F as in Assumption 3.2. Under the remaining assumptions and when μ_F has linear growth in x uniformly in t (replacing its boundedness) we can prove that v is the unique continuous viscosity solution with quadratic growth to equation (3.11) with terminal condition (3.12). The proof is analogous to that of Theorem 3.3, it is therefore omitted.

Remark 3.6 (Complete market case). When the market is complete, i.e. d=n and σ_F has full rank, we have B=0 so that Assumption 3.2(iv) is trivially satisfied and J_x^0 does not appear in the PDE for v anymore. In this case, we can work directly with the PDE for v along the same lines as in the previous Remark 3.5. Therefore, under Assumptions 2.1, 2.5 and 3.2(i)-(ii)-(iii), one can show that v is the unique continuous viscosity solution with quadratic growth of the HJB equation

$$v_t + \langle b - \Sigma^* (\sigma_F^*)^{-1} \mu_F, v_x \rangle + \frac{1}{2} \text{tr} \left(\Sigma^* \Sigma v_{xx} \right) + \sup_{u \in [0, \bar{u}]} \left[u v_z + q L \right] = 0, \tag{3.22}$$

with terminal condition

$$v(T, x, z; q) = q\Phi(p(T, x), z).$$
 (3.23)

Moreover, one can weaken the boundedness of μ_F and require only linear growth in x uniformly in t. This result extends to our setting previous ones in [3, 11, 16, 22, 45], which were obtained for particular types of structured contracts, e.g., swings and virtual storages, and without trading in forward contracts.

4 Examples

4.1 A class of models with two assets and constant correlation

In this section we focus on the following incomplete market model:

$$\begin{cases}
\frac{dF_t}{F_t} = \mu_F(t, X_t) dt + \bar{\sigma}_F(t, X_t) dW_t^1, \\
dX_t = b(t, X_t) dt + \sigma(t, X_t) \left(\rho dW_t^1 + \sqrt{1 - \rho^2} dW_t^2 \right),
\end{cases} (4.1)$$

where $W=(W^1,W^2)$ is a bidimensional Brownian motion and $\rho \in (-1,1)$. This is clearly a particular case of the general model in the previous section with $\sigma_F^*(t,x) = (\bar{\sigma}_F(t,x),0)$, $\Sigma^*(t,x) = \sigma(t,x)(\rho,\sqrt{1-\rho^2})$ and $P_t = p(t,X_t)$ for some continuous function p(t,x). This model is a generalization of the usual Black-Scholes model with basis risk (see [18, 28, 34] among many others), with the additional feature that the non traded asset or factor X can appear in the coefficients of the traded asset F.

We suppose that Assumptions 2.1 and 2.5 are in force. Concerning Assumption 3.2, we are going to specialize it to the present setting as follows. Observe first that the quantity $\langle \Sigma^* \sigma_F(\sigma_F^* \sigma_F)^{-1}, \mu_F \rangle$ appearing in Assumption 3.2(i) reads as

$$\langle \Sigma^* \sigma_F (\sigma_F^* \sigma_F)^{-1}, \mu_F \rangle (t, x) = \rho \mu_F (t, x) \frac{\sigma(t, x)}{\bar{\sigma}_F (t, x)}$$

while the scalar product $\langle (\sigma_F^* \sigma_F)^{-1} \mu_F, \mu_F \rangle$ in Assumption 3.2(ii) is

$$\langle (\sigma_F^* \sigma_F)^{-1} \mu_F, \mu_F \rangle (t, x) = \frac{\mu_F^2(t, x)}{\bar{\sigma}_F^2(t, x)}.$$

and $(\sigma_F^*\sigma_F)(t,x)$ in Assumption 3.2(iii) corresponds to $(\sigma_F^*\sigma_F)(t,x) = \bar{\sigma}_F^2(t,x)$. Finally, we have $B(t,x) = (1-\rho^2)\sigma^2(t,x)$. Hence, Assumption 3.2 is guaranteed by the conditions listed just below and the general results in Theorem 3.3 can be safely applied.

Assumption 4.1. Let the following properties hold:

- (i) $b \in C^1$, $\sigma \in C^1$:
- (ii) μ_F is bounded;
- (iii) σ and $\bar{\sigma}_F$ are bounded and bounded away from zero;
- (iv) $\frac{\mu_F}{\bar{\sigma}_F} \in C^1$ and it is Lipschitz in x uniformly in t.

In this more specific setting, we can obtain more information on the structure of the value function of the buyer of q units of the structured product provided we have the following

Assumption 4.2. Let the log-value function J_x^0 be Lipschitz in x uniformly in t.

Under this assumption, we do not need to suppose that μ_F is bounded as in 4.1(ii) above. Indeed the considerations in Remark 3.5 apply, so that in particular μ_F can be a linear function of x as in Example 4.6 below.

Let C_T^u be the payoff of a given structured contract as in (2.1). Inspired by the results in Oberman and Zariphopoulou [41], which in turn extend El Karoui and Rouge [19] to American

options, we obtain a representation of the UIP of the structured product C_T^u as the value function of an auxiliary optimization problem with respect to the control u only, under a suitable equivalent martingale measure involving the derivative J_x^0 of the log-value function of the problem with no claim, and where γ is replaced by a modified risk aversion $\tilde{\gamma} = \gamma(1 - \rho^2)$.

Let us consider the measure \mathbb{Q}^0 defined as

$$\frac{d\mathbb{Q}^{0}}{d\mathbb{P}}\Big|_{\mathcal{F}_{t}} := D_{t}^{0} := \exp\left(-\int_{0}^{t} \theta_{u}^{*} dW_{u} - \frac{1}{2} \int_{0}^{t} |\theta_{u}|^{2} du\right), \quad t \in [0, T], \tag{4.2}$$

where $W = (W^1, W^2)^*$ and θ is given by

$$\theta_t = (\theta_t^1, \theta_t^2)^* = \left(\frac{\mu_F}{\bar{\sigma}_F}, \ \gamma \sqrt{1 - \rho^2} \sigma J_x^0\right)^* (t, X_t).$$
 (4.3)

Notice that the stochastic exponential is well defined, since X has continuous paths and $\mu_F/\bar{\sigma}_F$ is continuous, so that the stochastic integral $\int_0^t \theta_u^1 dW_u^1$ is well-defined for every t. Moreover, the second integral $\int_0^t \theta_u^2 dW_u^2$ is also well-defined thanks to the continuity of $\sigma(t, X_t)$ and the linear growth of J_x^0 (cf. Lemma B.1).

Finally, in order for the equation (4.2) to define a probability measure, we need to impose that $\mathbb{E}[D_T^0] = 1$. This equality holds true when, for instance, J_x^0 is bounded, so that in particular Novikov's criterion applies. More generally, one could use the deterministic criteria proposed in [32] (e.g. Theorem 2.1 therein).

Remark 4.3. In the case when the coefficients of F do not depend on the state variable X, when, e.g. both follows geometric Brownian motions with constant correlation, we have that $J_x^0 \equiv 0$, and \mathbb{Q}^0 coincides with the minimal entropy martingale measure. Therefore the measure \mathbb{Q}^0 can be viewed as a perturbation of the minimal entropy martingale measure (see [?]) where the correction involves the log-value function J^0 of the optimal pure investment problem.

In what follows we will need the following preliminary lemma, stating the dynamics of the spot price under the martingale measure \mathbb{Q}^0 . Its proof is based on a standard application of Girsanov's theorem, and it is therefore omitted.

Lemma 4.4. Assume $\mathbb{E}[D_T^0] = 1$. Then the dynamics of X under \mathbb{Q}^0 is given by

$$dX_t = \tilde{b}(t, X_t)dt + \sigma(t, X_t)dW_t^0, \tag{4.4}$$

where

$$\tilde{b}(t, X_t) := \left(b - \rho \sigma \frac{\mu_F}{\bar{\sigma}_F} - \tilde{\gamma} \sigma^2 J_x^0\right) (t, X_t)$$

and

$$dW_t^0 := \rho dW_t^1 + \sqrt{1 - \rho^2} dW_t^2 + \left(\rho \frac{\mu_F}{\overline{\sigma}_F} + \tilde{\gamma} \sigma J_x^0\right) (t, X_t) dt$$

defines a \mathbb{Q}^0 -Brownian motion and $\tilde{\gamma} = \gamma(1 - \rho^2)$.

The following proposition extends to our setting the characterisation in Oberman and Zariphopoulou [41, Prop. 10].

Proposition 4.5. Let the standing Assumptions 2.1, 2.5, 4.1(i)-(iii)-(iv) and 4.2 hold. Then the UIP v = v(t, x, z; q) satisfies

$$v(t, x, z; q) = \sup_{u \in \mathcal{U}_t} \left(-\frac{1}{\tilde{\gamma}} \ln \mathbb{E}^0_{t, x, z} \left[e^{-\tilde{\gamma} q C^u_{t, T}} \right] \right), \tag{4.5}$$

where $\mathbb{E}^0_{t,x,z}$ denotes the conditional expectation under \mathbb{Q}^0 .

Proof. We prove the result by showing that the candidate function

$$\tilde{v} = \tilde{v}(t, x, z; q) := \sup_{u \in \mathcal{U}_t} \left(-\frac{1}{\tilde{\gamma}} \ln \mathbb{E}^0_{t, x, z} \left[e^{-\tilde{\gamma} q C^u_{t, T}} \right] \right)$$

satisfies equation (3.11) with terminal condition (3.12) and we conclude using the comparison theorem in Da Lio and Ley [17, Th. 2.1]. To this end, write \tilde{v} as

$$\tilde{v}(t,x,z;q) = -\frac{1}{\tilde{\gamma}}\ln(-w(t,x,z;q)), \tag{4.6}$$

with

$$w(t, x, z; q) := \sup_{u \in \mathcal{U}_t} \mathbb{E}^0_{t, x, z} \left[-e^{-\tilde{\gamma}qC^u_{t, T}} \right].$$

The value function w above solves the following Cauchy problem in a viscosity sense

$$\begin{cases} w_t(t, x, z; q) + \sup_{u \in [0, \bar{u}]} [\mathcal{L}^u w(t, x, z; q) - \tilde{\gamma} q L(p(t, x), z, u) w(t, x, z; q)] = 0 \\ w(T, x, z; q) = -\exp(-\tilde{\gamma} q \Phi(p(T, x), z)) \end{cases}$$

with

$$\mathcal{L}^u w = \tilde{b} w_x + u w_z + \frac{1}{2} \sigma^2 w_{xx}.$$

The corresponding Cauchy problem for \tilde{v} is immediately obtained:

$$\begin{cases}
\tilde{v}_t(t, x, z; q) + \sup_{u \in [0, \bar{u}]} \left[\tilde{\mathcal{L}}^u \tilde{v}(t, x, z; q) + q L(p(t, x), z, u) \right] = 0 \\
\tilde{v}(T, x, z; q) = q \Phi(p(T, x), z),
\end{cases}$$
(4.7)

with

$$\tilde{\mathcal{L}}^u \tilde{v} = \tilde{b} \tilde{v}_x + u \tilde{v}_z + \frac{1}{2} \sigma^2 \left[\tilde{v}_{xx} - \tilde{\gamma} \tilde{v}_x^2 \right],$$

which is a particular case of equation (3.11) in this setting.

To identify \tilde{v} with the UIP v and conclude, we need a uniqueness result for the Cauchy problem (4.7). Since J_x^0 is assumed to be Lipschitz in x uniformly in t, we can use Remark 3.5 to get the existence of a unique continuous viscosity solution with quadratic growth to the Cauchy problem (4.7). Finally, the boundedness of the payoff $C_{t,T}^u$ (cf. Assumption 2.1) clearly implies that the value function $\tilde{v}(t,x,z)$ has quadratic growth. Thus the proof is complete. \square

The previous proposition suggests the following approach to compute the UIP and the corresponding (partial) hedging strategy of a given structured product in this setting:

• first, solve the pure optimal investment problem V(t, x, y; 0) with no claim;

- second, compute the x-derivative of the log-value function J^0 giving the new probability measure \mathbb{Q}^0 as well as the corresponding dynamics of X;
- finally, solve the maximisation problem in (4.5), which is now computed with respect to the control u only; its value function gives the UIP while its derivative with respect to x gives the hedging strategy via (3.5).

Example 4.6 (Linear dynamics model). This example is a slight generalization of the model studied in [12, Section 2.2]:

$$dF_t = F_t \left((a - kX_t)dt + \bar{\sigma}_F dW_t^1 \right), \tag{4.8}$$

$$dX_t = \delta(\theta - X_t)dt + \sigma\left(\rho dW_t^1 + \sqrt{1 - \rho^2} dW_t^2\right), \tag{4.9}$$

where $a, k, \bar{\sigma}_F, \delta, \theta, \sigma$ are real constants, the correlation ρ belongs to (-1, 1), and (W^1, W^2) is a bidimensional Brownian motion as before. Here F represents the price of a forward contract with maturity T written on a commodity, whose spot price is $P_t := e^{X_t}$, i.e. $p(t, x) = e^x$ in this case. When k = 1 we obtain exactly the model in [12, Section 2.2].

Notice that if $\bar{\sigma}_F > 0$, $\sigma > 0$ and k = 0, then Assumption 4.1 holds true, while in the general case when $k \neq 0$ Assumptions 4.1 (ii) is not satisfied. Nevertheless, as we are going to see, in this example J_x^0 is Lipschitz, so that Remark 3.5 applies. Hence we can take μ_F linear in x as above.

To see that J_x^0 is Lipschitz, consider equation (3.10) which in this setting becomes

$$J_t^0 + \frac{1}{2\gamma} \frac{(a-kx)^2}{\bar{\sigma}_E^2} - \frac{\rho\sigma}{\bar{\sigma}_E} (a-kx) J_x^0 + \delta(\theta-x) J_x^0 - \frac{1}{2} \gamma \sigma^2 (1-\rho^2) \left(J_x^0\right)^2 + \frac{1}{2} \sigma^2 J_{xx}^0 = 0.$$

Then, in analogy with [9], one guesses that the solution J^0 has the general form

$$J^{0}(t,x) = \alpha(t) + \beta(t)x + \Gamma(t)x^{2},$$

such that $J^0(T,x) \equiv \frac{\log \gamma}{\gamma}$. This ansatz gives the system of first order ODEs

$$\begin{cases} \alpha' + \frac{a^2}{2\gamma\bar{\sigma}_F^2} + \left(\delta\theta - \rho\frac{\sigma}{\bar{\sigma}_F}a\right)\beta - \frac{1}{2}\gamma\sigma^2(1-\rho^2)\beta^2 + \sigma^2\Gamma = 0, \\ \beta' + \left(\rho k\frac{\sigma}{\bar{\sigma}_F} - \delta - 2\gamma\sigma^2(1-\rho^2)\Gamma\right)\beta - \frac{ak}{\gamma\bar{\sigma}_F^2} + 2\left(\delta\theta - \rho a\frac{\sigma}{\bar{\sigma}_F}\right)\Gamma = 0, \\ \Gamma' + \frac{k^2}{2\gamma\bar{\sigma}_F^2} + 2\left(\rho k\frac{\sigma}{\bar{\sigma}_F} - \delta\right)\Gamma - 2\gamma\sigma^2(1-\rho^2)\Gamma^2 = 0, \end{cases}$$

with final condition

$$\alpha(T) = \frac{\log \gamma}{\gamma}, \qquad \beta(T) = 0, \qquad \Gamma(T) = 0.$$

The system above is solvable in closed form, as the third equation is a Riccati equation in Γ , the second one is a linear equation in β , which can be solved once that Γ is known, and, finally, the first one can be solved in α just by integration.

Notice that, if the parameter k appearing in the forward drift is zero then the dynamics of the forward contract does not depend on X, so that J^0 does not depend on x, thus leading to $\beta \equiv \Gamma \equiv 0$.

Finally, equation (3.11) is given in this case by

$$\begin{aligned} v_t + \left(\delta(\theta - x) - \rho \frac{\sigma}{\bar{\sigma}_F}(a - kx) - \gamma \sigma^2 (1 - \rho^2)(\beta + 2\Gamma x)\right) v_x + \frac{1}{2}\sigma^2 v_{xx} \\ - \frac{1}{2}\gamma \sigma^2 (1 - \rho^2) v_x^2 + \sup_{u \in [0,\bar{u}]} \left[uv_z + qL\right] = 0, \end{aligned}$$

with terminal condition

$$v(T, x, z; q) = q \Phi(e^x, z).$$
 (4.10)

4.2 The Cartea-Villaplana model with correlation

Here we consider a slight generalization of the two factor model for the electricity spot price introduced by Cartea and Villaplana in [15]. While the two factors are assumed independent in the original paper [15], here we allow for a possibly non zero (constant) correlation between them. We recall briefly the main features of the model. The electricity spot log-price P_t at time t is decomposed into the sum of two stochastic factors X^C and X^D , i.e.,

$$P_t = \exp\left(\eta(t) + \alpha_C X_t^C + \alpha_D X_t^D\right),\,$$

with $\alpha_C < 0$ and $\alpha_D > 0$, where η represents a seasonal continuous deterministic component. The factors X_t^i , i = C, D, are Ornstein-Uhlenbeck processes driving, respectively, the capacity of power plants and the demand of electricity. Their dynamics is given by

$$dX_t^i = -k^i X_t^i dt + \sigma_i(t) dW_t^i,$$

where k^i are constant coefficients, $\sigma_i(t)$ are deterministic measurable functions of time and each W^i , for i=C,D, is a unidimensional Brownian motion such that $d\langle W^C,W^D\rangle_t=\rho dt$ with a constant correlation $\rho\in(-1,1)$. Notice that the Cartea-Villaplana model reduces to the Schwarz-Smith model [44] when $\alpha_C=\alpha_D=1$ and $k^C=0$ (or $k^D=0$).

In this example we work under the following standing assumptions:

Assumption 4.7. Let $\sigma_C(t)$ and $\sigma_D(t)$ be continuous, bounded and bounded away from zero over [0, T].

Since the interest rate is zero, the price at time t of a forward contract with maturity T can be computed via the usual formula $F_t = \mathbb{E}^{\mathbb{Q}}[P_T|\mathcal{F}_t]$, $t \in [0,T]$, for a suitable choice of risk-neutral measure \mathbb{Q} preserving the Gaussian structure of the model as in [15, Section 5]. Following the approach in [15] we can obtain the dynamics of the forward price under the risk-neutral measure \mathbb{Q} as

$$\frac{dF_t}{F_t} = \alpha_C e^{-k^C(T-t)} \sigma_C(t) \ dW_t^{\mathbb{Q},C} + \alpha_D e^{-k^D(T-t)} \sigma_D(t) \ dW_t^{\mathbb{Q},D},$$

where $W^{\mathbb{Q},C}$ and $W^{\mathbb{Q},D}$ are two \mathbb{Q} -Brownian motions with correlation ρ . Choosing suitably the market prices of risk as in [15] and using Assumption 4.7, we can obtain the following forward dynamics under the objective probability \mathbb{P} :

$$\frac{dF_t}{F_t} = \mu_F(t)dt + \alpha_C e^{-k^C(T-t)}\sigma_C(t) \ dW_t^C + \alpha_D e^{-k^D(T-t)}\sigma_D(t) \ dW_t^D,$$

where the drift $\mu_F(t)$ is a bounded function of time.

We deal separately with two different situations: the incomplete market case with one forward contract (recall that we have two stochastic factors) and the complete one with two forward contracts.

4.2.1 The case of one forward contract

In this case the agent is allowed to hedge the structured product by trading only in one forward contract. The Cartea-Villaplana model fits the general setting of Subsection 2.2 with $X = (X^C, X^D)^*$, whose coefficients are

$$b(t, x^C, x^D) = \begin{pmatrix} -k^C x^C \\ -k^D x^D \end{pmatrix}, \qquad \Sigma^*(t, x^C, x^D) = \begin{pmatrix} \sigma_C(t) & 0 \\ 0 & \sigma_D(t) \end{pmatrix} \cdot \begin{pmatrix} 1 & 0 \\ \rho & \sqrt{1 - \rho^2} \end{pmatrix}.$$

Notice that Σ has full rank unless $\rho = \pm 1$, as

$$\Sigma^* \Sigma = \left(\begin{array}{cc} \sigma_C^2 & \rho \sigma_C \sigma_D \\ \rho \sigma_C \sigma_D & \sigma_D^2 \end{array} \right).$$

Let us consider a forward contract F with maturity T. Here $\sigma_F(t, X_t)$ depends only on t, so that for simplicity we set $\sigma_F(t) := \sigma_F(t, X_t)$, and we have

$$\sigma_F^*(t) = \left(\alpha_C e^{-k^C(T-t)} \sigma_C(t) \quad \alpha_D e^{-k^D(T-t)} \sigma_D(t)\right) \cdot \left(\frac{1}{\rho} \frac{0}{\sqrt{1-\rho^2}}\right) \\
= \left(\alpha_C e^{-k^C(T-t)} \sigma_C(t) + \rho \alpha_D e^{-k^D(T-t)} \sigma_D(t), \sqrt{1-\rho^2} \alpha_D e^{-k^D(T-t)} \sigma_D(t)\right).$$

We note that, since the correlation between the spot and forward log-prices is not constant, this model does not fit the setting in Section 4.1.

In this model the matrix B has rank equal to one. In fact, by definition (cf. equation (3.8)) we have

$$B = \Sigma^* (I_2 - \sigma_F (\sigma_F^* \sigma_F)^{-1} \sigma_F^*) \Sigma,$$

with

$$(\sigma_F^* \sigma_F)(t) = \alpha_D^2 \sigma_D^2(t) e^{-2k^D(T-t)} + \alpha_C^2 \sigma_C^2(t) e^{-2k^C(T-t)} + 2\rho \alpha_C \alpha_D \sigma_C(t) \sigma_D(t) e^{-(k^C + k^D)(T-t)}.$$
(4.11)

Consider $x = \Sigma^{-1}\sigma_F$. Then $x \neq 0$ and we have

$$\langle x, Bx \rangle = \sigma_F^* (I_2 - \sigma_F (\sigma_F^* \sigma_F)^{-1} \sigma_F^*) \sigma_F = \sigma_F^* \sigma_F - \sigma_F^* \sigma_F (\sigma_F^* \sigma_F)^{-1} \sigma_F^* \sigma_F = 0.$$

Therefore, working on the image of B in equation (3.16) is fully justified here, as rank(B) = 1. Now, we show that Assumption 3.2(iv) is satisfied in this case. Indeed, a direct computation shows that

$$B = \kappa(t) \cdot \begin{pmatrix} \alpha_D^2 e^{-2k^D (T-t)} & -\alpha_C \alpha_D e^{-(k^C + k^D)(T-t)} \\ -\alpha_C \alpha_D e^{-(k^C + k^D)(T-t)} & \alpha_C^2 e^{-2k^C (T-t)} \end{pmatrix}$$

where

$$\kappa(t) := \frac{(1 - \rho^2)\sigma_C^2(t)\sigma_D^2(t)}{\alpha_D^2 \sigma_D^2(t)e^{-2k^D(T-t)} + \alpha_C^2 \sigma_C^2(t)e^{-2k^C(T-t)} + 2\rho\alpha_C \alpha_D \sigma_C(t)\sigma_D(t)e^{-(k^C + k^D)(T-t)}}.$$

Hence, the two eigenvalues of B are $\lambda_1(t) \equiv 0$ and

$$\lambda_2(t) = \kappa(t) \left(\alpha_D^2 e^{-k^D(T-t)} + \alpha_C^2 e^{-k^C(T-t)} \right) > 0.$$

By Assumption 4.7 we have that $\sigma_C(t)$ and $\sigma_D(t)$ are bounded and bounded away from zero over [0,T], yielding $\frac{1}{\delta} \leq \lambda_2(t) \leq \delta$ for some $\delta > 0$ independent of $t \in [0,T]$. This implies Assumption 3.2(iv).

Since in this example the two factors X^C and X^D do not enter in the coefficients of the forward contract dynamics, we expect that the derivative J_x^0 of the log-value function is zero. Indeed, this can be obtained from the PDE (3.10) satisfied by J^0 . Since μ_F and σ_F do not depend on X, such a PDE simplifies to

$$J_t^0 + \frac{1}{2\gamma} \frac{|\mu_F|^2}{|\sigma_F|^2} = 0,$$

which gives

$$J^{0}(t) = \frac{\log \gamma}{\gamma} + \int_{t}^{T} \frac{1}{2\gamma} \frac{|\mu_{F}(s)|^{2}}{|\sigma_{F}(s)|^{2}} ds.$$

Therefore $J_x^0 \equiv 0$, and equation (3.11) for the UIP becomes

$$v_t + \left(b^* - \left\langle (\sigma_F^* \sigma_F)^{-1} \sigma_F^* \Sigma, \mu_F \right\rangle \right) v_x + \frac{1}{2} \operatorname{tr} \left(\Sigma^* \Sigma v_{xx} \right) - \frac{1}{2} \gamma v_x^* B v_x + \sup_{u \in [0,\bar{u}]} \left[u v_z + q L \right] = 0.$$

Hence, under Assumption 4.7, the considerations in Remark 3.5 apply and give that the UIP v is the unique viscosity solution with quadratic growth of the PDE above.

Finally, in this case the candidate optimal hedging strategy is given by $\hat{h}^q = \hat{\pi}^q - \hat{\pi}^0 = -(\sigma_F^* \sigma_F)^{-1} \sigma_F^* \Sigma v_x$ as in (3.21), where $\sigma_F^* \sigma_F$ is as in (4.11) and

$$(\sigma_F^* \Sigma)^*(t) = \begin{pmatrix} \alpha_C e^{-(T-t)k^C} \sigma_C^2(t) + \rho \alpha_D e^{-(T-t)k^D} \sigma_C(t) \sigma_D(t) \\ \alpha_D e^{-(T-t)k^D} \sigma_D^2(t) + \rho \alpha_C e^{-(T-t)k^C} \sigma_C(t) \sigma_D(t) \end{pmatrix}.$$

4.2.2 The case of two forward contracts

We look now at the much simpler situation where the agent can hedge the structured product by trading in two forward contracts F^1 and F^2 with respective maturities T_1 and T_2 , with $T \le T_1 < T_2$. Then we have

$$\sigma_F^*(t) = \left(\begin{array}{cc} \alpha_C e^{-k^C(T_1 - t)} \sigma_C(t) & \alpha_D e^{-k^D(T_1 - t)} \sigma_D(t) \\ \alpha_C e^{-k^C(T_2 - t)} \sigma_C(t) & \alpha_D e^{-k^D(T_2 - t)} \sigma_D(t) \end{array} \right) \cdot \left(\begin{array}{cc} 1 & 0 \\ \rho & \sqrt{1 - \rho^2} \end{array} \right).$$

Of course, in this case B = 0, since σ_F is invertible. Hence, the market model is complete and we are in the situation described in Remark 3.22. Analogously to the previous case, it is possible to find an explicit expression for J^0 , which is now given by

$$J^{0}(t) = \frac{\log \gamma}{\gamma} + \int_{t}^{T} \frac{1}{2\gamma} \langle \mu_{F}(s), (\sigma_{F}^{*}\sigma_{F})^{-1}(s), \mu_{F}(s) \rangle ds.$$

Here again $J_x^0 \equiv 0$, so that Remark 3.5 applies and equation (3.11) for the UIP becomes

$$v_t + \left(b^* - \left\langle (\sigma_F^* \sigma_F)^{-1} \sigma_F^* \Sigma, \mu_F \right\rangle \right) v_x + \frac{1}{2} \operatorname{tr} \left(\Sigma^* \Sigma v_{xx} \right) + \sup_{u \in [0, \bar{u}]} \left[u v_z + q L \right] = 0.$$

Finally the candidate optimal hedging strategy is given by $\hat{h}^q = -(\sigma_F^* \sigma_F)^{-1} \sigma_F^* \Sigma v_x$ as before, where this time

$$(\sigma_F^* \sigma_F)^{-1} (\sigma_F^* \Sigma)(t) = \begin{pmatrix} \frac{e^{-(T_1 - t)k^C}}{\alpha_C \left(1 - e^{(T_1 - T_2)(k^C - k^D)}\right)} & \frac{e^{-(T_1 - t)k^D}}{\alpha_D \left(1 - e^{(T_1 - T_2)(k^D - k^C)}\right)} \\ \frac{e^{-(T_2 - t)k^C}}{\alpha_C \left(1 - e^{(T_1 - T_2)(k^D - k^C)}\right)} & \frac{e^{-(T_2 - t)k^D}}{\alpha_D \left(1 - e^{(T_1 - T_2)(k^C - k^D)}\right)} \end{pmatrix}.$$

5 Numerical results

In this section we present some numerical applications of our results to swing options (see Example 2.2)². We focus on this type of contract for essentially two reasons: first, swing options are the main type of volumetric contracts in commodity markets and, second, we want to compare our results to those in [11].

More specifically, in Subsection 5.1 we consider the benchmark case with strike price K=0 and minimal cumulated quantity m=0 and we compare the prices obtained following the UIP approach to those in [11]; in Subsection 5.2 we consider more general swing options with K>0 and m>0. In both parts, we compute the solution of the relevant PDEs using finite difference schemes, as suggested in [11].

5.1 Comparison with the results in Benth et al. [11]

Here, we compare the UIP, obtained by solving the non-linear PDE (3.11), with the risk-neutral price that one can find in the energy market literature (e.g. [3, 11, 16, 22, 45]). The latter is given in terms of a PDE which is essentially linear, except for the first derivative in z and which has the same form as Equation (3.22).

We consider, as in [11], one swing option (i.e., we take q=1) with parameter values

$$K = 0$$
, $\bar{u} = 1$, $T = 1$, $m = 0$, $M = 0.5$,

i.e., the control u belongs to [0,1] and the holder faces the problem of picking the most favorable price of the commodity, up to a certain total volume M. We set the risk-free interest rate to zero. Moreover, in order be as close as possible to the setting considered in Benth et al. [11], where Z^u is constrained to fulfil $Z_T^u \leq M = 0.5$, we use the penalty function

$$\Phi(p, z) = \min(0, -C(z - 0.5)) \tag{5.1}$$

with C = 1000. Indeed, the authors in [3] prove that when $C \to \infty$ the price of a contract with penalty Φ as in (5.1) converges to the price of a contract with the constraint on Z^u as above. Moreover, with a view towards the comparison with [11], we choose a special case of the linear dynamics model of Example 4.6 with k = 0.01 and where

$$\delta = 0.4, \quad \sigma = 0.55, \quad \theta = 3.5, \quad \sigma_F = 0.3, \quad a = 0.03, \quad \rho = 0.5.$$
 (5.2)

Finally, the risk-aversion parameter is set to be $\gamma = 0.01$.

²All the numerical tests were performed in MATLAB R2015b.

Remark 5.1. Notice that the coefficients δ , θ and σ above correspond, respectively, to κ , μ and σ in [11], and they have the same numerical values as in [11]. The remaining coefficients σ_F and α refer to the dynamics of the forward contract F, which is not part of the model in [11], and ρ is the correlation between (the logarithms of) the spot price P and F.

We compute both kinds of price (the risk-neutral price and the UIP) for such an option, solving numerically the corresponding PDE via finite difference methodology with a backward time stepping scheme. For the sake of consistency, the approximating domain for the logarithm of the spot price is the same as in [11] and the domain for Z is obviously $[0, \bar{u}T] = [0, 1]$, thus leading to a global domain $\mathcal{D} := [0, T] \times [x_{min}, x_{max}] \times [0, 1]$, with $x_{min} = \ln(21.6)$ and $x_{max} = \ln(73.9)$. The mesh and the boundary conditions are the same as in [11], as well as the numerical approximations of v_t and v_z , which are explicit in time, and v_{xx} , while there is a difference in the partial derivative with respect to x (see Benth, [11, Equations (4.9) and (4.10)]): denoting by $v_{i,j}^n$ the approximation of $v(t_n, x_i, z_j; q)$ with $n \in \{0, \dots, N\}, i \in \{0, \dots, I\}$ and $j \in \{0, \dots, J\}$ we have

$$v_x(t_n, x_i, z_j) \cong \frac{v_{i+1,j}^{n+1} - v_{i-1,j}^{n+1}}{2\Delta x},$$

with $\Delta x := \frac{x_{max} - x_{min}}{I}$.

We plot in Figure 1 the prices of the swing contract at time t=0.5, obtained with the two approaches (a similar picture can be provided at any other date). In order to stress the difference between the two prices, we do not plot the surfaces for $z \in [0.25, 0.5]$ (remember that M = 0.5). As we can see, the two price surfaces have similar shapes, even though the "classical" procedure slightly overprices the option with respect to the UIP when the log spot price is high. The difference between the two prices is clearly due to the risk aversion γ and the correlation ρ between the underlying and the forward market, where the buyer can invest. We conclude this part by illustrating in Tables 1 and 2 below the effect that those two parameters separately have on the UIP. Concerning the dependence of the UIP on γ , which are summarized in Table 1, we choose x, z and t so that the difference between the UIP for γ that varies and the UIP for $\gamma = 0.01$ is the biggest possible (on bigger discretization domain with $x_{min} = \ln(0.01)$ and $x_{max} = \ln(500)$, finding x = 6.1903, z = 0.4178, t = 0.5. Similarly Table 2 shows how the UIP varies with ρ , for x = 6.0931, z = 0, t = 0.5 and for γ fixed to 0.01. As we can see, the UIP is decreasing in γ while it is increasing in ρ . Both effects are very natural, since a higher risk aversion for the buyer is expected to induce a lower price, while one would expect a higher price as the correlation ρ with the forward market increases since this widen the hedging opportunities for the buyer so reducing the risk. The combined effect of γ and ρ is not clear in general.

γ	0.01	0.02	0.04	0.06	0.08	0.10
UIP	54.8927	52.9527	48.3202	43.5541	39.9692	37.7116

Table 1: Different values of UIP for a varying γ and x = 6.1903, z = 0.4178, t = 0.5.

ρ	0.01	0.25	0.50	0.75	0.99
UIP	283.6143	287.3581	300.0573	322.1527	350.3785

Table 2: Different values of UIP for a varying ρ and x = 6.0931, z = 0, t = 0.5.

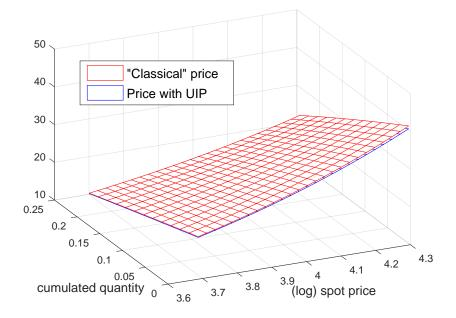


Figure 1: "Classical" price (above) of a swing contract and UIP (below). Prices are computed at t = 0.5.

5.2 A more realistic example

We now focus on computing the UIP of a more realistic swing option contract, with q = 1,

$$K = \exp(2.5), \quad \bar{u} = 1, \quad T = 1, \quad m = 0.1, \quad M = 0.5.$$

Indeed, swing contracts usually have strictly positive strike price and a nonzero minimal cumulated quantity to be purchased. The penalty function we use is the one in equation (2.2) with C=1000. We keep working under the linear dynamics model in Example 4.6, with k=0.01 and with parameters as in (5.2). We solve the PDE for v using a backward time stepping finite difference method on the domain $\mathcal{D}=[0,T]\times[x_{min},x_{max}]\times[0,1]$, where now we set $x_{min}=\ln(0.01),x_{max}=\ln(500)$. Notice that here $[x_{min},x_{max}]$ is wider than in the previous subsection, so that the probability that X belongs to this interval is higher. This leads to more stable numerical results.

The approximating schemes for v_t, v_z, v_x and v_{xx} are as in Subsection 5.1, as well as the boundary conditions, except for $x = x_{min}$: if $x = x_{min}$ the optimal operational behavior still consists in waiting as long as possible before exercising (this is because x_{min} is much smaller than the expectation of X in the long run and the price is thus expected to increase), but now we have to take into account the constraint m = 0.1 (recall that m = 0 in [11]). Hence we set:

$$u_s = \begin{cases} 0, & s \in \left(t, T - \frac{(m-z)^+}{\bar{u}}\right) \\ \bar{u}, & s \in \left(T - \frac{(m-z)^+}{\bar{u}}, T\right). \end{cases}$$

With this choice of u, it is possible to explicitly compute the approximating price (recall that

in the linear dynamics model in Example 4.6 the spot price is $P_t = e^{X_t}$ and that $\bar{u} = 1$)

$$\mathbb{E}_{t,x_{min},z} \left[\int_{t}^{T} u_{s}(e^{X_{s}} - K)ds + \Phi(e^{X_{T}}, Z_{T}^{u}) \right] = \mathbb{E}_{t,x_{min},z} \left[\int_{T-(m-z)^{+}}^{T} (e^{X_{s}} - K)ds + \Phi(e^{X_{T}}, Z_{T}^{u}) \right]$$

as done in Benth et al. [11, Appendix A].

In Figure 2 we plot the price of the swing option at two different dates. Notice that in

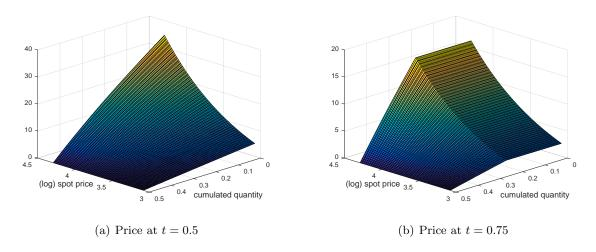


Figure 2: Price of one swing contract with minimal annual quantity m=0.1 and maximal quantity M=0.5.

both Figures 2(a) and (b) we cut the domain in z in order to focus on positive prices: for 0.5 = M < z < 1 the penalty function plays a crucial role and the price becomes negative. We see that the UIP is decreasing in z (as in [11]) and increasing in x. Moreover, from Figure 2(b) it is clear that for z > 0.25 the price is strictly decreasing. This might be explained as follows: for a fixed value of the log spot x and for t = 0.75, if z > 0.25 the value of the contract is lower than when $z \le 0.25$ and it even becomes lower and lower as z increases, since the time to maturity is equal to 0.25 and so if z > 0.25 the buyer has less opportunities to exercise the option, hence less possibilities to take advantage of (possibly) higher prices.

Moreover, as an example, in Figure 3 we show the optimal exercise strategy \hat{u} at time t=0.75 as a function of the (log) spot price x and of the cumulated quantity z. In the grey region $\hat{u}=\bar{u}$, while in the white region $\hat{u}=0$. From Figure 3 it is clear that, unless the spot price is very low, if the cumulated quantity z < m = 0.1, then it is always optimal to exercise the option, to avoid the penalty. Furthermore, when x>2.5, equivalently the spot price e^x is bigger than the strike price $K=\exp(2.5)$ and so the optimal policy consists in exercising the option (i.e., $\bar{u}=1$) whenever $z\in[0,0.25]$. On the other hand, if the spot price is higher than the strike, x>2.5, and if the cumulated quantity satisfies z>0.25 then it is not optimal to exercise the option: in the current state m< z< M, thus we are not incurring the penalty and the more we have used of our control, the higher the spot price has to be before we are willing to exercise.

We conclude this section by showing in Figure 4 the candidate optimal hedging strategy \hat{h}^1 found in equation (3.21) as a function of the (log) spot price x and of the cumulated quantity z, at time t=0.5. We notice that, being the UIP increasing in x, v_x is positive on our domain

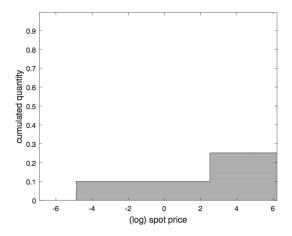


Figure 3: Optimal control \hat{u} at time t=0.75. In the grey region $\hat{u}=\bar{u}=1$, in the white region $\hat{u}=0$.

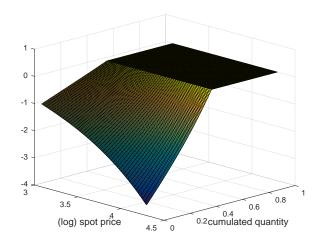


Figure 4: Candidate optimal hedging strategy \hat{h}^1 at time t = 0.5.

(recall equation (3.21)), so that \hat{h}^1 is always negative: in order to hedge a buyer position in a swing option it is always "optimal" to sell the forward contract. Moreover, for a fixed z, as the (log) spot price increases, the quantity of forward contracts to sell increases. On the other hand, for a fixed x, $\hat{\pi}$ is increasing as a function of z, for $z \in [0,0.5]$ (meaning that as the cumulated quantity z increases towards M=0.5, selling forward contracts is less and less needed), while $\hat{h}^1=0$ for $z\geq M=0.5$, as expected.

6 Conclusions

In this paper, we considered the problem of pricing and hedging of structured products in energy markets from a buyer's perspective using the (exponential) utility indifference pricing approach. The main novelty with respect to the existing literature is that buyer has the possibility to trade in the forward market in order to hedge the risk coming from the structured contract.

We characterized the UIP in terms of continuous viscosity solutions of a suitable nonlinear PDE. As a consequence, we were able to identify a candidate for the optimal exercise strategy of the structured product as well as a portfolio strategy partially hedging the financial position.

Moreover, in a more specific setting with two assets and constant correlation, we showed that the UIP equals the value function of an auxiliary simpler optimization problem under a risk neutral probability, that can be interpreted as a perturbation of the minimal entropy martingale measure.

Finally, we provided some numerical applications in the case of swing options. In particular, we computed the UIP price as well as the optimal exercise and hedging strategies for a buyer of one swing option in the linear dynamics model, by solving the corresponding nonlinear PDEs via finite difference schemes. We highlighted the differences with respect to the classical price as in [11] and discussed some qualitative properties.

References

- [1] R. Aïd. Electricity Derivatives. SpringerBriefs in Quantitative Finance. Springer, 2015.
- [2] R. Aïd, L. Campi, N. Langrené, H. Pham. A Probabilistic Numerical Method for Optimal Multiple Switching Problems in High Dimension. SIAM Journal on Financial Mathematics 5 (1) (2014), 191–231.
- [3] M. Basei, A. Cesaroni, T. Vargiolu. Optimal exercise of swing contracts in energy markets: an integral constrained stochastic optimal control problem. SIAM Journal on Financial Mathematics 5(1) (2014), 581–608.
- [4] D. Becherer. Rational hedging and valuation of integrated risks under constant absolute risk aversion. Insurance: Math. and Econ. 33 (2003), 1–28.
- [5] D. Becherer. Utility-Indifference Hedging and Valuation via Reaction-Diffusion Systems. Proc. Royal Society A, 460 (2004), 27–51.
- [6] D. Becherer, M. Schweizer. Classical solutions to reaction-diffusion systems for hedging problems with interacting Itô and point processes. The Annals of Applied Probability 15 (2) (2005), 1111–1144.
- [7] G. Benedetti, L. Campi. *Utility indifference valuation for non-smooth payoffs with an application to power derivatives*, 2015. Applied Mathematics and Optimization, forthcoming.
- [8] F. E. Benth, M. K. V. Eriksson. Energy derivatives with volume control. Chapter 16 of Handbook of Risk Management in Energy Production and Trading, ed. R. Kovacevic et al.. International Series in Operations Research & Management Science, Vol. 199, 413–432. Springer 2013.
- [9] F. E. Benth, K. H. Karlsen. A note on Merton's portfolio selection problem for the Schwartz mean-reversion model. Stochastic Analysis and Applications 23 (4) (2005), 687–704.
- [10] B. Bouchard, N. Touzi. Weak dynamic programming principle for viscosity solutions. SIAM Journal on Control and Optimization 49(3), (2011), 948–962.
- [11] F. E. Benth, J. Lempa, T. K. Nilssen. On the optimal exercise of swing options in electricity markets. The Journal of Energy Markets 4 (4) (2012), 1–27.

- [12] R. Carmona, Μ. Ludkovski. Pricing commodityderivativeswith baonline sisriskandpartial observation, 2006. preprint. Available at http://www.pstat.ucsb.edu/faculty/ludkovski/CarmonaLudkovskiBasis.pdf
- [13] R. Carmona, M. Ludkovski. Valuation of energy storage: An optimal switching approach. Quantitative Finance 10(4) (2010), 359–374.
- [14] R. Carmona, N. Touzi. Optimal multiple stopping and valuation of swing options. Mathematical Finance 18(2) (2008), 239–268.
- [15] A. Cartea, P. Villaplana. Spot price modeling and the valuation of electricity forward contracts: The role of demand and capacity. Journal of Banking and Finance, 32 (12) (2008), 2502–2519.
- [16] Z. Chen, P. A. Forsyth. A semi-lagrangian approach for natural gas storage, valuation and optimal operation. SIAM Journal on Scientific Computing 30 (1) (2007), 339–368.
- [17] F. Da Lio, O. Ley. Uniqueness results for second-order Bellman-Isaacs equations under quadratic growth assumptions and applications. SIAM J. Control Optim 45 (1) (2006), 74–106.
- [18] M.H. Davis. Optimal hedging with basis risk. In: From stochastic calculus to mathematical finance (2006), 169–187. Springer Berlin Heidelberg.
- [19] N. El Karoui, R. Rouge. *Pricing via utility maximization and entropy*. Mathematical Finance 10(2) (2000), 259–276.
- [20] E. Edoli, S. Fiorenzani, S. Ravelli, T. Vargiolu. *Modeling and valuing make-up clauses in gas swing contracts*. Energy Economics 35 (2013), 58–73.
- [21] M. Eriksson, J. Lempa, T. K. Nilssen. Swing options in commodity markets: a multidimensional Lévy diffusion model. Mathematical Methods of Operations Research 79 (1) (2014), 31–67.
- [22] B. Felix. Gas Storage valuation: a comparative study. EWL Working Paper N. 01/2012, University of Duisburg-Essen.
- [23] S. Fiorenzani. Pricing illiquidity in energy markets. Energy Risk 65 (2006), 65–71.
- [24] W. Fleming and R. W. Rishel. *Deterministic and stochastic optimal control*. Springer Verlag, 1975.
- [25] W. Fleming and H. M. Soner. Controlled Markov Processes and Viscosity Solutions. Springer, 1993.
- [26] M. Frittelli. The minimal entropy martingale measure and the valuation problem in incomplete markets. Math. Finance 10 (2000), 39–52.
- [27] P. Henaff, I. Laachir, F. Russo. Gas storage valuation and hedging. A quantification of the model risk, 2013, preprint. Available online at http://arxiv.org/abs/1312.3789.
- [28] V. Henderson. Valuation of claims on nontraded assets using utility maximization. Mathematical Finance, 12 (2002), 351–373.

- [29] V. Henderson, D. Hobson. *Utility Indifference Pricing An Overview*. Chapter 2 of *Indifference Pricing: Theory and Applications*, ed. R. Carmona, Princeton University Press, 2009.
- [30] R. Liptser, A. N. Shiryaev. Statistics of Random Processes: I. General Theory. Vol. 5. Springer Science & Business Media, 2013.
- [31] M. Ludkovski. Financial Hedging of Operational Flexibility. International Journal of Theoretical and Applied Finance, 11(8) (2008), 799–839.
- [32] A. Mijatović, M. Urusov. On the martingale property of certain local martingales. Probability Theory and Related Fields 152.1-2 (2012), 1–30.
- [33] M. Mnif. Portfolio optimization with stochastic volatilities and constraints: An application in high dimension. Applied Mathematics and Optimization 56(2) (2007), 243–264.
- [34] M. Monoyios. Performance of utility-based strategies for hedging basis risk. Quantitative Finance 4, no. 3 (2004), 245–255.
- [35] M. Musiela, T. Zariphopoulou. An example of indifference prices under exponential preferences. Finance and Stochastics 8 (2004), 229–239.
- [36] G. Pagès, O. Bardou, S. Bouthemy. Optimal quantization for the pricing of swing options. Applied Mathematical Finance, 16(2) (2009), 183–217.
- [37] G. Pagès, A.-L. Bronstein, B. Wilbertz. How to speed up the quantization tree algorithm with an application to swing options. Quantitative Finance, 10(9) (2010), 995–1007.
- [38] H. Pham. Smooth solutions to optimal investment models with stochastic volatilities and portfolio constraints. Applied Mathematics and Optimization 46(1) (2002), 55–78.
- [39] H. Pham. Continuous-time Stochastic Control and Optimization with Financial Applications. Springer, 2009.
- [40] A. Porchet, N. Touzi and X. Warin. Valuation of power plants by utility indifference and numerical computation. Mathematical Methods of Operations research 70(1) (2009), 47–75.
- [41] A. Oberman, T. Zariphopoulou. *Pricing early exercise contracts in incomplete markets*. Computational Management Science 1 (1) (2003), 75–107.
- [42] R. T. Rockafellar. Convex Analysis. Princeton University Press, Princeton, NJ 1970.
- [43] L.C.G Rogers, D. Williams. *Diffusions, Markov processes and martingales: Volume 2, Itô calculus.* Cambridge University Press, 2000.
- [44] E. Schwartz, J. E. Smith. Short-Term Variations and Long-Term Dynamics in Commodity Prices. Management Science 46 (7) (2000), 893–911.
- [45] M. Thompson, M. Davison, H. Rasmussen. Natural Gas Storage Valuation and Optimization: a real option application. Naval Research Logistics (NRL) 56 (3) (2009), 226–238.
- [46] X. Warin. Gas storage hedging. In: Numerical Methods in Finance. Springer Berlin Heidelberg (2012), 421–445.

A Proof of Proposition 3.4

The maximisation problem (2.8) fits the setting of Section 5 in the paper [10] on weak dynamic programming principle. In particular, their Corollary 5.6 applies. More precisely, the essential ingredients in the proof of Corollary 5.6 are the a-priori estimate (5.2) in [10], the local boundedness of the value function and the lower semi-continuity of the objective function in (t, x, y, z) for all admissible controls. First, the a-priori estimate holds due to (2.11). Concerning the local boundedness of the value function, it can be easily checked that in our setting the value function is bounded since it is trivially nonpositive and, being $(u, \pi) = (0, 0)$ an admissible strategy, we have

$$V(t,x,y,z;q) \ge -\frac{1}{\gamma} \exp\left\{-\gamma \left[y + q \inf_{p \in \mathbb{R}} \left((T-t)L(p,0,0) + \Phi(p,0) \right) \right]\right\} > -\infty$$

since the functions L and Φ are bounded (cf. Assumption 2.1). Let (u, π) be an admissible given control. Since the control is now fixed, we drop it from the notation of the state variable at maturity and denote them as $A_T^{t,a} := (X_T^{t,x}, Y_T^{t,a}, Z_T^{t,a})$ with a = (x, y, z), to stress the dependence on the initial data. Now consider the objective function

$$[0,T] \times \mathbb{R}^m \times \mathbb{R} \times [0,\bar{u}T] \ni (t,x,y,z) = (t,a) \mapsto \mathbb{E}[G(A_T^{t,a})],$$

where G is defined in (2.9). From the continuity of the function G and of the state variables $A_T^{t,a}$ with respect to the initial data (t,a), we get that $G(A_T^{t,a})$ is also continuous in (t,a). Moreover, notice that since L and Φ are bounded (ref. Assumption 2.1) we have

$$|G(A_T^{t,a})| \le C \exp\left(-\gamma \left(y + \int_t^T \left\langle \pi_s, \frac{dF_s}{F_s} \right\rangle \right)\right),$$

for some constant C > 0. Therefore, to prove the lower semi-continuity of the objective function it suffices to show that the family of random variables

$$\left\{ \exp\left(-\gamma \int_{t}^{T} \left\langle \pi_{s}, \frac{dF_{s}}{F_{s}} \right\rangle \right) : t \in [0, T] \right\}$$

is uniformly integrable. We prove that they are bounded in L^2 for all admissible controls, i.e.

$$\sup_{t \in [0,T]} \mathbb{E}\left[\exp\left(-2\gamma \int_{t}^{T} \left\langle \pi_{s}, \frac{dF_{s}}{F_{s}} \right\rangle \right)\right] < \infty,$$

which will imply the uniform integrability. Let $\mathcal{F}_{t,T}$ be the smallest filtration generated by the Brownian increment after t and satisfying the usual conditions. Consider the following change of measure on $\mathcal{F}_{t,T}$:

$$\frac{d\mathbb{Q}_t}{d\mathbb{P}} := \exp\left(-2\gamma \int_t^T \pi_s^* \sigma_F^*(s, X_s^{t,x}) dW_s - 2\gamma^2 \int_t^T |\pi_s^* \sigma_F^*(s, X_s^{t,x})|^2 ds\right),\tag{A.1}$$

which is well defined since it satisfies the criterion in [30], pp. 220-221, thanks to the boundedness of $\sigma_F^* \sigma_F$ (cf. Assumption 3.2 (iii)) and the admissibility property (2.5). Moreover, the change of measure (A.1) satisfies $\sup_{t \in [0,T]} \mathbb{E}[(d\mathbb{Q}_t/d\mathbb{P})^2] < \infty$. This is a consequence of the admissibility of π as in (2.5). Indeed,

$$\frac{d\mathbb{Q}_t}{d\mathbb{P}} \le \exp\left(-2\gamma \int_t^T \pi_s^* \sigma_F^*(s, X_s^{t,x}) dW_s\right),\,$$

giving that

$$\begin{split} \mathbb{E}\left[\left(\frac{d\mathbb{Q}_{t}}{d\mathbb{P}}\right)^{2}\right] &\leq \mathbb{E}\left[\exp\left(-4\gamma\int_{t}^{T}\pi_{s}^{*}\sigma_{F}^{*}(s,X_{s}^{t,x})dW_{s}\right)\right] \\ &\leq \mathbb{E}\left[\exp\left(-8\gamma\int_{t}^{T}\pi_{s}^{*}\sigma_{F}^{*}(s,X_{s}^{t,x})dW_{s}-2\delta\int_{t}^{T}|\pi_{s}^{*}\sigma_{F}^{*}(s,X_{s}^{t,x})|^{2}ds\right)\right]^{1/2} \\ &\times \mathbb{E}\left[e^{2\delta\int_{t}^{T}|\pi_{s}^{*}\sigma_{F}^{*}(s,X_{s}^{t,x})|^{2}ds}\right]^{1/2} \\ &= \mathbb{E}\left[e^{2\delta\int_{0}^{T}|\pi_{s}^{*}\sigma_{F}^{*}(s,X_{s}^{t,x})|^{2}ds}\right]^{1/2}, \end{split}$$

with δ such that $2\delta = (8\gamma)^2/2$, since the first exponential in the second inequality above is a true martingale. Moreover, since π is admissible we have $\mathbb{E}\left[e^{2\delta\int_0^T|\pi_s^*\sigma_F^*(s,X_s^{t,x})|^2ds}\right] < \infty$. As a consequence, we obtain that $d\mathbb{Q}_t/d\mathbb{P}$ is square integrable.

Therefore we have

$$\mathbb{E}\left[\exp\left(-2\gamma \int_{t}^{T} \left\langle \pi_{s}, \frac{dF_{s}}{F_{s}} \right\rangle \right)\right]$$

$$= \mathbb{E}_{\mathbb{Q}_{t}}\left[\exp\left(-2\gamma \int_{t}^{T} \pi_{s}^{*} \mu_{F}(s, X_{s}^{t,x}) ds + 2\gamma^{2} \int_{t}^{T} |\pi_{s}^{*} \sigma_{F}^{*}(s, X_{s}^{t,x})|^{2} ds \right)\right]$$

$$\leq \mathbb{E}\left[\left(\frac{d\mathbb{Q}_{t}}{d\mathbb{P}}\right)^{2}\right] \mathbb{E}\left[\exp\left(-4\gamma \int_{t}^{T} \pi_{s}^{*} \mu_{F}(s, X_{s}^{t,x}) ds + 4\gamma^{2} \int_{t}^{T} |\pi_{s}^{*} \sigma_{F}^{*}(s, X_{s}^{t,x})|^{2} ds \right)\right].$$

Using the linear growth condition of μ_F and the boundedness of $\sigma_F^*\sigma_F$ (cf. Assumption 3.2(ii) and (iii)), we have

$$\exp\left(-4\gamma \int_{t}^{T} \pi_{s}^{*} \mu_{F}(s, X_{s}^{t,x}) ds + 4\gamma^{2} \int_{t}^{T} |\pi_{s}^{*} \sigma_{F}^{*}(s, X_{s}^{t,x})|^{2} ds\right) \leq \exp\left(\int_{0}^{T} \left(c_{1}|\pi_{s}| + c_{2}|\pi_{s}|^{2} + c_{3}|X_{s}|^{2}\right) ds\right),$$

for some positive constants c_1, c_2, c_3 . To conclude it suffices to prove that the RHS above is integrable for \mathbb{P} . This follows from the admissibility of π as in (2.5) and the exponential uniform bound (2.12) for X.

Finally, even though the space of admissible controls in our setting is smaller than the one in [10], the value functions are the same since any controls in their space \mathcal{U}_0 can be clearly approximated by admissible controls in \mathcal{A} through truncation. The result follows.

B Regularity properties of the log-value function

In order to prove the next lemma we follow closely the approach in Pham [38], which has also been used in [33] in a slightly different model with stochastic volatility with jumps and for an agent with exponential utility. Since the proof mimicks closely the arguments in [38], we only sketch them pointing out the main differences.

Lemma B.1. Let $q \ge 0$. Let Assumptions 2.1 and 2.5 hold. Under Assumption 3.2 the log-value function J(t, x, z; q) defined as in (3.1) has quadratic growth in (x, z) uniformly in t.

Proof. Since the claim $C_{t,T}^u$ is bounded in (x,z) uniformly in the controls u (cf. Assumption 2.1), it suffices to prove that $J^0(t,x)$, the log-value function of the pure investment problem, has quadratic growth in x uniformly in t.

First of all, repeating exactly the same arguments as in the proof of Theorem 3.1 in [38], we get that if the PDE (3.10) with terminal condition $J^0(T,x) = \frac{\log \gamma}{\gamma}$ admits a unique solution belonging to $C^{1,2}([0,T]\times\mathbb{R}^m)\cap C^0([0,T]\times\mathbb{R}^m)$, whose x-derivative has linear growth, then such a solution coincides with $J^0(t,x)$.

To conclude the proof, we need to show that the PDE (3.10) has a unique smooth solution as above, whose x-derivative has linear growth. We adapt to our setting the arguments in the proof of [38, Th. 4.1] under his Assumptions (H3a). Indeed, notice that our Assumption 3.2(i), together with the Lipschitz continuity of b postulated in Assumption 2.5(ii), corresponds to (H3a)(i) in [38]. Moreover Assumption 3.2(ii) implies (H3a)(ii), while Assumption 3.2(iii) guarantees (H2)(b) (see Remark 2.3 in [38]).

Consider the PDE (3.17) in the case q = 0, with F(w) replaced by

$$F_k(w) := \inf_{\alpha \in \mathcal{B}_k} \left\{ -\tilde{F}(\alpha) - \langle \alpha, w \rangle \right\}, \quad w \in \mathbb{R}^m,$$
(B.1)

where \mathcal{B}_k is the centered ball in \mathbb{R}^m with radius $k \geq 1$. Recall that \tilde{F} is the convex conjugate of F and that is given by

$$\tilde{F}(\alpha) = -\frac{1}{2} \langle \alpha, B^{-1} \alpha \rangle, \quad \alpha \in \text{Im}(B),$$

while it equals $-\infty$ otherwise. Proceeding as in the proof of [38, Th. 4.1], we can apply Theorem 6.2 in [24], giving the existence of a unique solution $J^{0,k} \in C^{1,2}([0,T) \times \mathbb{R}^m) \cap C^0([0,T] \times \mathbb{R}^m)$ with polynomial growth in x, for the parabolic PDE

$$J_{t}^{0,k} + \frac{1}{2\gamma} \langle (\sigma_{F}^{*} \sigma_{F})^{-1} \mu_{F}, \mu_{F} \rangle + \gamma F_{k} (J_{x}^{0,k}) + \frac{1}{2} \operatorname{tr} \left(\Sigma^{*} \Sigma J_{xx}^{0,k} \right) = 0, \tag{B.2}$$

with terminal condition $J^{0,k}(T,x) = \frac{\log \gamma}{\gamma}$. Notice that the convex conjugate \tilde{F} of F, appearing in the definition of $F_k(w)$ in (B.1), can take the value $-\infty$, which is not a problem here since this value does not contribute to the infimum over α .

The next step consists, as in [38], in using a stochastic control representation of the solution $J^{0,k}$ to derive a uniform bound on the derivative, independently of the approximation. Indeed, from standard verification arguments we get that

$$J^{0,k}(t,x) = \inf_{\alpha \in \mathbb{B}_k} \mathbb{E}^{\mathcal{Q}} \left[\int_t^T \Lambda(s, X_s, \alpha_s) ds \mid X_t = x \right],$$

where

$$\Lambda(s, x, \alpha) = \frac{1}{2\gamma} \langle (\sigma_F^* \sigma_F)^{-1} \mu_F, \mu_F \rangle (s, x) - \gamma \tilde{F}(\alpha),$$

where \mathbb{B}_k is the set of \mathbb{R}^m -valued adapted processes α bounded by k, and the controlled dynamics of X under \mathcal{Q} is given by

$$dX_s = (\bar{b}(s, X_s) - \gamma \alpha_s)ds + \Sigma^*(s, X_s)dW_s^{\mathcal{Q}},$$

where $W^{\mathcal{Q}}$ is a d-dimensional Brownian motion under \mathcal{Q} and \bar{b} has been defined in (3.7). Notice that, since Λ takes the value $-\infty$ outside the image of B, then the optimal Markov control

evaluated along the optimal path $\hat{\alpha}(s, \hat{X}_s)$ will lie on Im(B) a.s. for every $s \in [t, T]$. We can use Lemma 11.4 in [25] and the same estimates as in [38, Lemma 4.1] to obtain

$$|J_x^{0,k}(t,x)| \le C(1+|x|), \quad \forall (t,x) \in [0,T] \times \mathbb{R}^m,$$

for some positive constant C, which does not depend on k. Now we argue as in the proof of [38, Th. 4.1], Case (H3a), to deduce that $|\hat{\alpha}_k(t,x)| \leq C$ for all $t \in [0,T]$ and $|x| \leq M$ for some positive constant C (independent of k) and an arbitrarily large M > 0. Therefore, we get that, for $k \leq C$, $F_k(J_x^{0,k}) = F(J_x^{0,k})$ for all $(t,x) \in [0,T] \times \mathcal{B}_M$. Letting M tend to $+\infty$, we finally get that $J^{0,k}$ is a smooth solution with linear growth on derivative to the PDE (3.17) (with q = 0). To conclude, we have that $J^0 = J^{0,k}$ for k sufficiently large, giving, in particular, that J^0 has quadratic growth in x uniformly in t. Therefore the proof is complete.