Nishant Kumar · Stefan Luding

Memory of jamming – multiscale models for soft and granular matter

September 15, 2018

Abstract Soft, disordered, micro-structured materials are ubiquitous in nature and industry, and are different from ordinary fluids or solids, with unusual, interesting static and flow properties. The transition from fluid to solid – at the so-called jamming density – features a multitude of complex mechanisms, but there is no unified theoretical framework that explains them all. In this study, a simple yet quantitative and predictive model is presented, which allows for a variable, changing jamming density, encompassing the memory of the deformation history and explaining a multitude of phenomena at and around jamming. The jamming density, now introduced as a new state-variable, changes due to the deformation history and relates the system's macroscopic response to its micro-structure. The packing efficiency can increase logarithmically slow under gentle repeated (isotropic) compression, leading to an increase of the jamming density. In contrast, shear deformations cause anisotropy, changing the packing efficiency exponentially fast with either dilatancy or compactancy. The memory of the system near jamming can be explained by a micro-statistical model that involves a multiscale, fractal energy landscape and links the microscopic particle picture to the macroscopic continuum description, providing a unified explanation for the qualitatively different flow-behavior for different deformation modes. To complement our work, a recipe to extract the historydependent jamming density from experimentally accessible data is proposed, and alternative state-variables are compared. The proposed simple macroscopic constitutive model is calibrated with the memory of microstructure. Such approach can help understanding predicting and mitigating failure of structures or geophysical hazards, and will bring forward industrial pro-

Multi Scale Mechanics (MSM), Faculty of Engineering Technology, MESA+, P.O.Box 217, 7500 AE Enschede, The Netherlands E-mail: n.kumar@utwente.nl \cdot E-mail: s.luding@utwente.nl

The authors declare no conflict of interest.

cess design and optimization, and help solving scientific challenges in fundamental research.

Keywords jamming \cdot structure \cdot anisotropy \cdot dilatancy \cdot creep/relaxation \cdot memory, critical state

1 Introduction

Granular materials are a special case of soft-matter with micro-structure, as also foams, colloidal systems, glasses, or emulsions [1–3]. Particles can flow through a hopper or an hour-glass when shaken, but jam (solidify) when the shaking stops [4]. These materials jam above a "certain" volume fraction, or jamming density, referred to as the "jamming point" or "jamming density" [3, 5-23], and become mechanically stable with finite bulkand shear-moduli [8, 9, 12, 15, 24–27]. Notably, in the jammed state, these systems can "flow" by reorganizations of their micro-structure [28, 29]. Around the jamming transition, these systems display considerable inhomogeneity, such as reflected by over-population of weak/soft/slow mechanical oscillation modes [11], forcenetworks [10, 30, 31], diverging correlation lengths and relaxation time-scales [9, 13, 22, 32–35], and some universal scaling behaviors [36, 37]. Related to jamming, but at all densities, other phenomena occur, like shearstrain localization [12, 16, 38–40], anisotropic evolution of structure and stress [7, 9, 11, 13, 30, 31, 38–46], and force chain inhomogeneity [7, 19, 28]. To gain a better understanding of the jamming transition concept, one needs to consider both the structure (positions and contacts) and contact forces. Both of them illustrate and reflect the transition, e.g., with a strong force chain network percolating the full system and thus making unstable packings permanent, stable and rigid [7, 19, 47–49].

For many years, scientists and researchers have considered the jamming transition in granular materials to occur at a particular volume fraction, ϕ_J [50]. In contrast, over the last decade, numerous experiments and computer simulations have suggested the existence

of a broad range of ϕ_J , even for a given material. It was shown that the critical density for the jamming transition depends on the preparation protocol [12, 18, 22, 23, 36, 51–58], and that this state-variable can be used to describe and scale macroscopic properties of the system [26]. For example, rheological studies have shown that ϕ_I decreases with increasing compression rate [8, 57, 59, 60] (or with increasing growth rate of the particles), with the critical scaling by the distance from the jamming point $(\phi - \phi_J)$ being universal and independent of ϕ_J [20, 36, 51, 61, 62] Recently, the notion of an a-thermal isotropic jamming "point" was challenged due to its protocol dependence, suggesting the extension of the jamming point, to become a *J-segment* [42, 60, 63]. Furthermore, it was shown experimentally, that for a tapped, unjammed frictional 2D systems, shear can jam the system (known as "shear jamming"), with force chain networks percolating throughout the system, making the assemblies jammed, rigid and stable [7, 29, 47, 48, 64, 65], all highlighting a memory that makes the structure dependent on history H. But to the best of our knowledge, quantitative characterization of the varying/moving/changing transition points, based on H, remains a major open challenge.

1.1 Application examples

In the fields of material science, civil engineering and geophysics, the materials behave highly hysteretic, nonlinear and involve irreversibility (plasticity), possibly already at very small deformations, due to particle rearrangements, more visible near the jamming transition [66–69]. Many industrial and geotechnical applications that are crucial for our society involve structures that are designed to be far from failure (e.g. shallow foundations or underlying infrastructure), since the understanding when failure and flow happens is not sufficient, but is essential for the realistic prediction of ground movements [70]. Finite-element analyses of, for example tunnels, depend on the model adopted for the prefailure soil behavior; when surface settlement is considered, the models predicting non-linear elasticity and history dependence become of utmost importance [71]. Design and licensing of infrastructure such as nuclear plants and long span bridges are dependent on a robust knowledge of elastic properties in order to predict their response to seismic ground motion such as the risk of liquefaction and the effect of the presence of anisotropic strata. (Sediments are one example of anisotropic granular materials of particles of organic or inorganic origin that accumulate in a loose, unconsolidated form before they are compacted and solidified. Knowing their mechanical behavior is important in industrial, geotechnical and geophysical applications. For instance, the elastic properties of high-porosity ocean-bottom sediments have a massive impact on unconventional resource exploration and exploitation by ocean drilling programs.)

When looking at natural flows, a complete description of the granular rheology should include an elastic regime [72], and the onset of failure (flow or unjamming) deserves particular attention in this context. The material parameters have a profound influence on the computed deformations prior to failure [73, 74], as the information on the material state is usually embedded in the parameters. Likewise, also for the onset of flow, the state of the material is characterized by the value of the macroscopic friction angle, as obtained, e.g., from shear box experiments or tri-axial tests. Since any predictive model must describe the pre-failure deformation [75] as well as the onset of flow (unjamming) of the material, many studies have been devoted to the characteristics of geomaterials (e.g., tangent moduli, secant moduli, peak strength) and to the post-failure regime [76] or the steady (critical) state flow rheology, see Refs. [40, 77] and references therein.

1.2 Approach of this study

Here, we consider frictionless sphere assemblies in a periodic system, which can help to elegantly probe the behavior of disordered bulk granular matter, allowing to focus on the structure [3], without being disturbed by other non-linearities [7, 29, 78] (as e.g. friction, cohesion, walls, environmental fluids or non-linear interaction laws). For frictionless assemblies, it is often assumed that the influence of memory is of little importance, maybe even negligible. If one really looks close enough, however, its relevance becomes evident. We quantitatively explore its structural origin in systems where the re-arrangements of the micro-structure (contact network) are the only possible mechanisms leading to the range of jamming densities (points), i.e. a variable state-variable jamming density.

In this study, we probe the jamming transition concept by two pure deformation modes: isotropic compression or "tapping" and deviatoric pure shear (volume conserving), which allow us to combine the J-segment concept with a history dependent jamming density 1 . Assuming that all other deformations can be superimposed by these two pure modes, we coalesce the two concepts of isotropic and shear induced jamming, and

¹ Tapping or compression may not be technically equivalent to the protocol isotropic compression. In soil mechanics, the process of tapping may involve anisotropic compression or shear. The process of compression may be either isotropic or anisotropic or even involving shear. For example, a typical soil tests may include biaxial compression, conventional triaxial compression and true triaxial compression. In this work, in the context of compression, we always mean true isotropic in strain. In the context of tapping, we assume that the granular temperature, which is often assumed isotropic, does the work, even though the tapping process is normally not isotropic. So this is an oversimplification, and subject to future study since it was not detailed here.

provide the unified model picture, involving a multiscale, fractal-type energy landscape [18, 79–81]; in general, deformation (or the preparation procedure) modify the landscape and its population; considering only changes of the population already allows to establish new configurations and to predict their evolution. The observations of different ϕ_J of a single material require an alternative interpretation of the classical "jamming diagram" [5].

Our results will provide a unified picture, including some answers to the open questions from literature: (i) What lies in between the jammed and flowing (unjammed) regime? – as posed by Ciamarra et al. [63]. (ii) Is there an absolute minimum jamming density? – as posed by Ciamarra et al. [63]. (iii) What protocols can generate jammed states?— as posed by Torquato et al. [56]. (iv) What happens to the jamming and shear jamming regime in 3D and is friction important to observe it? – as posed by Bi et al. [7]. Eventually, accepting the fact that the jamming density is changing with deformation history, significant improvement of continuum models is expected, not only for classical elasto-plastic or rheology models, but also, e.g., for anisotropic constitutive models [41, 68, 82, 83], GSH rate type models [84, 85], Cosserat micro-polar or hypoplastic models [86–88] or continuum models with a length scale and non-locality [89, 90]. For this purpose we provide a simple (usable) analytical macro/continuum model as generalization of continuum models by adding one isotropic state-variable. Only allowing $\phi_J(H)$ to be dependent on history H, as key modification, explains a multitude of reported observations and can be significant step forward to solve real-world problems in e.g. electronic industry related novel materials, geophysics or mechanical engineering.

Recent works showed already that, along with the classical macroscopic properties (stress and volume fraction), the structural anisotropy is an important [41, 45, 46, 91–94] state-variable for granular materials, as quantified by the fabric tensor [43, 68] that characterizes, on average, the geometric arrangement of the particles, the contacts and their network, i.e. the microstructure of the particle packing. Note that the anisotropy alone is not enough to characterize the structure, but also an isotropic state-variable is needed, as is the main message of this study.

1.3 Overview

The paper continues with the simulation method in section 2, before the micromechanical particle- and contact-scale observations are presented in section 3, providing analytical (quantitative) constitutive expressions for the change of the jamming density with different modes of deformation. Section 4 is dedicated to a (qualitative) meso-scale stochastic model that explains the different (slow versus fast) change of $\phi_J(H)$

for different deformation modes (isotropic versus deviatoric/shear). A quantitative predictive macroscale model is presented in section 5 and verified by comparison with the microscale simulations, before an experimental validation procedure is discussed in section 6 and the paper is summarized and conclusions are given in section 7.

2 Simulation method

Discrete Element Method (DEM) simulations are used to model the deformation behavior of systems with N=9261 soft frictionless spherical particles with average radius $\langle r \rangle = 1$ [mm], density $\rho = 2000$ [kg/m³], and a uniform polydispersity width $w=r_{\rm max}/r_{\rm min}=3$, using the linear visco-elastic contact model in a 3D box with periodic boundaries [44, 68]. The particle stiffness is $k=10^8$ [kg/s²], contact viscosity is $\gamma=1$ [kg/s]. A background dissipation force proportional to the moving velocity is added with $\gamma_b=0.1$ [kg/s]. The particle density is $\rho=2000$ [kg/m³]. The smallest time of contact is $t_c=0.2279$ [μ s] for a collision between two smallest sized particles [41].

2.1 Preparation procedure and main experiments

For the preparation, the particles are generated with random velocities at volume (solid) fraction $\phi=0.3$ and are isotropically compressed to $\phi_t=0.64$, and later relaxed. From such a relaxed, unjammed, stress free initial state with volume fraction, $\phi_t=0.64<\phi_J$, we compress isotropically further to a maximum volume fraction, ϕ_i^{\max} , and decompress back to ϕ_t , during the latter unloading ϕ_J is identified. This process is repeated over M (100) cycles, which provides different isotropic jamming densities (points) $\phi_J=:{}^M\phi_{J,i}$, related with ϕ_i^{\max} and M (see section 3.1).

Several isotropic configurations ϕ , such that $\phi_t < \phi < {}^1\phi_{J,i}$ from the decompression branch are chosen as the initial configurations for shear experiments. We relax them and apply pure (volume conserving) shear (plane-strain) with the diagonal strain-rate tensor $\dot{\mathbf{E}} = \pm \dot{\epsilon}_{\rm d} (-1,1,0)$, for four cycles ². The x and y walls move, while the z wall is stationary. The strain rate of the

² This deformation mode represents the only fundamental deviatoric deformation motion (complementary to isotropic deformation), since axial strain can be superposed by two plane-strain modes, and because the plane-strain mode allows to study the non-Newtonian out-of-shear-plane response of the system (pressure dilatancy), whereas the axial mode does not. If superposition is allowed, as it seems to be the case for frictionless particles, studying only these two modes is minimal effort, however, we cannot directly extrapolate to more realistic materials.

(quasi-static) deformation is small, $\dot{\epsilon}_{\rm d}t_c < 3.10^{-6}$, to minimize transient behavior and dynamic effects ³.

2.2 Macroscopic (tensorial) quantities

Here, we focus on defining averaged tensorial macroscopic quantities – including strain-, stress- and fabric (structure) tensors – that provide information about the state of the packing and reveal interesting bulk features.

From DEM simulations, one can measure the 'static' stress in the system [95] as

$$\sigma = (1/V) \sum_{c \in V} \mathbf{l}^c \otimes \mathbf{f}^c, \tag{1}$$

average over all the contacts in the volume V of the dyadic products between the contact force \mathbf{f}^c and the branch vector \mathbf{l}^c , where the contribution of the kinetic fluctuation energy has been neglected [41, 91]. The dynamic component of the stress tensor is four orders of magnitude smaller than the former and hence its contribution is neglected. The isotropic component of the stress is the pressure $P = \operatorname{tr}(\boldsymbol{\sigma})/3$.

In order to characterize the geometry/structure of the static aggregate at microscopic level, we will measure the fabric tensor, defined as

$$\mathbf{F} = \frac{1}{V} \sum_{\mathcal{P} \in V} V^{\mathcal{P}} \sum_{c \in \mathcal{P}} \mathbf{n}^{c} \otimes \mathbf{n}^{c}, \tag{2}$$

where $V^{\mathcal{P}}$ is the volume relative to particle \mathcal{P} , which lies inside the averaging volume V, and \mathbf{n}^c is the normal unit branch-vector pointing from center of particle \mathcal{P} to contact c [91, 96, 97]. Isotropic part of fabric is $F_{\mathbf{v}} = \mathrm{tr}(\mathbf{F})$. The corrected coordination number [7, 41] is $C^* = M_4/N_4$, where, M_4 is total contacts of the N_4 particles having at least 4 contacts, and the non-rattler fraction is $f_{\mathrm{NR}} = N_4/N$. C is the ratio of total non-rattler contacts M_4 and total number of particles N, i.e., $C = M_4/N = (M_4/N_4)(N_4/N) = C^*f_{\mathrm{NR}}$, with corrected coordination number C^* and fraction of non-rattlers f_{NR} . The isotropic fabric $F_{\mathbf{v}}$ is given by the relation $F_{\mathbf{v}} = g_3 \phi C$, as taken from Imole et al. [41], with $g_3 \cong 1.22$ for the polydispersity used in the present

work. For any tensor \mathbf{Q} , its deviatoric part can be defined as $Q_{\rm d} = {\rm sgn} \left(q_{yy} - q_{xx}\right) \sqrt{3q_{ij}q_{ij}/2}$, where q_{ij} are the components of the deviator of \mathbf{Q} , and the sign function accounts for the shear direction, in the system considered here, where a more general formulation is given by [68]. Both pressure P and shear stress Γ are non-dimensionalized by $2\langle r \rangle/k$ to give dimensionless pressure p and shear stress τ .

3 Micromechanical results

3.1 Isotropic deformation

In this section, we present a procedure to identify the jamming densities and their range. We also show the effect of cyclic over-compression to different target volume fractions and present a model that captures this phenomena.

3.1.1 Identification of the jamming density

When a sample is over-compressed isotropically, the loading and unloading paths are different in pressure p. This difference is most pronounced near the jamming density ϕ_J , and for the first cycle. It brings up the first question of how to identify a jamming density, ϕ_J . The unloading branch of a cyclic isotropic over-compression along volume fraction ϕ is well described by a linear relation in volumetric strain, with a tiny quadratic correction [44, 98, 99]:

$$p = \frac{\phi C}{\phi_J} p_0(-\varepsilon_{\rm v}) \left[1 - \gamma_p(-\varepsilon_{\rm v}) \right], \tag{3}$$

where p_0 , γ_p , as presented in Table 1, and the jamming density ϕ_J are the fit parameters, and $-\varepsilon_{\rm v} = \log(\phi/\phi_J)$ is the true or logarithmic volumetric strain of the system, defined relative to the reference where $p \to 0$, i.e. jamming volume fraction.

Eq. (3), quantifies the scaled stress and is proportional to the dimensionless deformation (overlap per particle size), as derived analytically [98] from the definition of stress and converges to $p \to 0$ when $\phi \to \phi_I$.

We apply the same procedure for different overcompressions, ϕ_i^{\max} , and many subsequent cycles M to obtain ${}^M\phi_{J,i}$, for which the results are discussed below. The material parameter p_0 is finite, almost constant, whereas γ_p is small, sensitive to history and contributes mainly for large $-\varepsilon_v$, with values ranging around 0 ± 0.1 ; in particular, it is dependent on the over-compression ϕ_i^{\max} (data not shown). Unless strictly mentioned, we shall be using the values of p_0 and γ_p given in Table 1.

shall be using the values of p_0 and γ_p given in Table 1. Fig. 1(a) shows the behavior of p with ϕ during one full over-compression cycle to display the dependence of the jamming density on the maximum over-compression volume fraction and the number of cycles.

³ For the isotropic deformation tests, we move the (virtual) walls and for the shear tests, we move all the grains according to an affine motion compatible with the (virtual) wall motion. When only the (virtual) walls moves, some arching near the corners can be seen when there is a huge particle size dispersity or if there is a considerable particle friction (data not shown). For the small polydispersity and the frictionless spheres considered in this work, the system is and remains homogeneous and the macroscopic quantities are indistinguishable between the two methods, however, this must not be taken for granted in the presence of friction or cohesion, where wall motions other than by imposed homogeneous strain, can lead to undesired inhomogeneities in the periodic representative volume element.

Quantity	Isotropic	Shear
p	$p_0 = 0.042; \ \gamma_p = 0 \pm 0.1^*$	$p_0 = 0.042; \ \gamma_p = 0 \pm 0.1^*$
C^*	$C_1 = 8.5 \pm 0.3^*; \ \theta = 0.58$	$C_1 = 8.5 \pm 0.3^*; \ \theta = 0.58$
$f_{ m NR}$	$\varphi_c = 0.13; \ \varphi_v = 15$	$\varphi_c = 0.16; \varphi_v = 15$

Table 1 Parameters used in Eqs. (9), (10) and (11), where '*' represents slightly different values than from Imole et al. [41], modified slightly to have more simple numbers, without big deviation, and without loss of generality.

With increasing over-compression amplitude, e.g. comparing $\phi_i^{\text{max}} = 0.68$ and $\phi_i^{\text{max}} = 0.82$, the jamming density, as realized after unloading, is increasing. Also, with each cycle, from M = 1 to M = 100, the jamming density moves to larger values. Note that the difference between the loading and the unloading curves becomes smaller for subsequent over-compressions. Fig. 1(b) shows the scaled pressure, i.e., p normalized by $\phi C/\phi_J$, which removes its non-linear behavior. p represents the average deformation (overlap) of the particles at a given volume fraction, proportional to the distance from the jamming density $\phi_J^{\bar{4}}$. In the small strain region, for all over-compression amplitude and cycles, the datasets collapse on a line with slope $p_0 \sim 0.042$. Only for very strong over-compression, $-\varepsilon_{\rm v} > 0.1$, a small deviation (from linear) of the simulation data is observed due to the tiny quadratic correction in Eq. (3).

3.1.2 Isotropic cyclic over-compression

Many different isotropic jamming densities can be found in real systems and – as shown here – also for the simplest model material in 3D. Fig. 2(a) shows the evolution of these extracted isotropic jamming densities ${}^M\phi_{J,i}$, which increase with increasing M and with over-compression ϕ_i^{\max} , for subsequent cycles M of over-compressions, the jamming density ${}^M\phi_{J,i}$ grows slower and slower and is best captured by a Kohlrausch-Williams-Watts (KWW) stretched exponential relation:

$${}^{M}\phi_{J,i} := \phi_{J}(\phi_{i}^{\max}, M)$$

$$= {}^{\infty}\phi_{J,i} - ({}^{\infty}\phi_{J,i} - \phi_{c}) \exp\left[-\left(M/\mu_{i}\right)^{\beta_{i}}\right],$$
(4)

with the three universal "material"-constants $\phi_c = 0.6567$ (section 3.2.2), $\mu_i = 1$, and $\beta_i = 0.3$, the lower limit of possible ϕ_J 's, the relaxation (cycle) scale and the stretched exponent parameters, respectively. Only ${}^{\infty}\phi_{J,i}$, the equilibrium (steady-state or shakedown [100]) jamming density limit (extrapolated for $M \to \infty$), depends on the over-compressions ϕ_i^{\max} . ϕ_c

is the critical density in the zero pressure limit without previous history, or after very long shear without temperature (which all are impossible to realize with experiments or simulation—only maybe with energy minimization).

Very little over-compression, $\phi_i^{\max} \gtrsim \phi_c$, does not lead to a significant increase in $\phi_{J,i}$, giving us information about the lower limits of the isotropic jamming densities achievable by shear, which is the critical jamming density $\phi_c = 0.6567$. With each over-compression cycle, $^M\phi_{J,i}$ increases, but for large M it increases less and less. This is analogous to compaction by tapping, where the tapped density increases logarithmically slow with the number of taps. The limit value $^\infty\phi_{J,i}$ with ϕ_i^{\max} can be fitted with a simple power law relation:

$$^{\infty}\phi_{J,i} = \phi_c + \alpha_{\max} \left(\phi_i^{\max}/\phi_c - 1\right)^{\beta}, \qquad (5)$$

where the fit works perfect for $\phi_c < \phi_i^{\rm max} \le 0.9$, with parameters $\phi_c = 0.6567$, $\alpha_{\rm max} = 0.02 \pm 2\%$, and $\beta = 0.3$, while the few points for $\phi_i^{\rm max} \sim \phi_c$ are not well captured. The relation between the limit-value ${}^{\infty}\phi_{J,i}$ and ${}^{1}\phi_{J,i}$ is derived using Eq. (4):

$$^{\infty}\phi_{J,i} - \phi_c = \frac{^{1}\phi_{J,i} - \phi_c}{1 - e^{-1}} \cong 1.58 \left(^{1}\phi_{J,i} - \phi_c \right), \quad (6)$$

only by setting M=1, as shown in Fig. 2(b), with perfect match. With other words, using a single over-compression, Eq. (6) allows to predict the limit value after first over-compression ${}^{1}\phi_{J,i}$ (or subsequent over-compression cycles, using appropriate M).

Thus, the isotropic jamming density ϕ_J is not a unique point, not even for frictionless particle systems, and is dependent on the previous deformation history of the system [63, 81, 101], e.g. over-compression or tapping/driving (data not shown). Both (isotropic) modes of deformation lead to more compact, better packed configurations [7, 47, 102]. Considering different system sizes, and different preparation procedures, we confirmed that the jamming regime is the same (within fluctuations) for all the cases considered (not shown). All our data so far, for the material used, are consistent with a unique limit density ϕ_c that is reached after large strain, very slow shear, in the limit of vanishing confining pressure. Unfortunately this limit is vaguely defined, since it is not directly accessible, but rather corresponds to a virtual stress-free state. The limit density

⁴ The grains are soft and overlap δ increases with increasing compression (ϕ) . For a linear contact model, it has been shown in Refs. [98, 99] that $\langle \delta \rangle / \langle r \rangle \propto \ln{(\phi/\phi_J)} = -\varepsilon_{\rm v}$ (volumetric strain).

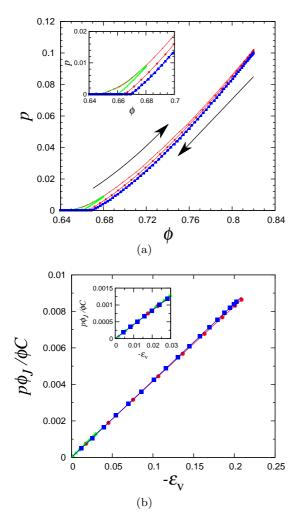


Fig. 1 (a) Dimensionless pressure p plotted against volume fraction ϕ and for an isotropic compression starting from $\phi_t = 0.64$ to $\phi_i^{\max} = 0.68$ (green ' \blacktriangledown ') and $\phi_i^{\max} = 0.82$ (red ' \bullet ') and decompression back to ϕ_t for M=1, leading to ${}^1\phi_J(\phi_i^{\max} = 0.68) = 0.66$ and ${}^1\phi_J(\phi_i^{\max} = 0.82) = 0.6652$. The blue ' \blacksquare ' data points represent cyclic over-compression to $\phi_i^{\max} = 0.82$ for M=100, leading to ${}^{100}\phi_J(\phi_i^{\max} = 0.82) = 0.6692$. The ${}^M\phi_{J,i}$ are extracted using a fit to Eq. (3). The upward arrow indicates the loading path (small symbols) while the downward arrow indicates the unloading path (big symbols). The inset is the zoomed in regime near the jamming density, and lines are just connecting the datasets. (b) Scaled pressure $p\phi_J/\phi C$ plotted against volumetric strain $-\varepsilon_V = \log(\phi/\phi_J)$ for the same simulations as (a). Lines represents the scaled pressure, when Eq. (3) is used, with different $\gamma_p = -0.1$, 0.07 and -0.01 for green, red and blue lines respectively. The inset is the zoomed in regime for small $-\varepsilon_V$.

is hard to determine experimentally and numerically as well. Reason is that any slow deformation (e.g. compression from below jamming) also leads to perturbations (like tapping leads to granular temperature): the stronger the system is perturbed, the better it will pack, so that usually $\phi_J > \phi_c$ is established. Repeated perturbations, lead to a slow stretched exponential approach

to an upper-limit jamming density $\phi_J \to \phi_J^{\rm max}$ that itself increases slowly with perturbation amplitude, see Fig. 2(b). The observation of different ϕ_J of a single material, was referred to as *J-segment* [63, 101], and requires an alternative interpretation of the classical "jamming diagram" [5, 7, 65], giving up the misconception of a single, constant jamming "density". Note that the J-segment is not just due to fluctuations, but it is due to the deformation history, and with fluctuations superposed. The state-variable ϕ_J varies due to deformation, but possibly has a unique limit value that we denote for now as ϕ_c . Jammed states below ϕ_c might be possible too, but require different protocols [103], or different materials, and are thus not addressed here. The concept of shear jammed states [7] below ϕ_J , is discussed next.

3.2 Shear deformation

To study shear jamming, we choose several unjammed states with volume fractions ϕ below their jamming densities ${}^1\phi_{J,i}$, which were established after the first compression-decompression cycle, for different history, i.e., various previously applied over-compression to ϕ_i^{max} . Each configuration is first relaxed and then subjected to four isochoric (volume conserving) pure shear cycles ((see section 2.1)).

3.2.1 Shear jamming below $\phi_{\mathbf{J}}(H)$

We confirm shear jamming, e.g., by a transition in the coordination number C^* , from below to above its isostatic limit, $C_0^* = 6$, for frictionless grains [13, 31, 38, 41]. This was consistently (independently) reconfirmed by using percolation analysis [7, 30], allowing us to distinguish the three different regimes namely, unjammed, fragile and shear jammed states during (and after) shear [65], as shown in Fig. 3(a). For this, first we study the percolation analysis, that allows to distinguish the three regimes namely, unjammed, fragile and shear jammed states during (and after) shear, as shown in Fig. 3(a). We study how the k-cluster, defined as the largest force network, connecting strong forces, $f \ge k f_{\text{avg}}$ [107, 108], with k = 2.2, different from k = 1 for 2D frictional systems [7], percolates when the initially unjammed isotropic system is sheared. More quantitatively, for an exemplary volume fraction $\phi\left(\phi_i^{\text{max}}=0.82,M=1\right)=0.6584$, very close to ϕ_c , Fig. 3(b) shows that $f_{\rm NR}$ increases from initially zero to large values well below unity due to the always existing rattlers. The compressive direction percolating network ξ_y/L_y grows faster than the extension direction network ξ_x/L_x , while the network in the non-mobile direction, ξ_z/L_z , lies in between them. For $f_{\rm NR} > 0.82 \pm 0.01$, we observe that the growing force network is percolated in all three directions (Fig. 3(a)),

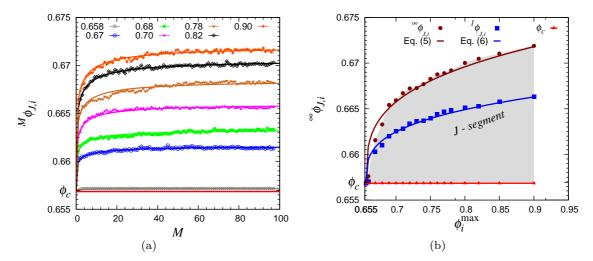


Fig. 2 (a) Evolution of isotropic jamming densities ${}^M\phi_{J,i}$ after performing M isotropic compression-decompression cycles up to different maximum volume fractions ϕ_i^{\max} , as given in the inset. With increasing ϕ_i^{\max} , the range of the established jamming densities ${}^M\phi_{J,i} = \phi_J(M,\phi_i^{\max})$ increases. The minimum (lower bound) of all ${}^M\phi_{J,i}$ is defined as the critical jamming limit point, $\phi_c = 0.6567$. The solid lines through the data are universal fits to a stretched exponential [102, 104–106] with only one single variable parameter ϕ_J^{\max} , i.e., the upper limit jamming density for $M \to \infty$, which depends on ϕ_i^{\max} . (b) The first jamming density ${}^1\phi_{J,i}$ (blue ${}^{\bullet}$) and after many over-compression ${}^\infty\phi_{J,i}$ (brown ${}^{\bullet}$) are plotted against over-compression amplitude ϕ_i^{\max} . Solid lines represent Eqs. (5) for ${}^\infty\phi_{J,i}$ and (6) for ${}^1\phi_{J,i}$. The shaded region is the explorable range of jamming densities ${}^M\phi_{J,i}$, denoted as J-segment. The red base line indicates the critical jamming density ϕ_c .

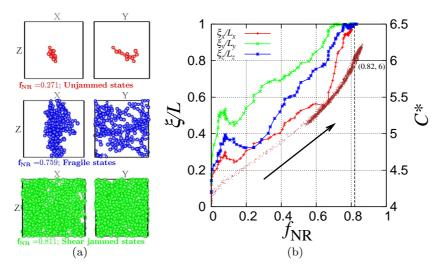


Fig. 3 (a) Snapshots of unjammed, fragile and shear jammed states, when the force networks are percolated in none, one or two, and all the three directions, respectively. Only the largest force network, connecting strong forces, $f \ge k \langle f \rangle$, with k=2.2 are shown for the three states for clarity, and hence the white spaces in the background. (b) Plot of C^* and cluster sizes ξ/L in the three directions for extension in x- and compression in y- directions against the non-rattler fraction $f_{\rm NR}$, along the loading path for an isotropic unjammed initial state with volume fraction $\phi=0.6584$ and $\phi_J\left(\phi_i^{\rm max}=0.82,M=1\right)=:$ $^1\phi_{J,i}=0.6652$. The upward arrow indicates the direction of loading shear strain.

which is astonishingly similar to the value reported for the 2D systems [7]. The jamming by shear of the material corresponds (independently) to the crossing of C^* from the isostatic limit of $C_0^* = 6$, as presented in Fig. 3(b).

From this perspective, when an unjammed material is sheared at constant volume, and it jams after application of sufficient shear strain, clearly showing that the

jamming density has moved to a lower value. Shearing the system also perturbs it, just like over-compression; however, in addition, finite shear strains enforce shape-and structure-changes and thus allow the system to explore new configurations; typically, the elevated jamming density ϕ_J of a previously compacted system will rapidly decrease and exponentially approach its lower-limit, the critical jamming density ϕ_c , below which no

shear jamming exists. Note that we do not exclude the possibility that jammed states below ϕ_c could be achieved by other, special, careful preparation procedures [109].

Next, we present the evolution of the strong force networks in each direction during cyclic shear, as shown in Fig. 4, for the same initial system. After the first loading, at reversal $f_{\rm NR}$ drops below the 0.82 threshold, which indicates the breakage/disappearance of strong clusters, i.e. the system unjams. The new extension direction ξ_y/L_y drops first with the network in the nonmobile directions, ξ_z/L_z , lying again in between the two mobile direction. With further applied strains, $f_{\rm NR}$ increases and again, the cluster associated with the compression direction grows faster than in the extension direction. For $f_{\rm NR}$ above the threshold, the cluster percolates the full system, leading to shear jammed states again. At each reversal, the strong force network breaks/fails in all directions, and the system gets "soft" or even unjams temporarily. However, the network is rapidly re-established in the perpendicular direction, i.e., the system jams and the strong, anisotropic force network again sustains the load. Note that some systems with volume fraction higher and away from ϕ_c can resist shear strain reversal as described and modeled in section 5.1.3.

3.2.2 Relaxation effects on shear jammed states

Here, we will discuss the system stability by looking at the macroscopic quantities in the saturation state (after large shear strain), by relaxing them sufficiently long to have non-fluctuating values in the microscopic and macroscopic quantities. Every shear cycle after defining e.g. the y-direction as the initial active loading direction, has two saturation states, one during loading and, after reversal, the other during unloading. In Fig. 5, we show values attained by the isotropic quantities pressure p, isotropic fabric $F_{\rm v}$ and the deviatoric quantities shear stress τ , shear stress ratio τ/p , and deviatoric fabric $F_{\rm d}$ for various ϕ given the same initial jamming density $\phi_J(\phi_i^{\text{max}} = 0.82, M = 1) =: {}^{1}\phi_{J,i} = 0.6652$. Data are shown during cyclic shear as well as at the two relaxed saturation states (averaged over four cycles), leading to following observations:

- (i) With increasing volume fraction, p, $F_{\rm v}$ and τ increase, while a weak decreasing trend in stress ratio τ/p and deviatoric fabric $F_{\rm d}$ is observed.
- (ii) There is almost no difference in the relaxed states in isotropic quantities, p and $F_{\rm v}$ for the two directions, whereas it is symmetric about zero for deviatoric quantities, τ , τ/p , and $F_{\rm d}$. The decrease in pressure during relaxation is associated with dissipation of kinetic energy and partial opening of the contacts to "dissipate" the related part of the contact potential energy. However, $F_{\rm v}$ remains at its peak value during relaxation. It is shown in section 2.2 that $F_{\rm v}=g_3\phi C$, as taken

from Imole et al. [41], with $g_3 \cong 1.22$ for the polydispersity used in the present work. Thus we conclude that the contact structure is almost unchanged and the network remains stable during relaxation, since during relaxation ϕ does not change.

- (iii) For small volume fractions, close to ϕ_c , the system becomes strongly anisotropic in stress ratio τ/p , and fabric F_d rather quickly, during (slow) shear (envelope for low volume fractions in Figs. 5(d) and 5(e)), before it reaches the steady state [49].
- (iv) It is easy to obtain the critical (shear) jamming density ϕ_c from the relaxed critical (steady) state pressure p, and shear stress τ , by extrapolation to zero, as the envelope of relaxed data in Figs. 5(a) and 5(c).

We use the same methodology using Eq. (3), to extract the critical jamming density ϕ_c . When the relaxed p is normalized with the contact density ϕC , we obtain $\phi_c = 0.6567 \pm 0.0005$ by linear extrapolation. A similar value of ϕ_c is obtained from the extrapolation of the relaxed τ data set, and is consistent with other methods using the coordination number C^* , or the energy [110]. The quantification of history dependent jamming densities $\phi_J(H)$, due to shear complementing the slow changes by cyclic isotropic (over)compression in Eq. (4), is discussed next.

3.3 Jamming phase diagram with history H

We propose a jamming phase diagram with shear strain, and present a new, quantitative history dependent model that explains jamming and shear jamming, but also predicts that shear jamming vanishes under some conditions, namely when the system is not tapped, tempered or over-compressed before shear is applied. Using ε_d and ϕ as parameters, Fig. 6(a) shows that for one initial the history dependent jamming state at ${}^{1}\phi_{J,i}$, there exist sheared states within the range $\phi_c \leq \phi \leq \phi_J(H)$, which are isotropically unjammed. After small shear strain they become fragile, and for larger shear strain jam and remain jammed, i.e., eventually showing the critical state flow regime [45, 46], where pressure, shear stress ratio and structural anisotropy have reached their saturation levels and forgotten their initial state (data not shown). The transition to fragile states is accompanied by partial percolation of the strong force network, while percolation in all directions indicates the shear jamming transition. Above jamming, the large fraction of non-rattlers provides a persistent mechanical stability to the structure, even after shear is stopped.

For ϕ approaching ϕ_c , the required shear strain to jam ε_d^{SJ} increases, i.e., there exists a divergence "point" ϕ_c , where 'infinite' shear strain might jam the system, but below which no shear jamming was observed. The closer the (constant) volume fraction ϕ is to the initial $^1\phi_{J,i}$, the smaller is ε_d^{SJ} . States with $\phi \geq {}^1\phi_{J,i}$ are isotropically jammed already before shear is applied.

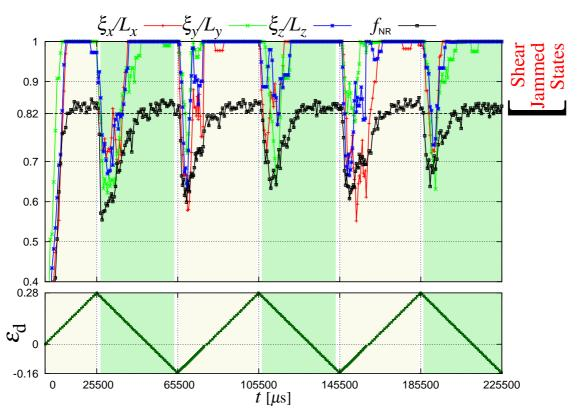


Fig. 4 Cluster sizes, $f_{\rm NR}$ (top panel), over three strain cycles bottom for $\phi=0.6584$ and jamming density $\phi_J\left(\phi_i^{\rm max}=0.82,M=1\right)=:{}^1\phi_{J,i}=0.6652$. Dashed horizontal black line represents transition from unjammed to shear jammed states. The cluster sizes are smoothed averages over two past and future snapshots.

Based on the study of many systems, prepared via isotropic over-compression to a wide range of volume fractions $\phi_i^{\max} \geq \phi_c$, and subsequent shear deformation, Fig. 6(b) shows the strains required to jam these states by applying pure shear. A striking observation is that independent of the isotropic jamming density $^1\phi_{J,i}$, all curves approach a unique critical jamming density at $\phi_c \sim 0.6567$ (see section 3.2.2). When all the curves are scaled with their original isotropic jamming density $^M\phi_{J,i}$ as $\phi_{sc} = (\phi - \phi_c) / (^M\phi_{J,i} - \phi_c)$ they collapse on a unique master curve

$$\left(\varepsilon_d^{SJ}/\varepsilon_d^0\right)^{\alpha} = -\log\phi_{sc} = -\log\left(\frac{\phi - \phi_c}{M\phi_{J,i} - \phi_c}\right),$$
 (7)

shown in the inset of Fig. 6(b), with power $\alpha=1.37\pm0.01$ and shear strain scale $\varepsilon_d^0=0.102\pm0.001$ as the fit parameters. Hence, if the initial jamming density ${}^M\phi_{J,i}$ or $\phi_J(H)$ is known based on the past history of the sample, the shear jamming strain ε_d^{SJ} can be predicted.

From the measured shear jamming strain, Eq. (7), knowing the initial and the limit value of ϕ_J , we now postulate its evolution under isochoric pure shear strain:

$$\phi_J(\varepsilon_d) = \phi_c + (\phi - \phi_c) \exp\left[\left(\frac{\left(\varepsilon_d^{SJ}\right)^{\alpha} - \left(\varepsilon_d\right)^{\alpha}}{\left(\varepsilon_d^{0}\right)^{\alpha}}\right)\right]. (8)$$

Inserting, $\varepsilon_d = 0$, $\varepsilon_d = \varepsilon_d^{SJ}$ and $\varepsilon_d = \infty$ leads to $\phi_J = {}^M\phi_{J,i}$, $\phi_J = \phi$ and $\phi_J = \phi_c$, respectively. This means the jamming density evolution due to shear strain ε_d is faster than exponential (since $\alpha > 1$) decreasing to its lower limit ϕ_c . This is qualitatively different from the stretched exponential (slow) relaxation dynamics that leads to the increase of ϕ_J due to over-compression or tapping, see Fig. 7(a) for both cases.

4 Meso-scale stochastic slow dynamics model

The last challenge is to unify the observations in a qualitative model that accounts for the changes in the jamming densities for both isotropic and shear deformation modes. Over-compressing a soft granular assembly is analogous to small-amplitude tapping [21, 47, 102] of more rigid particles, in so far that both methods lead to more compact (efficient) packing structures, i.e., both representing more isotropic perturbations, rather than shear, which is deviatoric (anisotropic) in nature. These changes are shown in Fig. 2(a), where the originally reported logarithmically slow dynamics for tapping [105, 106, 111] is very similar to our results that are also very slow, with a stretched exponential behavior; such slow relaxation dynamics can be explained by

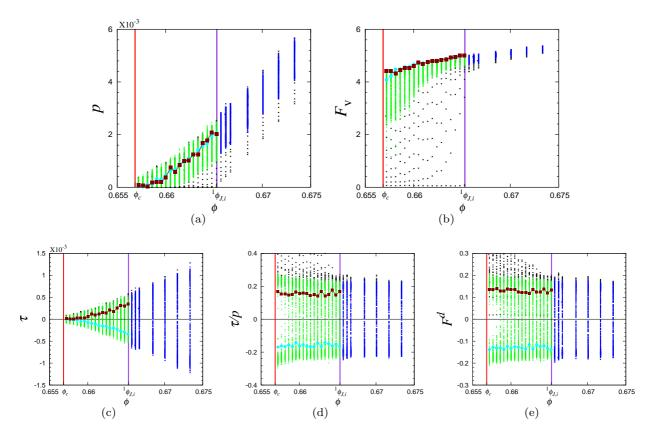


Fig. 5 Scatter plots of isotropic quantities (a) pressure p, (b) isotropic fabric $F_{\rm v}$ and deviatoric quantities (c) shear stress τ , (d) shear stress ratio τ/p , and (e) deviatoric fabric $F_{\rm d}$ for various ϕ and jamming density ϕ_J ($\phi_z^{\rm max} = 0.82$, M = 1) =: ${}^1\phi_{J,i} = 0.6652$. Black 'x' symbols represent the initial loading cycle, while the green '+' and blue '* represent states attained for $\phi < \phi_J$ and $\phi > \phi_J$, respectively for the subsequent shear. Cyan '•' and the brown ' \blacksquare ' are states chosen after large strain during loading and unloading shear respectively, and are relaxed. The red and purple lines indicate the critical jamming density $\phi_c = 0.6567$ and the jamming density ${}^1\phi_{J,i}$ respectively.

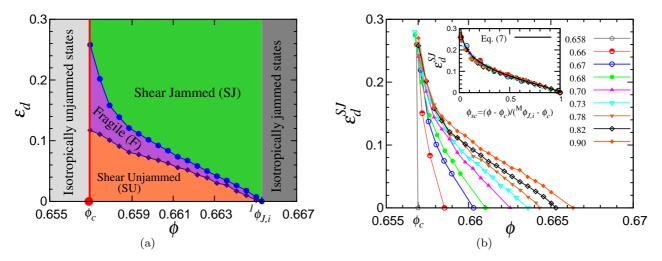


Fig. 6 Phase diagram and scaling with ϕ_c to replace the ${}^M\phi_{J,i}$'s. (a) Phase diagram showing the different states: unjammed, isotropic jammed, shear unjammed, fragile and shear jammed, for one particular case of $\phi_J(\phi_i^{\max}=0.82,M=1)=:{}^1\phi_{J,i}=0.6652$. (b) Plot of minimum strain needed to jam states prepared from the first over-compression cycle with different ϕ_i^{\max} , as given in the legend. The inset shows the collapse of the states using a scaled definition that includes distance from both isotropic jamming density ${}^M\phi_{J,i}$ and critical jamming density ${}^\phi_c$, using Eq. (7). We only show data for the states for $\phi < {}^1\phi_{J,i}$ that after the first isotropic compression decompression cycle jam by applying shear.

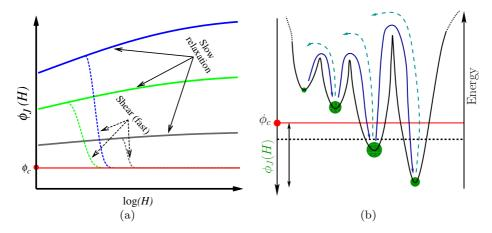


Fig. 7 Relaxation mechanisms and dynamics in an energy landscape due to memory effects. (a) Schematic evolution of the jamming densities $\phi_J(H)$ due to history H. Solid lines represent many isotropic compression decompression cycles for three different ϕ_i^{\max} , leading to an increase in $\phi_J(H)$ by slow stretched exponential relaxation, see Eq. (4). Dashed lines represent the much faster decrease in $\phi_J(H)$ due to shear strain ε_d , using Eq. (8). (b) The sketch represents only a very small, exemplary part of the hierarchical, fractal-type energy landscape. The red horizontal line represents the (quenched) average, while the dotted horizontal line indicates the momentary average $\phi_J(H)$ (of the ensemble of states, where the population is represented by green circles). The blue solid arrows show (slow) relaxation due to perturbations, while the dashed arrows indicate (fast) re-arrangements (re-juvenation) due to finite shear strain. The green dots represent with their size the population after some relaxation, in contrast to a random, quenched population where all similar valleys would be equally populated [80].

a simple Sinai-Diffusion model of random walkers in a random, hierarchical, fractal, free energy landscape [104, 112] in the (a-thermal) limit, where the landscape does not change – for the sake of simplicity.

The granular packing is represented in this picture by an ensemble of random walkers in (arbitrary) configuration space with (potential) energy according to the height of their position on the landscape. (Their average energy corresponds to the jamming density and a decrease in energy corresponds to an increase in $\phi_J(H)$, thus representing the "memory" and history dependence with protocol H.) Each change of the ensemble represents a rearrangement of packing and units in ensemble represent sub-systems. Perturbations, such as tapping with some small-amplitude (corresponding to "temperature") allow the ensemble to find denser configurations, i.e., deeper valleys in the landscape, representing larger (jamming) densities [22, 81]. Similarly, over-compression is squeezing the ensemble "down-hill", also leading to an increase of ϕ_J , as presented in Fig. 7(b). Larger amplitudes will allow the ensemble to overcome larger barriers and thus find even deeper valleys. Repetitions have a smaller chance to do so - since the easy reorganizations have been realized previously - which explains the slow dynamics in the hierarchical multiscale structure of the energy landscape.

In contrast to the isotropic perturbations, where the random walkers follow the "down-hill" trend, shear is anisotropic and thus pushing parts of the ensemble in "up-hill' direction'. For example, under planar simple shear, one (eigen) direction is extensive (up-hill) whereas an other is compressive (down-hill). If the ensemble is random, shear will only re-shuffle the population. But if the material was previously forced or relaxed towards the (local) land-scape minima, shear can only lead to a net up-hill drift of the ensemble, i.e., to decreasing ϕ_J , referred to as dilatancy under constant stress boundary conditions.

For ongoing over-compression, both coordination number and pressure slowly increase, as sketched in Fig. 8, while the jamming density drifts to larger values due to re-organization events that make the packing more effective, which moves the state-line to the right (also shown in Fig. 7(a)). For decompression, we assume that there are much less re-organization events happening, so that the pressure moves down on the state-line, until the system unjams. For ongoing perturbations, at constant volume, as tapping or a finite temperature, T_g , both coordination number and pressure slowly decrease (data not shown), whereas for fixed confining pressure the volume would decrease (compactancy, also not shown).

For ongoing shear, the coordination number, the pressure and the shear stress increase, since the jamming density decreases, as sketched in Fig. 9 until a steady state is reached. This process is driven by shear strain amplitude and is much faster than the relaxation dynamics. For large enough strain the system will be sufficiently re-shuffled, randomized, or "re-juvenated" such that it approaches its quenched, random state close to ϕ_c (see Fig. 7(a)).

If both mechanisms, relaxation by temperature, and continuous shear are occurring at the same time, one can reach another (non)-"equilibrium" steady state, where the jamming density remains constant, balanc-

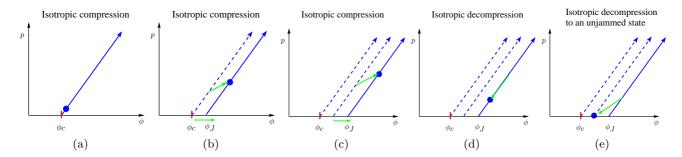


Fig. 8 Schematic sketch of the evolution of the system in stress-density space, e.g., pressure, (a) starting from a state (point) slightly above jamming, under (b) isotropic compression, and (c) further compression, the system reaches a higher stress level, while the jamming density moves to the right (larger densities). (d) For isotropic decompression (extension) the system reduces pressure and the jamming density remains (almost) constant, until for (e) ongoing decompression, the system unjams and reaches a density below the jamming density. (For tapping (not shown), the density of the system would remain fixed, the jamming density would increase for ongoing perturbations, so that the stress would reduce and the system could even unjam if the density is low enough.)

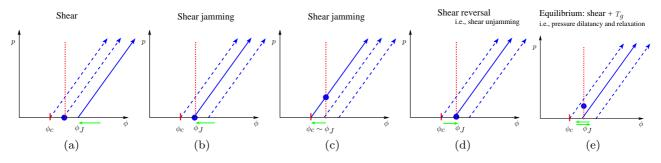


Fig. 9 Schematic sketch of the evolution of the system under isochoric (volume conserving, represented by the dashed vertical red line) shear in stress-density space, think of shear stress, which is just proportional to pressure, (a) starting from the state (point 8(e)) slightly below jamming, which was previously over-compressed. Under shear (b) the jamming density shifts to the left until it reaches the actual density, at which (c) shear jamming kicks in, i.e., stress increases above zero. From this state, for (d) shear reversal, the jamming density moves to the right again and the system can unjam. For ongoing shear, (e) at a higher density, at finite granular temperature T_g , the jamming density is increased by the perturbations due to T_g while shear, at the same time, decreases the jamming density, as indicated by the two arrows, which resembles a steady state. A change of either shear rate or temperature will then lead to either transient shear-thickening or shear-thinning, before a new steady state path is reached.

ing the respective increasing and decreasing trends, as sketched in Fig. 9(e).

5 Macroscopic constitutive model

In this section, we present the simplest model equations, as used for the predictions, involving a history dependent $\phi_J(H)$, as given by Eq. (4) for isotropic deformations and Eq. (8) for shear deformations. The only difference to Imole et al. [41], where these relations are taken from, based on purely isotropic unloading, is a variable $\phi_J = \phi_J(H)$.

5.1 Presentation and model calibration

5.1.1 During cyclic isotropic deformation

During (cyclic) isotropic deformation, the evolution equation for the corrected coordination number C^* is:

$$C^* = C_0 + C_1 \left(\frac{\phi}{\phi_J(H)} - 1\right)^{\theta},$$
 (9)

with $C_0=6$ for the frictionless case and parameters C_1 and θ are presented in Table 1. The fraction of non-rattlers $f_{\rm NR}$ is given as:

$$f_{\rm NR} = 1 - \varphi_c \exp\left[-\varphi_v \left(\frac{\phi}{\phi_J(H)} - 1\right)\right],$$
 (10)

with parameters φ_c and φ_v presented in Table 1. We modify Eq. (3) for the evolution of p together with the history dependent $\phi_J = \phi_J(H)$ so that,

$$p = \frac{\phi C}{\phi_J(H)} p_0(-\varepsilon_{\rm v}) \left[1 - \gamma_p(-\varepsilon_{\rm v})\right], \qquad (11)$$

with parameters p_0 and γ_p presented in Table 1, and the true or logarithmic volume change of the system is $-\varepsilon_{\rm v} = \log(\phi/\phi_J(H))$, relative to the momentary jamming density. The non-corrected coordination number is $C = C^* f_{\rm NR}$, as can be computed using Eqs. (9) and (10). Also the parameters C_1 , θ for C^* , φ_c , φ_v for $f_{\rm NR}$, and p_0 , γ_p for pressure p are similar to Imole et al. [41], with the second order correction parameter γ_p most sensitive to the details of previous deformations; however, not being very relevant since it is always a small correction due to the product $\gamma_p(-\varepsilon_{\rm v})$.

The above relations are used to predict the behavior of the isotropic quantities: dimensionless pressure p and coordination number C^* , as shown in Fig. 11(a-b) during isotropic compression, as well as for the fraction of non-rattlers in Fig. 11(c) for cyclic shear, with corresponding parameters presented in Table 1. Note that during isotropic deformation, $\phi_J(H)$ was changed only during the compression branch, using Eq. (4) for fixed M=1 using ϕ_i^{\max} as variable, but is kept constant during unloading/expansion.

The above relations are used to predict the behavior of the isotropic quantities: dimensionless pressure p and coordination number C^* , by only adding the history dependent jamming density $\phi_J(H)$ to the constitutive model, as tested below in section 5.2.

5.1.2 Cyclic (pure) shear deformation

During cyclic (pure) shear deformation, a simplified equation for the shear stress ratio τ/p is taken from Imole et al. [41], where the full model was introduced as rate-type evolution equations, and further calibrated and tested by Kumar et al. [68]:

$$\tau/p = (\tau/p)^{\max} - \left[(\tau/p)^{\max} - (\tau/p)^{0} \right] \exp\left[-\beta_s \varepsilon_d \right],$$
(12)

with $(\tau/p)^0$ and $(\tau/p)^{\max}$ the initial and maximum (saturation) shear stress ratio, respectively, and β_s its growth rate ⁵. Similarly, a simplified equation for the deviatoric fabric $F_{\rm d}$ can be taken from Refs. [41, 68] as:

$$F_{\rm d} = F_{\rm d}^{\rm max} - \left[F_{\rm d}^{\rm max} - F_{\rm d}^{\rm 0} \right] \exp \left[-\beta_F \varepsilon_d \right], \qquad (13)$$

with $F_{\rm d}^{\ 0}$ and $F_{\rm d}^{\ \rm max}$ the initial and maximum (saturation) values of the deviatoric fabric, respectively, and β_F its growth rate. The four parameters $(\tau/p)^{\rm max}$, β_s for τ/p and $F_{\rm d}^{\ \rm max}$, β_F for $F_{\rm d}$ are dependent on the volume fraction ϕ and are well described by the general relation from Imole et al. [41] as:

$$Q = Q_a + Q_c \exp\left[-\Psi\left(\frac{\phi}{\phi_J(H)} - 1\right)\right], \qquad (14)$$

Evolution parameters	Q_a	Q_c	Ψ
$(au/p)^{ ext{max}}$	0.12	0.091	7.9
eta_s	30	40	16
$F_{ m d}{}^{ m max}$	0	0.17	5.3
eta_F	0	40	5.3

Table 2 Parameters for Eqs. (12) and (13) using Eq. (14), with slightly different values than from Imole et al. [41], that are extracted using the similar procedure as in Imole et al. [41], for states with volume fraction close to the jamming volume fraction.

where Q_a , Q_c and Ψ are the fitting constants with values presented in Table 2.

For predictions during cyclic shear deformation, $\phi_J(H)$ was changed with applied shear strain ε_d using Eq. (8). Furthermore, the jamming density is set to a larger value just after strain-reversal, as discussed next.

5.1.3 Behavior of the jamming density at strain reversal

As mentioned in section 3.2, there are some states below ϕ_J , where application of shear strain jams the systems. The densest of those can resist shear reversal, but below a certain $\phi_{\rm cr} \approx 0.662 < \phi_J$, shear reversal unjams the system again [114]. With this information, we postulate the following:

- (i) After the first phase, for large strain pure shear, the system should forget where it was isotropically compressed to before i.e., ${}^M\phi_{J,i}$ is forgotten and $\phi_J=\phi_c$ is realized.
- (ii) There exists a volume fraction $\phi_{\rm cr}$, above which the systems can just resist shear reversal and remain always jammed in both forward and reverse shear.
- (iii) Below this ϕ_{cr} , reversal unjams the system. Therefore, more strain is needed to jam the system (when compared to the initial loading), first to forget its state before reversal, and then to re-jam it in opposite (perpendicular) shear direction. Hence, the strain necessary to jam in reversal direction should be higher than for the first shear cycle.
- (iv) As we approach ϕ_c , the reverse strain needed to jam the system increases.

We use these ideas and measure the reversal shear strain $\varepsilon_d^{SJ,R}$, needed to re-jam the states below $\phi_{\rm cr}$, as shown in Fig. 10. When they are scaled with $\phi_{\rm cr}$ as $\phi_{sc} = (\phi - \phi_c) / (\phi_{\rm cr} - \phi_c)$, they collapse on a unique master curve, very similar to Eq. (7):

$$\left(\varepsilon_d^{SJ,R}/\varepsilon_d^{0,R}\right)^{\alpha} = -\log\phi_{sc} = -\log\left(\frac{\phi - \phi_c}{\phi_{cr} - \phi_c}\right), (15)$$

⁵ Note that the model in the form used here is ignoring the presence of kinetic energy fluctuations, referred to as granular temperature T_g , or fields like the so-called fluidity [89, 90, 113], that introduce an additional relaxation time-scale, as is subject of ongoing studies.

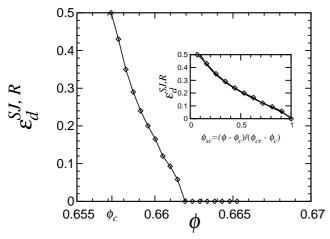


Fig. 10 Phase diagram showing the minimum reversal shear strain $\varepsilon_d^{SJ,R}$ needed to jam the states below $\phi_{\rm cr}$, for states prepared from the first over-compression cycle with different $\phi_i^{\rm max}$, as given in the legend. The inset shows a collapse of the states using a similar scaled definition as Eq. (7) that includes the distance from both $\phi_{\rm cr}$ and critical jamming density ϕ_c , using Eq. (15).

shown in the inset of Fig. 6(b), with the same power $\alpha = 1.37 \pm 0.01$ as Eq. (7). Fit parameter strain scale $\varepsilon_d^{0,R} = 0.17 \pm 0.002 > \varepsilon_d^0 = 0.102$, is consistent with the above postulates (iii) and (iv).

The above relations are used to predict the isotropic and the deviatoric quantities, during cyclic shear deformation, as described next, with the additional rule that all the quantities attain value zero for $\phi \leq \phi_J(H)$. Moreover, for any state with $\phi \leq \phi_{\rm cr}$, shear strain reversal moves the jamming density to $\phi_{\rm cr}$, and the evolution of the jamming density follows Eq. (15).

Any other deformation mode, can be written as a unique superposition of pure isotropic and pure and axial shear deformation modes [115]. Hence the combination of the above can be easily used to describe any general deformation, e.g. uniaxial cyclic compression (data not presented) where the axial strain can be decomposed in two plane strain modes.

5.2 Prediction: minimal model

Finally, we test the proposed history dependent jamming density $\phi_J(H)$ model, by predicting p and C^* , when a granular assembly is subjected to cyclic isotropic compression to $\phi_i^{\max} = 0.73$ for M=1 and for M=300 cycles, with ${}^\infty\phi_{J,i}=0.667$, as shown in Fig. 11(a-b). It is observed that using the history dependence of $\phi_J(H)$, the hysteretic behavior of the isotropic quantities, p and C^* , is very well predicted, qualitatively similar to isotropic compression and decompression of real 2D frictional granular assemblies, as shown in by Bandi et al. [58] and Reichhardt and Reichhardt [22].

In Fig. 11(c), we show the evolution of the deviatoric quantities shear stress ratio τ/p and deviatoric fabric $F_{\rm d}$, when a system with $\phi = 0.6584$, close to ϕ_c , and initial jamming density $\phi_J(0) = 0.6652$, is subjected to three shear cycles (lowest panel). The shear stress ratio τ/p is initially undefined, but soon establishes a maximum (not shown) and decays to its saturation level at large strain. After strain reversal, τ/p drops suddenly and attains the same saturation value, for each half-cycle, only with alternating sign. The behavior of the anisotropic fabric $F_{\rm d}$ is similar to that of τ/p . During the first loading cycle, the system is unjammed for some strain, and hence $F_{\rm d}$ is zero in the model (observations in simulations can be non-zero, when the data correspond to only few contacts, mostly coming from rattlers). However, the growth/decay rate and the saturation values attained are different from those of τ/p , implying a different, independent stressand structure-evolution with strain – which is at the basis of recently proposed anisotropic constitutive models for quasi-static granular flow under various deformation modes [41]. The simple model with $\phi_J(H)$, is able to predict quantitatively the behavior the τ/p and $F_{\rm d}$ after the first loading path, and is qualitatively close to the cyclic shear behavior of real 2D frictional granular assemblies, as shown in Supplementary Fig. 7 by Bi

At the same time, also the isotropic quantities are very well predicted by the model, using the simple equations from section 5.1, where only the jamming density is varying with shear strain, while all material parameters are kept constant. Some arbitrariness involves the sudden changes of ϕ_J at reversal, as discussed in section 5.1. Therefore, using a history dependent $\phi_J(H)$ gives hope to understand the hysteretic observations from realistic granular assemblies, and also provides a simple explanation of shear jamming. Modifications of continuum models like anisotropic models [41, 68], or GSH type models [84, 85], by including a variable ϕ_J , can this way quantitatively explain various mechanisms around jamming.

6 Towards experimental validation

The purpose of this section is two-fold: First, we propose ways to (indirectly) measure the jamming density, since it is a virtual quantity that is hard to measure directly, just as the "virtual, stress-free reference state" in continuum mechanics which it resembles. Second, this way, we will introduce alternative state-variables, since by no means is the jamming density the only possibility.

Measuring ϕ_J from experiments

Here we show the procedure to extract the history dependent jamming density $\phi_J(H)$ from measurable quantities, indirectly obtained via Eqs. (9), (10), (11), and directly from Eq. (8). There are two reasons to do

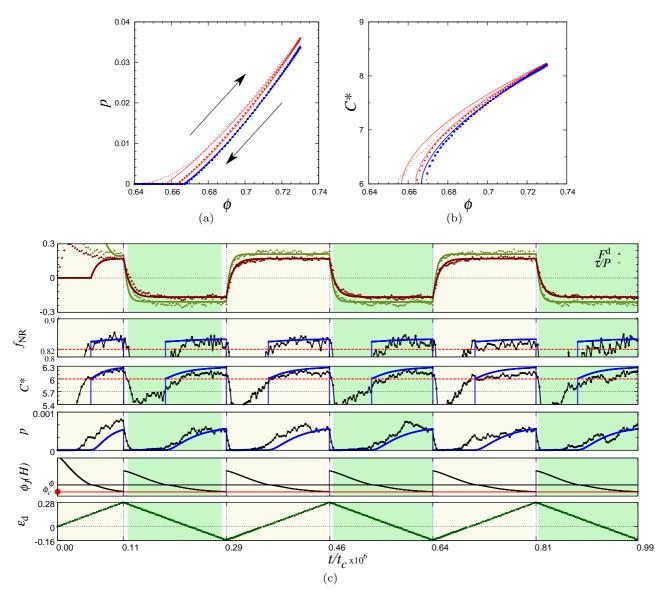


Fig. 11 Model prediction of cyclic loading: (a) Dimensionless pressure p and (b) coordination number C^* plotted against volume fraction ϕ for an isotropic compression starting from $\phi_t = 0.64$ to $\phi_i^{\max} = 0.73$ (small symbols) and decompression (big symbols) back to ϕ_t , with ${}^{\infty}\phi_{J,i} = 0.667$, for M=1 (red '•') and for M=300 (blue ' \blacksquare '). (c) Deviatoric stress ratio τ/p and deviatoric fabric F_d , fraction of non-rattlers $f_{\rm NR}$, coordination number C^* , pressure p and history dependent jamming density $\phi_J(H)$ over three pure shear strain cycles (bottom panel) for $\phi=0.6584$ and initial jamming density $\phi_J(\phi_i^{\max}=0.82,M=1)=:{}^1\phi_{J,i}=0.6652$. Solid lines through the data are the model prediction, involving the history dependent jamming density $\phi_J(H)$, using Eq. (4) for isotropic deformation and Eq. (8) for shear deformation, and others. Dashed red lines in $f_{\rm NR}$ and C^* represent transition from unjammed to shear jammed states, whereas in $\phi_J(H)$ the red line indicates the critical jamming density ϕ_c .

so: (i) the jamming density $\phi_J(H)$ is only accessible in the unloading limit $p \to 0$, which requires an experiment or a simulation to "measure" it (however, during this measurement, it might change again); (ii) deducing the jamming density from other quantities that are defined for an instantaneous snapshot/configuration for p > 0 allows to indirectly obtain it – if, as shown next, these indirect "measurements" are compatible/consistent: Showing the equivalence of all the

different $\phi_J(H)$, proofs the consistency and completeness of the model and, even more important, provides a way to obtain $\phi_J(H)$ indirectly from experimentally accessible quantities.

For isotropic compression

Fig. 12 shows the evolution of $\phi_J(H)$, measured from the two experimentally accessible quantities: coordination number C^* and pressure p, using Eqs. (9) and (11) respectively for isotropic over-compression to $\phi_i^{\text{max}} =$

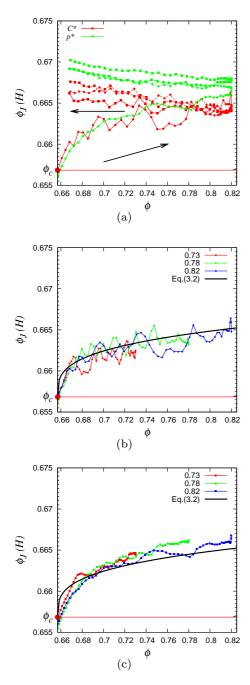


Fig. 12 (a) Evolution of the history dependent jamming density $\phi_J(H)$ during isotropic over-compression to $\phi_i^{\max} = 0.82$ for two cycles, calculated back from the measured quantities: coordination number C^* (green) and pressure p (red), using Eqs. (9) and (11) respectively. The ' \bullet ' and ' \blacksquare ' represent the first and second cycle respectively. Solid lines are the loading path while the dashed lines represent the unloading path for the corresponding cycle. Evolution of history dependent jamming density $\phi_J(H)$ using (b) coordination number C^* and (c) pressure p for three levels of over-compression ϕ_i^{\max} , as shown in the inset. Solid black line represents Eq. (4) with M=1, and ${}^{\infty}\phi_{J,i}$ calculated using Eq. (5).

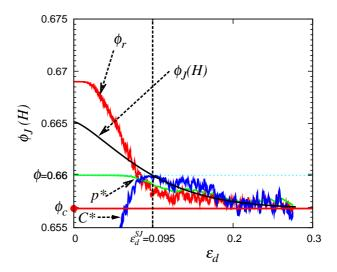


Fig. 13 Evolution of the history dependent jamming density $\phi_J(H)$ during pure shear, calculated back from the measured quantities: coordination number C^* , fraction of non-rattlers $f_{\rm NR}$ and pressure p, using Eqs. (9), (10), (11) respectively, as marked with arrows. The volume fraction is constant, $\phi=0.66$, and the initial jamming density $\phi_J(\phi_i^{\rm max}=0.82, M=1)=:{}^1\phi_{J,i}=0.6652$ is greater than ϕ (represented by horizontal cyan line). The solid black line represents Eq. (8), and the dashed vertical line indicates the shear strain needed to jam the system, ε_d^{SJ} , from which on – for larger shear strain – the system is jammed.

0.82 over two cycles. Following observations can be made: $(i) \phi_J$ for isotropic loading and unloading can be extracted from C^* and p, (ii) it rapidly increases and then saturates during loading, (iii) it mimics the fractal energy landscape model in Fig. 4 from Luding et al. [112] very well, (iv) while is was assumed not to change for unloading, it even increases, which we attribute to the perturbations and fluctuations (granular temperature) induced during the quasi-static deformations, (v) the indirect ϕ_J are reproducible and follow the same master-curve for first over-compression as seen in Figs. 12, independent of the maximum – all following deformation is dependent on the previous maximum density.

For shear deformation

Fig. 13 shows the evolution of $\phi_J(H)$, measured from the two experimentally accessible quantities: coordination number C^* and pressure p, using Eqs. (9) and (11) respectively during volume conserving shear with $\phi=0.66$, and the initial jamming density $\phi_J\left(\phi_i^{\max}=0.82,M=1\right)=:{}^1\phi_{J,i}=0.6652>\phi$ and shows good agreement with the theoretical predictions using Eq. (8) after shear jamming. Thus the indirect measurements of $\phi_J(H)$ can be applied if $\phi_J(H)<\phi$; the result deduced from pressure fits the best, i.e., it interpolates the two others and is smoother.

7 Summary, Discussion and Outlook

In summary, this study presents a quantitative, predictive macroscopic constitutive model that unifies a variety of phenomena at and around jamming, for quasistatic deformation modes. The most important ingredient is a scalar state-variable that characterizes the packing "efficiency" and responds very slowly to (isotropic, perturbative) deformation. In contrast, it responds exponentially fast to finite shear deformation. This different response to the two fundamentally different modes of deformation (isotropic or deviatoric, shear) is (qualitatively) explained by a stochastic (meso-scale) model with fractal (multiscale) character. All simulation results considered here are quantitatively matched by the macroscopic model including both the isotropic and the anisotropic microstructure as state-variables. Discussing the equivalence of alternative state-variables and ways to experimentally measure the model parameters and apply it to other, more realistic materials, concludes the study. The following subsections wrap up some major aspects of this study and also add some partly speculative arguments about the wider consequences of our results for rheology as well as an outlook.

7.1 Some questions answered

The questions posed in the introduction can now be answered: (i) The transition between the jammed and flowing (unjammed) regimes is controlled by a single new, isotropic, history dependent state-variable, the jamming density $\phi_J(H)$ (with history H as shorthand place-holder for any deformation path), which (ii) has a unique lower critical jamming density ϕ_c when $p \to 0$ without previous history H, or after very long shear without temperature T_g , so that (iii) the history (protocol dependence) of jamming is completely encompassed by this new state-variable, and (iv) jamming, unjamming and shear jamming can all occur in 3D without any friction, only by reorganizations of the microstructure.

7.2 Lower limit of jamming

The multiscale model framework implies now a minimum ϕ_c that represents the (critical) steady state for a given sample in the limit of vanishing confining stress, i.e., the *lower limit of all jamming densities*. This is nothing but the lowest stable random density a sheared system "locally" can reach due to continuously ongoing shear, in the limit of vanishing confining stress.

This lower limit is difficult to access in experiments and simulations, since every shear also perturbs the system leading at the same time to (slow) relaxation and thus a competing increase in $\phi_J(H)$. However, it can

be obtained from the (relaxed) steady state values of pressure, extrapolated to zero, i.e., from the envelope of pressure in Fig. 5. Note that special other deformation modes or careful preparation procedures e.g. energy minimization techniques or manual construction [9, 23] may lead to jammed states at even lower density than ϕ_c , from which starting to shear would lead to an increase of the jamming density (a mechanism which we could not clearly identify from our frictionless simulations due to very long relaxation times near jamming for soft particles). This suggests future studies in the presence of friction so that one has wider range of jamming densities and lower density states might be much more stable as compared to the frictionless systems. In this work, we focused on fixed particle size polydispersity with uniform size distribution. We expect the effects of polydispersity [44] will have similar order of explorable jamming range as in this work, whereas friction etc. will cause larger explorable jamming range and bigger changes in the calibrated parameters.

7.3 Shear jamming as consequence of a varying $\phi_J(H)$

Given an extremely simple model picture, starting from an isotropically unjammed system that was previously compressed or tapped (tempered), shear jamming is not anymore a new effect, but is just due to the shift of the state-variable (jamming density) to lower values during shear. In other words, shear jamming occurs when the state-variable $\phi_J(H)$ drops below the density ϕ of the system.

Even though dilatancy is that what is typically expected under shear (of a consolidated packing), also compactancy is observed in some cases [41] and can be readily explained by our model. Given a certain preparation protocol, typically a jamming density $\phi_J > \phi_c$ will be reached for a sample, since the critical limit ϕ_c is very difficult to reach. When next a shear deformation is applied, it depends e.g. on the strain rate whether dilatancy or compaction will be observed: if the shear mode is "slower" than the preparation, or if $\phi_L > \phi_c$, dilatancy is expected as a consequence of the rapidly decreasing ϕ_I of the sample. In contrast, for a relatively "fast", violent shear test (relative to the previous preparation and possibly relaxation procedure), compactancy also can be the result, due to an increase of ϕ_J during shear.

7.4 Rheology

The multiscale models presented in this study, based on data from frictionless particle simulations, implies that a superposition of the two fundamental deformation modes (isotropic and deviatoric, i.e. plane strain pure shear) is possible or, with other words, that the respective system responses are mostly decoupled as shown for the non-Newtonian rheology of simple fluids in Ref. [115]. Even though this decoupling is mostly consistent with our present data (the responses to isotropic and deviatoric deformations are mostly independent and can be measured independently), this separation and superposition cannot be taken for granted for more realistic granular and powder systems.

Nevertheless, the meso-scale model presented here, as based on a multi-scale energy landscape, explains compactancy and dilatancy, at constant confining stress, as caused by an increasing jamming density, or a decreasing jamming density, respectively (not shown). Similarly, at constant volume, the pressure either decreases or increases (pressure-dilatancy) due to an increasing or decreasing jamming density, respectively.

The model also allows to explain other rheological phenomena as shear-thinning (e.g., due to an increasing jamming density, at constant volume) or shear-thickening (e.g., due to a decreasing jamming density, at constant volume). As generalization of the present work, also the (granular) temperature (fluctuations of kinetic energy) can be considered, setting an additional (relaxation) time-scale, which effects the interplay between (shear) strain-rate and the evolution of the jamming density, so that even in a presumed "quasi-static" regime interesting new phenomena can be observed and explained.

7.5 Towards experimental validation

The history dependent jamming density $\phi_J(H)$ is difficult to access directly, but can consistently be extracted from other, experimentally measurable quantities, e.g. pressure p, coordination number C^* or fraction of non-rattlers $f_{\rm NR}$. We explain the methodology to extract $\phi_J(H)$ experimentally, and confirm by indirect measurement, as detailed in section 6, that the jamming density is indeed increasing during isotropic deformation and decreasing during shear, consistently also when deduced from these other quantities.

With other words, we do not claim that the jamming density is the only choice for the new state-variable that is needed. It can be replaced by any other isotropic quantity as, e.g. the isotropic fabric, the fraction of non-rattlers, the coordination number, or an empirical stress-free state that is extrapolated from pressure (which can be measured most easily), as long as this variable characterizes the packing "efficiency".

Since an increased packing efficiency could be due to ordering (crystallization), we tried to, but could not trace any considerable crystallization and definitely no phase-separation. We attribute this to the polydispersity of the sizes of the particles used being in the range to avoid ordering effects, as studied in detail in Ref. [116]. Quantities like the coordination number, which can tremendously increase due to crystallization, did

not display significant deviation from the random packing values and, actually, it even decreases in the unloading phases, relative to the initial loading phase, see Fig. 11(b). This is not a proof that there is no crystallization going on, it is just not strong enough to be clearly seen. The reasons and micro-structural origin of the increased packing efficiency, as quantified by the new state-variable, are subject of ongoing research.

7.6 Outlook

Experiments should be performed to calibrate our model for suspended soft spheres (e.g. gels, almost frictionless) and real, frictional materials [117–119]. Overcompression is possible for soft materials, but not expected to lead to considerable relaxation due to the small possible compressive strain for harder materials. However, tapping or small-amplitude shear can take the role of over-compression, also leading to perturbations and increasing ϕ_J , in contrast, large-amplitude shear leads to decreasing ϕ_J and can be calibrated indirectly from different isotropic quantities. Note that the accessible range of $\phi_J - \phi_c$ is expected to much increase for more realistic systems, e.g., with friction, for nonspherical particle shapes, or for cohesive powders.

From the theoretical side, a measurement of the multiscale energy landscape, e.g. the valley width, depth/shapes and their probabilities [80] should be done to verify our model-picture, as it remains qualitative so far. Finally, applying our model to glassy dynamics, ageing and re-juvenation, and frequency dependent responses, encompassing also stretched exponential relaxation, see e.g. Lieou and Langer [120], is another open challenge for future research. All this involves the temperature as a source of perturbations that affect the jamming density, and will thus also allow to understand more dynamic granular systems where the granular temperature is finite and not negligible as implied in most of this study for the sake of simplicity. A more complete theory for soft and granular matter, which involves also the (granular) temperature, is in preparation.

Last, but not least, while the macro/continuum model predicts a smooth evolution of the state variables, finite-size systems display (system-size dependent) fluctuations that only can be explained by a mesoscale stochastic model as proposed above, with particular statistics as predicted already by rather simple models in Refs. [28, 121, 122].

Acknowledgements We thank Robert Behringer, Karin Dahmen, Itai Einav, Ken Kamrin, Mario Liu, Vitaliy Ogarko, Corey O'Hern, and Matthias Sperl, for valuable scientific discussions; critical comments and reviews from Vanessa Magnanimo and Olukayode Imole are gratefully acknowledged. This work was financially supported by the European Union funded Marie Curie Initial Training Network, FP7 (ITN-

238577), PARDEM (www.pardem.eu) and the NWO STW-VICI project 10828.

References

- 1. D. Denisov, M. T. Dang, B. Struth, G. Wegdam, and P. Schall. Resolving structural modifications of colloidal glasses by combining x-ray scattering and rheology. *Sci. Rep.*, 3:1631, 2013.
- 2. V. Trappe, V. Prasad, L. Cipelletti, P. N. Segre, and D. A. Weitz. Jamming phase diagram for attractive particles. *Nature*, 411:772–775, 2001.
- David M. Walker, Antoinette Tordesillas, Nicolas Brodu, Joshua A. Dijksman, Robert P. Behringer, and Gary Froyland. Self-assembly in a near-frictionless granular material: conformational structures and transitions in uniaxial cyclic compression of hydrogel spheres. Soft matter, 11:2157–2173, 2015.
- 4. John Wambaugh, Robert Behringer, John Matthews, and Pierre Gremaud. Response to perturbations for granular flow in a hopper. *Phys. Rev. E*, 76:051303, 2007.
- 5. A. J. Liu and S. R. Nagel. Nonlinear dynamics: Jamming is not just cool any more. *Nature*, 396: 21–22, 1998.
- Chaoming Song, Ping Wang, and Hernan A. Makse. A phase diagram for jammed matter. Nature, 453:629–632, 2008.
- 7. D. Bi, J. Zhang, B. Chakraborty, and R. P. Behringer. Jamming by shear. *Nature*, 480:355–358, 2011.
- 8. H. P. Zhang and H. A. Makse. Jamming transition in emulsions and granular materials. *Phys. Rev. E*, 72:011301, 2005.
- C. S. O'Hern, L. E. Silbert, A. J. Liu, and S. R. Nagel. Jamming at zero temperature and zero applied stress: The epitome of disorder. *Phys. Rev. E*, 68:011306, 2003.
- 10. Leonardo E. Silbert. Jamming of frictional spheres and random loose packing. *Soft Matter*, 6:2918–2924, 2010.
- 11. L. E. Silbert, A. J. Liu, and S. R. Nagel. Structural signatures of the unjamming transition at zero temperature. *Phys. Rev. E*, 73:041304, 2006.
- 12. M. Otsuki and H. Hayakawa. Critical scaling near jamming transition for frictional granular particles. *Phys. Rev. E*, 83:051301, 2011.
- 13. Kun Wang, Chaoming Song, Ping Wang, and Hernán A. Makse. Edwards thermodynamics of the jamming transition for frictionless packings: Ergodicity test and role of angoricity and compactivity. *Phys. Rev. E*, 86:011305, 2012.
- 14. Leonardo E. Silbert, Andrea J. Liu, and Sidney R. Nagel. Normal modes in model jammed systems in three dimensions. *Phys. Rev. E*, 79:021308, 2009.

- 15. Massimo Pica Ciamarra and Antonio Coniglio. Jamming at Zero Temperature, Zero Friction, and Finite Applied Shear Stress. *Phys. Rev. Lett.*, 103: 235701, 2009.
- 16. M. Van Hecke. Jamming of soft particles: geometry, mechanics, scaling and isostaticity. *Journal of Physics: Condensed Matter*, 22:033101, 2010.
- 17. Edward J. Banigan, Matthew K. Illich, Derick J. Stace-Naughton, and David A. Egolf. The chaotic dynamics of jamming. *Nature Physics*, 9:288–292, 2013.
- 18. Andrea J. Liu and Sidney R. Nagel. The Jamming Transition and the Marginally Jammed Solid. *Annual Review of Condensed Matter Physics*, 1:347–369, 2010.
- 19. M. E. Cates, J. P. Wittmer, J. P. Bouchaud, and Ph Claudin. Jamming, force chains, and fragile matter. *Phys. Rev. Lett.*, 81:1841, 1998.
- 20. T. S. Majmudar, M. Sperl, S. Luding, and R. P. Behringer. Jamming Transition in Granular Systems. *Phys. Rev. Lett.*, 98:058001, 2007.
- 21. C. Coulais, R. P. Behringer, and O. Dauchot. How the ideal jamming point illuminates the world of granular media. *Soft matter*, 10:1519–1536, 2014.
- 22. C. Reichhardt and Cj O. Reichhardt. Aspects of jamming in two-dimensional athermal frictionless systems. *Soft matter*, 10:2932–2944, 2014.
- 23. Salvatore Torquato and Frank H. Stillinger. Jammed hard-particle packings: From Kepler to Bernal and beyond. *Reviews of modern physics*, 82:2633, 2010.
- 24. Simon Dagois-Bohy, Brian P. Tighe, Johannes Simon, Silke Henkes, and Martin van Hecke. Soft-Sphere Packings at Finite Pressure but Unstable to Shear. *Phys. Rev. Lett.*, 109:095703, 2012.
- 25. Giorgio Parisi and Francesco Zamponi. Mean-field theory of hard sphere glasses and jamming. *Rev. Mod. Phys.*, 82:789–845, 2010.
- 26. S. Inagaki, M. Otsuki, and S. Sasa. Protocol dependence of mechanical properties in granular systems. *The European Physical Journal E*, 34:124, 2011.
- J. F. Métayer, Donald J. Suntrup, Charles Radin, Harry L. Swinney, and Matthias Schröter. Shearing of frictional sphere packings. *Europhys. Lett.*, 93:64003, 2011.
- 28. Kuniyasu Saitoh, Vanessa Magnanimo, and Stefan Luding. A Master equation for the probability distribution functions of forces in soft particle packings. *Soft matter*, 11:1253–1258, 2015.
- Somayeh Farhadi and Robert P. Behringer. Dynamics of sheared ellipses and circular disks: effects of particle shape. *Phys. Rev. Lett.*, 112: 148301, 2014.
- 30. F. Radjai, D. E. Wolf, M. Jean, and J. Moreau. Bi-modal Character of Stress Transmission in Granular Packings. *Phys. Rev. Lett.*, 80:61, 1998.

- Jacco H. Snoeijer, Wouter G. Ellenbroek, Thijs J. H. Vlugt, and Martin van Hecke. Sheared Force Networks: Anisotropies, Yielding, and Geometry. Phys. Rev. Lett., 96:098001, 2006.
- 32. Edan Lerner, Gustavo Düring, and Matthieu Wyart. Toward a microscopic description of flow near the jamming threshold. *Europhys. Lett.*, 99: 58003, 2012.
- 33. Eric Brown and Heinrich Jaeger. Dynamic Jamming Point for Shear Thickening Suspensions. *Phys. Rev. Lett.*, 103:086001, 2009.
- Koshiro Suzuki and Hisao Hayakawa. Divergence of Viscosity in Jammed Granular Materials: A Theoretical Approach. Phys. Rev. Lett., 115: 098001, 2015.
- 35. Matthieu Wyart and M. E. Cates. Discontinuous shear thickening without inertia in dense non-Brownian suspensions. *Phys. Rev. Lett.*, 112: 098302, 2014.
- 36. Michio Otsuki and Hisao Hayakawa. Critical scaling of a jammed system after a quench of temperature. *Phys. Rev. E*, 86:031505, 2012.
- 37. Michio Otsuki and Hisao Hayakawa. Avalanche contribution to shear modulus of granular materials. *Phys. Rev. E*, 90:042202, 2014.
- 38. Pierre-Emmanuel Peyneau and Jean-Noël Roux. Frictionless bead packs have macroscopic friction, but no dilatancy. *Phys. Rev. E*, 78:011307, 2008.
- 39. Peter Schall and Martin van Hecke. Shear bands in matter with granularity. *Annual Review of Fluid Mechanics*, 42:67, 2009.
- A. Singh, V. Magnanimo, K. Saitoh, and S. Luding. Effect of cohesion on shear banding in quasistatic granular materials. *Phys. Rev. E*, 90(2), 022202, 2014.
- O. I. Imole, N. Kumar, V. Magnanimo, and S. Luding. Hydrostatic and Shear Behavior of Frictionless Granular Assemblies Under Different Deformation Conditions. KONA Powder and Particle Journal, 30:84–108, 2013.
- 42. Massimo P. Ciamarra, Raffaele Pastore, Mario Nicodemi, and Antonio Coniglio. Jamming phase diagram for frictional particles. *Phys. Rev. E*, 84: 041308, 2011.
- O. I. Imole, M. Wojtkowski, V. Magnanimo, and S. Luding. Micro-macro correlations and anisotropy in granular assemblies under uniaxial loading and unloading. *Phys. Rev. E*, 89(4), 042210, 2014.
- N. Kumar, O. I. Imole, V. Magnanimo, and S. Luding. Effects of polydispersity on the micromacro behavior of granular assemblies under different deformation paths. *Particuology*, 12:64-79, 2014.
- 45. J. Zhao and N. Guo. Unique critical state characteristics in granular media considering fabric anisotropy. *Géotechnique*, 63:695–704, 2013.

- 46. N. Guo and J. Zhao. The signature of shear-induced anisotropy in granular media. *Computers and Geotechnics*, 47:1–15, 2013.
- 47. J. Zhang, T. S. Majmudar, M. Sperl, and R. P. Behringer. Jamming for a 2D granular material. *Soft Matter*, 6:2982–2991, 2010.
- 48. X. Wang, H. P. Zhu, S. Luding, and A. B. Yu. Regime transitions of granular flow in a shear cell: A micromechanical study. *Phys. Rev. E*, 88: 032203, 2013.
- 49. David M. Walker, Antoinette Tordesillas, Jie Ren, Joshua A. Dijksman, and Robert P. Behringer. Uncovering temporal transitions and self-organization during slow aging of dense granular media in the absence of shear bands. *Europhys. Lett.*, 107:18005, 2014.
- R. L. Brown and P. G. W. Hawksley. Packing of Regular (Spherical) and Irregular Particles. Nature, 156:421–422, 1945.
- 51. Patrick Charbonneau, Eric I. Corwin, Giorgio Parisi, and Francesco Zamponi. Universal microstructure and mechanical stability of jammed packings. *Phys. Rev. Lett.*, 109:205501, 2012.
- 52. Peter Olsson and S. Teitel. Critical scaling of shearing rheology at the jamming transition of soft-core frictionless disks. *Phys. Rev. E.*, 83: 030302, 2011.
- 53. Peter Olsson and S. Teitel. Athermal jamming versus thermalized glassiness in sheared frictionless particles. *Phys. Rev. E*, 88:010301, 2013.
- 54. Misaki Ozawa, Takeshi Kuroiwa, Atsushi Ikeda, and Kunimasa Miyazaki. Jamming Transition and Inherent Structures of Hard Spheres and Disks. Phys. Rev. Lett., 109:205701, 2012.
- 55. Corey S. O'Hern, Stephen A. Langer, Andrea J. Liu, and Sidney R. Nagel. Force Distributions near Jamming and Glass Transitions. *Phys. Rev. Lett.*, 86:111, 2001.
- 56. Salvatore Torquato, Thomas M. Truskett, and Pablo G. Debenedetti. Is random close packing of spheres well defined? *Phys. Rev. Lett.*, 84:2064, 2000.
- 57. Romain Mari, Florent Krzakala, and Jorge Kurchan. Jamming versus Glass Transitions. *Phys. Rev. Lett.*, 103:025701, 2009.
- M. M. Bandi, M. K. Rivera, F. Krzakala, and R. E. Ecke. Fragility and hysteretic creep in frictional granular jamming. *Phys. Rev. E*, 87(4), 042205, 2013.
- 59. S. S. Ashwin, Mahdi Zaeifi Yamchi, and Richard K. Bowles. Inherent Structure Landscape Connection between Liquids, Granular Materials, and the Jamming Phase Diagram. *Phys. Rev. Lett.*, 110:145701, 2013.
- 60. Daniel Vågberg, Peter Olsson, and S. Teitel. Glassiness, rigidity, and jamming of frictionless soft core disks. *Phys. Rev. E.*, 83:031307, 2011.

- Pinaki Chaudhuri, Ludovic Berthier, and Srikanth Sastry. Jamming Transitions in Amorphous Packings of Frictionless Spheres Occur over a Continuous Range of Volume Fractions. *Phys. Rev. Lett.*, 104:165701, 2010.
- 62. Cang Zhao, Kaiwen Tian, and Ning Xu. New Jamming Scenario: From Marginal Jamming to Deep Jamming. *Phys. Rev. Lett.*, 106:125503, 2011.
- Massimo P. Ciamarra, Mario Nicodemi, and Antonio Coniglio. Recent results on the jamming phase diagram. Soft Matter, 6:2871–2874, 2010.
- 64. Jie Ren, Joshua A. Dijksman, and Robert P. Behringer. Reynolds Pressure and Relaxation in a Sheared Granular System. *Phys. Rev. Lett.*, 110: 018302, 2013.
- 65. Matthias Grob, Claus Heussinger, and Annette Zippelius. Jamming of frictional particles: A nonequilibrium first-order phase transition. *Phys. Rev. E*, 89:050201, 2014.
- J. P. Bardet. Observations on the effects of particle rotations on the failure of idealized granular materials. *Mechanics of Materials*, 18:159–182, 1994.
- J. D. Goddard. Nonlinear Elasticity and Pressure-Dependent Wave Speeds in Granular Media. *Proc. R. Soc. Lond. A*, 430:105–131, 1990.
- N. Kumar, S. Luding, and V. Magnanimo. Macroscopic model with anisotropy based on micromacro information. *Acta Mechanica*, 225:2319– 2343, 2014.
- Luc Sibille, François Nicot, Frédéric-Victor Donzé, and Félix Darve. Analysis of failure occurrence from direct simulations. European Journal of Environmental and Civil Engineering, 13:187–201, 2009.
- 70. C. R. I. Clayton. Stiffness at small strain: research and practice. *Géotechnique*, 61:5–37, 2011.
- T. I. Addenbrooke, D. M. Potts, and A. M. Puzrin. The influence of pre-failure soil stiffness on the numerical analysis of tunnel construction. Prefailure Deformation Behaviour of Geomaterials, page 307, 1998.
- 72. C. Campbell. Granular material flows An overview. *Powder Technology*, 162:208–229, 2006.
- D. V. Griffiths and P. A. Lane. Slope stability analysis by finite elements. *Geotechnique*, 49:387– 403, 1999.
- Itai Einav and Alexander M. Puzrin. Pressuredependent elasticity and energy conservation in elastoplastic models for soils. *Journal of Geotech*nical and Geoenvironmental Engineering, 130:81– 92, 2004.
- 75. Michele B. Jamiolkowski, Renato Lancellotta, and D. Lo Presti. Pre-failure Deformation Characteristics of Geomaterials: Proceedings of the Second International Symposium on Pre-Failure Deformation Characteristics of Geomaterials: Torino 99: Torino, Italy 28-30 September, 1999, volume 1.

- CRC Press, 1999.
- 76. Levent Tutluoğlu, İbrahim F. Öge, and Celal Karpuz. Relationship between pre-failure and post-failure mechanical properties of rock material of different origin. *Rock Mechanics and Rock Engineering*, 48:121–141, 2015.
- 77. Abhinendra Singh, Vanessa Magnanimo, Kuniyasu Saitoh, and Stefan Luding. The role of gravity or pressure and contact stiffness in granular rheology. *New Journal of Physics*, 17:043028, 2015.
- 78. R. R. Hartley and R. P. Behringer. Logarithmic rate dependence of force networks in sheared granular materials. *Nature*, 421:928–931, 2003.
- Florent Krzakala and Jorge Kurchan. Landscape analysis of constraint satisfaction problems. *Phys. Rev. E.*, 76:021122, 2007.
- Ning Xu, Daan Frenkel, and Andrea J. Liu. Direct Determination of the Size of Basins of Attraction of Jammed Solids. *Phys. Rev. Lett.*, 106:245502, 2011.
- 81. Ronny Möbius and Claus Heussinger. (Ir) reversibility in dense granular systems driven by oscillating forces. *Soft matter*, 10:4806–4812, 2014.
- 82. Pierre G. Rognon, Jean-Noël Roux, Mohamed NaaIM, and François Chevoir. Dense flows of cohesive granular materials. *J. Fluid Mech.*, 596: 21–47, 2008.
- 83. J. Sun and S. Sundaresan. A constitutive model with microstructure evolution for flow of rate-independent granular materials. *J. Fluid Mech.*, 682:590–616, 2011.
- 84. Yimin Jiang and Mario Liu. Incremental stressstrain relation from granular elasticity: Comparison to experiments. *Phys. Rev. E*, 77:021306, 2008.
- 85. Yimin Jiang and Mario Liu. Applying GSH to a wide range of experiments in granular media. *The European Physical Journal E*, 38:15, 2015.
- 86. L. Srinivasa Mohan, Kesava K. Rao, and Prabhu R. Nott. A frictional Cosserat model for the slow shearing of granular materials. *J. Fluid Mech.*, 457:377–409, 2002.
- 87. Fatih Göncü. Mechanics of Granular Materials: Constitutive Behavior and Pattern Transformation. TU Delft, Delft University of Technology, 2012. ISBN 9789461913418.
- 88. Jacek Tejchman. FE modeling of shear localization in granular bodies with micro-polar hypoplasticity. Springer Series in Geomechanics and Geoengineering. Springer Verlag: Berlin-Heidelberg, 2008.
- 89. Ken Kamrin and Georg Koval. Nonlocal Constitutive Relation for Steady Granular Flow. *Phys. Rev. Lett.*, 108:178301, 2012.
- 90. David L. Henann and Ken Kamrin. A predictive, size-dependent continuum model for dense granular flows. *Proceedings of the National Academy of Sciences*, 110:6730–6735, 2013.

- 91. S. Luding. Anisotropy in cohesive, frictional granular media. *Journal of Physics Condensed Matter*, 17:S2623–S2640, 2005.
- 92. A. Ezaoui and H. Di Benedetto. Experimental measurements of the global anisotropic elastic behaviour of dry Hostun sand during triaxial tests, and effect of sample preparation. *Géotechnique*, 59:621–635, 2009.
- 93. V. Magnanimo, L. La Ragione, J. T. Jenkins, P. Wang, and H. A. Makse. Characterizing the shear and bulk moduli of an idealized granular material. *Europhys. Lett.*, 81:34006, 2008.
- 94. L. La Ragione and V. Magnanimo. Contact anisotropy and coordination number for a granular assembly: A comparison of distinct-elementmethod simulations and theory. *Phys. Rev. E.*, 85, 2012.
- J. Christoffersen, M. M. Mehrabadi, and Nemat-Nasser. A micro-mechanical description of granular material behavior. *Journal of Applied Mechan*ics, 48:339–344, 1981.
- 96. N. Kumar, O. I. Imole, V. Magnanimo, and S. Luding. Evolution of the Effective Moduli for Anisotropic Granular Materials during Shear. In S. Luding and A. Yu, editors, *Powders & Grains* 2013, pages 1238–1241, Sydney, Australia, 2013. Balkema.
- 97. J. Zhang, T. Majmudar, A. Tordesillas, and R. Behringer. Statistical properties of a 2D granular material subjected to cyclic shear. *Granular Matter*, 12:159–172, 2010.
- 98. F. Göncü, O. Durán, and S. Luding. Constitutive relations for the isotropic deformation of frictionless packings of polydisperse spheres. *C. R. Mécanique*, 338:570–586, 2010.
- 99. Nishant Kumar, Vanessa Magnanimo, and Stefan Luding. Tuning the bulk properties of bidisperse granular mixtures by size ratio, 2015.
- 100. R. García-Rojo, F. Alonso-Marroquín, and H. J. Herrmann. Characterization of the material response in granular ratcheting. *Phys. Rev. E*, 72: 041302, 2005.
- 101. C. S. O'Hern, S. A. Langer, A. J. Liu, and S. R. Nagel. Random packings of frictionless particles. Phys. Rev. Lett., 88:075507, 2002.
- 102. Anthony D. Rosato, Oleksandr Dybenko, David J. Horntrop, Vishagan Ratnaswamy, and Lou Kondic. Microstructure evolution in density relaxation by tapping. *Phys. Rev. E*, 81:061301, 2010
- 103. Adam B. Hopkins, Frank H. Stillinger, and Salvatore Torquato. Disordered strictly jammed binary sphere packings attain an anomalously large range of densities. *Phys. Rev. E*, 88:022205, 2013.
- 104. Patrick Richard, Mario Nicodemi, Renaud Delannay, Philippe Ribiere, and Daniel Bideau. Slow relaxation and compaction of granular systems. *Na*-

- ture materials, 4:121–128, 2005.
- 105. James B. Knight, Christopher G. Fandrich, Chun N. Lau, Heinrich M. Jaeger, and Sidney R. Nagel. Density relaxation in a vibrated granular material. *Phys. Rev. E*, 51:3957, 1995.
- 106. Bruno Andreotti, Yoël Forterre, and Olivier Pouliquen. *Granular Media: Between Fluid and Solid.* Cambridge University Press, 2013.
- 107. Raúl C. Hidalgo, Christian U. Grosse, Ferenc Kun, Hans W. Reinhardt, and Hans J. Herrmann. Evolution of percolating force chains in compressed granular media. *Phys. Rev. Lett.*, 89:205501, 2002.
- 108. Kyle C. Smith, Timothy S. Fisher, and Meheboob Alam. Isostaticity of constraints in amorphous jammed systems of soft frictionless Platonic solids. *Phys. Rev. E*, 84:030301, 2011.
- 109. Steven Atkinson, Frank H. Stillinger, and Salvatore Torquato. Existence of isostatic, maximally random jammed monodisperse hard-disk packings. Proceedings of the National Academy of Sciences, 111:18436–18441, 2014.
- 110. F. Göncü, O. Durán, and S. Luding. Jamming in frictionless packings of spheres: determination of the critical volume fraction. In *AIP Conf. Procs.* "Powders and Grains 2009", volume 1145, pages 531–534, 2009.
- 111. S. Živković, Z. M. Jakšić, D. Arsenović, Lj Budinski-Petković, and S. B. Vrhovac. Structural characterization of two-dimensional granular systems during the compaction. *Granular Matter*, 13:493–502, 2011.
- 112. S. Luding, M. Nicolas, and O. Pouliquen. A minimal model for slow dynamics: Compaction of granular media under vibration or shear. In D. Kolymbas and W. Fellin, editors, Compaction of Soils, Granulates and Powders, pages 241–249, Rotterdam, 2000. A. A. Balkema.
- 113. Thierry Darnige, Ary Bruand, Eric Clement, and Others. Creep and fluidity of a real granular packing near jamming. *Phys. Rev. Lett.*, 107:138303, 2011.
- 114. Christopher Ness and Jin Sun. Two-scale evolution during shear reversal in dense suspensions. arXiv preprint arXiv:1509.01530, 2015.
- 115. Remco Hartkamp, B. D. Todd, and Stefan Luding. A constitutive framework for the non-Newtonian pressure tensor of a simple fluid under planar flows. *The Journal of chemical physics*, 138: 244508, 2013.
- 116. Vitaliy Ogarko and Stefan Luding. Prediction of polydisperse hard-sphere mixture behavior using tridisperse systems. *Soft Matter*, 9:9530–9534, 2013.
- 117. Jasna Brujić, Chaoming Song, Ping Wang, Christopher Briscoe, Guillaume Marty, and Hernán A. Makse. Measuring the Coordination Number and Entropy of a 3D Jammed Emulsion

- Packing by Confocal Microscopy. *Phys. Rev. Lett.*, 98:248001, 2007.
- 118. Peidong Yu, Stefan Frank-Richter, Alexander Börngen, and Matthias Sperl. Monitoring three-dimensional packings in microgravity. *Granular Matter*, 16:165–173, 2014.
- 119. Nicolas Brodu, Joshua A. Dijksman, and Robert P. Behringer. Spanning the scales of granular materials through microscopic force imaging. *Nature communications*, 6:6361, 2015.
- 120. Charles K. C. Lieou and J. S. Langer. Nonequilibrium thermodynamics in sheared hard-sphere materials. *Phys. Rev. E*, 85:061308, 2012.
- 121. Karin A. Dahmen, Yehuda Ben-Zion, and Jonathan T. Uhl. Micromechanical model for deformation in solids with universal predictions for stress-strain curves and slip avalanches. *Phys. Rev. Lett.*, 102:175501, 2009.
- 122. Karin A. Dahmen, Yehuda Ben-Zion, and Jonathan T. Uhl. A simple analytic theory for the statistics of avalanches in sheared granular materials. *Nature Physics*, 7:554–557, 2011.