Stop on Top:

SUSY Parameter Regions, Fine-Tuning Constraints

Durmuş Ali Demir a1 and Cem Salih Ün b2

^a Department of Physics, İzmir Institute of Technology, IZTECH, TR35430, İzmir, Turkey

Abstract

We analyze minimal supersymmetric models in order to determine in what parameter regions with what amount of fine-tuning they are capable of accommodating the LHC-allowed top-stop degeneracy window. The stops must be light enough to enable Higgs naturalness yet heavy enough to induce a 125 GeV Higgs boson mass. These two constraints imply a large mass splitting.

By an elaborate scan of the parameter space, we show that stop-on-top scenario requires at least $\Delta_{CMSSM} \simeq \mathcal{O}(10^4)$ fine-tuning in the CMSSM. By relaxing the CMSSM parameter space with nonuniversal Higgs masses, we find that $\Delta_{NUHM1} \simeq \mathcal{O}(10^4)$. The CMSSM with gravitino LSP works slightly better than the NUHM1 model. Compared to all these, the CMSSM with $\mu < 0$ and nonuniversal gauginos yield a much smaller fine-tuning $\Delta_{\mu,g} \simeq \mathcal{O}(100)$. Our results show that gaugino sector can pave the road towards a more natural stop-on-top scenario.

^b Department of Physics, Uluda University, TR16059, Bursa, Turkey

¹ Email: demir@physics.iztech.edu.tr

² Email: cemsalihun@uludag.edu.tr

1 Introduction

A new bosonic resonance of mass about 125 GeV has recently been discovered by ATLAS [1] and CMS [2] experiments at CERN. Even though the current analyses show that this new resonance exhibits properties very similar to the Standard Model (SM) Higgs boson, there is no doubt that the SM is not the final description of nature due to its drawbacks such as gauge hierarchy problem [3] and absolute stability of of the SM Higgs potential [4]. The 125 GeV Higgs boson can give hints of new physics beyond the SM, and here supersymmetry (SUSY) stands out as one of the forefront candidates. The minimal supersymmetric extension of the SM (MSSM) can resolve the gauge hierarchy problem by invoking superpartners of the SM fields. Also, the lightest CP-even Higgs boson, one of the five physical Higgs states of the MSSM, exhibits very similar properties as the SM's Higgs boson in the decoupling limit [5]. In addition, imposing R-parity conservation the MSSM gives a highly plausible candidate for the dark matter in the lightest supersymmetric particle (LSP).

Nevertheless, the LHC, as hadron smasher experiments, has brought very severe bounds on the color sector. Since there is no significant deviation in the Higgs production and decay properties with respect to the SM, and no significant signal of the supersymmetric particles, results from ATLAS and CMS have lifted the lower bounds on masses of gluinos and squarks in the first two generations up to $\sim 1.7 \text{ TeV}$ [6]. When squarks of the first two generations are heavy and decoupled, the bound on gluino mass is lowered depending on its decay channels. For instance, through gluino-mediated pair production of the third generation squarks, gluinos of mass up to $\sim 1-1.3$ TeV are excluded depending on the final states [6, 7]. Even though ATLAS and CMS results are presently not much severe for the third generation squarks, stop masses in the range of 100-750 GeV have been excluded for massless LSP [8] (bounds on the stop mass are relaxed for massive LSP). The stop decay channels $\tilde{t} \to t \tilde{\chi}_1^0$ and $\tilde{t} \to b \tilde{\chi}_1^{\pm}$ exclude stop masses up to 650 GeV [9]. Moreover, ATLAS collaboration has recently looked for NLSP stop via its decay mode to charm quark and LSP, and the results have excluded stop masses up to 230 GeV [10]. This channel also puts a lower bound on gluino mass as $m_{\tilde{g}} \gtrsim 1.1 \text{ TeV } [11].$

These exclusion model-specific limits express non-observation of light stops and gluinos at the LHC. The exclusion is not entire. The reason is that a small region with $m_{\tilde{t}_1} \lesssim 200$ GeV in $m_{\tilde{\chi}_1^0} - m_{\tilde{t}_1}$ plane has not been excluded yet. Indeed, discrimination of $t\bar{t}$ and $t\tilde{t}$ events with identical final states in this region is challenging [12] and $t\tilde{t}$ cross section stays in the error bar in calculation of top pair production [13] which is measured to be [14]

$$\sigma_{t\bar{t}}^{\sqrt{s}=8 \text{ TeV}} = 241 \pm 2 \text{ (stat.)} \pm 31 \text{ (syst.)} \pm 9 \text{ (lumi.)} \text{ pb}$$
 (1)

As is well-known for a long time, the Higgs boson mass is bounded from above by M_Z at tree-level in the MSSM, and hence, one definitely needs to utilize radiative

corrections in order to have 125 GeV Higgs boson mass. Since the Yukawa couplings for the first two families are negligible, the third family stands out as the dominant source inducing such sizeable quantum contributions to Higgs boson mass. The sbottom contribution is proportional to sbottom mixing parameter and $\mu \tan \beta$. However, strong bounds from vacuum stability on the $\mu \tan \beta$ term allows only a minor contribution from the sbottom sector [15]. Thus, the 125 GeV Higgs boson largely constrains the stop sector. In the case of $m_{\tilde{t}_L} \simeq m_{\tilde{t}_R}$, the left- and right-handed stop masses are excluded up to ~ 800 GeV. If one sets a hierarchy between the two stops $(m_{\tilde{t}_L} \ll m_{\tilde{t}_R})$ or vice versa), then it becomes possible to have a light stop, while the other must weigh above ~ 1 TeV for moderate $\tan \beta$ [16]. This hierarchy necessitates a large stop mixing. Since MSSM has many scalar fields, one may be concerned about color and/or charge breaking (CCB) minima that could occur in case of large mixings at which some scalar fields may develop non-zero vacuum expectation values (VEVs). Even though large m_0 can ensure absence of such minima [17], specifically the sfermions of the third family need a careful treatment, since their VEVs may cause tunneling into a deeper CCB minimum [18]. Among the MSSM scalars, stop has a special importance, since its non-zero VEV breaks $SU(3)_c$ and $U(1)_{em}$ both. We thus check the vacuum stability for the CMSSM benchmark points listed in the text. Apart from semi-analytic estimates, the public code Vevacious [19] returns stable vacua for certain parameter regions accommodating light stops. The stability of the CMSSM points encourages us to conclude stability of more relaxed, less constrained SUSY models.

Returning to the large mixing, a 125 GeV Higgs boson in the MSSM necessitates large splitting between the two stops, and this obviously contradicts with the naturalness domain $m_{\tilde{t}_1}$, $m_{\tilde{t}_2}$, $m_{\tilde{b}_1} \lesssim 500$ GeV [20] unless some extensions of MSSM are considered [21]. From the naturalness point of view, one thus concludes that light stop regions in the MSSM need significant fine-tuning to yield the electroweak scale ($M_{\rm EW} \sim 100$ GeV) correctly. In order to analyze the amount of fine-tuning in allowed parameter regions, one can specifically focus on the Z-boson mass ($M_{\rm Z} = 91.2$ GeV)

$$\frac{1}{2}M_{\rm Z}^2 = -\mu^2 + \frac{(m_{H_d}^2 + \Sigma_d^d) - (m_{H_u}^2 + \Sigma_u^u)\tan^2\beta}{\tan^2\beta - 1}$$
 (2)

which follows from the minimization of the MSSM Higgs potential [22] such that μ is the Higgsino Dirac mass, $\tan \beta = \langle H_u^0 \rangle / \langle H_d^0 \rangle$, Σ_u^u , Σ_d^d are radiative effects from the Higgs potential, and $m_{H_{u,d}}^2$ are the soft-masses of the Higgs doublets $H_{u,d}$ which give mass to u-type and d-type fermions.

For quantifying the amount of fine-tuning associated to $M_{\rm EW}$, we utilize the measure defined in the recent work [23]. Namely, we introduce the electroweak fine-tuning

$$\Delta_{EW} \equiv \text{Max}(C_i)/(M_Z^2/2) \tag{3}$$

where

$$C_{i} \equiv \begin{cases} C_{H_{d}} = \mid m_{H_{d}}^{2}/(\tan^{2}\beta - 1) \mid \\ C_{H_{u}} = \mid m_{H_{u}}^{2} \tan^{2}\beta/(\tan^{2}\beta - 1) \mid \\ C_{\mu} = \mid -\mu^{2} \mid \end{cases}$$
(4)

otential whose parameters are evaluated at the electroweak scale.

follow from Higgs potential whose parameters are evaluated at the electroweak scale. The fine-tuning criterion Δ_{EW} in (3) can be analyzed in comparison to the Barbieri-Giudice definition [24]:

$$\Delta_{BG} \equiv \text{Max}(B_i)/(M_Z^2/2) \tag{5}$$

in which the coefficients

$$B_{i} = \begin{cases} B_{H_{d}} = | m_{H_{d}}^{2}(\Lambda) / (\tan^{2} \beta - 1) |, \quad B_{\delta H_{d}} = | \delta m_{H_{d}}^{2} / (\tan^{2} \beta - 1) | \\ B_{H_{u}} = | m_{H_{u}}^{2}(\Lambda) / (\tan^{2} \beta - 1) |, \quad B_{\delta H_{u}} = | \delta m_{H_{u}}^{2} / (\tan^{2} \beta - 1) | \\ B_{\mu} = | -\mu^{2}(\Lambda) |, \quad B_{\delta \mu} = | -\delta \mu^{2} | \end{cases}$$

$$(6)$$

are evaluated at high-energy scale Λ . Obviously, the electroweak fine-tuning in Eq. (3) can also be continued to Λ scale via renormalization group running and inclusion of the threshold corrections [23].

Note that in the calculation of Δ_{BG} , $\delta m_{H_{u,d}}^2$ are considered separately in contrast to those in Eq. (3). In fact, Δ_{BG} is calculated in terms of high scale parameters such as $m_{H_{u,d}}^2(\Lambda)$ and $\mu(\Lambda)$ where Λ denotes the highest energy scale up to which the model under concern is a valid effetive field theory. In this approach, Δ_{BG} contains information on possible high scale origin of the fine-tuning. Gravity mediated supersymmetric theories such as mSUGRA are, in general, assumed to be valid up to the GUT scale, and hence Δ_{BG} is calculated with terms that are normalized at $\Lambda = M_{\text{GUT}}$. In such models, $B_{\delta H_u}$ becomes dominant because of large logarithms. Also $m_{H_u}^2$ needs a significant contribution, $\delta m_{H_u}^2$, since it is required to evolve to negatives values from its high scale values as required by radiative electroweak symmetry breaking (REWSB) [25].

The essential observation is that light stop can hide in the top signal in the region with $m_{\tilde{t}_1} \lesssim 200$ GeV. The reported top results can thus contain stop signal within the exclusion limits. In the present paper, our goal is to determine SUSY parameter regions accommodating light stops. In doing this, we consider constrained MSSM (CMSSM) and SUSY GUTs, and investigate their "light stop regions" by taking into account bounds from 125 GeV Higgs boson, B-physics, and cold dark matter. We also give the results for naturalness in terms of Δ_{EW} and Δ_{BG} in a general fashion. More detailed studies of naturalness can be found in [26].

Outline of the paper is as follows. In Sec. II we describe scanning procedure and various experimental bounds to be imposed. The Sec. III contains our results for CMSSM. The Sec. IV is devoted to nonuniversal Higgs mass (NUHM1) models. The Sec. V discusses the CMSSM with gravitino LSP. The Sec. VI deals with nonuniversal gaugino masses and negative μ . Finally, we conclude in Sec. V.

2 Scanning Procedure and Experimental Constraints

We employ the ISAJET 7.84 package [27] to perform random scans over the parameter space. In this package, the weak scale values of gauge and third generation Yukawa couplings are evolved to M_{GUT} via renormalization group equations (RGEs) in the \overline{DR} regularization scheme. We do not strictly enforce the gauge unification condition $g_1 = g_2 = g_3$ at M_{GUT} , since a few percent deviation from unification can be assigned to unknown GUT-scale threshold corrections [29]. With the boundary conditions given at M_{GUT} , all the soft supersymmetry breaking (SSB) parameters, along with the gauge and Yukawa couplings, are evolved back to the weak scale M_{Z} .

In RG-evolution of Yukawa couplings the SUSY threshold corrections [30] are taken into account at the common scale $M_{\rm SUSY} = \sqrt{m_{\tilde{t}_L} m_{\tilde{t}_R}}$. The entire parameter set is iteratively run between $M_{\rm Z}$ and $M_{\rm GUT}$ using the full 2-loop RGEs until a stable solution is obtained. To better account for leading-log corrections, 1-loop step beta functions are adopted for gauge and Yukawa couplings, and the SSB parameters m_i are extracted from RGEs at appropriate scales $m_i = m_i(m_i)$. The RGE-improved 1-loop effective potential is minimized at an optimized scale $M_{\rm SUSY}$, which effectively accounts for the leading 2-loop corrections. Full 1-loop radiative corrections are incorporated for all sparticle masses.

We perform Markov-chain Monte Carlo (MCMC) scans over the parameter spaces of the models we analyze. We also set $\mu > 0$ and $m_t = 173.3$ GeV [31, 32]. Note that our results are not too sensitive to variation in the value of m_t within $1\sigma - 2\sigma$ [33].

We employ the Metropolis-Hasting algorithm as described in [34], and require all points to satisfy radiative electroweak symmetry breaking (REWSB). The REWSB requirement is a crucial theoretical constraint on the parameter space [35]. After collecting data, we subsequently impose the mass bounds [36] and B-physics constraints, stop-top degeneracy band ($\Delta m_{\tilde{t}t} \leq 30 \text{ GeV}$), and the WMAP bound on the relic density of neutralino LSP. The B-physics observables and relic density of neutralino LSP are calculated by use of IsaTools [37, 38]. The experimental constraints imposed in our data can be summarized as follows:

$$m_{h} = (123 - 127) \text{ GeV} \qquad [1, 2]$$

$$m_{\tilde{g}} \ge 1 \text{TeV} \qquad [6]$$

$$0.8 \times 10^{-9} \le \text{BR}(B_{s} \to \mu^{+}\mu^{-}) \le 6.2 \times 10^{-9} (2\sigma) \qquad [39]$$

$$2.99 \times 10^{-4} \le \text{BR}(b \to s\gamma) \le 3.87 \times 10^{-4} (2\sigma) \qquad [40]$$

$$0.15 \le \frac{\text{BR}(B_{u} \to \tau \nu_{\tau})_{\text{MSSM}}}{\text{BR}(B_{u} \to \tau \nu_{\tau})_{\text{SM}}} \le 2.41 (3\sigma) \qquad [41]$$

$$0.0913 < \Omega_{\text{CDM}} h^{2}(\text{WMAP9}) < 0.1363 (5\sigma) \qquad [42]$$

We display the mass bounds on the Higgs boson and gluino, because they have changed since the LEP era. We take the lower bound on gluino mass as $m_{\tilde{g}} \geq 1$ TeV all over the parameter space since the exclusion curve excludes the gluino of mass less than 1 TeV for the LSP of mass less than 300 GeV. Besides these constraints, we require our solution to do no worse than the SM in prediction of the muon anomalous magnetic moment (muon g-2).

3 CMSSM

In this section, we study the CMSSM parameter space to determine under what conditions it can accommodate stop-top degeneracy. In doing this we scan their parameter spaces to determine viable regions and also compute naturalness of those regions.

In this section, we scan CMSSM parameter space within the following ranges:

$$0 \le m_0 \le 20 \text{ TeV}$$

 $0 \le M_{1/2} \le 5 \text{ TeV}$
 $-3 \le A_0/m_0 \le 3$
 $2 \le \tan \beta \le 60$ (8)

where m_0 is the universal SSB mass term for all scalars including H_u and H_d of the MSSM, and $M_{1/2}$ is the universal SSB gaugino mass term. The A_0 is SSB trilinear scalar interaction term, and $\tan \beta$ is the ratio of vacuum expectation values of the MSSM Higgs fields.

Figure 1 displays the plots in $M_{1/2} - m_0$, $M_{1/2} - \tan \beta$, $M_{1/2} - A_0/m_0$, $m_{\tilde{t}_1} - m_{\tilde{t}_2}$, $m_{\tilde{t}_1} - M_{\rm SUSY}$, $m_{\tilde{t}_1} - m_h$ planes. All points are consistent with REWSB and neutralino LSP. Green points satisfy mass bounds and B-physics mentioned in Section 2. Red points form a subset of green and they satisfy $\Delta m_{\tilde{t}t} \leq 50$ GeV where $\Delta m_{\tilde{t}t} \equiv m_{\tilde{t}_1} - m_t$. Orange points are a subset of red points satisfying the WMAP bound on relic abundance of neutralino within 5σ . The dashed line corresponds to top quark mass

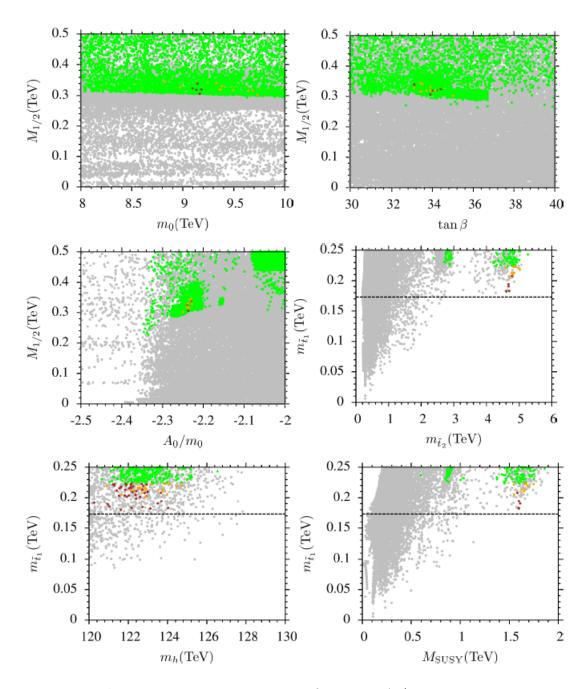


Figure 1: Plots in $M_{1/2}-m_0$, $M_{1/2}-\tan\beta$, $M_{1/2}-A_0/m_0$, $m_{\tilde{t}_1}-m_{\tilde{t}_2}$, $m_{\tilde{t}_1}-M_{\rm SUSY}$, $m_{\tilde{t}_1}-m_h$ planes for CMSSM with neutralino LSP. All points are consistent with REWSB and neutralino LSP. Green points satisfy mass bounds and B-physics bounds mentioned in Section 2. The red points within the green are the ones that satisfy $\Delta m_{\tilde{t}t} \leq 50$ GeV where $\Delta m_{\tilde{t}t} \equiv m_{\tilde{t}_1}-m_t$. The orange points are a subset of red points and satisfy the WMAP bound on relic abundance of neutralino within 5σ . The dashed line corresponds to top quark mass $m_t=173.3$ GeV.

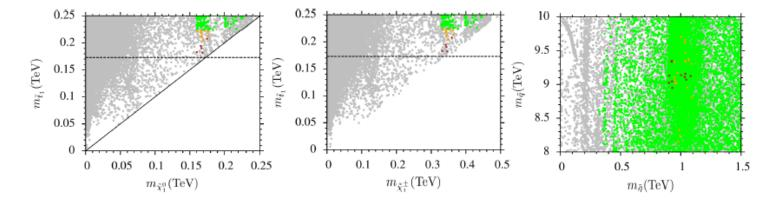


Figure 2: The sparticle spectrum in $m_{\tilde{t}_1} - m_{\tilde{\chi}_1^0}$, $m_{\tilde{t}_1} - m_{\tilde{\chi}_1^{\pm}}$, and $m_{\tilde{q}} - m_{\tilde{g}}$ planes for CMSSM with neutralino LSP. The color coding is the same as in Figure 1 except the lower mass bound on gluino is not applied in the $m_{\tilde{q}} - m_{\tilde{g}}$ panel.

 $m_t = 173.3 \text{ GeV}$. Results displayed in $M_{1/2} - m_0$, $M_{1/2} - \tan \beta$, $M_{1/2} - A_0/m_0$ panels show that the degeneracy between top quark and its supersymmetric partner can be realized in a very small region with $m_0 \sim 9$ TeV, $M_{1/2} \sim 300 - 350$ GeV, $\tan \beta \sim 34$, and $A_0/m_0 \sim -2.2$. The large mixing seen in $M_{1/2} - A_0/m_0$ plane leads to a huge mass difference between the two stop mass eigenstates, \tilde{t}_1 and \tilde{t}_2 . It is seen from $m_{\tilde{t}_1} - m_{\tilde{t}_2}$ plane that the heavier stop eigenstate has a mass about 4-5 TeV, while the lighter one stays close to the top quark. This large mixing is also required to satisfy the constraint of 125 GeV Higgs boson. The $m_{\tilde{t}_1} - m_h$ shows that it is possible to find solutions with the Higgs boson of mass about 124 GeV. Note that the Higgs mass is calculated in ISAJET with an approximate error of about 3 GeV arising from theoretical uncertainties in calculation of the minimum of the scalar potential, and experimental uncertainties in the values of m_t and α_s . From the $m_{\tilde{t}_1} - M_{\text{SUSY}}$ plot, the SUSY decoupling scale reads $M_{\rm SUSY} \simeq 1.5$ TeV, and it provides the desired solution for gauge hierarchy problem within the TeV-scale SUSY. It is true that the orange points form a tiny subset; however, once model parameters are fixed by them the resulting model gives a viable SUSY description because stop is sitting on top quark.

Spectrum for other SUSY particles is represented in $m_{\tilde{t}_1} - m_{\tilde{\chi}_1^0}$, $m_{\tilde{t}_1} - m_{\tilde{\chi}_1^\pm}$, and $m_{\tilde{q}} - m_{\tilde{g}}$ planes of Figure 2. The color coding is the same as Figure 1 except the lower mass bound on gluino is not applied in the $m_{\tilde{q}} - m_{\tilde{g}}$ panel. In the light stop region it is also found that the lightest stop is almost degenerate with LSP neutralino of mass about 160 GeV, as seen from the $m_{\tilde{t}_1} - m_{\tilde{\chi}_1^0}$ panel. The solutions with $m_{\tilde{\chi}_1^0} \lesssim 150$ GeV are not consistent with the experimental constraints mentioned in Section 2. Similarly the lightest chargino is of mass about 300 GeV in the same region. The $m_{\tilde{q}} - m_{\tilde{g}}$ plane reveals important results for the color sector obtained in the light stop

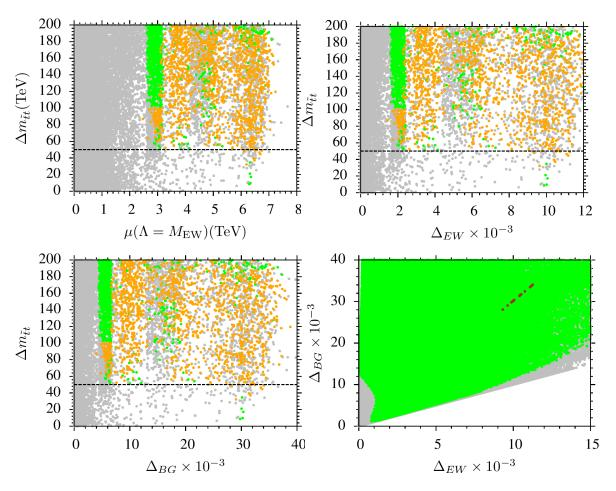


Figure 3: Fine-tuning plots in $\Delta m_{\tilde{t}t} - \mu$, $\Delta m_{\tilde{t}t} - \Delta_{EW}$, $\Delta m_{\tilde{t}t} - \Delta_{BG}$, and $\Delta_{BG} - \Delta_{EW}$ planes for CMSSM with neutralino LSP. The color coding is the same as Figure 1 except that $\Delta m_{\tilde{t}t} \leq 50$ is not applied in the $\Delta m_{\tilde{t}t} - \mu$, $\Delta m_{\tilde{t}t} - \Delta_{EW}$, $\Delta m_{\tilde{t}t} - \Delta_{BG}$ panels, a guide line is rather used to indicate $\Delta m_{\tilde{t}t} = 50$.

region. The squarks of the first generations are found to be of mass about 9 TeV that is beyond the exclusion limit. On the other hand, the gluino weighs slightly above 1 TeV.

Figure 3 shows the results for the fine-tuning calculated for the light stop region in $\Delta m_{\tilde{t}t} - \mu$, $\Delta m_{\tilde{t}t} - \Delta_{EW}$, $\Delta m_{\tilde{t}t} - \Delta_{BG}$, and $\Delta_{BG} - \Delta_{EW}$ planes. The color coding is the same as Figure 1 except that $\Delta m_{\tilde{t}t} \leq 50$ is not applied in the $\Delta m_{\tilde{t}t} - \mu$, $\Delta m_{\tilde{t}t} - \Delta_{EW}$, $\Delta m_{\tilde{t}t} - \Delta_{BG}$ panels, a guide line is rather used to indicate $\Delta m_{\tilde{t}t} = 50$. The fact that this region needs a large mixing between the stops results in a large SSB trilinear A_t -term, and it leads to a significant fine-tuning as seen from the plots of Figure 3. The $\Delta m_{\tilde{t}t} - \mu$ plane shows that $\mu(\Lambda = \text{weak}) \simeq 3$ TeV for $\Delta m_{\tilde{t}t} \simeq 50$,

and it raises up to 6 TeV, if one seeks for $m_{\tilde{t}t} \leq 50$. Similarly $\Delta_{EW} \simeq 2000 \ (0.05\%)$ and $\Delta_{BG} \simeq 6000 \ (0.017\%)$ for $\Delta m_{\tilde{t}t} \simeq 50$, while $\Delta_{EW} \simeq 9000 \ (0.012\%)$ and $\Delta_{BG} \simeq 30000 \ (0.003\%)$ for $\Delta m_{\tilde{t}t} \leq 50$. The $\Delta_{BG} - \Delta_{EW}$ plane summarizes the results obtained for the fine-tuning.

Another important constraint comes from the WMAP9 searches for the dark matter. Mass difference up to 20% between NLSP stop and LSP neutralino is exluded in order to satisfy the WMAP bound on relic abundance of LSP neutralino for $m_{\tilde{\chi}_1^0} \lesssim 200~{\rm GeV}$ [43]. In our results for CMSSM, there is no solution that satisfy both the WMAP bound and $\Delta m_{\tilde{t}t} \leq 30~{\rm GeV}$. We also illustrate our results for CMSSM in Table 1. Masses are given in GeV unit. All points are chosen as to be consistent with mass and B-physics constraints. Point 1 displays a solution with the best degeneracy between stop and top quarks. As stated above, relic abundance of LSP neutralino is too low for Point 1 to satisfy the WMAP bound. Point 2 depicts a solution consistent with WMAP bound on relic abundance of LSP neutralino within 5σ . The mass difference between stop and neutralino is about 32 GeV for Point 2. Point 3 yields 126 GeV Higgs boson solution with the least mass separation between stop and top quarks. We checked by using the public code Vevacious [19] that Point 1, Point 2 and Point 3 yield stable vacua.

4 NUHM1

Having found that the CMSSM is severely fine-tuned in producing stop-top degeneracy region, we now start looking for extensios of the CMSSM where fine-tuning is lower. We start our search with the CMSSM with nonunivseral Higgs masses at the unication scale. In other words, we relax the CMSSM setup by separating the SSB mass term for the MSSM Higgs fields from the one for the remaining matter scalars. The results displayed here are obtained from scanning over the following parameter space:

$$0 \le m_{16} \le 20 \text{ TeV}$$

 $0 \le m_{10} \le 20 \text{ TeV}$
 $0 \le M_{1/2} \le 5 \text{ TeV}$
 $-3 \le A_0/m_0 \le 3$
 $2 \le \tan \beta \le 60$ (9)

where $m_{16} \equiv m_0$ and m_{10} are the SSB mass terms for the matter scalars and the Higgs fields, respectively. All other parameters are the same as in the previous subsection.

Figure 4 displays the scan results in $M_{1/2}-m_{16}$, $M_{1/2}-\tan\beta$, $M_{1/2}-A_0/m_{16}$, $m_{16}-m_{10}$, $m_{\tilde{t}_1}-m_{\tilde{t}_2}$, $m_{\tilde{t}_1}-M_{\rm SUSY}$ and $m_{\tilde{t}_1}-m_h$ planes. The color coding is the same as Figure 1 except that now the red region corresponds to $\Delta m_{\tilde{t}t} \leq 30~{\rm GeV}$

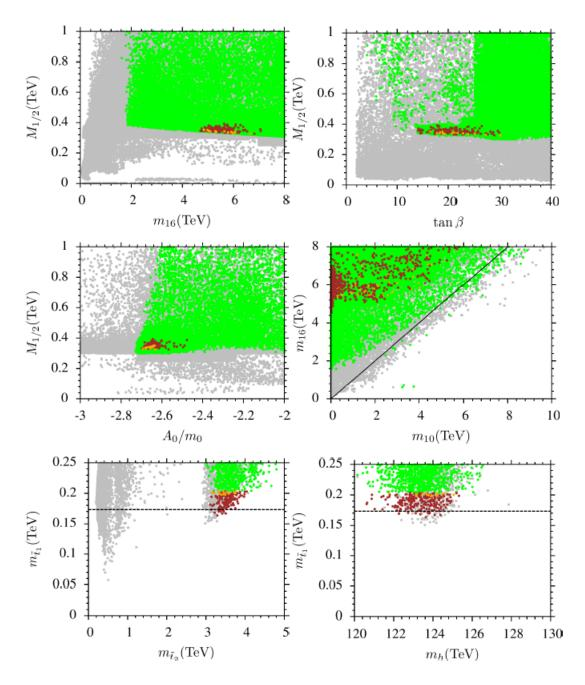


Figure 4: Plots in $M_{1/2}-m_{16}$, $M_{1/2}-\tan\beta$, $M_{1/2}-A_0/m_{16}$, $m_{16}-m_{10}$, $m_{\tilde{t}_1}-m_{\tilde{t}_2}$, $m_{\tilde{t}_1}-M_{\rm SUSY}$, $m_{\tilde{t}_1}-m_h$ planes for NUHM1 with neutralino LSP. The color coding is the same as Figure 1 except that $\Delta m_{\tilde{t}t} \leq 30$ GeV is applied in the red region. The solid line in $m_{16}-m_{10}$ plane corresponds to the CMSSM solution for which $m_{16}=m_{10}=m_0$.

	Point 1	Point 2	Point 3
m_0	9165	8975	9460
$M_{1/2}$	305.9	328.9	308.7
$\tan \beta$	33.9	33.1	31.0
A_0/m_0	-2.24	-2.23	-2.21
m_t	173.3	173.3	173.3
μ	6134	6008	6312
Δa_{μ}	0.50×10^{-11}	0.39×10^{-10}	0.42×10^{-11}
m_h	124.1	124	126.1
m_H	6922	7049	8041
m_A	6878	7004	7989
m_{H^\pm}	6923	7050	8042
$m_{ ilde{\chi}^0_{1,2}}$	160.3, 328.2	169.6, 345.9	161.1, 329.2
$m_{ ilde{\chi}^0_{3,4}}$	6156, 6156	6032, 6032	6343, 6344
$m_{ ilde{\chi}_{1,2}^\pm}$	331.2 , 6171	349.1 , 6047	332.3 , 6361
$m_{ ilde{g}}$	1002	1054	1010
$m_{ ilde{u}_{L,R}}$	9139, 9172	8953, 8980	9430, 9460
$m_{ ilde{t}_{1,2}}$	182.9, 4696	205.4 , 4705	213.4 , 5192
$m_{ ilde{d}_{L,R}}$	9139, 9172	8953, 8985	9431, 9465
$m_{ ilde{b}_{1,2}}$	4803, 6648	4813, 6660	5311, 7355
$m_{ ilde{ u}_{e,\mu}}$	9167	8977	9462
$m_{ ilde{ u}_{ au}}$	8045	7925	8482
$m_{ ilde{e}_{L,R}}$	9156, 9159	8967, 8969	9450, 9454
$m_{ ilde{ au}_{1,2}}$	6855, 8076	6819, 7955	7483, 8514
$\sigma_{SI}(\mathrm{pb})$	0.11×10^{-11}	0.11×10^{-11}	0.76×10^{-12}
$\sigma_{SD}(\mathrm{pb})$	0.37×10^{-10}	0.40×10^{-10}	0.32×10^{-10}
Ωh^2	0.03	0.104	0.18
Δ_{EW}	10014	9633	10691
Δ_{BG}	30244	29034	32248

Table 1: Benchmark points with $m_{\tilde{t}_1} \simeq m_t$ for CMSSM with neutralino LSP. Masses are given in GeV unit. All points are chosen as to be consistent with mass and B-physics constraints. Point 1 displays a solution with the best degeneracy between stop and top quarks. Point 2 depicts a solution consistent with WMAP bound on relic abundance of LSP neutralino within 5σ . Point 3 yields 126 GeV Higgs boson solution with the least mass separation between stop and top quark. These points do not generate or tunnel to a deeper CCB minima.

(which is not reachable in the CMSSM domain). The solid line in $m_{16} - m_{10}$ plane

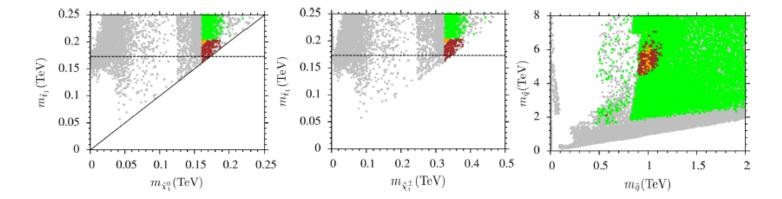


Figure 5: SUSY spectrum in $m_{\tilde{t}_1} - m_{\tilde{\chi}_1^0}$, $m_{\tilde{t}_1} - m_{\tilde{\chi}_1^{\pm}}$, and $m_{\tilde{q}} - m_{\tilde{g}}$ planes for NUHM1 with neutralino LSP. The color coding is the same as Figure 4 except the lower mass bound on gluino is not applied in the $m_{\tilde{q}} - m_{\tilde{g}}$ panel.

corresponds to the region where $m_{16} = m_{10}$ (the CMSSM solution). While we have a very narrow range for the SSB gaugino mass term ($M_{1/2} \sim 400$ GeV), compared to the CMSSM regions, the ranges for the other fundamental parameters become slightly wider because now $m_{16} \sim 4.5-7.5$ TeV, $m_{10} \lesssim 5$ TeV, $\tan \beta \sim 14-30$, and $A_0/m_{16} \sim -2.7-2.4$. Note that the SSB masses for the matter scalars is shifted back to 6 TeV, while it is strictly ~ 9 TeV in CMSSM. As we can see from the $m_{16}-m_{10}$ panel, light Higgs masses at the GUT scale favors light stops at the low scale. On the other hand a large mixing between left and right handed stops can occur because of large A_t values, and the heavier stop is found to be of mass about 3-4 TeV. Also, the $m_{\tilde{t}_1}-m_h$ panel shows that it is possible to find the SM-like Higgs boson of mass up to ~ 126 GeV.

We depict the results for the SUSY spectrum in $m_{\tilde{t}_1} - m_{\tilde{\chi}_1^0}$, $m_{\tilde{t}_1} - m_{\tilde{\chi}_1^{\pm}}$, and $m_{\tilde{q}} - m_{\tilde{g}}$ planes of Figure 5. The color coding is the same as in Figure 4 except that the lower mass bound on gluino is not applied in the $m_{\tilde{q}} - m_{\tilde{g}}$ panel. Despite similar results to those obtained for CMSSM, in the NUHM1 framework it is possible to have solution with $m_{\tilde{t}_1} \lesssim m_t$. We have an extreme degeneracy between stop and neutralino, and hence neutralino relic abundance is too low as stated in the previous section. The $m_{\tilde{t}_1} - m_{\tilde{\chi}_1^{\pm}}$ panel indicates the chargino mass range $\sim 300 - 400$ GeV. Squarks of the first generations have mass $\gtrsim 4$ TeV, while the gluinos are found to be of mass 1 - 1.2 TeV, as seen in the $m_{\tilde{q}} - m_{\tilde{q}}$ plane.

We represent the results for the fine-tuning in $\Delta m_{\tilde{t}t} - \mu$, $\Delta m_{\tilde{t}t} - \Delta_{EW}$, $\Delta m_{\tilde{t}t} - \Delta_{BG}$, and $\Delta_{BG} - \Delta_{EW}$ planes of Figure 6. The color coding is the same as Figure 3. The results are similar to those obtained for CMSSM. $\mu(\Lambda = \text{weak}) \sim 6 - 8 \text{ TeV}$ and $\Delta_{EW} \sim 8000 - 12000 \ (0.012\% - 0.008\%)$ for $\Delta m_{\tilde{t}t} \leq 30$, while we observe an improvement in Δ_{BG} as $\sim 8000 - 16000 \ (0.012\% - 0.06\%)$ in compare to CMSSM

with neutralino LSP.

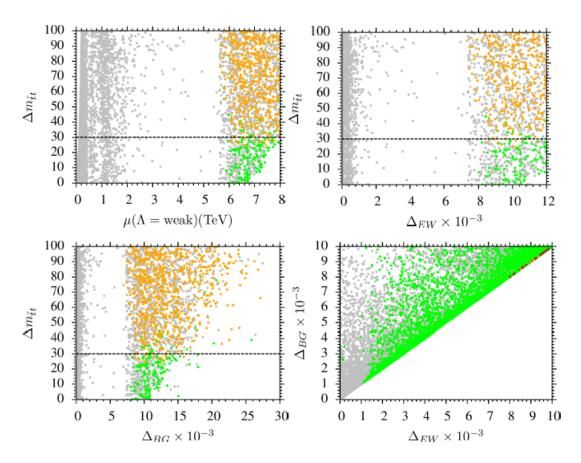


Figure 6: Fine-tuning plots in $\Delta m_{\tilde{t}t} - \mu$, $\Delta m_{\tilde{t}t} - \Delta_{EW}$, $\Delta m_{\tilde{t}t} - \Delta_{BG}$, and $\Delta_{BG} - \Delta_{EW}$ planes for NUHM1 with neutralino LSP. The color coding is the same as Figure 3.

Finally, we represent some bencmark points that exemplify our results obtained for NUHM1 in Table 2. Masses are given in GeV unit, and all points are chosen as to be consistent with mass and B-physics constraints. Point 1 depicts a solution with exact degeneracy between stop and top quarks. Point 2 and Point 3 display the heaviest gluino and the heaviest Higgs boson solutions respectively. Point 4 represents a solution that is consistent with WMAP bound on relic abundance of neutralino LSP. The main lesson from this section is that nonuniversality in Higgs mass parameters typically reduce fine-tuning from 10⁴ to 10³ level. This is good but certainly insufficient for having a sensible parameter domain for stop-top degeneracy.

	Point 1	Point 2	Point 3	Point 4
m_0	5051	5641	6267	5796
m_{10}	45.3	21.9	190	76.6
$M_{1/2}$	359.4	393.1	341.7	335
$\tan \beta$	18.0	17.9	20.6	19.4
A_0/m_0	-2.64	-2.64	-2.67	-2.66
m_t	173.3	173.3	173.3	173.3
μ	6168	6887	7612	7050
Δa_{μ}	0.77×10^{-11}	0.60×10^{-11}	0.49×10^{-11}	0.56×10^{-11}
m_h	123.4	123.8	125.3	125.1
m_H	5591	6258	6647	6266
m_A	5556	6218	6604	6225
m_{H^\pm}	5593	6260	6648	6267
$m_{ ilde{\chi}^0_{1,2}}$	170.4, 340.6	187.4, 374.1	166.9 , 335.8	162.1 , 325.9
$m_{ ilde{\chi}^0_{3,4}}$	6159, 6159	6877, 6878	7600, 7600	7040, 7040
$m_{ ilde{\chi}_{1,2}^\pm}$	343 , 6165	376.7 , 6884	338.1 , 7606	328.1 , 7046
$m_{ ilde{g}}$	1047	1189	1054	1020
$m_{ ilde{u}_{L,R}}$	5071, 5083	5662, 5676	6269, 6286	5801, 5816
$m_{ ilde{t}_{1,2}}$	173.3 , 3313	189.6, 3702	198.5, 3985	200.2 , 3735
$m_{ ilde{d}_{L,R}}$	5072, 5083	5663, 5676	6270, 6286	5802, 5817
$m_{ ilde{b}_{1,2}}$	3346, 4694	3743, 5250	4026, 5659	3773, 5300
$m_{ ilde{ u}_{e,\mu}}$	5059	5650	6275	5804
$m_{ ilde{ u}_{ au}}$	4842	5412	5929	5517
$m_{ ilde{e}_{L,R}}$	5053, 5048	5643, 5637	6267, 6262	5796, 5792
$m_{ ilde{ au}_{1,2}}$	4621, 4847	5170, 5417	5581, 5937	5229, 5524
$\sigma_{SI}(\mathrm{pb})$	0.32×10^{-11}	0.20×10^{-11}	0.14×10^{-11}	0.11×10^{-11}
$\sigma_{SD}(\mathrm{pb})$	0.61×10^{-11}	0.41×10^{-11}	0.27×10^{-11}	0.37×10^{-11}
Ωh^2	0.14×10^{-3}	0.18×10^{-3}	0.07	0.11
Δ_{EW}	9206	11478	14044	12037
Δ_{BG}	9207	11478	14052	12039

Table 2: Benchmark points with $m_{\tilde{t}_1} \simeq m_t$ in NUHM1 with neutralino LSP. Masses are given in GeV unit, and all points are chosen as to be consistent with mass and B-physics constraints. Point 1 depicts a solution with exact degeneracy between stop and top quarks. Point 2 and Point 3 display the heaviest gluino and the heaviest Higgs boson solutions respectively. Point 4 represents a solution that is consistent with WMAP bound on relic abundance of neutralino LSP.

5 Gravitino LSP

In Sec. 3 and 4, we have considered and revealed our results for solutions with $|m_{\tilde{t}} - m_t| \leq 30 \text{ GeV}$ in CMSSM and NUHM1. In scanning the parameter spaces of these models, we have accepted only the solutions that are compatible with neutralino LSP, and found that the mass difference between NLSP stop and LSP neutralino up to 20% is excluded by the WMAP bound. However; there are some other possible dark matter candidates in the MSSM such as sneutrino and gravitino. In the case of left-handed sneutrino LSP, the sneutrinos lighter than 25 GeV have been excluded by LEP searches for Z-decays, while those heavier than 25 GeV would have already been observed in direct detection experiments [44]. Then, one may consider the gravitino LSP case as an alternative to neutralino LSP cases. Although its interactions are too weak to be detected at the LHC, the gravitino LSP is strongly constrained by Big Bang nucleosynthesis (BBN) [45], observed abundances of primordial light elements such as D, He, and Li [46], and by the LHC and WMAP constraints. Especially, BBN stringently constrains the gravitino LSP. Also, since gravitino relic abundance receives contributions from decays of next to lightest supersymmetric particle (NLSP), the properties of NLSP become important and constrained by the cosmological observations. Each kind of NLSP has its own phenomenology, and many possibilities have been studied such as neutralino, stau, sneutrino, and stop [47, 48].

The gravitino mass is proportional to the SUSY breaking scale

$$m_{3/2} \sim \frac{\langle F \rangle}{\sqrt{3}M_{\rm Pl}}$$
 (10)

where $m_{3/2}$ is the gravitino mass, F is the SUSY breaking scale squared in the hidden sector, and $M_{\rm P}$ is the Planck scale. Here $\langle F \rangle$ depends on types of the messengers that mediate SUSY breaking from the hidden sector to the visible one. In gauge mediated SUSY breaking scenario $\langle F \rangle \sim 10^8 - 10^{19}$, hence the gravitino mass is in the range of 0.1 eV – 10 GeV [49], while in gravity mediated supersymmetry breaking $\langle F \rangle \sim 10^{21} - 10^{22}$ GeV², and hence $m_{3/2} \sim 100 - 1000$ GeV [50]. Note that it is also possible to vary $m_{3/2}$ as a free parameter of a model by keeping gravitino as the LSP [48].

In the supersymmetric models considered in this paper SUSY is broken via gravity mediation and gravitino is necessarily in the spectrum. In this section, we consider CMSSM in the framework of gravity mediated SUSY breaking with gravitino LSP whose mass is assumed to be ≤ 100 GeV. The presence of gravitino does not affect significantly the remaining sparticle spectrum. The fact that gravitino itself is the LSP relaxes strong restrictions on CMSSM parameter space. As we adopted in the previous sections, we search for the regions with $m_{\tilde{t}} \simeq m_t$. It also leads to NLSP stop with gravitino LSP, and hence it is constrained by the cosmological constraints as well as the gravitino. Indeed, BBN constrains the life time and decays of NLSP [45],

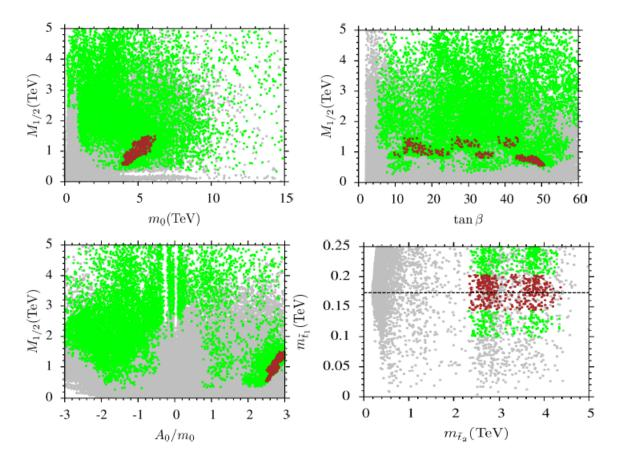


Figure 7: Plots in $M_{1/2} - m_0$, $M_{1/2} - \tan \beta$, $M_{1/2} - A_0/m_0$, $m_{\tilde{t}_1} - m_{\tilde{t}_2}$ planes for CMSSM with gravitino LSP. All points are consistent with REWSB. Green points satisfy mass bounds and B-physics mentioned in Section 2. red points form a subset of the green and satisfy $\Delta m_{\tilde{t}t} \leq 30$ GeV where $\Delta m_{\tilde{t}t} \equiv m_{\tilde{t}_1} - m_t$. The dashed line corresponds to the top quark mass $m_t = 173.3$ GeV.

and the bound on stop is much stronger than other possibilities. Even for $m_{3/2} \sim 10$ GeV the lightest stop should be ~ 1 TeV, and it is consistent with the results of [48] that did not find any solution for NLSP stop in CMSSM. In order to avoid the stringent bounds, we can assume the presence of a slight R-parity violation (RPV) that is consistent with the stops lighter than 200 GeV when $\epsilon \gtrsim 10^{-7}$ [51], where ϵ measures the RPV. In this case, gravitino decays are suppressed by the small R-parity breaking parameter as well as the Planck mass, and hence it forms a viable dark matter even in the case of RPV.

With these assumptions, our results in Figure 7 show that solutions with $m_{\tilde{t}} \sim m_t$ can be realized already in the CMSSM. All points are consistent with REWSB. Green points satisfy mass bounds and B-physics mentioned in Section 2. Red points from

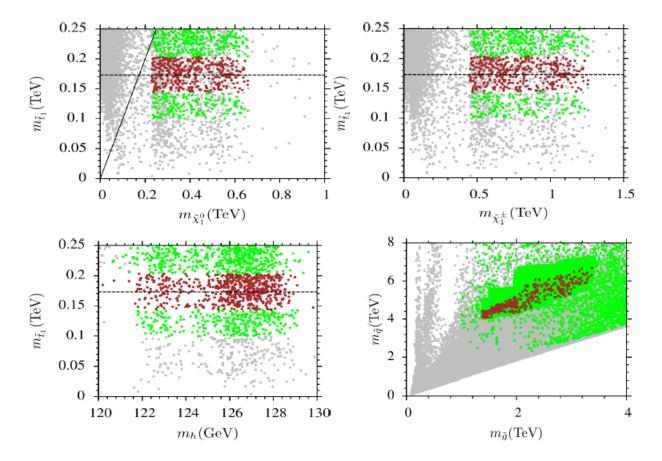


Figure 8: Plots in $m_{\tilde{t}_1} - m_{\tilde{\chi}_1^0}$, $m_{\tilde{t}_1} - m_{\tilde{\chi}_1^{\pm}}$, $m_{\tilde{t}_1} - m_h$, and $m_{\tilde{q}} - m_{\tilde{g}}$ planes for CMSSM with gravitino LSP. The color coding is the same as Figure 7. The solid line in $m_{\tilde{t}_1} - m_{\tilde{\chi}_1^0}$ indicates the region where $m_{\tilde{t}_1} = m_{\tilde{\chi}_1^0}$.

a subset of green and they satisfy $\Delta m_{\tilde{t}t} \leq 30$ GeV where $\Delta m_{\tilde{t}t} \equiv m_{\tilde{t}_1} - m_t$. The dashed line corresponds to $m_{\tilde{t}_1} = m_t = 173.3$ GeV. The plots show that the region which yield degenerate top and stop is much wider than that found in the CMSSM with neutralino LSP. As shown in the $M_{1/2}-m_0$ plane, degeneracy can be realized for $4 \lesssim m_0 \lesssim 6$ TeV, while $M_{1/2}$ is lifted up to 800 GeV or so. Also, $\tan \beta$ is found to lie in a wide range from 10 to 50, as shown in the $M_{1/2}-\tan \beta$ plane. The $M_{1/2}-A_0/m_0$ plane indicates that one needs a large mixing between left and right-handed stops as in CMSSM with neutralino LSP, but in gravitino LSP case the mixing has opposite sign. With this mixing, the heavier stop is found weigh $\gtrsim 3$ TeV, as expected.

The spectra obtained from our data are represented in $m_{\tilde{t}_1} - m_{\tilde{\chi}_1^0}$, $m_{\tilde{t}_1} - m_{\tilde{\chi}_1^{\pm}}$, $m_{\tilde{t}_1} - m_{\tilde{\chi}_1^{\pm}}$, and $m_{\tilde{q}} - m_{\tilde{g}}$ planes of Figure 8. The color coding is the same as in Figure 7. The solid line in $m_{\tilde{t}_1} - m_{\tilde{\chi}_1^0}$ indicates the region where $m_{\tilde{t}_1} = m_{\tilde{\chi}_1^0}$. Neutralino is found

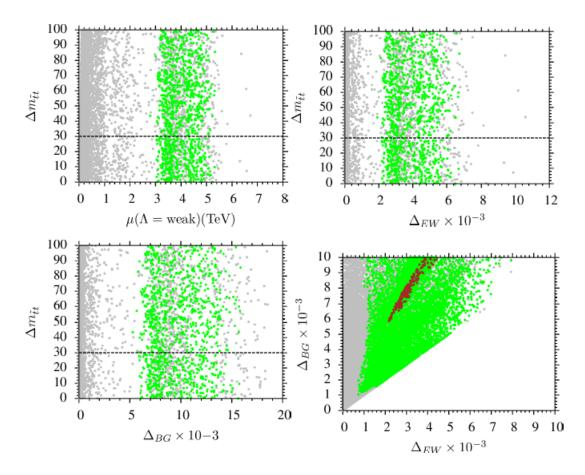


Figure 9: Fine-tuning plots in $\Delta m_{\tilde{t}t} - \mu$, $\Delta m_{\tilde{t}t} - \Delta_{EW}$, $\Delta m_{\tilde{t}t} - \Delta_{BG}$, and $\Delta_{BG} - \Delta_{EW}$ planes for CMSSM with gravitino LSP. The color coding is the same as Figure 3.

to be heavier ($\sim 200-600~{\rm GeV}$) than the stop all over the region, and as stated above, this region is excluded, since a charged sparticle becomes LSP unless the gravitino is the LSP. Once we allow the stop to be lighter than neutralino, the chargino is also found to be heavier than those in the CMSSM with neutralino LSP. The $m_{\tilde{t}_1} - m_{\tilde{\chi}_1^0}$ plane shows the range for the lightest chargino mass as $\sim 500-1200~{\rm GeV}$. Similarly, we have much wider mass range for the Higgs boson mass as $\sim 122-130~{\rm GeV}$. The squarks of the first two generations are found to be lighter ($\sim 4-7~{\rm TeV}$), while the gluinos are heavy ($\sim 1.5-3.5~{\rm TeV}$) and they can be tested in LHC14 run.

Figure 9 displays the resulst for the fine-tuning in $\Delta m_{\tilde{t}t} - \mu$, $\Delta m_{\tilde{t}t} - \Delta_{EW}$, $\Delta m_{\tilde{t}t} - \Delta_{BG}$, and $\Delta_{BG} - \Delta_{EW}$ planes. The color coding is the same as Figure 3. CMSSM with gravitino LSP has slightly better results in compare to those obtained for CMSSM with neutralino LSP; $\mu(\Lambda = \text{weak}) \sim 3-5 \text{ TeV}$, $\Delta_{EW} \sim 2000-6000 \ (0.05\%-0.017\%)$, and $\Delta_{BG} \sim 5000-15000 \ (0.02\%-0.007\%)$.

	Point 1	Point 2	Point 3	Point 4	Point 5
m_0	6170	5753	5733	5244	5376
$M_{1/2}$	1396	1198	1103	1298	1363
$\tan \beta$	27.2	18.0	16.6	38.6	41.0
A_0/m_0	2.80	2.71	2.65	2.92	2.95
m_t	173.3	173.3	173.3	173.3	173.3
μ	5091	4678	4574	4455	4596
Δa_{μ}	0.13×10^{-11}	0.94×10^{-11}	0.87×10^{-11}	0.25×10^{-10}	0.25×10^{-10}
m_h	126.9	125.6	125.6	125.9	126.1
m_H	6980	7019	7012	5190	5125
m_A	6935	6973	6966	5156	5092
m_{H^\pm}	6981	7019	7012	5190	5126
$m_{ ilde{\chi}^0_{1,2}}$	615.8, 1166	526.8 , 1002	483.8, 922.1	567.2 , 1076	596.1 , 1130
$m_{ ilde{\chi}^0_{3,4}}$	5127, 5128	4717, 4718	4619, 4620	4477, 4478	4613, 4614
$m_{ ilde{\chi}_{1,2}^{\pm}}$	1180 , 5159	1014 , 4749	934.3 , 4652	1088 , 4502	1142 , 4637
$m_{ ilde{g}}$	3190	2784	2590	2960	3091
$m_{ ilde{u}_{L,R}}$	6656, 6633	6138, 6123	6058, 6048	5750, 5724	5918, 5890
$m_{ ilde{t}_{1,2}}$	173.3 , 4328	157.9, 4148	183.6, 4111	169.4, 3569	172.9, 3645
$m_{ ilde{d}_{L,R}}$	6656, 6633	6138, 6121	6058, 6046	5751, 5724	5919, 5886
$m_{ ilde{b}_{1,2}}$	4370, 6020	4187, 5797	4150, 5761	3599, 4921	3675, 5009
$m_{ ilde{ u}_{e,\mu}}$	6234	5803	5776	5309	5446
$m_{ ilde{ u}_{ au}}$	5597	5541	5758	4202	4156
$m_{ ilde{e}_{L,R}}$	6225, 6186	5794, 5765	5767, 5742	5302, 5262	5439, 5396
$m_{ ilde{ au}_{1,2}}$	4884, 5624	5249, 5550	5316, 5564	2705, 4238	2249, 3645
Δ_{EW}	6463	5398	5163	4954	5258
Δ_{BG}	15636	13389	13102	11576	12216

Table 3: Benchmark points for CMSSM with gravitino LSP. Masses are given in GeV unit. All points are chosen as to be consistent with the LHC bounds. Point 1 depicts a solution with exact degeneracy between stop and top quarks, Points 2 and 3 display solutions with the Higgs boson mass measured by ATLAS and CMS. Points 4 and 5 display solutions with different $\tan \beta$.

Finally we display five benchmark points that exemplify our results for CMSSM with gravitino LSP in Table 3. Masses are given in GeV unit. All points are chosen as to be consistent with the LHC bounds. Point 1 depicts a solution with exact degeneracy between stop and top quarks, Points 2 and 3 display solutions with the Higgs boson mass measured by ATLAS and CMS. Points 4 and 5 display solutions with different $\tan \beta$. The lesson from this section is that gravitino does not add much on NUHM1 in reducing the fine-tuning.

6 CMSSM with $\mu < 0$ and Nonuniversal Gaugino Masses

So far we have considered the stop-top degeneracy region in the CMSSM and NUHM1 for both neutralino LSP and gravitino LSP cases. The results show that it is possible to find such light stops whose pair production stays in error bar in calculation of the top quark pair production. While such regions are realized consistently with the experimental constraints, our results show that the models need to be highly fine-tuned. The best results for fine-tuning are obtained for the case with gravitino LSP ($\Delta_{EW} \sim 2000$), while it is worse for the cases with neutralino LSP in both CMSSM ($\Delta_{EW} \sim 9000$) and NUHM1 ($\Delta_{EW} \sim 8000$). If one excludes solutions requiring $\Delta_{EW} \lesssim 1000$, then stop-top degeneracy region in all the models considered in this paper disappears by the fine-tuning constraint.

In this section we discuss nonuniversality in gaugino masses. In general, finetuning indicates that there is a missing mechanism in the model under concern and its amount can be interpreted as effectiveness of the missing mechanism in the considered regions. There are exclusive studies on fine-tuning in supersymmetric models (for an incomplete list see [26]). The results from those studies show that fine-tuning constraint brings a lower bound on the stop mass around 500 GeV, even in extensions of the MSSM. As discussed in Sec. III, IV and V, the stop-top degeneracy region requires a large mixing between stops. The connection between the fine-tuning and the large mixing can be established by considering the μ -term. The mixing between the stops is proportional to $A_t - \mu \cot \beta$, and hence the μ -term balances the contributions from large A_t in order to adjust the stop mass such that it turns out to be nearly degenerate with the top quark. Besides, the μ -term also determines the amount of fine-tuning as shown in plots in $\Delta_{EW} - C_{\mu}$ and $\Delta_{HS} - B_{\mu}$ planes of Figure 10. All points in these plots are consistent with REWSB and neutralino LSP. Green points satisfy mass bounds and constraints from B-physics, red points are a subset of green and they satisfy the $\Delta m_{\tilde{t}t} \leq 50$ GeV. Orange points is a subset of red and they yield relic density of neutralino LSP less than 1. The linear correlations in Figure 10 means that Δ_{EW} is determined by C_{μ} and Δ_{BG} by B_{μ} .

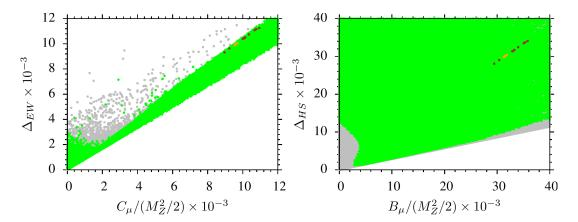


Figure 10: Plots in $\Delta_{EW} - C_{\mu}$ and $\Delta_{HS} - B_{\mu}$ planes. C_{μ} and B_{μ} are defined in Eqs.(4 and 6). All points are consistent with REWSB and neutralino LSP.Green points satisfy mass bounds and constraints from B-phsics, red points are a subset of green and they satisfy the $\Delta m_{\tilde{t}t} \leq 50$ GeV. Orange points is a subset of red and they yield relic density of neutralino LSP less than 1.

The minimization of the Higgs potential allows both negative and positive signs for μ , and hence, one can consider the case with negative μ , which reverses the effect of μ in mixing of two stop quarks. The effect of the sign of μ on the fine-tuning is shown for CMSSM in $\Delta_{BG} - \Delta_{HS}$ panels of Figure 11. The negative μ is seen to reduce fine-tuning by an order of magnitude.

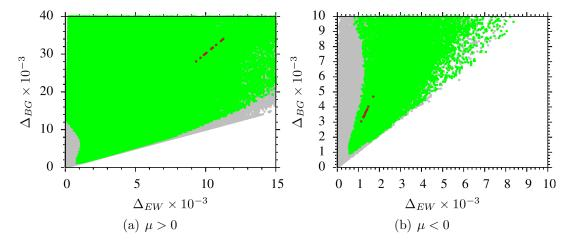


Figure 11: Plots in $\Delta_{BG} - \Delta_{HS}$ panels for CMSSM. The color coding is the same as Figure 10. The left panel is for $\mu > 0$ and the right panel is for $\mu < 0$.

Even though a significant improvement is realized in the case with $\mu < 0$ ($\Delta_{EW} \sim$

2000), it is still excluded by the constraint $\Delta_{EW} \lesssim 1000$. Can we further lower fine-tuning? As we remember from non-universal Higgs masses, this can happen only if we increase the degrees of freedom. Namely, we must further deviate from CMSSM conditions. To this end, we explore the effects of nonuniversal gaugino masses. We study the CMSSM with $\mu < 0$ and nonuniversal gauginos and give the required fine-tuning for stop-top degeneracy region by scanning the model parameters in the following ranges:

$$0 \le m_0 \le 20 \text{ TeV}$$

$$0 \le M_1 \le 5 \text{ TeV}$$

$$0 \le M_2 \le 5 \text{ TeV}$$

$$0 \le M_3 \le 5 \text{ TeV}$$

$$-3 \le A_0/m_0 \le 3$$

$$2 \le \tan \beta \le 60$$

$$\mu < 0$$

$$(11)$$

where sign of μ directly influences the stop left-right mixing, and hence, the mass splitting between the two mass eigenstates.

Figure 12 represents plots in $\Delta_{BG} - \Delta_{EW}$, $m_{\tilde{t}_1} - M_2/M_1$, $m_{\tilde{t}_1} - M_2/M_3$, $m_{\tilde{t}_1} - M_2/M_3$ M_3/M_1 planes. All points are consistent with REWSB and neutralino LSP. Green points satisfy the mass bounds and constraints from B-physics. Orange points are a subset of green and satisfy $\Delta m_{\tilde{t}t} \leq 30$ GeV. Magenta points form a subset of orange and represent the regions with $\Delta_{EW} \leq 500$. Similarly the blue points form a subset of magenta and they satisfy $\Delta_{EW} \leq 100$. It can be seen that plenty of solutions for $\Delta_{EW} \leq 500$ can be realized in a model with nonuniversal gaugino masses at $M_{\rm GUT}$ and $\mu < 0$. From the plots in $m_{\tilde{t}_1} - M_2/M_1$ and $m_{\tilde{t}_1} - M_3/M_1$ planes we find the ratios for the gaugino masses as $M_2/M_1 \gtrsim 5$ and $M_3/M_1 \gtrsim 2$. As can be seen from the $m_{\tilde{t}_1} - M_2/M_3$, the ratio of M_2 to M_3 is found to be in a range $3 \lesssim M_2/M_3 \lesssim 5$ for $\Delta_{EW} \leq 500$, while $M_2/M_3 \approx 3.5$ if one applies the condition $\Delta_{EW} \leq 100$ strictly. It is clear that having SU(2) gaugino so heavy compared to SU(3) and $U(1)_Y$ gauginos blatantly violate the CMSSM conditions at high scale. In conclusion, compared to the CMSSM analyzed in Sec. III, its nonuniversal Higgs mass extension in Sec. IV, its supergravity structure in Sec. V, only the CMSSM $\mu < 0$ extended by nonuniversal gaugino masses prove a viable reducing in fine-tuning. The fine-tuning cost of realizing stop-top degeneracy fall from $\mathcal{O}(10^4)$ in the CMSSM down to $\mathcal{O}(100)$ with nonuniversal gaugino masses and $\mu < 0$.

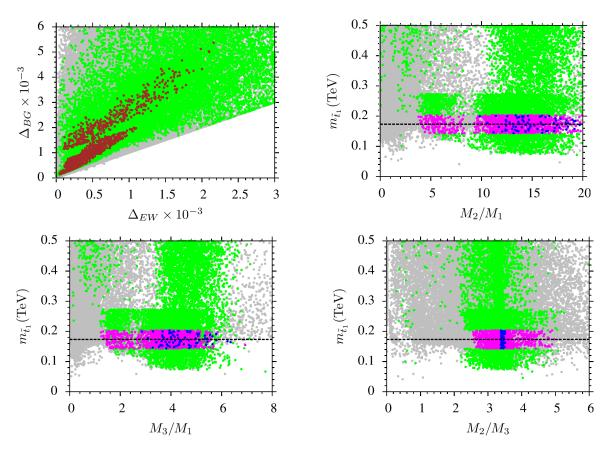


Figure 12: Plots in $\Delta_{BG} - \Delta_{EW}$, $m_{\tilde{t}_1} - M_2/M_1$, $m_{\tilde{t}_1} - M_2/M_3$, $m_{\tilde{t}_1} - M_3/M_1$ planes. All points are consistent with REWSB and neutralino LSP. Green points satisfy the mass bounds and constraints from B-physics. Red points are a subset of green and satisfy $\Delta m_{\tilde{t}t} \leq 30$ GeV. Magenta points form a subset of orange and represent the regions with $\Delta_{EW} \leq 500$. Similarly the blue points form a subset of magenta and they satisfy $\Delta_{EW} \leq 100$.

7 Conclusion

In this work, we have searched for parameter regions which yield a light stop which is nearly degenerate with the top quark. Being the region not yet examined at the LHC, this narrow stripe is the place a light stop can be hidden. Indeed, the LHC constraints for colored sparticles are severe and follow from non-observation of any of these sparticles. However, the cross section of stop pair production is so small that it is less than the experimental error bar in measurement of the top pair production. Namely, light stops can hide in strong top quark background and it is difficult to distinguish them from the top quark signals (unless one performs precise

spin measurements).

We performed in this work a detailed search to determine if the CMSSM paramater space can accommodate a light stop nearly degenerate in mass with top quark. We explore degeneracy in a narrow band less than 50 GeV. In Sec. III, we consider the CMSSM parameter space with $m_0 \sim 9$ TeV, $M_{1/2} \sim 300$ GeV, $A_0/m_0 \sim -2.2$, and $\tan \beta \sim 34$ while the squarks of the first two generations are kept heavy (~ 9 TeV) in agreement with the LHC constraints. The gluinos are found to be slightly above 1 TeV. On the other hand, the WMAP bound on the relic abundance of neutralino LSP excludes the regions with mass difference between NLSP stop and LSP neutralino up to 20% that make the degeneracy between stop and top worse. As we depicted in Sec. 3, stop-on-top scenario is realized by a fine-tuning $\mathcal{O}(10^4)$ even when stop-top mass splitting is as large as 50 GeV. This fine-tuning is huge, and it tells us that there is something missing in modelling light scalar tops in the framework of the CMSSM.

We then start looking for extensions of the CMSSM in which fine-tuning can be lowered. We prefer to study cases where the CMSSM gauge group and particle spectrum are held. Namely, we do not study extended models like next-to-MSSM. We start out exploration with non-universality in the mass parameters of the two Higgs doublets. The NUHM1 model is analyzed in Sec. IV and found to yield stop-on-top with fine-tunings of $\mathcal{O}(10^3)$. The CMSSM with gravitino LSP, as analyzed in Sec. V, requires similar order of fine-tuning. The CMSSM with $\mu < 0$ and nonuniveral gaugino masses however turns out to require much lower fine-tunings $\mathcal{O}(100)$. This price payed for this gain in fine-tuning is the nonuniversality in gaugino masses, where the SU(2) gaugino is more massive than the SU(3) gaugino.

To sum up, the light stop band allowed by the LHC data is consistently realized in known models of supersymmetry at the expense of severe fine-tunings. The reason for fine-tuning is that stops must be light enough to facilitate a natural Higgs boson yet heavy enough to facilitate a heavy Higgs boson. Among conservative extensions of the CMSSM, only the one with $\mu < 0$ and nonuniversal gaugino masses gives least fine-tunings $\mathcal{O}(100)$. Further studies on CMSSM extensions can reveal more islands in the parameter space where stop-on-top scenario is naturally realized.

Acknowledgment

We would like to thank Qaisar Shafi and Liucheng Wang for fruitful discussions. We thank also Florian Staub and Ben O'Leary for useful comments concerning CCB minima. This work is supported in part by the TAEK CERN project CERN-A5.H2.P1.01-21 (DAD). This work used the Extreme Science and Engineering Discovery Environment (XSEDE), which is supported by the National Science Foundation Grant No. OCI-1053575, and part of computations have been carried out at ULAK-BIM high performance center.

References

- [1] G. Aad et al. [ATLAS Collaboration], Phys. Lett. B **716**, 1 (2012).
- [2] S. Chatrchyan *et al.* [CMS Collaboration], Phys. Lett. B **716**, 30 (2012); arXiv:1303.4571 [hep-ex].
- [3] E. Gildener, Phys. Rev. D 14, 1667 (1976); E. Gildener, Phys. Lett. B 92, 111 (1980); S. Weinberg, Phys. Lett. B 82, 387 (1979); L. Susskind, Phys. Rev. D 20, 2619 (1979); M. J. G. Veltman, Acta Phys. Polon. B 12, 437 (1981);
- [4] G. Degrassi, S. Di Vita, J. Elias-Miro, J. R. Espinosa, G. F. Giudice, G. Isidori and A. Strumia, JHEP 1208, 098 (2012) [arXiv:1205.6497 [hep-ph]];
 F. Bezrukov, M. Y. .Kalmykov, B. A. Kniehl and M. Shaposhnikov, JHEP 1210, 140 (2012) [arXiv:1205.2893 [hep-ph]];
 D. Buttazzo, G. Degrassi, P. P. Giardino, G. F. Giudice, F. Sala, A. Salvio and A. Strumia, JHEP 1312, 089 (2013) [arXiv:1307.3536].
- [5] H. E. Haber, In *Erice 1992, 23rd Eloisatron workshop, Properties of SUSY particles* 321-372 [hep-ph/9305248].
- [6] The ATLAS collaboration, ATLAS-CONF-2013-047.
- [7] L. Gouskos [CMS Collaboration], PoS DIS **2013**, 109 (2013).
- [8] T. Lari [ATLAS Collaboration], PoS EPS -HEP2013, 294 (2014).
- [9] V. I. Martinez Outschoorn [CMS Collaboration], EPJ Web Conf. **60**, 18003 (2013).
- [10] The ATLAS collaboration, ATLAS-CONF-2013-068.
- [11] D. COTE, PoS EPS -HEP2013, 272 (2014).
- [12] M. R. Buckley, T. Plehn and M. J. Ramsey-Musolf, arXiv:1403.2726 [hep-ph].
- [13] X. -Q. Li, Z. -G. Si, K. Wang, L. Wang, L. Zhang and G. Zhu, Phys. Rev. D 89, 077703 (2014) [arXiv:1311.6874 [hep-ph]].
- [14] K. Finelli [ATLAS Collaboration], EPJ Web Conf. **60**, 16003 (2013); G. Aad *et al.* [ATLAS Collaboration], arXiv:1406.5375 [hep-ex].
- [15] M. Carena, S. Gori, I. Low, N. R. Shah and C. E. M. Wagner, JHEP 1302, 114 (2013) [arXiv:1211.6136 [hep-ph]].

- [16] M. Carena, S. Gori, N. R. Shah and C. E. M. Wagner, JHEP 1203, 014 (2012) [arXiv:1112.3336 [hep-ph]].
- [17] U. Ellwanger and C. Hugonie, Phys. Lett. B 457, 299 (1999) [hep-ph/9902401].
- [18] J. E. Camargo-Molina, B. O'Leary, W. Porod and F. Staub, JHEP **1312**, 103 (2013) [arXiv:1309.7212 [hep-ph]].
- [19] J. E. Camargo-Molina, B. O'Leary, W. Porod and F. Staub, Eur. Phys. J. C 73, 2588 (2013) [arXiv:1307.1477 [hep-ph]].
- [20] R. Kitano and Y. Nomura, Phys. Lett. B 631, 58 (2005) [hep-ph/0509039];
 R. Kitano and Y. Nomura, Phys. Rev. D 73, 095004 (2006) [hep-ph/0602096];
 C. Brust, A. Katz, S. Lawrence and R. Sundrum, JHEP 1203, 103 (2012) [arXiv:1110.6670 [hep-ph]]; M. Papucci, J. T. Ruderman and A. Weiler, JHEP 1209, 035 (2012) [arXiv:1110.6926 [hep-ph]].
- [21] C. Wymant, Phys. Rev. D 86, 115023 (2012) [arXiv:1208.1737 [hep-ph]];
 L. J. Hall, D. Pinner and J. T. Ruderman, JHEP 1204, 131 (2012) [arXiv:1112.2703 [hep-ph]];
 K. J. Bae, K. Choi, E. J. Chun, S. H. Im, C. B. Park and C. S. Shin, JHEP 1211, 118 (2012) [arXiv:1208.2555 [hep-ph]];
 K. J. Bae, T. H. Jung and H. D. Kim, Phys. Rev. D 87, 015014 (2013) [arXiv:1208.3748 [hep-ph]];
 P. Athron, M. Binjonaid and S. F. King, Phys. Rev. D 87, no. 11, 115023 (2013) [arXiv:1302.5291 [hep-ph]].
 A. Katz, M. Reece and A. Sajjad, arXiv:1406.1172 [hep-ph];
- [22] S. P. Martin, In *Kane, G.L. (ed.): Perspectives on supersymmetry II* 1-153 [hep-ph/9709356] and references therein.
- [23] H. Baer, V. Barger, P. Huang, D. Mickelson, A. Mustafayev and X. Tata, Phys. Rev. D 87, no. 3, 035017 (2013) [arXiv:1210.3019 [hep-ph]].
- [24] R. Barbieri and G. F. Giudice, Nucl. Phys. B **306**, 63 (1988).
- [25] H. Murayama, M. Olechowski and S. Pokorski, Phys. Lett. B 371, 57 (1996) [hep-ph/9510327].
- [26] L. J. Hall, D. Pinner and J. T. Ruderman, JHEP 1204 (2012) 131 [arXiv:1112.2703 [hep-ph]]; F. Brummer and W. Buchmuller, JHEP 1205 (2012) 006; S. Caron, J. Laamanen, I. Niessen and A. Strubig, JHEP 1206, 008 (2012); Z. Kang, J. Li and T. Li, arXiv:1201.5305 [hep-ph]; T. Cheng, J. Li, T. Li, D. V. Nanopoulos and C. Tong, arXiv:1202.6088 [hep-ph]; M. Asano and T. Higaki, arXiv:1204.0508 [hep-ph]; H. M. Lee, V. Sanz and M. Trott, JHEP 1205 (2012) 139 [arXiv:1204.0802 [hep-ph]]; F. Brummer, S. Kraml and S. Kulkarni,

- JHEP **1208**, 089 (2012) [arXiv:1204.5977 [hep-ph]]; J. L. Feng and D. Sanford, arXiv:1205.2372 [hep-ph]; K. Blum, R. T. D'Agnolo and J. Fan, arXiv:1206.5303 [hep-ph]; L. Randall and M. Reece, arXiv:1206.6540 [hep-ph]; B. Kyae and J. -C. Park, arXiv:1207.3126 [hep-ph]; H. Baer, V. Barger, P. Huang, A. Mustafayev and X. Tata, arXiv:1207.3343 [hep-ph]; J. E. Younkin and S. P. Martin, Phys. Rev. D 85, 055028 (2012); S. Antusch, L. Calibbi, V. Maurer, M. Monaco and M. Spinrath, arXiv:1207.7236 [hep-ph]; H. Abe, T. Kobayashi and Y. Omura, Phys. Rev. D **76** (2007) 015002; D. Horton, G. G. Ross, Nucl. Phys. **B830** (2010) 221; I. Gogoladze, M. U. Rehman and Q. Shafi, Phys. Rev. D 80, 105002 (2009); I. Gogoladze, F. Nasir and Q. Shafi, Int. J. Mod. Phys. A 28, 1350046 (2013) [arXiv:1212.2593 [hep-ph]]; I. Gogoladze, F. Nasir and Q. Shafi, JHEP **1311**, 173 (2013) [arXiv:1306.5699 [hep-ph]]; E. Hardy, JHEP **1310**, 133 (2013) [arXiv:1306.1534 [hep-ph]]; E. Hardy, JHEP **1403**, 069 (2014) [arXiv:1311.2944 [hep-ph]]; D. M. Ghilencea and G. G. Ross, Nucl. Phys. B 868, 65 (2013) [arXiv:1208.0837 [hep-ph]]; D. M. Ghilencea, H. M. Lee and M. Park, JHEP 1207, 046 (2012) [arXiv:1203.0569 [hep-ph]]; S. Cassel, D. M. Ghilencea and G. G. Ross, Nucl. Phys. B 825, 203 (2010) [arXiv:0903.1115 [hep-ph]]; D. M. Ghilencea, Nucl. Phys. B 876, 16 (2013) [arXiv:1302.5262 [hep-ph]].
- [27] F. E. Paige, S. D. Protopopescu, H. Baer and X. Tata, hep-ph/0312045; For updates and changes in the current version, see ISAJET-7.84
- [28] H. Baer and M. Brhlik, Phys. Rev. D 55 (1997) 4463; H. Baer, M. Brhlik,
 D. Castano and X. Tata, Phys. Rev. D 58 (1998) 015007;
- [29] J. Hisano, H. Murayama, and T. Yanagida, Nucl. Phys. B402 (1993) 46; Y. Yamada, Z. Phys. C60 (1993) 83; J. L. Chkareuli and I. G. Gogoladze, Phys. Rev. D 58, 055011 (1998).
- [30] D. M. Pierce, J. A. Bagger, K. T. Matchev, and R.-j. Zhang, Nucl. Phys. B491 (1997) 3.
- [31] [ATLAS and CDF and CMS and D0 Collaborations], arXiv:1403.4427 [hep-ex].
- [32] I. Gogoladze, R. Khalid, S. Raza and Q. Shafi, arXiv:1402.2924 [hep-ph].
- [33] I. Gogoladze, R. Khalid, S. Raza and Q. Shafi, JHEP **1106** (2011) 117.
- [34] G. Belanger, F. Boudjema, A. Pukhov and R. K. Singh, JHEP 0911, 026 (2009);
 H. Baer, S. Kraml, S. Sekmen and H. Summy, JHEP 0803, 056 (2008).
- [35] L. E. Ibanez and G. G. Ross, Phys. Lett. B110 (1982) 215; K. Inoue, A. Kakuto, H. Komatsu and S. Takeshita, Prog. Theor. Phys. 68, 927 (1982) [Erratum-ibid. 70, 330 (1983)]; L. E. Ibanez, Phys. Lett. B118 (1982) 73; J. R. Ellis, D. V.

- Nanopoulos, and K. Tamvakis, Phys. Lett. **B121** (1983) 123; L. Alvarez-Gaume, J. Polchinski, and M. B. Wise, Nucl. Phys. **B221** (1983) 495.
- [36] K. Nakamura et al. [Particle Data Group], J. Phys. G 37, 075021 (2010).
- [37] H. Baer and M. Brhlik, Phys. Rev. D 55 (1997) 4463; H. Baer, M. Brhlik,
 D. Castano and X. Tata, Phys. Rev. D 58 (1998) 015007;
- [38] K. Babu and C. Kolda, Phys. Rev. Lett. 84 (2000) 228; A. Dedes, H. Dreiner and U. Nierste, Phys. Rev. Lett. 87 (2001) 251804; J. K. Mizukoshi, X. Tata and Y. Wang, Phys. Rev. D 66 (2002) 115003.
- [39] RAaij et al. [LHCb Collaboration], Phys. Rev. Lett. 110, 021801 (2013).
- [40] Y. Amhis *et al.* [Heavy Flavor Averaging Group Collaboration], arXiv:1207.1158 [hep-ex].
- [41] D. Asner *et al.* [Heavy Flavor Averaging Group Collaboration], arXiv:1010.1589 [hep-ex].
- [42] G. Hinshaw et al. [WMAP Collaboration], arXiv:1212.5226 [astro-ph.CO].
- [43] B. He, T. Li and Q. Shafi, JHEP **1205**, 148 (2012) [arXiv:1112.4461 [hep-ph]].
- [44] H. Baer and X. Tata, Cambridge, UK: Univ. Pr. (2006) 537 p
- [45] M. Kawasaki, K. Kohri, T. Moroi and A. Yotsuyanagi, Phys. Rev. D 78, 065011 (2008) [arXiv:0804.3745 [hep-ph]].
- [46] J. Pradler and F. D. Steffen, Phys. Lett. B 666, 181 (2008) [arXiv:0710.2213 [hep-ph]]; D. G. Cerdeno, K. -Y. Choi, K. Jedamzik, L. Roszkowski and R. Ruiz de Austri, JCAP 0606, 005 (2006) [hep-ph/0509275]; L. Roszkowski, R. Ruiz de Austri and K. -Y. Choi, JHEP 0508, 080 (2005) [hep-ph/0408227].
- [47] See, incomplete set of references,
 - J. R. Ellis, K. A. Olive and Y. Santoso, JHEP **0810**, 005 (2008) [arXiv:0807.3736 [hep-ph]];
 - M. Kawasaki, K. Kohri and T. Moroi, Phys. Lett. B **649**, 436 (2007) [hep-ph/0703122];
 - J. L. Diaz-Cruz, J. R. Ellis, K. A. Olive and Y. Santoso, JHEP **0705**, 003 (2007) [hep-ph/0701229 [HEP-PH]];
 - R. H. Cyburt, J. R. Ellis, B. D. Fields, K. A. Olive and V. C. Spanos, JCAP **0611**, 014 (2006) [astro-ph/0608562];

- T. Kanzaki, M. Kawasaki, K. Kohri and T. Moroi, Phys. Rev. D **75**, 025011 (2007) [hep-ph/0609246];
- F. D. Steffen, JCAP **0609**, 001 (2006) [hep-ph/0605306];
- J. L. Feng, S. Su and F. Takayama, Phys. Rev. D 70, 075019 (2004) [hep-ph/0404231];
- H. K. Dreiner, M. Hanussek, J. S. Kim and S. Sarkar, Phys. Rev. D **85**, 065027 (2012) [arXiv:1111.5715 [hep-ph]].
- [48] J. L. Diaz-Cruz, J. R. Ellis, K. A. Olive and Y. Santoso, JHEP 0705, 003 (2007) [hep-ph/0701229 [HEP-PH]];
- [49] G. F. Giudice and R. Rattazzi, Phys. Rept. **322**, 419 (1999) [hep-ph/9801271].
- [50] S. Dimopoulos, S. D. Thomas and J. D. Wells, Nucl. Phys. B 488, 39 (1997) [hep-ph/9609434].
- [51] L. Covi and F. Dradi, arXiv:1403.4923 [hep-ph].