DIAGRAMMATICS FOR COXETER GROUPS AND THEIR BRAID GROUPS

BEN ELIAS AND GEORDIE WILLIAMSON

ABSTRACT. We give a monoidal presentation of Coxeter and braid 2-groups, in terms of decorated planar graphs. This presentation extends the Coxeter presentation. We deduce a simple criterion for a Coxeter group or braid group to act on a category.

1. INTRODUCTION AND PRELIMINARIES

1.1. Strictifying group actions. A group acting on a category is, roughly speaking, an assignment of a functor for each element of the group. This can be thought of as a categorification of the usual notion of a group representation. The recent paradigm in categorification dictates that studying the (isomorphism classes of) functors which appear is not sufficient; one should study the natural transformations between them. This philosophy can be found, for instance, in the seminal paper of Chuang and Rouquier [7], which deduced strong structural results for categorified \mathfrak{sl}_2 representations given the existence of a certain algebra of natural transformations.

The nuance in the work of Chuang and Rouquier was specifying an interesting algebra of natural transformations between functors. For groups, the nuance comes from the opposite goal: showing that the algebra of natural transformations between functors corresponding to the same element of the group can be trivialized. The desired structure is a strict action of a group on a category, where each element of the group is (compatibly) assigned a *canonical* functor (see Definition 1.3). This is to be contrasted with a weak action, where each element of the group is assigned an isomorphism class of functor. Given two words in the group which multiply to the same element, a weak action guarantees that the corresponding compositions of functors are isomorphic, while a strict action fixes a natural transformation which realizes this isomorphism.

Here we pause to distinguish between the two most common descriptions of groups and their representations, which we call the holistic and the combinatorial. In the holistic approach, the action of each element is given in a general way. An example is the standard representation of GL(n) (or its exterior and symmetric powers), where each matrix $g \in GL(n)$ acts via a general formula. Another example is the action of an automorphism group of a variety acting on the cohomology ring, by pullback. In the combinatorial approach, one describes a group combinatorially by generators and relations. A representation can be defined by giving an endomorphism for each generator, and checking the relations. This can save a great deal of labor, replacing the computation of the entire multiplication table with a manageable amount of data. Representations of Coxeter groups and their Artin braid groups are often defined in this fashion.

These two approaches are also common when defining actions of groups on categories. The holistic approach lends itself easily to the notion of a strict action. For example, the automorphism group of a variety acts on the derived category of coherent sheaves by pullback, and the composition of pullbacks is naturally isomorphic to the pullback of the composition. On the other hand, given a group presentation, one could define a functor for each generator, and check an isomorphism of functors for each relation, but this would only define a weak action. If one works directly from the definition of a strict group action, the additional data required to make this action strict is not made any simpler by the presentation: one needs a natural transformation for each entry of the multiplication table, satisfying a host of compatibilities. This "strictification" data is prohibitive to provide in practice, and is not in keeping with the labor-saving combinatorial nature of the presentation.

1.2. **Braid groups and Coxeter groups.** The primary goal of this paper is to give an explicit and efficient criterion for establishing a strict action of a Coxeter group or its braid group on a category, extending the Coxeter presentation of said group. For instance, to make an action of the type *A* braid group strict, one need only check a single equality: the so-called *Zamolodzhikov relation*. This improves slightly upon a similar result of Deligne [9] and Digne-Michel [10] for braid groups. The literature does not seem to contain any previous results on strictifying actions of Coxeter groups.

Many topics in category theory can be more intuitively phrased using the language of topology, and strictifying a group action is a fine example. The equivalence between group presentations and 2-dimensional cell complexes (with a single 0-cell) is well-known. Finding strictification data for this presentation is equivalent to finding a collection of 3-cells which kill π_2 of this complex. Essentially, one is searching for a combinatorially-defined 3-skeletal approximation for the classifying space *BG* of the group. An equivalent question is to find an appropriate 3-skeletal approximation for its universal cover *EG*. In this paper we discuss two separate cell complexes attached to a Coxeter system, one for the Coxeter group and the other for its associated braid group. Though the complexes are different, the corresponding strictification criteria are closely related.

To a Coxeter group W one can associate a real hyperplane arrangement, and can consider the complement of these hyperplanes in the complexification Y_W . The $K(\pi, 1)$ -conjecture, originally due to Arnold, Brieskorn, Pham and Thom states that Y_W should be a classifying space for the pure braid group, and thus a natural quotient $Y_W/W = Z_W^{-1}$ should be a classifying space for the braid group. This was proven for finite Coxeter groups by Deligne [9]. The $K(\pi, 1)$ -conjecture has also been

 $^{{}^{1}}Z_{W}$ is denoted X_{W} in [9] and [30]. We have reserved X_{W} for another purpose.

proven for a broad class of infinite Coxeter groups. We give some further introduction in §4.4; see [27] for a survey.

In order to translate this topological result into a recipe for a categorical group action, one should choose a combinatorial realization of Z_W as a cell complex. In his proof, Deligne introduces a realization involving reduced expressions for elements in the Coxeter group. Correspondingly, in [8], Deligne provides an analogous criterion for a strict action of the positive braid monoid of a finite Coxeter group. This criterion extends the *positive lift presentation* of the braid group, where the generators are positive lifts of each element in the Coxeter group. This result has been generalized to arbitrary Coxeter groups by Digne and Michel [10], using the Garside structure on the braid group.

In [29], Salvetti proved that an arbitrary hyperplane complement has the same homotopy type as a combinatorially-defined cell complex. In [30], Salvetti provided an analogous cell complex realization of the quotient Z_W , which he used to reprove the $K(\pi, 1)$ -conjecture for finite Coxeter groups. Both cell complexes are called *Salvetti complexes* in the literature; in this paper, we reserve the term for the realization of Z_W . Independently, Paris [26] also used Salvetti's complexes for hyperplane complements to reprove this result, introducing along the way a combinatorial construction for the (conjectural) universal cover of the Salvetti complex.

The Salvetti complex differs from Deligne's complex, in that the 2-skeleton corresponds to the Artin presentation of the braid group rather than the positive lift presentation. Regardless of the validity of the $K(\pi, 1)$ -conjecture, the results of Digne and Michel mentioned above imply that $\pi_2(Z_W) = 0$, and therefore the Salvetti complex gives a valid 3-skeletal approximation of the classifying space. Our strictification data for the Artin presentation is the extrapolation of the 3-cells in the Salvetti complex.

In similar fashion, assuming the $K(\pi, 1)$ -conjecture, presumably one can use the k-skeleton of the Salvetti complex to concoct a strictification procedure for actions of braid groups on (k - 2)-categories. One can see this as a higher categorical generalization of the Coxeter presentation of a braid group; on the k-th categorical level, there is but a single relation for each finite rank k (standard) parabolic subgroup, a "higher Zamolodzhikov relation." We do not pursue this any further in this paper.

We are certainly not the first to observe this type of phenomenon. Strictification data for braid group has been studied by several authors, and the Zamolodzhikov relation goes back at least to Deligne [8]. One can find the Zamolodzhikov relation in type *A* described using Igusa pictures in Loday [25, Figure 19]. A similar approach for general braid groups using the language of coherent presentations was taken in [15].

In contrast to the situation for braid groups, there do not seem to be cell complex realizations of the classifying spaces of Coxeter groups in the literature. However, strictification data for Coxeter groups is essential in the authors' work on Soergel bimodules [13]. We construct a new and somewhat unfamiliar cell complex as our 3-skeletal model for the universal cover EW. We study this model by relating it to the dual Coxeter complex, in a way to be described in §1.6.

The secondary goal of this paper is to provide diagrammatic tools for the study of Coxeter groups and braid groups. The bulk of this consists in publicizing a wonderful diagrammatic interpretation of π_2 of a cell complex that we found in a book by Fenn [14] (see Remark 2.1). Applying these techniques to the Salvetti complex and to our complex for *EW*, one obtains a depiction of elements of π_2 as decorated planar graphs. This diagrammatic calculus is new for both braid groups (outside of type *A*) and Coxeter groups, and could potentially lead to new, diagrammatic proofs of our main result.

In the remainder of this introductory chapter, we spell out the connection with topology in more detail, in order to describe our results and discuss some of the techniques we use. Then we state our results in $\S1.7$, using diagrammatic language, without any reference to topology. In $\S1.9$, we give some applications.

1.3. Strict actions and 3-presentations.

Definition 1.1. For a group G, let ΩG be the monoidal category defined as follows. The objects consist of the set G, and the only morphisms are identity maps id_g for each $g \in G$. The monoidal structure on objects is given by the group structure on G, and the monoidal structure on morphisms is uniquely determined.

Definition 1.2. Given a category C, let Aut(C) denote the monoidal category whose objects are autoequivalences of C, and whose morphisms are invertible natural transformations. The monoidal structure is given by composition of functors.

Definition 1.3. A *strict group action* of *G* on a category C is a monoidal functor $\Omega G \rightarrow \operatorname{Aut}(C)$.

Remark 1.4. The usual definition of a strict group action involves providing a functor F_g for each $g \in G$, isomorphisms $a_{g,h} \colon F_g \circ F_h \to F_{gh}$, and an isomorphism $\epsilon \colon F_e \to \mathbb{1}_C$ for the identity element $e \in G$, satisfying some natural compatibilities, including an associativity compatibility. The isomorphisms $a_{g,h}$ are the image of the unique morphism $g \otimes h \to gh$ in ΩG , and the isomorphism ϵ is the fixed isomorphism between monoidal identities given as part of the data of a monoidal functor.

Suppose that G has a presentation $\mathcal{P} = (S, \mathcal{R})$ with generators S and relations \mathcal{R} . As discussed above, it is common in the literature to define a weak group action by giving an invertible functor F_s for each $s \in S$, and checking an isomorphism for each $r \in \mathcal{R}$. Doing this is implicitly defining a monoidal functor from the monoidal category $\Omega \mathcal{P}$ defined below. The inverse functor F_s^{-1} is not usually given explicitly, but one can choose F_s^{-1} to be any inverse to F_s .

Definition 1.5. For a presentation $\mathcal{P} = (S, \mathcal{R})$, let $\Omega \mathcal{P}$ be the monoidal category defined as follows. Its objects are words in the letters $S \cup S^{-1}$, with monoidal structure given by concatenation (we let $\mathbb{1}$ denote the monoidal identity, the empty word). Its morphisms are monoidally generated by the following maps:

- (Cups and Caps) Inverse isomorphisms ss⁻¹
 ^{¬1}
 ^{¬1}
 ^{¬1}
 ^{¬1} s
 ^{¬1} s
 ^{¬1} s
 ^{¬1} s
 ^{¬1} s
 ^{¬1} s
 ^{¬1} s
 ^{¬1} s
 ^{¬1} s
 ^{¬1} s
 ^{¬1} s
 ^{¬1} s
 ^{¬1} s
 ^{¬1} s
 ^{¬1} s
 ^{¬1} s
 ^{¬1} s
 ^{¬1} s
 ^{¬1} s
 ^{¬1} s
 ^{¬1} s
 ^{¬1} s
 ^{¬1} s
 ^{¬1} s
 ^{¬1} s
 ^{¬1} s
 ^{¬1} s
 ^{¬1} s
 ^{¬1} s
 ^{¬1} s
 ^{¬1} s
 ^{¬1} s
 ^{¬1} s
 ^{¬1} s
 ^{¬1} s
 ^{¬1} s
 ^{¬1} s
 ^{¬1} s
 ^{¬1} s
 ^{¬1} s
 ^{¬1} s
 ^{¬1} s
 ^{¬1} s
 ^{¬1} s
 ^{¬1} s
 ^{¬1} s
 ^{¬1} s
 ^{¬1} s
 ^{¬1} s
 ^{¬1} s
 ^{¬1} s
 ^{¬1} s
 ^{¬1} s
 ^{¬1} s
 ^{¬1} s
 ^{¬1} s
 ^{¬1} s
 ^{¬1} s
 ^{¬1} s
 ^{¬1} s
 ^{¬1} s
 ^{¬1} s
 ^{¬1} s
 ^{¬1} s
 ^{¬1} s
 ^{¬1} s
 ^{¬1} s
 ^{¬1} s
 ^{¬1} s
 ^{¬1} s
 ^{¬1} s
 ^{¬1} s
 ^{¬1} s
 ^{¬1} s
 ^{¬1} s
 ^{¬1} s
 ^{¬1} s
 ^{¬1} s
 ^{¬1} s
 ^{¬1} s
 ^{¬1} s
 ^{¬1} s
 ^{¬1} s
 ^{¬1} s
 ^{¬1} s
 ^{¬1} s
 ^{¬1} s
 ^{¬1} s
 ^{¬1} s
 ^{¬1} s
 ^{¬1} s
 ^{¬1} s
 ^{¬1} s
 ^{¬1} s
 ^{¬1} s
 ^{¬1} s
 ^{¬1} s
 ^{¬1} s
 ^{¬1} s
 ^{¬1} s
 ^{¬1} s
 ^{¬1} s
 ^{¬1} s
 ^{¬1} s
 ^{¬1} s
 ^{¬1} s
 ^{¬1} s
 ^{¬1} s
 ^{¬1} s
 ^{¬1} s
 ^{¬1} s
 ^{¬1} s
 ^{¬1} s
 ^{¬1} s
 ^{¬1} s
 ^{¬1} s
 ^{¬1} s
 ^{¬1} s
 ^{¬1} s
 ^{¬1} s
 ^{¬1} s
 ^{¬1} s
 ^{¬1} s
 ^{¬1} s
 ^{¬1} s
 ^{¬1} s
 ^{¬1} s
 ^{¬1} s
 ^{¬1} s
- (Relation symbols) Inverse isomorphisms $r \rightleftharpoons 1$ for each word $r \in \mathcal{R}$.

One imposes the following relations:

- The generating "inverse isomorphisms" are actually inverse isomorphisms.
- Cups and caps form the units and counits of adjunction between the biadjoint functors *s* ⊗ (·) and *s*⁻¹ ⊗ (·).
- The relation symbols are cyclic with respect to these biadjunction structures.

Remark 1.6. This remark is for the reader unfamiliar with biadjunction and cyclicity. For a broader introduction to biadjunction, cyclicity, and the associated diagrammatic notation, see [23, 24].

Observe that any invertible functor $F \in Aut(\mathcal{C})$ is both left and right adjoint to its inverse functor F^{-1} . Adjunction is a structure, not a property, and a *biadjunction* is a choice of both a left and right adjunction between F and F^{-1} . Having chosen inverse isomorphisms $F_sF_s^{-1} \rightleftharpoons \mathbb{1}$, there is a unique choice for the isomorphisms $F_s^{-1}F_s \rightleftharpoons \mathbb{1}$ such that the isomorphisms also provide (the units and counits of) a biadjunction. Biadjunctions occur more generally than between inverse functors, but this will suffice for our purposes.

Cyclicity is a property of a general morphism (i.e. natural transformation) between compositions of functors equipped with biadjunctions, stating that this morphism is somehow compatible with the right versus the left adjunction. An explicit statement of this compatibility can be found (in diagrammatic language) later in this paper. Identity morphisms are axiomatically cyclic, but general morphisms need not be cyclic.

In a monoidal category (like $\operatorname{Aut}(\mathcal{C})$), the biadjoint of an object, if it exists, is welldefined up to unique isomorphism, but nonetheless this assignment of a biadjoint to each object need not be functorial. In a *pivotal* category, there exists a duality functor \mathbb{D} sending each object to a biadjoint, and equipped with a natural isomorphism $\phi: \mathbb{1} \to \mathbb{D}^2$. One can always adjust the functor \mathbb{D} up to isomorphism to guarantee that \mathbb{D}^2 and $\mathbb{1}$ agree on objects, but it need not be the case that ϕ is the identity map. If ϕ is the identity map, the category is *strictly pivotal*. Equivalently, every morphism is cyclic, so the category is also called *cyclic biadjoint*. This happens frequently in geometric and algebraic examples of group actions. It also happens in fundamental 2-groupoids, the topological framework of this paper.

Remark 1.7. Note that a functor $\Omega \mathcal{P} \to \operatorname{Aut}(\mathcal{C})$ is not quite as general as a weak group action defined by generators and relations, because there need not exist relation symbols which are cyclic. Any weak action which can be extended to a strict action will certainly satisfy cyclicity.

Remark 1.8. What is the difference between a categorical action of a monoid where the generators happen to act by invertible functors, and a categorical action of its

associated group? From the definition of a weak categorical action, there is no difference. Philosophically, however, one might desire some new condition which connects the new inversion structure with the existing relation isomorphisms. Said another way, one now has a host of new relations obtained by conjugating existing relations, and one might expect these to be somehow mutually compatible. We believe that cyclicity is precisely the correct structure one should impose.

Every morphism in $\Omega \mathcal{P}$ is an isomorphism. The isomorphism classes of objects in $\Omega \mathcal{P}$ can be identified with G, and there is a monoidal functor $\Omega \mathcal{P} \rightarrow \Omega G$. However, endomorphism spaces in $\Omega \mathcal{P}$ can be quite large, so this functor is not faithful. Because of biadjunction, every endomorphism space is a principal space for the group $\operatorname{End}(\mathbb{1})$.

Definition 1.9. Let \mathcal{Z} be a chosen subset of $\operatorname{End}(1)$ within the category $\Omega(\mathcal{S}, \mathcal{R})$, for some group presentation $(\mathcal{S}, \mathcal{R})$ of G. We call $\mathcal{P} = (\mathcal{S}, \mathcal{R}, \mathcal{Z})$ a *3-presentation* of G, and we simply write $(\mathcal{S}, \mathcal{R})$ when \mathcal{Z} is empty. We let $\Omega \mathcal{P}$ denote the quotient of $\Omega(\mathcal{S}, \mathcal{R})$ by the relations $z = \operatorname{id}_1$ for each $z \in \mathcal{Z}$.

For any 3-presentation \mathcal{P} of G, there is still a monoidal functor $\Omega \mathcal{P} \to \Omega G$. When \mathcal{Z} generates the group $\operatorname{End}(\mathbb{1}) \subset \Omega(\mathcal{S}, \mathcal{R})$, then morphism spaces in $\Omega \mathcal{P}$ are trivial, consisting only of identity maps, and the functor to ΩG is an equivalence. We call such a 3-presentation *acyclic*. In the acyclic case, giving a monoidal functor $\Omega \mathcal{P} \to \operatorname{Aut}(\mathcal{C})$ is equivalent to giving a strict action of G, but it has a different recipe: provide a functor F_s and its biadjoint inverse for each $s \in \mathcal{S}$, provide an isomorphism and its inverse for each $r \in \mathcal{R}$, and check a relation for each $z \in \mathcal{Z}$.

This recipe need not be interesting or useful. We do not expect there to be a general method to extend an arbitrary 2-presentation of a group into an acyclic 3-presentation in a *useful* way.

Example 1.10. Every group has a universal presentation where S = G and \mathcal{R} consists of relations stating that $g \cdot h = (gh)$. The corresponding monoidal category $\Omega(S, \mathcal{R})$ has isomorphisms $a_{g,h}$ as in Remark 1.4, but no compatibility requirements. Letting \mathcal{Z} be the set of associativity requirements (one for each triple $g, h, k \in G$), one has that $(S, \mathcal{R}, \mathcal{Z})$ is acyclic. This is the universal 3-presentation of a group, and one could say that it is the only uninteresting 3-presentation of the group, since it does not reduce the labor required to construct a strict action.

Example 1.11. Given any presentation (S, \mathcal{R}) , the 3-presentation $(S, \mathcal{R}, End(1))$ is its universal acyclic extension. This example is also not very interesting or useful, because computing End(1) and checking a relation for each element of End(1) can be prohibitive.

In this paper we will give *interesting* examples of acyclic 3-presentations, extending the usual presentations of Coxeter groups and their braid groups. Said another way, we find an interesting presentation of the uninteresting monoidal category ΩG for these groups. 1.4. **Diagrammatics and Topology.** To any topological space X one may associate its fundamental 2-groupoid $\pi(X)_{\leq 2}$ (see e.g. [2, 8.2])². In this 2-category, the objects are the points of X, the 1-morphisms from x to y are given by paths from x to y, and the 2-morphisms are given by "paths of paths" up to homotopy. Our notation is intended to suggest that $\pi(X)_{\leq 2}$ is a truncation of the fundamental ∞ -groupoid $\pi(X)$, which encodes the homotopy type of X. When X is a cell complex, $\pi(X)_{\leq 2}$ only depends on the 3-skeleton $X^3 \subset X$.

There is an explicit diagrammatic interpretation of $\pi(X)_{\leq 2}$ for a cell complex X, known in the literature as *Igusa's pictures* [19] (see Remark 2.1). After fixing some additional data, one can encode the structure of the cell complex combinatorially. A sufficiently nice map $D^2 \rightarrow X^2$ is depicted as a decorated oriented planar graph; we call such a map *pictorial*. Any map $D^2 \rightarrow X$ is homotopic to a pictorial map. Moreover, there is a list of relations which account for all homotopies between pictorial maps, essentially arising from Morse theory. This diagrammatic calculus can be viewed as a tool that takes a 3-skeleton of a cell complex X and returns a combinatoriallydefined 2-category $\Pi(X)_{\leq 2}$, which is equivalent to $\pi(X)_{\leq 2}$. The objects of $\Pi(X)_{\leq 2}$ are the 0-cells of X; the generating 1-morphisms are the 1-cells and their formal (biadjoint) inverses; the generating 2-morphisms are the 2-cells and their formal inverses, along with units and counits of biadjunction; and the relations between 2-morphisms are given by the 3-cells, along with some general relations (inverses are inverses, other 2-morphisms are cyclic). A 2-morphism in $\Pi(X)_{\leq 2}$ will be represented by a decorated planar graph, whose regions are labelled by 0-cells, whose edges are labelled by 1-cells with an orientation, and whose vertices are labelled by 2-cells with some additional data.

Let $\mathcal{P} = (\mathcal{S}, \mathcal{R})$ be a presentation of G. In a standard way, this is also a recipe for a 2-complex $X_{\mathcal{P}}$ with a single 0-cell, for which $\pi_1(X_{\mathcal{P}}) \cong G$. The corresponding monoidal category $\Pi(X_{\mathcal{P}})_{\leq 2}$ is the category $\Omega \mathcal{P}$ defined above. Similarly, for a 3presentation $\mathcal{P} = (\mathcal{S}, \mathcal{R}, \mathcal{Z})$ there is a 3-complex $X_{\mathcal{P}}$, and $\Pi(X_{\mathcal{P}})_{\leq 2}$ equals $\Omega \mathcal{P}$. The 3-presentation is acyclic if and only if $\pi_2(X_{\mathcal{P}})$ is trivial, in which case $\Pi(X_{\mathcal{P}})_{\leq 2} \cong \Omega G$, and $X_{\mathcal{P}}$ is the 3-skeleton of some realization of the classifying space BG = K(G, 1).

The presentation of a Coxeter group has a number of symmetries (though the presentation of its braid group does not). Exploiting these symmetries, we can modify this construction of $\Pi(X_W)_{\leq 2}$ to produce a simpler diagrammatic calculus. For example, when constructing a 2-morphism as a decorated planar graph, one need not specify the orientation on the edges; think of this as using the relation $s^2 = 1$ to canonically identify *s* and s^{-1} .

1.5. The $K(\pi, 1)$ conjecturette. Let (W, S) be a Coxeter system and B_W be the corresponding Artin braid group.

In chapter §5 we define a 3-presentation \mathcal{P}_{B_W} of B_W . The corresponding 3-complex $X_{\mathcal{P}_{B_W}}$ is the 3-skeleton of a cell complex we shall call X_{B_W} , which is the Salvetti

²Technically, this is called the "homotopy bigroupoid" in [2].

complex. Further discussion of this complex can be found in §4.4. As discussed earlier in the introduction, X_{B_W} is the subject of a famous conjecture.

Conjecture 1.12. (*The* $K(\pi, 1)$ *-conjecture*) X_{B_W} is the classifying space of B_W .

However, the fact that \mathcal{P}_{B_W} is acyclic is equivalent to a much weaker condition, which we call the $K(\pi, 1)$ -conjecturette.

Proposition 1.13. (The $K(\pi, 1)$ -conjecturette) $\pi_2(X_{B_W})$ is trivial.

Via the work of Salvetti [29], this becomes a question about hyperplane complements, and Digne-Michel's generalization [10, §6] of Deligne's finite-type arguments gives a proof of the $K(\pi, 1)$ -conjecturette for all Coxeter groups. We will quote this result henceforth. However, we believe our diagrammatic tools should allow for an elementary and direct proof, which unfortunately has not yet materialized.

1.6. Modified Coxeter complexes and half-skeletons. In §6 we define a 3-presentation \mathcal{P}_W of W. The corresponding 3-complex X_W , which we call (the 3-skeleton of) the *modified Coxeter complex*, is not a familiar topological space. However, a natural W-fold cover \widetilde{X}_W of X_W has an equivalent fundamental 2-groupoid to the 3-skeleton of the completed dual Coxeter complex \widetilde{Cox}_W . The completed dual Coxeter complex will be discussed further in §4. Thankfully, \widetilde{Cox}_W is known to be contractible, therefore giving the proof that $\pi_2(\widetilde{X}_W) \cong \pi_2(X_W)$ is trivial.

The classifying space BW (for which X_W is supposed to be a model) is a quotient of its universal cover EW (for which \widetilde{X}_W is supposed to be a model). The space EWmust satisfy two conditions: it must be contractible, and it must admit a free Waction. When trying to build EW as a cell complex, one is torn between these two goals. Perhaps the neatest approach is to alternate between them, first constructing a contractible space, then extending it until it admits a free W-action, then extending it to make it contractible again, and so forth. This leads to the concept of *half-skeletons*, which we use to prove the result about \widetilde{X}_W and \widetilde{Cox}_W . Half-skeletons are not intended to be a complete theory, just a heuristic organizational tool.

Let us illustrate the approach using the simplest example of a Coxeter group, $W = \mathbb{Z}/2\mathbb{Z}$, an example which is treated in more detail within the body of the paper. The classifying space of W is \mathbb{RP}^{∞} , with universal cover S^{∞} . The standard cell complex construction of S^{∞} has two k-cells for each $k \ge 0$, such that the k-skeleton is S^k . Note that S^k admits a free W-action compatible with the cell decomposition, but is not contractible.

Now take the *k*-skeleton S^k and attach just one of the two (k+1)-cells; one obtains the disk D^{k+1} , which is contractible, but does not admit a free *W*-action. This is the (k + 0.5)-skeleton of *EW*. To get from the (k + 0.5)-skeleton to the (k + 1)-skeleton, one attaches an additional (k + 1)-cell, but along an attaching map which is nulhomotopic in the (k + 0.5)-skeleton (unsurprisingly). Topologically, this operation is just wedging with S^{k+1} , and hence does not change π_l of the space for any $l \leq k$. Let X^k or $X^{k+0.5}$ denote such a skeleton, for $k \in \mathbb{N}$. To reiterate, this setup is designed so that:

- *X^k* admits a free cellular *W*-action.
- $X^{k+0.5}$ is contractible (or at least has trivial fundamental *k*-groupoid).
- To get from $X^{k+0.5}$ to X^{k+1} , one attaches a set of (k + 1)-cells (along attaching maps which are necessarily nulhomotopic).

In particular, this guarantees that $X^{k+0.5}$ and X^{k+1} have equivalent fundamental *k*-groupoids, so that $\pi_l(X^{k+1}) = 0$ for $l \leq k$.

In §6, for a general Coxeter group W, we construct a 2.5-skeleton and a 3-skeleton for EW. The 2.5-skeleton will naturally deformation retract to the completed dual Coxeter complex $\widetilde{\text{Cox}}_W$, and is therefore contractible. The 3-skeleton is exactly $\widetilde{X}_{\mathcal{P}_W}$ for our chosen 3-presentation. This explains why $\widetilde{X}_{\mathcal{P}_W}$ and $\widetilde{\text{Cox}}_W$ have equivalent fundamental 2-groupoids $\pi_{\leq 2}$.

We do not propose a combinatorial method to construct higher skeletons and halfskeletons for *EW*, largely because the "diagrammatic" technology for understanding higher fundamental groupoids is undeveloped.

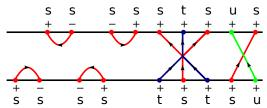
1.7. **Results.** Let (W, S) be a Coxeter system and let B_W be the corresponding Artin braid group. We now describe our presentations of ΩB_W and ΩW without any reference to topology.

Definition 1.14. Let \mathcal{B}_{diag} be the monoidal category with

(1) objects – words in $S \cup S^{-1}$, or equivalently, sequences of oriented dots on a line colored by S.

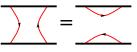
+ + - + + t s u t s s

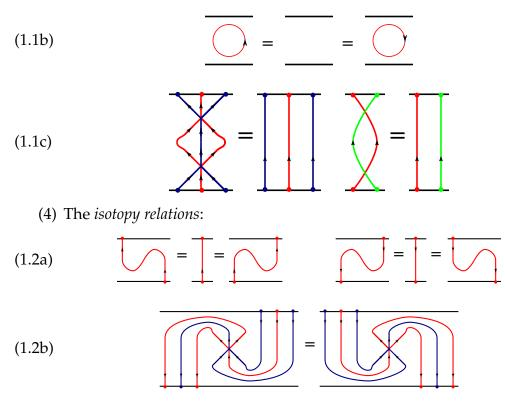
(2) morphisms – planar strip diagrams, generated by oriented cups, caps and two-colored 2m-valent vertices. (In the example below, $m_{st} = 3$ and $m_{su} = 2$. We will continue to use these to exemplify the general case. There is no generator when $m_{st} = \infty$.)



Morphisms are taken modulo the relations below. Each relation holds for any valid "coloring," i.e. any valid labeling of the edges by elements of *S*.

(3) The standard relations:





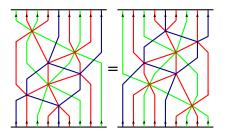
(This picture illustrates the case m = 3. We require a similar relation for any 2m-valent vertex.)

(5) The *generalized Zamolodzhikov relations*, one for each finite (standard) parabolic subgroup of rank 3:

(1.3a) Type
$$A_1 \times I_2(m)$$
:

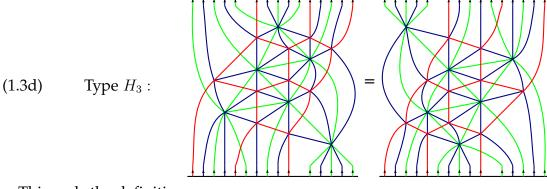
Type
$$A_3$$
:

A₃:



(1.3c) Type B_3 :

(1.3b)



This ends the definition.

Remark 1.15. The isotopy relations are equivalent to the statement that one can consider these embedded planar graphs up to isotopy.

Remark 1.16. In type A_3 , the relation (1.3b) is related to the Zamolodzhikov relation. For this reason, we call the relations in (1.3) generalized Zamolodzhikov relations.

Theorem 1.17. The obvious monoidal functor $\mathcal{B}_{diag} \to \Omega B_W$ is an equivalence of categories.

Corollary 1.18. To define a strict action of B_W on a category C is equivalent to giving the following data:

- (1) Functors F_s and F_s^{-1} for each $s \in S$.
- (2) Natural transformations $F_sF_s^{-1} \rightleftharpoons \mathbb{1}$ and $F_s^{-1}F_s \rightleftharpoons \mathbb{1}$ for each $s \in S$.
- (3) For each $s, t \in S$ with m_{st} finite, natural transformations $F_sF_tF_s... \rightleftharpoons F_tF_sF_t...;$ here each expression has length m_{st} .

This data is subject to the following conditions:

- (4) The pairs of natural transformations above are inverse isomorphisms.
- (5) The natural transformations identifying F_s^{-1} as the inverse of F_s form a biadjoint structure.
- (6) The natural transformations $F_sF_tF_s... \rightleftharpoons F_tF_sF_t...$ are cyclic with respect to this biadjoint structure.
- (7) The generalized Zamolodzhikov relations hold.

These conditions correspond to (1.1), (1.2a), (1.2b), and (1.3) *respectively.*

Note that the generalized Zamolodzhikov relations do not involve the functors F_s^{-1} at all, and can be checked without needing to fix these inverse functors and the cups and caps. Given a collection of invertible functors F_s acting on a suitably nice category (i.e. one with functorial biadjoints) and satisfying the generalized Zamolodzhikov relations, one can cook up the rest of the data.

Definition 1.19. Let W_{diag} be the category defined as in Definition 1.14, except without any orientations. In other words, objects are words in *S*, or equivalently, sequences of (unoriented) colored dots on a line. Morphisms are diagrams up to isotopy, generated by (unoriented) cups, caps, and 2m-valent vertices, modulo the unoriented versions of all the relations above.

Theorem 1.20. The obvious monoidal functor $W_{diag} \rightarrow \Omega W$ is an equivalence of categories.

There is a monoidal functor $\mathcal{B}_{\text{diag}} \to \mathcal{W}_{\text{diag}}$, which on objects sends both s^+ and s^- to s, and on morphisms sends an oriented diagram to its unoriented version. This categorifies the quotient map $B_W \to W$.

1.8. **Organization of the paper.** We have divided the paper into two parts: the purely topological, and the Coxeter-theoretic.

The first half of this paper will give an exposition of the diagrammatic approach to $\pi_{\leq 2}$ (§2), and of the modifications one can perform in the presence of symmetries in a group presentation (§3). It is independent of the rest of the paper, although some of the key examples are motivated by the Coxeter complex (see §4). The modified construction uses in some sense the concept of half-skeletons, as introduced above.

The second half of the paper begins (§4) by providing background on Coxeter groups, Coxeter complexes, and Salvetti complexes. In §5 we define a 3-presentation of the braid group, whose diagrams agree with \mathcal{B}_{diag} above, and whose 3-complex agrees with the 3-skeleton of a quotient of the Salvetti complex. The $K(\pi, 1)$ -conjecturette states that π_2 of the Salvetti complex is trivial, which implies Theorem 1.17. This chapter only requires §2, not needing the modified diagrams from §3. In §6 we define a 3-presentation of the Coxeter group, whose diagrams agree with \mathcal{W}_{diag} above. We show that its 3-complex has a 2.5-skeleton which deformation retracts to the dual Coxeter complex, as discussed in §1.6. This proves Theorem 1.20. This chapter will require the modified diagrams from §3.

The reader interested only in the braid group can safely skip §3 and §6, and can ignore any mention of half-skeletons. The reader interested only in the Coxeter group can safely skip §5.

1.9. **Applications and further directions.** The authors came to this topic in their study of Soergel bimodules [32], which provide a categorical action of the Hecke algebra of *W*. Certain complexes of Soergel bimodules (known as *Rouquier complexes*, see [28]) give braid group actions that, after localization, become Coxeter group actions. The description of strict Coxeter group actions given in this paper also gives a presentation of the monoidal category of localized Soergel bimodules, which is essential to our description of the category of Soergel bimodules [13].

Braid group actions on categories appear to be ubiquitous in modern geometric representation theory. These braid group actions are defined using the Coxeter presentation, and so the authors have typically (understandably) neglected to make these actions strict. However, many of these examples have since been proven to be strict. Examples of such braid group actions include: Bondal-Kapranov's construction of mutations on triangulated categories [4]; Broué-Michel's construction in Deligne-Lusztig theory [5]; Khovanov's homology of tangles [21]; Seidel-Thomas twists around (-2)-curves on derived categories of coherent sheaves [31] and generalizations [3]; and braid group actions via shuffling functors in highest weight representation theory. Deligne had the Bondal-Kapranov and Broué-Michel constructions

in mind as applications when he gave his criterion for a braid group action [8]. Indeed, Deligne's criterion does seem to be sufficient for many constructions.

Other categorical actions of the braid group, such as those arising in categorical actions of Kac-Moody algebras, have not yet been proven to be strict.

Occasionally one can show that a certain space of natural transformations is only one-dimensional, and can conclude that strictification data exists without being forced to provide it explicitly. This is the approach taken by Rouquier [28] and Khovanov-Thomas [22]. In these cases, it is now trivial to make the strictification data explicit. For Rouquier complexes in type *A*, an explicit approach was taken in [12].

Many categorical actions of the braid group descend to actions of the Hecke algebra on the Grothendieck group, such as those arising in highest weight representation theory. One expects these to arise from a categorical action of the Hecke algebra, which would then imply the strictness of these actions. Spherical twists such as those in [31] can be investigated using technology developed by Joseph Grant [17, 16]. In upcoming work of the first author and Grant, we will demonstrate the connection between certain actions by spherical twist and categorical Hecke algebra actions.

In type *A*, words in the braid group are themselves topological objects, and one has the notion of braid cobordisms between such words. Braid cobordisms also have a description by generators and relations due to Carter-Saito [6]: the morphisms are called *movies*, and the relations *movie moves*. Not all movies are invertible, however.

Corollary 1.21. To give a strict braid group action in type A is the same data as an action of the invertible braid cobordism category.

Proof. In fact, our description of \mathcal{B}_{diag} by generators and relations agrees with that of Carter-Saito for the invertible part of their braid cobordism category. Movie moves 3, 5, 6, and 7 correspond to the standard relations (1.1); movie moves 1, 2, and 8 correspond to the isotopy relations (1.2); and movie moves 4, 9, and 10 correspond to the Zamolodzhikov relations (1.3).

In [12], the first author and Daniel Krasner proved that the entire braid cobordism category acts on Rouquier complexes, not just the invertible part. Which other actions admit such an extension, and what corresponds to the non-invertible braid cobordisms in other types, are both interesting questions.

Finally, one should note that Theorems 1.17 and 1.20, which are stated in purely diagrammatic language, could admit purely diagrammatic proofs. This can be accomplished in a variety of special cases (e.g. Coxeter groups in type *A*, by an argument similar to the one used in [11]). However, no general diagrammatic proof currently exists.

Affine Weyl groups are Coxeter groups, but also admit another presentation, the *loop presentation*. Often, weak categorical actions of affine Weyl groups are given using the loop presentation rather than the Coxeter presentation, and thus different strictification data are required. We do not consider this (interesting) question in this paper.

Acknowledgements: We would like to thank Ruth Charney and Jean Michel for useful correspondence. The first author was supported by NSF Postdoctoral Fellowship DMS-1103862.

Part 1. Topology and diagrammatics

2. Igusa Diagrams

The goal of this chapter will be to take a cell complex X and construct, by generators and relations, a cyclic biadjoint 2-category $\Pi(X)_{\leq 2}$ which is equivalent to the fundamental 2-groupoid $\pi(X)_{\leq 2}$ of X. We assume the reader is familiar with diagrammatic interpretations of cyclic biadjoint 2-categories, for which an excellent introduction can be found in [23, 24].

The 2-morphisms in $\Pi(X)_{\leq 2}$ should be combinatorial encodings of maps $D^2 \to X$. Note that $\Pi(X)_{\leq 2}$ only depends on the 3-skeleton of X, so we may assume that X is a 3-complex. We follow the procedure described by Roger Fenn in his book [14]. First, enrich the notion of a 3-complex to make it more combinatorial, by adding a small amount of data for each cell and placing minor restrictions on attaching maps, none of which is significant up to homotopy equivalence. Given an enriched 2-complex, certain planar diagrams, *Igusa diagrams*, can be used to encode (nice) maps $D^2 \to X^2$, such as the attaching maps of the 3-cells. Finally, one lists the relations between diagrams which correspond to homotopy in an enriched 3-complex.

To any 3-presentation $\mathcal{P} = (\mathcal{S}, \mathcal{R}, \mathcal{Z})$ of a group G, one can associate a 3-complex $X_{\mathcal{P}}$ for which $\pi_1(X_{\mathcal{P}}) = G$. One can also construct the universal cover $\widetilde{X}_{\mathcal{P}} \to X_{\mathcal{P}}$ in such a way that the action of G is inherent from the cell complex structure on $\widetilde{X}_{\mathcal{P}}$. We discuss the diagrammatics for the corresponding fundamental 2-groupoids below.

Fenn's exposition is highly recommended. We give a quick summary, following sections 1.2, 2.3 and 2.4 of [14]. Fenn's discussion requires that *X* have a unique 0-cell, but it is straightforward to generalize to a cell complex with multiple 0-cells, as we do below. It is also straightforward to reorganize everything into a 2-category, with one object for each 0-cell.

Remark 2.1. This diagrammatic interpretation of $\pi(X)_{\leq 2}$ for a cell complex X is credited to Whitehead by Igusa [19, Remark following Proposition 7.4]. Subsequent papers (e.g. [25, 33, 20]) call these diagrams "Igusa pictures." It seems likely that Fenn independently discovered this diagrammatic description [14].

2.1. Cell complexes and pictorial maps.

Definition 2.2. An *(enriched) 3-complex* will be the following data.

- A set of 0-cells O.
- A set of 1-cells S, viewed as oriented edges D^1 between 0-cells. For each $s \in S$, we fix a point $\hat{s} \in \text{Int}(s)$, and let $\hat{S} = {\hat{s}}_{s \in S}$.
- A set of 2-cells \mathcal{R} , viewed as oriented disks D^2 attached along their boundary to the above oriented graph. We assume each attaching map is *pictorial*, in a

sense to be defined shortly. For each $r \in \mathcal{R}$, we fix a point $\hat{r} \in \text{Int}(r)$ and a point $\text{pt}_r \in \partial(r)$, and let $\hat{\mathcal{R}} = {\hat{r}}_{r \in \mathcal{R}}$.

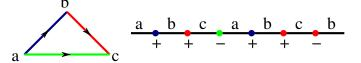
• A set of 3-cells \mathcal{Z} , viewed as oriented balls D^3 attached along their boundary to the above 2-skeleton. We assume each attaching map is *pictorial*, in a sense to be defined shortly. For each $z \in \mathcal{Z}$ we fix a point $pt_z \in \partial(z)$.

We now define diagrammatic, combinatorial ways to encode maps from $D^1 \rightarrow X^1$ and $D^2 \rightarrow X^2$.

Definition 2.3. A *line diagram* is an interval D^1 decorated as follows. A finite number of points in $Int(D^1)$ are labeled with an element of S and an orientation \pm , i.e. with an element of $S \cup S^{-1}$. In this paper we associate a color to each $s \in S$, and we refer to this labeling as a "coloring." The regions between those points are labeled with elements of O. The region to the left of a point labelled s^+ (resp. s^-) must be the source (resp. target) of the oriented edge s, and the region to the right must be the target (resp. source).

To a line diagram f we have a word w(f) in the letters $S \cup S^{-1}$, which determines the line diagram uniquely. We also have a word o(f) in the letters O. Clearly w(f)determines o(f), while o(f) determines w(f) so long as X^1 has no loops or double edges.

Example 2.4. This is an example where the 0-cells are labelled $\{a, b, c\}$ and the 1-cells are labelled $\{r, g, b\}$ for red, green and blue. We will continue this example below. We have drawn a line diagram whose word w is $brg^{-1}brr^{-1}$.



Suppose that $f: D^1 \to X^1$ is a map. It is *represented* by a given line diagram if

- For each $s \in S$, $f^{-1}(\hat{s})$ is the collection of points colored *s*.
- Each point colored s in D^1 has a neighborhood which maps homeomorphically to a neighborhood of \hat{s} . The sign on that point is + if the homeomorphism preserves orientation, and if it reverses it.

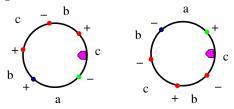
Note that each connected component of $X^1 \setminus \hat{S}$ is star-shaped and deformation retracts to a single 0-cell $o \in O$. The conditions above imply that the entire region labelled o in D^1 will map to the corresponding connected component. Also note that the endpoints $\partial(D^1)$ can not map to \hat{S} .

Definition 2.5. A map $D^1 \to X^1$ is *pictorial* if it is represented by some line diagram. A map $(S^1, \text{pt}) \to X^1$ is *pictorial* if the corresponding map $D^1 \to X^1$ is pictorial, given by identifying $\partial(D^1)$ with $\text{pt} \in S^1$.

It is easy to modify the notion of a line diagram to obtain that of a *circle diagram*, representing a map $(S^1, pt) \rightarrow X^1$. We keep track of the marked point with a tag.

One can *flip* a line or circle diagram, which will invert all the orientations, and will correspond to the obvious precomposition with the flip map $D^1 \rightarrow D^1$ or $S^1 \rightarrow S^1$.

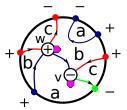
Example 2.6. This is a loop with word $g^{-1}brr^{-1}r$ based at c, and its flip $r^{-1}rr^{-1}b^{-1}g$.



Any line diagram is clearly realized by some map $D^1 \to X^1$. Any two pictorial maps $D^1 \to X^1$ with isotopic line diagrams are clearly homotopic (via a homotopy sending $\partial(D^1) \to X^1 \setminus \hat{S}$). In the definition of an enriched 3-complex, the attaching map of a 2-cell r is assumed to be pictorial, and thus has a circle diagram; the marked point $pt_r \in \partial(r)$ corresponds to the tag.

Definition 2.7. A *disk diagram* is a particular kind of oriented planar graph in the disk D^2 . Each edge of the graph is colored with some $s \in S$, and each region is labeled with some $o \in O$, compatible with the orientations on edges via a "left-handed rule." Edges may run to the boundary $\partial(D^2)$, yielding a circle diagram on the boundary (see example for orientation rules). Edges need not meet any vertices, forming circles, or arcs at the boundary. Each vertex is labelled with an element of \mathcal{R} and an orientation \pm , i.e. with an element of $\mathcal{R} \cup \mathcal{R}^{-1}$. A small circle around a vertex labelled r^+ (resp. r^-) must yield the circle diagram of r (resp. the flip of the circle diagram of r). A *disk diagram with marked points* on the boundary is exactly that, with the additional assumption that the marked points do not meet the edges.

Example 2.8. To the 1-skeleton of the previous examples we have glued a 2-cell w along $b^{-1}brr^{-1}$ (based at the 0-cell b) and another v along $gr^{-1}b^{-1}$ (based at a). Now we have constructed a map from the disk which uses w and v^{-1} .



Suppose that one takes a disk diagram and excises a neighborhood of each vertex. What remains is a colored, oriented 1-manifold embedded in the punctured disk. Suppose that $f: D^2 \to X^2$ is a map. It is *represented* by a given disk diagram if

- For each $r \in \mathcal{R}$, $f^{-1}(\hat{r})$ is the collection of vertices labeled r.
- Each vertex labeled *r* has a neighborhood which maps homeomorphically to the 2-cell *r*. The sign on the vertex is + if the homeomorphism preserves orientation, and if it reverses it.

- Let *Y* denote the disk with those neighborhoods excised. Then *Y* maps to X^1 . The remainder of these criteria address the restricted map $f_Y : Y \to X^1$.
- For each $s \in S$, $f_Y^{-1}(\hat{s})$ is the 1-manifold colored s.
- Each connected 1-manifold colored s in Y has a tubular neighborhood mapping by projection to a neighborhood of \hat{s} . The orientation of the manifold obeys the obvious rule.

Once again, these conditions imply that the remainder of the disk (i.e. *Y* minus these tubular neighborhoods) is sent to $X^1 \setminus \hat{S}$, and maps to the connected component corresponding to the label on each region.

Definition 2.9. A map $D^2 \to X^2$ is *pictorial* if it is represented by some disk diagram. A map $(S^2, \text{pt}) \to X^2$ is *pictorial* if the corresponding map $D^2 \to X^2$ is pictorial, given by collapsing the boundary to pt. This implies that the corresponding disk diagram is *closed*, i.e. its boundary has the empty word.

Any disk diagram is clearly realized by some map $D^2 \rightarrow X^2$. Any two pictorial maps $D^2 \rightarrow X^2$ which agree on the boundary and have isotopic disk diagrams are clearly homotopic relative to the boundary. In the definition of an enriched 3-complex, the attaching map of a 3-cell z is assumed to be pictorial, and thus has a closed disk diagram. One can also define the flip operation on disk diagrams, which inverts all the orientations.

Every map $D^1 \rightarrow X^1$ or $D^2 \rightarrow X^2$ is homotopic to a pictorial map (and if the boundary is already nice enough, this homotopy can be performed relative to the boundary). Any 3-complex is homotopy equivalent to a 3-complex with pictorial attaching maps. The choice of additional data needed to enrich a 3-complex is unique up to homotopy. Therefore, when studying arbitrary maps from D^2 to arbitrary 3-complexes up to homotopy, it is sufficient to study pictorial maps from D^2 to enriched 3-complexes.

For more details, see Fenn [14].

Henceforth, we will use the term *Igusa diagram* to refer to any diagram (on the line, circle, or disk) constructed above. We only consider Igusa diagrams up to isotopy. We also use the word *symbol* to refer to a vertex in a disk diagram.

2.2. Homotopy relations on diagrams. Consider a disk diagram with a sub-diskdiagram containing no symbols. This subdiagram represents a map $D^2 \rightarrow X^1$. There are two local transformations of diagrams which result in homotopic maps $(D^2, \partial D^2) \rightarrow X^1$. These are called *bridging* and *removing circles*, and they can be applied to any $s \in S$ (we have omitted the labeling of regions). We write the moves by placing an equal sign between the two diagrams. The transformation (2.2) can also be applied with the other orientation.

$$(2.1) \qquad \qquad \end{pmatrix} \qquad \left\langle \begin{array}{c} = \\ \hline \end{array} \right\rangle$$

Claim 2.10. Any two symbol-less disk diagrams which yield homotopic maps $(D^2, \partial D^2) \rightarrow X^1$ are related by a sequence of (2.1) and (2.2).

If we allow symbols, there is a new local transformation of diagrams which results in homotopic maps $(D^2, \partial D^2) \rightarrow X^2$. It is called *canceling pairs*, and can be applied to any $r \in \mathcal{R}$. In this relation, the orientations must be opposite and the tags must lie in the same region.

Together, (2.3), (2.2) and (2.1) are called the *standard relations*.

Exercise 2.11. Use (2.2) and (2.1) to prove that (2.3) is equivalent to the local move

$$(2.4)$$

Claim 2.12. Two diagrams with the same boundary represent relatively homotopic maps $(D^2, \partial D^2) \rightarrow X^2$ if and only if they are related by the standard relations.

The above claims are proven in $[14, \S 2.4]$.

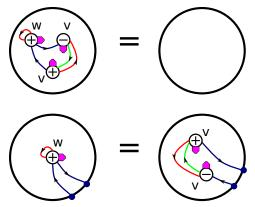
To construct a 3-complex from a 2-complex, one glues in a set \mathcal{Z} of oriented balls D^3 along maps $\partial D^3 \cong S^2 \to X^2$. The effect of adding a 3-cell $z \in \mathcal{Z}$ to X^2 is that it makes the corresponding closed diagram $(\partial z, \operatorname{pt}_z)$ nulhomotopic. The corresponding local move on disk diagrams would be to replace the diagram $(\partial z, \operatorname{pt}_z)$ with the empty diagram, or vice versa. Note that a disk diagram always represents a map whose image lies in X^2 , but this local move corresponds to a homotopy which passes through X^3 . We typically do not bother to draw the tag corresponding to pt_z on such a disk diagram, because its location on the empty boundary is irrelevant.

Alternatively, one can also consider $\partial z \cong S^2$ as a union of two copies of D^2 along a common boundary S^1 (containing the marked point pt_z). The two hemispheres would represent two (possibly non-closed) diagrams with the same boundary, and the corresponding local move would be to replace one diagram with the other. Given a closed diagram, one can obtain the two hemispheres by slicing the disk in half to form two disks, and taking the flip of one. The relation which replaces ∂_z with an

18

empty diagram and the relation which replaces one hemisphere with another are equivalent modulo the standard relations.

Example 2.13. The following two relations, which could arise from the gluing of a 3-cell, are equivalent. The attaching maps *w* and *v* come from the previous examples.



Theorem 2.14. Two diagrams with the same boundary represent relatively homotopic maps $(D^2, \partial D^2) \rightarrow X^3$ if and only if they are related by the standard relations and the new relations imposed by \mathcal{Z} .

Remark 2.15. If one glues in a new 3-cell along an attaching map $(\partial z, \text{pt}_z)$ which is already nulhomotopic, then the new relation is clearly redundant. In other words, any homotopy of maps $D^2 \rightarrow X^3$ which passes through z could have instead avoided z (though there may be no homotopy of homotopies). If two diagrams are homotopic, it is easy to deduce from the standard relations that their flips are also homotopic. Therefore, after gluing in z, gluing in a 3-cell \overline{z} along the flipped attaching map will not affect the diagrammatic calculus.

2.3. 2-categorical language. We can also draw Igusa diagrams in the planar strip $\mathbb{R} \times [0, 1]$ rather than the planar disk, and they will be called *strip diagrams*. They represent (pictorial) maps $(D^2, \text{pt}, \text{pt}) \rightarrow X^3$ with two marked points on the boundary. The same local moves as above will describe homotopy classes of such diagrams.

Definition 2.16. Let X^3 be an (enriched) 3-complex, with 0-cells \mathcal{O} , 1-cells \mathcal{S} , 2-cells \mathcal{R} , and 3-cells \mathcal{Z} . We define a 2-category $\Pi(X^3)_{\leq 2}$ as follows. The objects will be \mathcal{O} . The 1-morphisms will be generated by $s: o_1 \to o_2$ and $s^{-1}: o_2 \to o_1$, where o_1 (resp. o_2) is the 0-cell at the source (resp. target) of the oriented edge s. Thus an arbitrary 1-morphism is a compatible word in $\mathcal{S} \cup \mathcal{S}^{-1}$. The 2-morphisms $w_1 \to w_2$ between compatible words will be the set of strip diagrams constructed with the symbols r, r^{-1} for $r \in \mathcal{R}$, modulo isotopy, the standard relations, and a relation for each $z \in \mathcal{Z}$. Composition of 2-morphisms is given by vertical concatenation.

Remark 2.17. One can also phrase this definition in terms of generators and relations. The 2-morphisms are generated by oriented cups and caps for each $s \in S$, and by

symbols r and r^{-1} for each $r \in \mathcal{R}$. In addition to the standard relations and \mathcal{Z} , one imposes certain "isotopy relations." See Lauda [23] for more details.

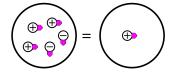
Note that oriented cups and caps give 2-morphisms $ss^{-1} \to 1$, etc. Relations (2.1) and (2.2) prove that cups and caps form inverse isomorphisms. Similarly, the symbol r gives a map from $w(r) \to 1$, and r^{-1} gives a map $1 \to w(r)$. Relations (2.4) and (2.3) prove that these are inverse isomorphisms.

This combinatorially-defined 2-category encodes everything one needs to know about $\pi_{<2}(X^3)$. In particular, the previous results immediately imply this corollary.

Corollary 2.18. There is an obvious 2-functor $\Pi(X^3)_{\leq 2} \to \pi(X^3)_{\leq 2}$, sending each object $o \in \mathcal{O}$ to the corresponding point in X^3 . This is a 2-categorical equivalence.

2.4. **Group presentations.** Let $\mathcal{P} = (\mathcal{S}, \mathcal{R})$ be a 2-presentation of a group G. The corresponding 2-complex is the *Cayley complex* $X_{\mathcal{P}}$, and is constructed in the familiar way. It has a single 0-cell, a 1-cell for each $s \in \mathcal{S}$, and a 2-cell for each $r \in \mathcal{R}$, glued in the obvious fashion along its corresponding word (see also [14, §1.2]). Note that $G \cong \pi_1(X_{\mathcal{P}})$, although the higher homotopy groups depend on the presentation chosen. Recall that a 3-presentation $\mathcal{P} = (\mathcal{S}, \mathcal{R}, \mathcal{Z})$ is a 2-presentation of G with a collection \mathcal{Z} of 3-cells; we also denote the corresponding 3-complex $X_{\mathcal{P}}$. We call the elements of \mathcal{Z} 2-relations.

Example 2.19. Suppose $G = \{e\}$ and $\mathcal{P} = (\emptyset, \mathcal{R})$, where each element of \mathcal{R} is the empty word. Then X_G will be a rosette of 2-spheres, one for each element of \mathcal{R} . When \mathcal{R} is a singleton so that $X_G \cong S^2$, the commutative group π_2 is isomorphic to \mathbb{Z} , based on a signed count of appearances of the relation symbol.



Exercise 2.20. Suppose $G = \{e\}$ and $\mathcal{P} = (\{a\}, \{a\})$. Then $X_G \cong D^2$. Show explicitly that any two disk diagrams with the same boundary are equivalent.

We can also construct a *G*-fold (universal) cover of $X_{\mathcal{P}}$, which we will denote $X_{\mathcal{P}}$. The 0-cells will be $\widetilde{\mathcal{O}} = G$, the 1-cells will be $\widetilde{\mathcal{S}} = \mathcal{S} \times G$, the 2-cells will be $\widetilde{\mathcal{R}} = \mathcal{R} \times G$, and so forth. Each 1-cell (s, g) will go from g to gs; by convention, edges correspond to right multiplication. Each 2-cell (r, g) will be attached along the edges corresponding to the word of r, beginning at the base point $g \in \widetilde{\mathcal{O}}$. The 3-cell (z, g) is glued into the closed diagram corresponding to z, with the outer region labelled g, and the other regions labeled in the only consistent way. Clearly $\widetilde{X}_{\mathcal{P}}$ comes equipped with a free action of G by left multiplication on cell names, and $\widetilde{X}_{\mathcal{P}}/G \cong X_{\mathcal{P}}$.

Claim 2.21. $\pi_1(\widetilde{X}_G) \cong \mathbb{1}$. Moreover, $\pi_n(\widetilde{X}_G) \cong \pi_n(X_G)$ for all $n \ge 2$.

Proof. This is immediate from the long exact sequence associated to the covering map. \Box

Remark 2.22. It is somewhat presumptuous to assume that, given \mathcal{P} , one knows what G is, or even how big G is. While $X_{\mathcal{P}}$ can be constructed explicitly without the set of elements of G, $\tilde{X}_{\mathcal{P}}$ can not be. When G is infinite so is $\tilde{X}_{\mathcal{P}}$, but it is locally finite so that usual topological intuition applies.

We use the following conventions for Igusa diagrams of group presentations. We do not bother to label the regions of a diagram for $X_{\mathcal{P}}$ with the unique element of \mathcal{O} . Given a disk diagram for $\widetilde{X}_{\mathcal{P}}$, the label $g \in G = \widetilde{\mathcal{O}}$ of a single region will determine the label of every other region. Moreover, having fixed a label on a single region, the color $(s,g) \in \widetilde{\mathcal{S}}$ of any edge is determined only by the color $s \in \mathcal{S}$, and similarly for symbols $(r,g) \in \widetilde{\mathcal{R}}$. We omit the redundant data, coloring edges only by $s \in \mathcal{S}$ and naming symbols by $r \in \mathcal{R}$. Thus a disk diagram for $\widetilde{X}_{\mathcal{P}}$ is the same data as a disk diagram for $X_{\mathcal{P}}$ with an arbitrary choice of label $g \in G$ for a single chosen region. Postcomposing a map $D^2 \to \widetilde{X}_{\mathcal{P}}$ with the quotient map $\widetilde{X}_{\mathcal{P}} \to X_{\mathcal{P}}$ corresponds to forgetting the label on that region.

The following example will be crucial in chapter 3.

Example 2.23. Let $\mathcal{P} = (\{s\}, \{s^2\}, \{z\})$ be a presentation for the group $G = \mathbb{Z}/2\mathbb{Z}$. The 3-cell *z* is glued in along the picture:



Then the 2-skeleton of $X_{\mathcal{P}}$ will be \mathbb{RP}^2 , and $X_{\mathcal{P}}$ will be \mathbb{RP}^3 . In particular, $\pi_2(X_{\mathcal{P}})$ is trivial.

To construct $\widetilde{X}_{\mathcal{P}}$, we take two points, add two edges to get S^1 , add two disks to get S^2 , and add two 3-cells to get S^3 . This is the 3-skeleton of $S^{\infty} \cong EG$ in its usual construction.

Let *Y* denote the 2-skeleton of $\widetilde{X}_{\mathcal{P}}$ with only a single 3-cell added, so that $Y \cong D^3$. We think of *Y* as the "2.5-skeleton" of *EG*. To obtain $\widetilde{X}_{\mathcal{P}}$ from *Y*, one attaches a 3-cell which is redundant in the sense of Remark 2.15. Therefore, *Y* and $\widetilde{X}_{\mathcal{P}}$ have the same category $\Pi_{\leq 2}$. Of course, *Y* does not admit a free action of *G*, but it has other advantages. For instance, *Y* deformation retracts to a pole between the two 0-cells, which is the (completed) dual Coxeter complex of *G*.

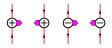
3. MODIFIED FENN DIAGRAMS

The Coxeter presentation has a number of natural symmetries, and we wish to exploit them in order to simplify our diagrammatic description of ΩW . In this chapter we develop some general machinery which yields simpler diagrammatics for special kinds of 3-presentations.

Suppose that (S, \mathcal{R}) is a group presentation, where $s^2 \in \mathcal{R}$ for some $s \in S$. There is a particular 3-cell one can glue in, which will cause s and s^{-1} to be canonically isomorphic, and this allows us to ignore the orientations on the strands colored s

in diagrams for $X_{\mathcal{P}}$. Heuristically, these *s*-unoriented diagrams depict $\Pi_{\leq 2}$ for some deformation retract of a "2.5-skeleton" of $\widetilde{X}_{\mathcal{P}}$, as in Example 2.23. In similar fashion, we describe a modification adapted to rotational and flip symmetries in relations, such as in the braid relation.

3.1. Modified diagrammatics for involutions. First let us consider diagrams for $\mathcal{P} = (\{s\}, \{s^2\})$, so that $X_{\mathcal{P}} \cong \mathbb{RP}^2$ and $\widetilde{X}_{\mathcal{P}} \cong S^2$. The relation s^2 allows us to draw bivalent vertices which look like this.



The sign on the symbol is determined by the orientations of the strands, but the location of the tag is not. Therefore, the bivalent vertex gives two natural maps $s \rightarrow s^{-1}$, depending on the placement of the tag, and two natural maps the other direction.

Using (2.3) and (2.4) we have

We now add a 3-cell z_s to obtain the higher presentation $\mathcal{P} = (\{s\}, \{s^2\}, \{z_s\})$, and temporarily write $\widetilde{X} = \widetilde{X}_{\mathcal{P}}$ and $X = X_{\mathcal{P}}$. The new 3-cell is meant to kill $\pi_2(\mathbb{RP}^2)$, and in \widetilde{X} to kill $\pi_2(S^2)$. If we attach two bivalent vertices together so that the tags do not cancel, this represents the map that z_s is glued into. Thus we have a new relation:

Splitting a new 3-cell into hemispheres, we obtain the equivalent relations:

$$(3.4) \qquad \qquad \textcircled{\Rightarrow}= \textcircled{\Rightarrow} \qquad \textcircled{\Rightarrow}= \textcircled{\Rightarrow}$$

We may introduce a new symbol: a bivalent vertex without a tag. This symbol is set equal to the bivalent vertex with either placement of the tag. Now (3.2) becomes

$$(3.5) \qquad \qquad \bigoplus_{i=1}^{O} = 1$$

Thus the bivalent vertex gives a (canonical) isomorphism between s and s^{-1} .

Exercise 3.1. Any closed diagram for $X_{\mathcal{P}}$ is equal to the empty diagram. In other words, $\pi_2(X_{\mathcal{P}}) = 1$. The topological statement is obvious: find a diagrammatic proof.

Now let $\mathcal{P} = (S, \mathcal{R}, \mathcal{Z})$ be any 3-presentation, and let $s \in S$ be such that $s^2 \in \mathcal{R}$ and $z_s \in \mathcal{Z}$ for z_s as above. The same arguments as above show that we may ignore the tag on the bivalent vertex associated to s. Moreover, the bivalent vertices of either sign form inverse isomorphisms between s and s^{-1} , and we wish to use them to canonically identify the two objects. Given any Fenn diagram we may forget the orientation data associated to s to get an *s*-unoriented Fenn diagram. In particular, each relation has an *s*-unoriented symbol. Let \overline{s} denote a point s without an orientation.

Definition 3.2. Suppose that $\mathcal{P} = (S, \mathcal{R}, \mathcal{Z})$ is a 3-presentation containing (s, s^2, z) . Let $\Pi(X_{\mathcal{P}}, s)_{\leq 2}$ be the 2-category with a single object, defined as follows. The 1-morphisms are generated by $S' \cup (S')^{-1} \cup \{\overline{s}\}$, where $S' = S \setminus \{s\}$. The 2-morphisms are generated by the *s*-unoriented symbols of $\mathcal{R}' \cup (\mathcal{R}')^{-1}$, for $\mathcal{R}' = \mathcal{R} \setminus \{s^2\}$, and thus correspond to *s*-unoriented disk diagrams. The relations are generated by $\mathcal{Z} \setminus \{z_s\}$, as well as the usual Fenn relations for oriented parts of the diagram and the *unoriented Fenn relations* for *s*:

There is a natural 2-functor $\Pi(X_{\mathcal{P}})_{\leq 2} \to \Pi(X_{\mathcal{P}}, s)_{\leq 2}$. It sends both s and s^{-1} to \overline{s} . It sends the bivalent vertex corresponding to s^2 to the identity map of \overline{s} . To every disk diagram without bivalent vertices, it forgets the orientation data associated to s. It is easy to show that this 2-functor is an equivalence. Given any s-unoriented disk diagram, and any choice of orientations of s on the boundary, one may choose a disk diagram by placing orientations on \overline{s} -strands willy-nilly, and adding bivalent vertices whenever necessary for consistency. While there are multiple such diagrams, they are all equal in $\Pi(X_{\mathcal{P}})_{\leq 2}$.

If \mathcal{P} contains (s, s^2, z_s) for multiple distinct involutions in \mathcal{S} , there is no obstruction to forgetting the orientations on multiple colors at once. We write $\Pi(X_{\mathcal{P}})_{\leq 2}^{\text{un-or}}$ for the 2-category where every such orientation is ignored.

The case of $X_{\mathcal{P}}$ can be treated in the same way. One must glue in a copy of z_s for every possible region labeling. As before, diagrams for $\widetilde{X}_{\mathcal{P}}$ will be *s*-unoriented disk diagrams with a label in a single region.

Remark 3.3. Here is a heuristic topological understanding of unoriented diagrams, at least for $\widetilde{X}_{\mathcal{P}}$. As in Example 2.23, let $Y \cong D^3$ be the 2.5-skeleton of S^{∞} , which has two 0-cells 1 and s, two 1-cells (s, 1) and (s, s), two 2-cells $(s^2, 1)$ and (s^2, s) , and a single 3-cell $(z_s, 1)$. One can construct a new "unoriented" cell complex $Y^{\text{un-or}}$, consisting of two 0-cells 1 and s, and a single unoriented 1-cell \overline{s} between them. We think of \overline{s} as a pole inside $Y \cong D^3$. Clearly $Y^{\text{un-or}} \subset Y$ is a deformation retract, under a retract sending both edges (s, 1) and (s, s) to \overline{s} .

Similarly, suppose that $(s, s^2, z_s) \subset \mathcal{P}$ for a general 3-presentation. After constructing $\widetilde{X}_{\mathcal{P}}^1$, one can repeat the above construction for each coset $\{x, xs\} \in G$ to obtain a 3-complex Y_1 which deformation retracts to a 1-complex $Y_1^{\text{un-or}}$. In $Y_1^{\text{un-or}}$, x and xsare connected by a single edge (\overline{s}, x) . The attaching maps of other 2-cells in \mathcal{R} can be deformed to lie on $Y_1^{\text{un-or}}$, and similarly for the other 3-cells in \mathcal{Z} , yielding a deformation retract $Y^{\text{un-or}}$ of a 2.5-skeleton Y of $\widetilde{X}_{\mathcal{P}}$. We think of unoriented diagrams as describing maps to $Y^{\text{un-or}}$ (even though Fenn diagrams for $Y^{\text{un-or}}$ are actually quite different). There is no reasonable $\mathbb{Z}/2\mathbb{Z}$ action on Y or $Y^{\text{un-or}}$ whose quotient has $\pi_1 = G$, so we do not use this heuristic when thinking about $X_{\mathcal{P}}$, only $\widetilde{X}_{\mathcal{P}}$.

3.2. **Rotational invariance and flip invariance.** When a relation does not have rotational invariance, there is no need to keep track of the tag on the corresponding symbol in a Fenn diagram. The location of the tag can be deduced from the edge coloring. When a relation does have rotational invariance, the tag is not redundant. However, if an appropriate 3-cell is glued in, all possible locations of the tag will be set equal, and the tag will become redundant. An exactly analogous procedure will work to make the sign on a symbol redundant when a relation has flip invariance. We will use specific examples to illustrate general principles, because it is hard to draw a general example.

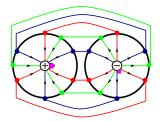
First consider $\mathcal{P} = (\{r, g, b\}, \{w = rgbrgbrgb\})$. The symbol for *w* can be rotated by 120 degrees and 240 degrees to give a morphism with the same boundary. This is a different morphism because the tag is in the wrong place.



If we set two of these to be equal by gluing in a 3-cell, then the third will be equal as well. In general, if *w* is invariant under rotation by θ then setting *w* equal to $\theta(w)$

24

will also set it equal to $n\theta(w)$ for any $n \in \mathbb{Z}$. The 3-cell z_w would be glued in along the following closed diagram, which is a "mismatched pair."



Once this 3-cell is glued in, one need not draw the tag on this symbol any longer. There are only three valid locations for the tag (it must be before r and after b), and they all give equal 2-morphisms.

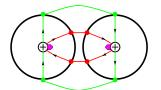
In the previous section, we had to construct a new 2-category which equated two canonically isomorphic objects. In this section, we are not changing the category, but are merely using a notational convenience, using one symbol to represent several distinct symbols which happen to be equal.

The case of $X_{\mathcal{P}}$ can be treated in the same way. One must glue in a 3-cell as above for every possible region labeling.

Remark 3.4. As in Remark 3.3, there is a topological heuristic for the new diagrammatic calculus. Suppose that \mathcal{P} contains $(\{r, g, b\}, \{w = rgbrgbrgb\}, z_w)$ as above. For any $x \in G$ there are three different 2-cells being glued to the same $S^1 \subset \widetilde{X}_{\mathcal{P}}$: (w, x), (w, xrgb) and (w, xrgbrgb). Fixing the same base point in S^1 for all three, they are $(w, x), (\theta(w), x)$ and $(\theta^2(w), x)$. One can visualize this part of the 2-skeleton as a stack of pancakes, glued together along their rim. The 3-cell (z_w, x) fills in the gap between the first two pancakes, while the 3-cell $(z_w, xrgb)$ fills in the gap between the second and third pancakes. With these two 3-cells glued in, the result is a copy of D^3 . Therefore the last 3-cell $(z_w, xrgbrgb)$ would be redundant, and we need not glue it in. Ignoring this 3-cell (for each x) one obtains the "2.66-skeleton" of $\widetilde{X}_{\mathcal{P}}$ (we continue to call it the 2.5-skeleton), and it deformation retracts to a central D^2 pancake-shaped slice. This central slice is what the tagless symbol is meant to represent.

The reader can deduce the rest of the analogy. Unlike Remark 3.3, replacing $X_{\mathcal{P}}$ with the deformation retract of its 2.5-skeleton does not change the 1-skeleton, which is why one need not change the objects in the category.

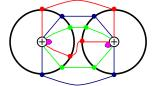
Now consider $G = (\{r, g\}, \{w = rgg^{-1}r^{-1}\})$. It lacks any rotational symmetry, but it does have a flip symmetry: the symbol for w and some rotation of the opposite orientation of w have the same boundary. We can glue in a 3-cell z_w along a "mismatched pair."



Once this 3-cell is glued in, one need not keep track of the sign on the symbol any longer.

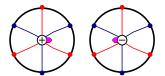
Of course, the relation $w \in \pi_1(X_P)$ is already nulhomotopic even in X_P^1 , as any relation with flip symmetry will be! This restricts the notion of flip symmetry to unusual presentations.

Flip symmetry becomes more interesting for unoriented Fenn diagrams. Suppose that $\mathcal{P} = (\{r, g, b\}, \{r^2, g^2, b^2, rgbrbg = w\}, \mathcal{Z})$ and that \mathcal{Z} contains the 3-cells which allow for unoriented diagrams as in the previous section. The unoriented symbol for *w* has no rotational symmetry, but it does have flip symmetry.



Without this 3-cell added as a relation, a diagram with boundary rgbrbg could be either w_+ or a rotated w_- . This 3-cell would set them equal. For this example it is not terribly meaningful to say that we can remove the \pm decoration on w, because one must keep the tag, and the sign can be deduced from the tag. The following example combines all three modifications, and gives a situation where removing the sign does have a noticeable effect.

Example 3.5. Consider the Coxeter presentation $(\{s,t\},\{s^2,t^2,stst^{-1}s^{-1}t^{-1}\})$. Now, glue in the 3-cells for each generating involution, so we may work with unoriented diagrams. Then glue in a 3-cell for rotational invariance. At this point, the following two diagrams do not represent the same 2-morphism (tags included for clarity).



Gluing in one more 3-cell for flip symmetry, we can ignore the sign on the symbol, and draw the 2-morphism unambiguously as a 6-valent vertex.



Example 3.6. Let \mathcal{P} be the 3-presentation of the previous example. What is $X_{\mathcal{P}}$? It is more complicated than it looks, because each cell appears 6 times, once for each element of W.

We begin with six 0-cells. Instead of labeling them by elements of W, let us mentally arrange them as a hexagon and label them by numbers modulo 6, as on a 6hour clock. We then glue in twelve 1-cells (six for *s* and six for *t*). These connect each neighboring pair of 0-cells with two edges, yielding six copies of S^1 welded into a hexagonal loop. Next, the relations in Q attach twelve 2-cells (six of each), two glued into each copy of S^1 . This yields six copies of S^2 welded into a loop. Then we glue in the "orientation 3-cells", twelve of them, two glued into each copy of S^2 . This yields six copies of S^3 welded into a loop. However, six of the twelve 3-cells are redundant: after a 3-cell has turned S^2 into D^3 , the other 3-cell will have a nulhomotopic attaching map. Ignoring these six redundant 3-cells, we have six copies of D^3 welded into a loop. This space deformation retracts to the 1-skeleton of Cox (to be defined in §4.3), which is just (the boundary of) a hexagon.

Now we glue in six 2-cells, for the braid relation. It may help the reader to think that three of these are glued in clockwise, and three counter-clockwise, but the underlying topological space does not care about such intricacies. The result is a stack of 6 hexagonal pancakes (labeled by the numbers modulo 6), glued along their boundary.

Next we glue in the six 3-cells for rotational invariance. One such 3-cell forms a cobordism between pancake 0 and pancake 2, another between 2 and 4, and another between 4 and 0; the three remaining 3-cells go between pancakes 5 and 3, pancakes 3 and 1, and pancakes 1 and 5. Clearly one of the even 3-cells and one of the odd 3-cells is redundant.

Finally, we glue in six 3-cells for flip invariance. One such 3-cell forms a cobordism between pancake 0 and pancake 3, another between 1 and 4, another between 2 and 5, another again between 3 and 0, and so forth. At this point, after gluing in one flip 3-cell, the remaining ones are redundant.

Ignoring the redundant 3-cells, we glue in five 3-cells to fill the gaps between the six pancakes. The result is a big blob of pancake batter, which clearly flattens into a single solid hexagon. In other words, this space (minus the redundant 3-cells) deformation retracts to the 2-skeleton of \widetilde{Cox} , a solid hexagon.

Part 2. Coxeter groups and braid groups

4. COXETER GROUPS AND TOPOLOGY

In this chapter we give some background information on Coxeter groups, their Artin braid groups, and some associated topological spaces.

4.1. **Coxeter groups.** Fix a set S, and for each pair $s \neq t \in S$ fix an element $m_{st} \in \mathbb{Z}_{>2} \cup \{\infty\}$. The Coxeter group W is defined by its *Coxeter presentation* $(S, Q \cup B)$,

where the quadratic relations are

$$\mathcal{Q} = \{s^2\}_{s \in \mathcal{S}}$$

and the braid relations are

$$\mathcal{B} = \{b_{s,t}\}_{s \neq t \in \mathcal{S}} \text{ for } b_{s,t} = \underbrace{sts \dots t^{-1}s^{-1}t^{-1}}_{m_{st}}.$$

There is no braid relation when $m_{st} = \infty$. There is only one braid relation for each pair $s, t \in S$; we will not redundantly use both $b_{s,t}$ and $b_{t,s}$. The corresponding Artin braid group B_W has presentation (S, B). We let $B_W^+ \subset B_W$ denote the monoid of *positive braids*, which is the monoid with the same presentation (S, B).

We assume that S is finite, though this is not strictly necessary for our arguments. We let r = |S| be the *rank* of W. Let ℓ denote the length function.

For a subset $I \subset S$, there is a parabolic subgroup $W_I \subset W$ generated by $s \in I$. It is also a Coxeter group, with presentation $(I, Q_I \cup B_I)$. When there exists a partition $S = I_1 \coprod I_2$ such that $m_{st} = 2$ for all $s \in I_1$ and $t \in I_2$, then $W \cong W_{I_1} \times W_{I_2}$, and we say that W is *reducible*. When W_I is finite, we say that I is *finitary*, and we let w_I denote the longest element of W_I .

A Coxeter group of rank 2 is determined by $m = m_{st}$, and is said to be of type $I_2(m)$. It is finite unless $m = \infty$. The group $I_2(2)$ is the reducible group $A_1 \times A_1$. There is a classification of all finite Coxeter groups. The finite Coxeter groups of rank 3 are types A_3 , B_3 , H_3 and the reducible types $A_1 \times I_2(m)$ for $m < \infty$.

For an element $w \in W$, we will use an underline $\underline{w} = s_1 s_2 \cdots s_d$ to indicate an expression for w in terms of S. If we need to differentiate between two expressions for w we will write \underline{w}_1 and \underline{w}_2 . We say that \underline{w} is *reduced* if $d = \ell(w)$. Given $w \in W$, a choice of reduced expression \underline{w} will also yield an element \widetilde{w} of B_W^+ , independent of the reduced expression chosen. We call this the *positive lift* of w to B_W .

See Humphreys [18] for more details.

4.2. The Coxeter complex. To a Coxeter system (W, S) one may associate a simplicial complex, the *Coxeter complex* |(W, S)|, as follows:

- (1) Choose an arbitrary total order on S.
- (2) Color the *r* faces of the (r-1)-simplex by S, matching the lexicographic order on faces to the total order on S; call the resulting simplex Δ .
- (3) Take one copy Δ_w of Δ for each $w \in W$.
- (4) Glue Δ_w to Δ_{ws} along the face colored by s, for all $w \in W$ and $s \in S$. There is only one possible gluing which preserves the orientation.

The result is a connected (r - 1)-dimensional simplicial complex with simplices of maximal dimension labelled by W and codimension one simplices (or *walls*) colored by S. Moreover, W acts on |(W, S)| by automorphisms preserving the coloring of walls.

If one chooses a different total order on S, one obtains the same complex with different orientations. We do not care about the simplicial orientations in the Coxeter

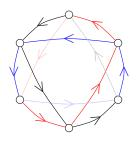
complex (or in any of the other complexes we construct in this chapter; the avid reader may fill in the details). In the examples below we will draw orientations on the walls; these orientations have nothing to do with the simplicial orientations, but instead record the Bruhat order on *W*.

Example 4.1. Let W be a finite subgroup of the orthogonal group O(V) of a Euclidean vector space V of dimension r, and assume W is generated by reflections and acts irreducibly. Let T denote the subset of W of elements which act as reflections on W. Consider the space

$$U := V - \bigcup_{t \in T} V^t$$

obtained from V by deleting all reflecting hyperplanes. Then W acts simply transitively on the connected components of U. If one fixes a connected component C of U, then \overline{C} is a simplicial cone, and (W, S) is a Coxeter system of rank r, where S denotes the set of reflections in the walls of \overline{C} . If one intersects \overline{C} with the unit sphere in Vthen one obtains a closed subset Δ homeomorphic to an (r-1)-simplex, whose faces are colored by S. The W-translates of $\{w\Delta \mid w \in W\}$ give a triangulation of the unit sphere, giving a realization of the Coxeter complex. In fact, all Coxeter complexes associated to finite Coxeter systems can be realized in this way.

Example 4.2. As for any finite rank 3 Coxeter system, the Coxeter complex for $A_1 \times A_1 \times A_1$ is a triangulation of the sphere. The triangles are labeled by $w \in W$. The triangle closest to the reader is labeled with the identity, and the triangle furthest is the longest element. We place orientations on edges such that going from the left side of an edge to the right side will increase the length of $w \in W$ by 1.



Given $x, y \in W$, a gallery from x to y in the Coxeter complex |(W, S)| is a path between the simplices corresponding to x and y, which does not meet any simplex of codimension ≥ 2 . We regard two galleries as equivalent if they visit the same simplices in the same order. A gallery from x to y is minimal if it crosses the least number of walls amongst all galleries from x to y. Giving a gallery from x to y is the same thing as giving an expression for $x^{-1}y$. Indeed, a gallery is determined uniquely by the ordered list of walls crossed in the path from x to y. A gallery from x to y corresponding to an expression $st \cdots u$ for $x^{-1}y$ is minimal if and only if $st \cdots u$ is reduced. 4.3. The Dual Coxeter complex. For our purposes it will be more convenient to use the *dual Coxeter complex*, which is the CW-complex $|(W, S)|^{\vee}$ dual to |(W, S)|. It has a 0-cell for each $w \in W$, and a gallery in the Coxeter complex corresponds to a path in the 1-skeleton of the dual Coxeter complex.

Let *C* be any face of codimension k < r in |(W, S)|. One can label *C* by the rank k subset $I \subset S$, consisting of the colors on the walls which contain that face. Then there is a face labeled by *I* if and only if *I* is finitary. Moreover, the (r - 1)-simplices containing such a face *C* are labeled by elements of *W* forming a coset in W/W_I .

Hence one can construct $|(W, S)|^{\vee}$ as follows:

- (1) Take a 0-cell for each $w \in W$.
- (2) Attach a 1-cell from x to xs, when xs > x.
- (3) Attach a 2-cell between the two minimal galleries from x to $xw_{s,t}$, when $m_{s,t}$ is finite and x is a minimal length coset representative.
- (4) . . .

Let us elaborate upon the inductive step. Fix any coset C in W/W_I for I finitary of rank k. Consider the cells whose closure only contains 0-cells corresponding to elements in C. After the k - 1-st step, the union of these cells will be homeomorphic S^{k-1} . The k-th step is to glue in a k-cell and obtain D^k instead. As |(W, S)| is (r - 1)dimensional, this process ends after (r - 1) steps.

One can also form the *completed dual Coxeter complex*, which includes the *r*-th step above. We denote it by $\widetilde{\text{Cox}}$. It differs from $|(W, S)|^{\vee}$ in a single *r*-cell when *W* is finite, and does not differ otherwise. In the finite case, $\widetilde{\text{Cox}}$ gives a CW-complex structure for the unit ball in Euclidean space, rather than the unit sphere.

Example 4.3. When W is a finite dihedral group of size 2m, Cox is the solid 2m-gon.

Exercise 4.4. Suppose that $W = W_1 \times W_2$ is a product of two other Coxeter groups. Show that $\widetilde{\text{Cox}}_W \cong \widetilde{\text{Cox}}_{W_1} \times \widetilde{\text{Cox}}_{W_2}$, compatibly with the CW structure.

Proposition 4.5. *The completed dual Coxeter complex Cox is contractible.*

Proof. By the exercise above, we may assume that W is irreducible. When W is infinite, the result follows from the contractibility of the Coxeter complex (see e.g. [1, Theorem 4.127]). When W is finite, the completed dual Coxeter complex is a unit ball.

The (completed) dual Coxeter complex Cox does have an action of W, which acts by left multiplication on 0-cells. However, this action is not free, and the quotient does not inherit a nice CW-complex structure. The dihedral group acting on the regular 2m-gon provides a familiar example. Thus \widetilde{Cox} does not provide a good CWcomplex model for EG. Instead, the (3-dimensional) model we construct in chapter 6 will contain (the 3-skeleton of) \widetilde{Cox} as a deformation retract. 4.4. The Salvetti complex. The completed dual Coxeter complex has one *k*-cell for each pair (I, C), where *I* is finitary of rank *k*, and *C* is a coset of W/W_I . Suppose we place an equivalence relation on \widetilde{Cox} , identifying any two *k*-cells (I, C) and (I, C'). The quotient is still a CW-complex, having a single *k*-cell for each finitary $I \subset S$. For instance, there is a single 0-cell, a 1-cell for each $s \in S$, and a 2-cell for each pair $s \neq t \in S$ with $m_{s,t} < \infty$. We call this CW-complex $|B_W|$.

Similarly, one can construct a *W*-fold cover of this CW-complex, called the *Salvetti* complex Sal. It has one *k*-cell for each pair (I, w), with $w \in W$ and $I \subset S$ finitary of rank *k*. The *k*-cell (I, w) is glued in such a way that it contains 0-cells labeled by wu for $u \in W_I$.

Note that the Salvetti complex is different from Cox, despite having the same 0cells, and $|B_W|$ is different from the quotient of $\widetilde{\text{Cox}}$ by the action of W described above.

Example 4.6. Consider type A_1 . Then $Cox \cong D^1$ is an interval connecting two 0-cells 1 and *s*. The complex Sal $\cong S^1$ has two 1-cells connecting the 0-cells 1 and *s*. The quotient \widetilde{Cox}/W is also an interval, folded in half. Meanwhile $|B_W| \cong S^1$ identifies the endpoints of the interval, or wraps the Salvetti complex in half.

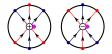
We have already discussed the $K(\pi, 1)$ -conjecture in some detail in the introduction §1.5. It is clear that $\pi_1(|B_W|) \cong B_W$. The $K(\pi, 1)$ -conjecture states that all higher homotopy groups vanish; the $K(\pi, 1)$ -conjecturette states that $\pi_2(B_W) = 0$. The $K(\pi, 1)$ -conjecturette is known for all Coxeter groups W, thanks to work of Digne-Michel [10].

For more information on the $K(\pi, 1)$ -conjecture and a list of cases where it is known, see the survey paper [27].

5. DIAGRAMMATICS FOR BRAID GROUPS

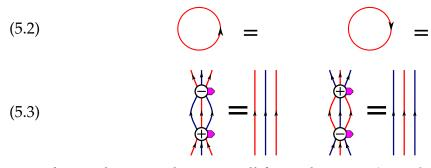
In §4.4 we have already described the CW-complex $|B_W|$. We now seek to describe $\pi(|B_W|)_{\leq 2}$ diagrammatically.

Definition 5.1. Let $\mathcal{B}^{\text{diag}}$ denote $\Pi(X_{\mathcal{P}})$ for the 3-presentation $\mathcal{P} = (\mathcal{S}, \mathcal{B}, \mathcal{Z})$ below. The presentation $(\mathcal{S}, \mathcal{B})$ agrees with the presentation of the braid group given in §1.6. Therefore, an object in $\Pi(X_{\mathcal{P}})$ is a word in the letters $\mathcal{S} \cup \mathcal{S}^{-1}$. The morphisms are generated by oriented cups and caps, as well as $2m_{st}$ -valent vertices as pictured below, whenever $m_{st} < \infty$ for the two colors present.



These morphisms satisfy the Fenn relations:





Remark 5.2. There is only one 2-cell for each pair $s \neq t \in S$ with $m_{s,t} < \infty$. The two different kinds of 2m-valent vertices are the two orientations of the corresponding symbol. Both the tag and the orientation on the symbol can be determined from the coloring and orientation on the strands, so we do not draw them in our diagrams henceforth.

In addition, for any three colors forming a finite parabolic subgroup, there is a single 3-cell in \mathcal{Z} . The corresponding relation is the generalized Zamolodzhikov equation, given in (1.3).

By now, it is clear that Theorem 1.17 is equivalent to the $K(\pi, 1)$ -conjecturette, and is thus proven.

6. DIAGRAMMATICS FOR COXETER GROUPS

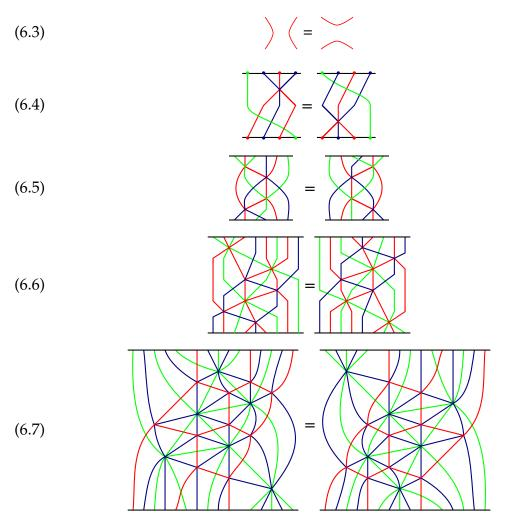
Let (W, S) be a Coxeter group, with the usual presentation $(S, Q \cup B)$. Let Cox be its completed dual Coxeter complex.

Definition 6.1. A *standard diagram* for W, will be a diagram with unlabeled regions, unoriented edges colored by $s \in S$, and (untagged, unoriented) 2m-valent vertices which alternate between edges colored s and t for which $m_{st} = m < \infty$. A *labeled standard diagram* is a standard diagram with a single region labeled by an element of W.

As noted previously, it is equivalent to give a label in W for a single region, and to consistently label each region by an element of W, such that two regions separated by an edge s differ by that element in W.

Definition 6.2. Let W^{diag} denote the monoidal category whose objects are generated by $s \in S$, and whose morphisms are given by standard diagrams modulo isotopy and the following relations (the Fenn relations and the Zamolodzhikov relations).

32



Let $\widetilde{W}^{\text{diag}}$ denote the 2-category whose objects are elements of W, and whose 2-morphisms are labeled standard diagrams, modulo the relations above.

In §3 it is explained how to add 3-cells to a presentation in order to simplify diagrammatics in the presence of involutions and symmetries.

Definition 6.3. Let $\mathcal{P} = (\mathcal{S}, \mathcal{Q} \cup \mathcal{B}, \mathcal{Z} \cup \mathcal{M})$ be the following 3-presentation, extending the usual presentation of W, which we call the *Coxeter 3-presentation*. The Zamolodzhikov 3-cells \mathcal{Z} are the same as in the previous chapter. The "diagram-simplifying" 3-cells \mathcal{M} consist of:

- one 3-cell z_s for each generating involution $s \in S$, as in (3.3);
- one 3-cell for each braid relation $(st)^m = 1$ accounting for rotational symmetry;
- one 3-cell for each braid relation $(st)^m = (ts)^m = 1$, accounting for flip symmetry.

The 3-cells accounting for rotational and flip symmetry were described in §3.2.

Remark 6.4. As discussed in §3.2, the braid relation does not admit rotational or flip symmetry until one accounts for the fact that the generators are involutions.

The following proposition is obvious from the definitions.

Proposition 6.5. $\widetilde{\mathcal{W}}_{diag}$ is isomorphic (not just equivalent) to $\Pi(\widetilde{X}_{\mathcal{P}})_{\leq 2}^{un-or}$ as 2-categories.

Now we restate and prove one of our main theorems from the introduction.

Theorem 6.6. The obvious functor $W^{diag} \to \Omega W$ is an equivalence of categories.

Proof. It is enough to prove that $\pi_2(\widetilde{X}_{\mathcal{P}}) = 0$. This follows from the lemma below. \Box

Lemma 6.7. By removing redundant 3-cells from $\widetilde{X}_{\mathcal{P}}$, one obtains a space which will deformation retract to the 3-skeleton of \widetilde{Cox} . In other words, $\widetilde{X}_{\mathcal{P}}$ is homotopy equivalent to $\widetilde{Cox}^3 \vee S^3 \vee \cdots \vee S^3$.

Example 3.6 illustrates the basic idea of this proof.

Proof. We prove this lemma in steps. At the *k*-th step, we construct a sub-complex $\widetilde{X}^{(k)}$ of $\widetilde{X}_{\mathcal{P}}$ by choosing certain cells to include. The sub-complex $\widetilde{X}^{(k)}$ is not the *k*-skeleton, though it will contain all *k*-cells of $\widetilde{X}_{\mathcal{P}}$ when k < 3. We show that $\widetilde{X}^{(k)}$ deformation retracts to $\widetilde{\operatorname{Cox}}^k$. In particular, up to homotopy equivalence, we can construct $\widetilde{X}^{(k+1)}$ by gluing higher cells to $\widetilde{\operatorname{Cox}}^k$ instead of $\widetilde{X}^{(k)}$. For k = 3, the difference between $\widetilde{X}^{(3)}$ and $\widetilde{X}_{\mathcal{P}}^3$ will consist entirely of redundant 3-cells. Both $\widetilde{\operatorname{Cox}}$ and $\widetilde{X}_{\mathcal{P}}$ have the same 0-skeleton, so we begin with $\widetilde{X}^{(0)} = \widetilde{X}_{\mathcal{P}}^0$.

Now consider a single $s \in S$, and its parabolic subgroup $W_s \subset W$. By gluing in the 1-cells, 2-cells, and 3-cells corresponding to the sub-presentation (s, s^2, z_s) , one obtains a copy of S^3 for each coset of W_s in W (see §3.1). One of the 3-cells is redundant, and excising it one obtains a copy of D^3 for each coset. Each D^3 will deformation retract to a single edge between the two 0-cells, which can be thought of as an *s*-colored edge in $\widetilde{\text{Cox}}^1$. Thus if we take $\widetilde{X}^{(0)}$ and add both 1-cells, both 2-cells, and one 3-cell of (s, s^2, z_s) for each $s \in S$, we obtain a space $\widetilde{X}^{(1)}$ which deformation retracts to $\widetilde{\text{Cox}}^1$.

Now consider a single pair $s, t \in S$ with $m = m_{s,t} < \infty$, and its parabolic subgroup $W_{s,t} \subset W$. Let $b_{s,t}$ denote the braid relation inside \mathcal{B} , $r_{s,t}$ denote the rotation 3-cell inside \mathcal{M} , and $f_{s,t}$ denote the flip 3-cell inside \mathcal{M} . Each coset of $W_{s,t}$ in W corresponds to a hollow 2m-gon in \widetilde{Cox}^1 (or something which deformation retracts to a hollow 2m-gon in $\widetilde{X}^{(1)}$). Gluing in the 2-cells corresponding to $b_{s,t}$, each coset will look like 2m disks, each glued along their boundary to a common S^1 . One can visualize this as an amalgamation of 2m - 1 copies of S^2 , where the southern hemisphere of the *i*-th copy is identified with the northern hemisphere of the i + 1-st copy. There are a total of 4m 3-cells corresponding to $r_{s,t}$ and $f_{s,t}$ (2m of each), each of which gives

a cobordism between two different disks. One can choose 2m - 1 such 3-cells to fill in the 2m - 1 copies of S^2 , yielding a cell complex structure on D^3 . The remaining (2m + 1) 3-cells are all redundant, and we do not include them in $\widetilde{X}^{(2)}$. This copy of D^3 for each coset will deformation retract to a single solid 2m-gon, which is a 2cell in $\widetilde{\text{Cox}}^2$ corresponding to $W_{s,t}$. Thus if we take $\widetilde{X}^{(1)}$ and add all 2m 2-cells and 2m - 1 3-cells of $(b_{s,t}, \{r_{s,t}, f_{s,t}\})$ for each $s, t \in S$ with $m_{s,t} < \infty$, we obtain a space $\widetilde{X}^{(2)}$ which deformation retracts to $\widetilde{\text{Cox}}^2$.

Now consider a single triple $s, t, u \in S$ whose parabolic subgroup $W_{s,t,u}$ has finite size n. Let $Z_{s,t,u}$ denote the Zamolodzhikov 3-cell in \mathcal{Z} . Each coset of $W_{s,t,u}$ gives a subspace of $\widetilde{\text{Cox}}^2$ which is a particular cell structure for S^2 . In $\widetilde{X}_{\mathcal{P}}$, $Z_{s,t,u}$ corresponds to n 3-cells (for each coset), each of which turns S^2 into D^3 . Clearly only one such 3-cell is necessary, after which the remaining ones are redundant. This single 3-cell corresponds precisely to the 3-cell in $\widetilde{\text{Cox}}^3$ for that coset. Thus if we take $\widetilde{X}^{(2)}$ and add a single 3-cell of the form $Z_{s,t,u}$ for each coset of $W_{s,t,u}$, we obtain the desired space $\widetilde{X}^{(3)}$ which deformation retracts to $\widetilde{\text{Cox}}^3$.

Remark 6.8. It is not unreasonable to expect a purely diagrammatic proof of Theorem 6.6, and certainly this can be achieved in special cases. However, the difficulty in finding this proof was what led the authors to this topological detour.

REFERENCES

- [1] Peter Abramenko and Kenneth S. Brown. *Buildings*, volume 248 of *Graduate Texts in Mathematics*. Springer, New York, 2008. Theory and applications.
- [2] John C. Baez and Aaron D. Lauda. Higher-dimensional algebra. V. 2-groups. *Theory Appl. Categ.*, 12:423–491, 2004.
- [3] Roman Bezrukavnikov and Simon Riche. Affine braid group actions on derived categories of Springer resolutions. *Ann. Sci. Éc. Norm. Supér.* (4), 45(4):535–599 (2013), 2012.
- [4] Alexei I Bondal and Mikhail M Kapranov. Representable functors, Serre functors, and mutations. Mathematics of the USSR-Izvestiya, 35(3):519, 1990.
- [5] Michel Broué and Jean Michel. Sur certains éléments réguliers des groupes de Weyl et les variétés de Deligne-Lusztig associées. In *Finite Reductive Groups: Related Structures and Representations*, pages 73–139. Springer, 1997.
- [6] J. Scott Carter and Masahico Saito. *Knotted surfaces and their diagrams,* volume 55 of *Mathematical Surveys and Monographs*. American Mathematical Society, Providence, RI, 1998.
- [7] Joseph Chuang and Raphaël Rouquier. Derived equivalences for symmetric groups andcategorification. Annals of Mathematics, pages 245–298, 2008.
- [8] P. Deligne. Action du groupe des tresses sur une catégorie. Invent. Math., 128(1):159–175, 1997.
- [9] Pierre Deligne. Les immeubles des groupes de tresses généralisés. *Inventiones mathematicae*, 17(4):273–302, 1972.
- [10] F. Digne and J. Michel. Parabolic Deligne–Lusztig varieties. Adv. Math., 257:136–218, 2014.
- [11] Ben Elias and Mikhail Khovanov. Diagrammatics for Soergel categories. *Int. J. Math. Math. Sci.*, pages Art. ID 978635, 58, 2010.
- [12] Ben Elias and Dan Krasner. Rouquier complexes are functorial over braid cobordisms. *Homology*, *Homotopy Appl.*, 12(2):109–146, 2010.

- [13] Ben Elias and Geordie Williamson. Soergel calculus. *Represent. Theory*, 20:295–374, 2016. arXiv:1309.0865.
- [14] Roger A. Fenn. Techniques of geometric topology, volume 57 of London Mathematical Society Lecture Note Series. Cambridge University Press, Cambridge, 1983.
- [15] Stéphane Gaussent, Yves Guiraud, and Philippe Malbos. Coherent presentations of Artin groups. *arXiv preprint arXiv*:1203.5358, 2012.
- [16] Joseph Grant. Lifts of longest elements to braid groups acting on derived categories. *arXiv* preprint arXiv:1207.2758, 2012.
- [17] Joseph Grant. Derived autoequivalences from periodic algebras. *Proc. Lond. Math. Soc.* (3), 106(2):375–409, 2013.
- [18] James E. Humphreys. *Reflection groups and Coxeter groups*, volume 29 of *Cambridge Studies in Advanced Mathematics*. Cambridge University Press, Cambridge, 1990.
- [19] Kiyoshi Igusa. The Borel regulator map on pictures. I. A dilogarithm formula. *K-Theory*, 7(3):201–224, 1993.
- [20] Mikhail M. Kapranov and Masahico Saito. Hidden Stasheff polytopes in algebraic *K*-theory and in the space of Morse functions. In *Higher homotopy structures in topology and mathematical physics* (*Poughkeepsie, NY, 1996*), volume 227 of *Contemp. Math.*, pages 191–225. Amer. Math. Soc., Providence, RI, 1999.
- [21] Mikhail Khovanov. A functor-valued invariant of tangles. Algebr. Geom. Topol., 2:665–741, 2002.
- [22] Mikhail Khovanov and Richard Thomas. Braid cobordisms, triangulated categories, and flag varieties. *Homology Homotopy Appl.*, 9(2):19–94, 2007.
- [23] Aaron D. Lauda. A categorification of quantum sl(2). Adv. Math., 225(6):3327-3424, 2010.
- [24] Aaron D. Lauda. An introduction to diagrammatic algebra and categorified quantum sl₂. *Bull. Inst. Math. Acad. Sin.* (*N.S.*), 7(2):165–270, 2012.
- [25] Jean-Louis Loday. Homotopical syzygies. In Une dégustation topologique [Topological morsels]: homotopy theory in the Swiss Alps (Arolla, 1999), volume 265 of Contemp. Math., pages 99–127. Amer. Math. Soc., Providence, RI, 2000.
- [26] Luis Paris. Universal cover of Salvetti's complex and topology of simplicial arrangements of hyperplanes. *Transactions of the American Mathematical Society*, 340(1):149–178, 1993.
- [27] Luis Paris. $K(\pi, 1)$ conjecture for Artin groups. Ann. Fac. Sci. Toulouse Math. (6), 23(2):361–415, 2014.
- [28] Raphael Rouquier. Categorification of the braid groups. arXiv preprint math/0409593, 2004.
- [29] Mario Salvetti. Topology of the complement of real hyperplanes in \mathbb{C}^n . *Inventiones mathematicae*, 88(3):603–618, 1987.
- [30] Mario Salvetti. The homotopy type of Artin groups. Math. Res. Lett, 1(5):565–577, 1994.
- [31] Paul Seidel, Richard Thomas, et al. Braid group actions on derived categories of coherent sheaves. *Duke Mathematical Journal*, 108(1):37–108, 2001.
- [32] Wolfgang Soergel. Kazhdan-Lusztig-Polynome und unzerlegbare Bimoduln über Polynomringen. J. Inst. Math. Jussieu, 6(3):501–525, 2007.
- [33] J. B. Wagoner. A picture description of the boundary map in algebraic K-theory. In Algebraic K-theory, Part I (Oberwolfach, 1980), volume 966 of Lecture Notes in Math., pages 362–389. Springer, Berlin-New York, 1982.

MASSACHUSETTS INSTITUTE OF TECHNOLOGY, BOSTON

MAX-PLANCK-INSTITUT FÜR MATHEMATIK, BONN