# An Importance Sampling Scheme on Dual Factor Graphs. II. Models with Strong Couplings

Mehdi Molkaraie mehdi.molkaraie@alumni.ethz.ch

Abstract—We consider the problem of estimating the partition function of the two-dimensional ferromagnetic Ising model in an external magnetic field. The estimation is done via importance sampling in the dual of the Forney factor graph representing the model. We present importance sampling schemes that can efficiently compute an estimate of the partition function in a wide range of model parameters. Emphasis is on models in which a subset of the coupling parameters is strong.

#### I. Introduction

We consider the problem of computing the partition function of the finite-size two-dimensional (2D) ferromagnetic Ising model in an external magnetic field. Applying factor graph duality to address the problem has been investigated in [1]–[3]. It was demonstrated in [1] that Monte Carlo methods based on the dual factor graph work very well for the Ising model at low temperature. In contrast, Monte Carlo methods (based on single spin-flips) on the original graph, suffer from critical slowing down at low temperature [4]. Monte Carlo methods on the dual factor graph were also proposed in [1] to estimate the partition function of 2D Ising models in the absence of an external field. In [2], an importance sampling scheme was proposed on the dual factor graph to compute the partition function of the 2D Ising model and the 2D Potts model, when the models are under the influence of an external magnetic field. The importance sampling scheme of [2] was specifically designed for models that are in a strong external field.

In the present paper, we continue this investigation to extend the results of [1], [2] to models with a mixture of strong and weak coupling parameters, and show that in order to have efficient Monte Carlo methods in the dual factor graph, not all the coupling parameters need to be strong (corresponding to models at low temperature), but only a restricted subset of them. As in [2], the proposed importance sampling schemes operate in the dual of the Forney factor graph representing the model. Our numerical results show that the schemes can efficiently estimate the partition function in a wide range of model parameters.

In our schemes, samples are drawn in the dual domain, therefore, as was pointed out in [2], the proposed schemes do not suggest a method to draw samples according to the Boltzmann distribution. The samples that are drawn in the dual domain do not seem to have a direct and useful interpretation as samples in the original factor graph, cf. [5, Section II.2]

The paper is organized as follows. In Section II, we review the Ising model and its graphical model representation in terms of Forney factor graphs. Section III discusses dual Forney factor graphs and the normal factor graph duality theorem. Sections II and III mainly follow the introductory sections of [2]. Section IV describes the proposed importance sampling schemes and the corresponding algorithms. Numerical experiments are reported in Section V.

# II. THE ISING MODEL IN AN EXTERNAL MAGNETIC FIELD

Let  $X_1, X_2, \ldots, X_N$  be random variables arranged on the sites of a 2D lattice, as illustrated in Fig. 1, where interactions are restricted to adjacent (nearest-neighbor) variables. Suppose each random variable takes on values in some finite alphabet  $\mathcal{X}$ . Let  $x_i$  represent a possible realization of  $X_i$ , let  $\mathbf{x}$  stand for a configuration  $(x_1, x_2, \ldots, x_N)$ , and let  $\mathbf{X}$  stand for  $(X_1, X_2, \ldots, X_N)$ .

In a 2D Ising model (a.k.a. Lenz-Ising model, see [6] for an introduction and [7] for a historical review),  $\mathcal{X} = \{0, 1\}$  and the energy of a configuration  $\mathbf{x}$  is given by the Hamiltonian [8]

$$\mathcal{H}(\mathbf{x}) \stackrel{\triangle}{=} -\sum_{(k,\,\ell)\,\in\,\mathcal{B}} J_{k,\ell} \big( [x_k = x_\ell] - [x_k \neq x_\ell] \big)$$
$$-\sum_{m=1}^N H_m \big( [x_m = 1] - [x_m = 0] \big) \quad (1)$$

where  $\mathcal{B}$  contains all the pairs (bonds)  $(k, \ell)$  with non-zero interactions, and  $[\cdot]$  denotes the Iverson bracket [9], which evaluates to 1 if the condition in the bracket is satisfied and to 0 otherwise.

The real coupling parameter  $J_{k,\ell}$  controls the strength of the interaction between adjacent variables  $(x_k, x_\ell)$ . The real parameter  $H_m$  corresponds to the presence of an external magnetic field and controls the strength of the interaction between  $X_m$  and the field.

In this paper, the focus is on ferromagnetic Ising models characterized by  $J_{k,\ell} > 0$ , for each  $(k,\ell) \in \mathcal{B}$ . In ferromagnetic Ising models, configurations in which adjacent variables take the same values, have low energy levels.

In thermal equilibrium, the probability that the model is in configuration x, is given by the Boltzmann distribution

$$p_{\mathbf{B}}(\mathbf{x}) \stackrel{\triangle}{=} \frac{e^{-\beta \mathcal{H}(\mathbf{x})}}{Z}$$
 (2)

Here, Z is the partition function (the normalization constant)  $Z = \sum_{\mathbf{x} \in \mathcal{X}^N} e^{-\beta \mathcal{H}(\mathbf{x})}$  and  $\beta \stackrel{\triangle}{=} \frac{1}{k_B T}$ , where T denotes the temperature and  $k_B$  is Boltzmann's constant [8].

The Helmholtz free energy is defined as

$$F_{\rm H} \stackrel{\triangle}{=} -\frac{1}{\beta} \ln Z \tag{3}$$

The Helmholtz free energy is an important quantity in statistical physics as all macroscopic thermodynamic properties of a model follows from differentiating  $F_{\rm H}$  (as a function of the temperature); see [8, Chapter 2]. In the rest of this paper, we assume  $\beta=1$ .

For each adjacent pair  $(x_k, x_\ell)$ , let

$$\kappa_{k,\ell}(x_k, x_\ell) = e^{J_{k,\ell}\left([x_k = x_\ell] - [x_k \neq x_\ell]\right)} \tag{4}$$

and for each  $x_m$ 

$$\tau_m(x_m) = e^{H_m([x_m=1]-[x_m=0])}$$
(5)

We can then define  $f: \mathcal{X}^N \to \mathbb{R}$  as

$$f(\mathbf{x}) \stackrel{\triangle}{=} \prod_{(k,\ell) \in \mathcal{B}} \kappa_{k,\ell}(x_k, x_\ell) \prod_{m=1}^{N} \tau_m(x_m)$$
 (6)

The corresponding Forney factor graph (normal factor graph) for the factorization in (6) is shown in Fig. 1, where the boxes labeled "=" are equality constraints [10], [11]. In Forney factor graphs variables are represented by edges.

From (6), Z in (2) can be expressed as

$$Z = \sum_{\mathbf{x} \in \mathcal{X}^N} f(\mathbf{x}) \tag{7}$$

At high temperature (small J) and in a weak external field (small |H|), the Boltzmann distribution (2) tends to a uniform distribution. Therefore, to estimate Z and other quantities of interest (e.g., the mean magnetization), Monte Carlo methods on the original graph usually perform well [4], [12], [13].

In this paper, we consider a curious case where a restricted subset of the coupling parameters of the model is strong (large J). To compute an estimate of Z in this case, we propose an importance sampling scheme that operates in the dual of the Forney factor graph representing the factorization in (6).

# III. THE DUAL MODEL

We can obtain the dual of the Forney factor graph in Fig. 1, by replacing each variable x with its dual variable  $\tilde{x}$ , each factor  $\kappa_{k,\ell}$  with its 2D Discrete Fourier transform (DFT), each factor  $\tau_m$  with its one-dimensional (1D) DFT, and each equality constraint with an XOR factor, cf. [10], [14]–[16]. Note that,  $\tilde{X}$  also takes on values in  $\mathcal{X}$ .

After suitable modifications, we can construct the (modified) dual Forney factor graph as in Fig. 2, with XOR factors as

$$g(\tilde{x}_1, \tilde{x}_2, \dots, \tilde{x}_k) = [\tilde{x}_1 \oplus \tilde{x}_2 \oplus \dots \oplus \tilde{x}_k = 0]$$
 (8)

where  $\oplus$  denotes the sum in GF(2), with factors attached to each XOR factor as

$$\lambda_m(\tilde{x}_m) = \begin{cases} 2\cosh H_m, & \text{if } \tilde{x}_m = 0\\ -2\sinh H_m, & \text{if } \tilde{x}_m = 1 \end{cases}$$
 (9)

and with factors attached to each equality constraint as

$$\gamma_k(\tilde{x}_k) = \begin{cases} 4\cosh J_k, & \text{if } \tilde{x}_k = 0\\ 4\sinh J_k, & \text{if } \tilde{x}_k = 1 \end{cases}$$
 (10)

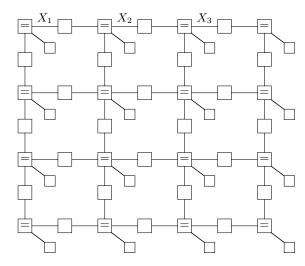


Fig. 1. Forney factor graph of a 2D Ising model in an external field, where the unlabeled normal-size boxes represent factors as in (4), the small boxes represent factors as in (5), and the boxes containing = symbols are equality constraints

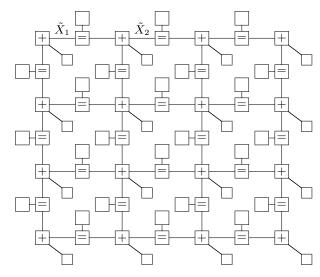


Fig. 2. The dual Forney factor graph of a 2D Ising model in an external field, where the small boxes represent factors as in (9), the unlabeled normal-size boxes represent factors as in (10), and boxes containing + symbols represent XOR factors as in (8).

Here,  $J_k$  is the coupling parameter associated with each bond (the bond strength). For more details on constructing the dual factor graph of the 2D Ising and Potts models, see [1]–[3].

In the dual domain, we denote the partition function by  $Z_{\rm d}$  and the number of edges by E. For the models that we study here, the normal factor graph duality theorem states that

$$Z_{\rm d} = |\mathcal{X}^E|Z\tag{11}$$

see [14], [15, Theorem 2].

In this paper, we concentrate on ferromagnetic models, therefore all the factors as in (10) are positive. Since in a 2D Ising model, the value of Z is invariant under the change of sign of the external magnetic field [17], without loss of generality, we assume  $H_m < 0$ . With this assumption, all the factors as in (9) will also be positive. In Section IV, we will

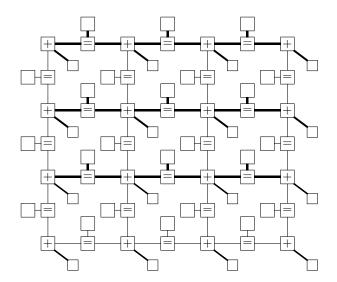


Fig. 3. The partitioning of variables on the dual Forney factor graph used in Algorithm 1. The thick edges represent variables in  $\tilde{\mathbf{X}}_A$ , and the remaining edges represent variables in  $\mathbf{X}_B$ .

prove the invariance of Z under the change of sign of the external field using the dual Forney factor graph.

## IV. IMPORTANCE SAMPLING SCHEMES ON THE DUAL FACTOR GRAPH

In this section, we propose two importance sampling schemes in the dual Forney factor graph of the 2D Ising model, to compute an estimate of Z, as in (7). Our importance sampling schemes operate in the dual Forney factor graph of the 2D Ising model in an external magnetic field, see Fig. 2. As in [1], [2], we partition the set of random variables X, into  $\tilde{\mathbf{X}}_A$  and  $\tilde{\mathbf{X}}_B$ , with the restriction that the random variables in  $X_B$  are linear combinations (involving the XOR factors) of the random variables in  $\tilde{\mathbf{X}}_A$ . Note that, a valid configuration in the dual graph can be generated by assigning values to  $X_A$ , followed by computing  $\tilde{\mathbf{X}}_B$  as linear combinations of  $\tilde{\mathbf{X}}_A$ .

As illustrated in Figs. 3 and 4, we let  $X_A$  be the set of all the variables associated with the thick edges, and  $X_B$  the set of all the variables associated with the remaining thin edges. Accordingly, we let  $\mathcal{B}_A$ , a subset of  $\mathcal{B}$ , contain all the indices of the bonds marked by the thick edges, and  $\mathcal{B}_B = \mathcal{B} - \mathcal{B}_A$ .

For a valid configuration  $\tilde{\mathbf{x}} = (\tilde{\mathbf{x}}_A, \tilde{\mathbf{x}}_B)$ , suppose  $\tilde{\mathbf{x}}_A =$  $(\tilde{\mathbf{y}}, \tilde{\mathbf{z}})$ , where  $\tilde{\mathbf{y}}$  contains all the thick edges attached to the small unlabeled boxes, which represent variables that are involved in factors as in (9), and  $\tilde{\mathbf{z}}$  contains all the variables associated with the thick bonds.

We show that  $w_H(\tilde{y})$ , the Hamming weight of  $\tilde{y}$ , is always even, where the Hamming weight of a vector is the number of non-zero components of that vector [18].

**Lemma 1.** If  $\tilde{\mathbf{x}}$  is a valid configuration in the dual Forney factor graph in Fig. 2, then  $w_H(\tilde{y})$  is even

*Proof.* We consider c, the component-wise XOR of  $\tilde{\mathbf{y}}$ , as  $c = \bigoplus_{m=1}^{N} \tilde{y}_m$ . Each XOR factor imposes the constraint that all its incident variables sum to 0 in GF(2). In c, each  $\tilde{y}_m$  can

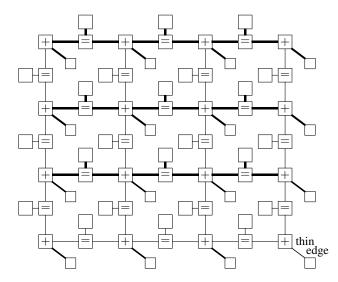


Fig. 4. The partitioning of variables on the dual Forney factor graph used in Algorithm 2. The thick edges represent variables in  $\tilde{\mathbf{X}}_A$ , and the remaining edges represent variables in  $\mathbf{X}_B$ .

thus be expanded as the XOR of the corresponding variables associated with the bonds, furthermore, the variables on the bonds each appears twice in this expansion. We conclude that c = 0, i.e.,  $w_H(\tilde{y})$  is even.

In Lemma 1, the choice of the boundary conditions (free or periodic) is immaterial. Lemma 1 implies that the value of  $Z_{\rm d}$ , and equivalently the value of Z, are invariant under the change of sign of the external magnetic field. Indeed, regardless of the sign of the external field  $H_m$ , i.e., assigned to all positive or to all negative values,  $\prod_{m=1}^{N} \lambda_m(\tilde{x}_m)$  takes on the same positive value, see (9).

In the following, we present two slightly different algorithms for estimating the partition function. Both algorithms use importance sampling and follow the same procedure: to draw  $\tilde{\mathbf{x}}^{(\ell)}$  at each iteration  $\ell$ , we first draw a sample  $\tilde{\mathbf{x}}_A^{(\ell)}$ according to a suitably defined auxiliary probability mass function, we then update  $\tilde{\mathbf{x}}_B^{(\ell)}$  in order to generate  $\tilde{\mathbf{x}}^{(\ell)} =$  $(\tilde{\mathbf{x}}_A^{(\ell)}, \tilde{\mathbf{x}}_B^{(\ell)})$ . Since  $\tilde{\mathbf{x}}_B$  is a linear combination of  $\tilde{\mathbf{x}}_A$ , at each iteration,  $\tilde{\mathbf{x}}_{R}^{(\ell)}$  can be updated in a straightforward manner.

### A. Algorithm 1

The partitioning used in Algorithm 1 is illustrated in Fig. 3. Hence,  $X_A$  contains all the variables associated with the edges attached to the small unlabeled boxes, which are involved in factors as in (9), as well as all the variables associated with the thick bonds, which are involved in factors as in (10).

Let us define

$$\Lambda_1(\tilde{\mathbf{X}}_B) \stackrel{\triangle}{=} \prod_{k \in \mathcal{B}_B} \gamma_k(\tilde{X}_k) \tag{12}$$

$$\Lambda_{1}(\tilde{\mathbf{X}}_{B}) \stackrel{\triangle}{=} \prod_{k \in \mathcal{B}_{B}} \gamma_{k}(\tilde{X}_{k}) \tag{12}$$

$$\Psi_{1}(\tilde{\mathbf{X}}_{A}) \stackrel{\triangle}{=} \prod_{k \in \mathcal{B}_{A}} \gamma_{k}(\tilde{X}_{k}) \prod_{m=1}^{N} \lambda_{m}(\tilde{X}_{m}) \tag{13}$$

We use the following probability mass function as the

auxiliary distribution in our importance sampling scheme

$$q_1(\tilde{\mathbf{x}}_A) \stackrel{\triangle}{=} \frac{\Psi_1(\tilde{\mathbf{x}}_A)}{Z_{q_1}} \tag{14}$$

The partition function  $Z_{q_1}$ , is analytically available as

$$Z_{q_1} = \sum_{\tilde{\mathbf{x}}_A} \Psi_1(\tilde{\mathbf{x}}_A) \tag{15}$$

$$= 2^{N+2|\mathcal{B}_A|} \exp\left(\sum_{k=1}^{|\mathcal{B}_A|} J_k + \sum_{m=1}^{N} H_m\right)$$
 (16)

where  $|\mathcal{B}_A|$  is the cardinality of  $\mathcal{B}_A$ .

The product form of (13) suggests that at each iteration  $\ell$ , to draw a sample  $\tilde{\mathbf{x}}_A^{(\ell)} = (\tilde{\mathbf{y}}^{(\ell)}, \tilde{\mathbf{z}}^{(\ell)})$  according to  $q_1(\tilde{\mathbf{x}}_A)$ , two separate subroutines are required, one to draw the  $\tilde{\mathbf{y}}^{(\ell)}$ -part, and the other to draw the  $\tilde{\mathbf{z}}^{(\ell)}$ -part.

To draw the  $\tilde{\mathbf{y}}^{(\ell)}$ -part, we apply the following subroutine.

repeat

$$\begin{array}{c} \textit{draw} \ u_1^{(\ell)}, u_2^{(\ell)}, \dots, u_N^{(\ell)} \overset{\text{i.i.d.}}{\sim} \ \mathcal{U}[0,1] \\ \textbf{for} \ m = 1 \ \textbf{to} \ N \\ \textbf{if} \ u_m^{(\ell)} < \frac{1}{2}(1 + e^{-2H_m}) \\ \tilde{y}_m^{(\ell)} = 0 \\ \textbf{else} \\ \tilde{y}_m^{(\ell)} = 1 \\ \textbf{end} \ \textbf{if} \\ \textbf{end for} \\ \textbf{until} \ \mathbf{w_H}(\tilde{\mathbf{y}}^{(\ell)}) \ \textit{is even} \end{array}$$

The criteria to accept  $\tilde{\mathbf{y}}^{(\ell)}$  is based on Lemma 1. The quantity  $\frac{1}{2}(1+e^{-2H_m})$  is equal to  $\lambda_m(0)/(\lambda_m(0)+\lambda_m(1))$ . To draw the  $\tilde{\mathbf{z}}^{(\ell)}$ -part, the following subroutine is applied.

$$\begin{array}{c} \operatorname{draw}\ u_1^{(\ell)}, u_2^{(\ell)}, \dots, u_{|\mathcal{B}_A|}^{(\ell)} \overset{\text{i.i.d.}}{\sim} \ \mathcal{U}[0,1] \\ \text{for}\ k = 1\ \text{to}\ |\mathcal{B}_A| \\ \quad \text{if}\ u_k^{(\ell)} < \frac{1}{2}(1 + e^{-2J_k}) \\ \quad \tilde{z}_k^{(\ell)} = 0 \\ \text{else} \\ \quad \tilde{z}_k^{(\ell)} = 1 \\ \text{end if} \end{array}$$

Here,  $\frac{1}{2}(1+e^{-2J_k})$  is equal to  $\gamma_k(0)(\gamma_k(0)+\gamma_k(1))$ . We can then generate  $\tilde{\mathbf{x}}_A^{(\ell)}$  as a concatenation of  $\tilde{\mathbf{y}}^{(\ell)}$  and  $\tilde{\mathbf{z}}^{(\ell)}$ , in any predetermined order.

It is possible to compute the probability of rejection in Algorithm 1. E.g., if the model is in a constant external field H, it is easy to show that

$$P(\mathbf{w}_{H}(\tilde{\mathbf{y}}) \text{ is odd}) = \sinh(N|H|)e^{-N|H|}$$
 (17)

$$\leq 0.5 \tag{18}$$

#### B. Algorithm 2

One can design an algorithm with no rejections by adopting a different choice of partitioning on the dual graph, as depicted in Fig. 4. The only difference between the partitionings in Figs. 3 and 4, is that in Fig. 4 one of the edges attached to the small unlabeled boxes (indicated by "thin edge") is excluded from  $\tilde{\mathbf{X}}_A$ . For simplicity, let us assume that the excluded edge is involved in  $\lambda_N(.)$ .

We thus define

$$\Lambda_2(\tilde{\mathbf{X}}_B) \stackrel{\triangle}{=} \lambda_N(\tilde{X}_N) \prod_{k \in \mathcal{B}_B} \gamma_k(\tilde{X}_k)$$
 (19)

$$\Psi_2(\tilde{\mathbf{X}}_A) \stackrel{\triangle}{=} \prod_{k \in \mathcal{B}_A} \gamma_k(\tilde{X}_k) \prod_{m=1}^{N-1} \lambda_m(\tilde{X}_m)$$
 (20)

Similarly, the auxiliary distribution  $q_2(\tilde{\mathbf{x}}_A)$  is as

$$q_2(\tilde{\mathbf{x}}_A) \stackrel{\triangle}{=} \frac{\Psi_2(\tilde{\mathbf{x}}_A)}{Z_{q_2}} \tag{21}$$

where  $\mathbb{Z}_{q_2}$  is also analytically available.

Again, the product form of (20) suggests that at each iteration  $\ell$ , two separate subroutines are required to draw  $\tilde{\mathbf{x}}_A^{(\ell)} = (\tilde{\mathbf{y}}^{(\ell)}, \tilde{\mathbf{z}}^{(\ell)})$  according to  $q_2(\tilde{\mathbf{x}}_A)$ .

To draw the  $\tilde{\mathbf{y}}^{(\ell)}$ -part, we apply the following subroutine, which has no rejections.

$$\begin{array}{c} \textit{draw} \ u_1^{(\ell)}, u_2^{(\ell)}, \dots, u_{N-1}^{(\ell)} \overset{\text{i.i.d.}}{\sim} \ \mathcal{U}[0,1] \\ \textbf{for} \ m = 1 \ \textbf{to} \ N - 1 \\ \quad \textbf{if} \ u_m^{(\ell)} < \frac{1}{2}(1 + e^{-2H_m}) \\ \quad \tilde{y}_m^{(\ell)} = 0 \\ \quad \textbf{else} \\ \quad \tilde{y}_m^{(\ell)} = 1 \\ \quad \textbf{end if} \\ \\ \textit{set} \ \tilde{y}_N^{(\ell)} = \bigoplus_{m=1}^{N-1} \tilde{y}_m^{(\ell)} \end{array}$$

Drawing the  $\tilde{\mathbf{z}}^{(\ell)}$ -part can be treated in an analogous way as in Algorithm 1 (with the same subroutine). After this, we can generate  $\tilde{\mathbf{x}}_A^{(\ell)}$  from  $\tilde{\mathbf{y}}^{(\ell)}$  and  $\tilde{\mathbf{z}}^{(\ell)}$ .

## C. Estimating Z

Each of two Algorithms will provide independent samples  $\tilde{\mathbf{x}}_A^{(1)}, \tilde{\mathbf{x}}_A^{(2)}, \dots, \tilde{\mathbf{x}}_A^{(\ell)}, \dots$  according to its auxiliary distribution. As previously mentioned, after generating  $\tilde{\mathbf{x}}_A^{(\ell)}$ , updating  $\tilde{\mathbf{x}}_B^{(\ell)}$  is easy. The samples are then used in the following importance sampling scheme to estimate  $Z_{\rm d}/Z_q$ ,

draw 
$$\mathbf{x}_A^{(\ell)}$$
 according to  $q(\tilde{\mathbf{x}}_A)$  update  $\tilde{\mathbf{x}}_B^{(\ell)}$  end for compute

$$\hat{r}_{\rm IS} = \frac{1}{L} \sum_{\ell=1}^{L} \Lambda(\tilde{\mathbf{x}}_B^{(\ell)})$$
 (22)

Here,  $q(\cdot)$  and  $\Lambda(\cdot)$  are selected in accordance with the applied algorithm (Algorithm 1 or Algorithm 2), and  $Z_q$  denotes the corresponding partition function.

It follows that  $\hat{r}_{\rm IS}$  is an unbiased (and consistent) estimator of  $Z_{\rm d}/Z_q$ . Indeed

$$E[\hat{r}_{IS}] = \frac{Z_{d}}{Z_{a}}$$
 (23)

Since  $Z_q$  is analytically available, the proposed importance sampling scheme can yield an estimate of  $Z_d$ , which can then be used to estimate Z in (7), using the normal factor graph duality theorem, cf. Section III.

The accuracy of the estimator (22) depends on the fluctuations of  $\Lambda(\tilde{\mathbf{x}}_B)$ . If  $\Lambda(\tilde{\mathbf{x}}_B)$  varies smoothly,  $\hat{r}_{\text{IS}}$  will have a small variance. From (12), we expect to observe a small variance in Algorithm 1 if for each  $k \in \mathcal{B}_B$ ,  $J_k$  is large. With the exception of one factor, similar behavior is expected in Algorithm 2.

A few comments on the proposed schemes are in order.

- A good strategy in Algorithm 2 is therefore to exclude a variable (an edge) involved in a factor with a large H<sub>m</sub>, see (19). We will apply this strategy in the numerical experiments of Section V-A.
- We emphasize that our choices of partitioning in Figs. 3
   and 4 are not unique. Fig. 5 shows another example of
   a partitioning on the dual factor graph. Moreover, model
   parameters and their spatial distributions suggest which
   choices are expected to perform better in practice. E.g., a
   suitable partitioning for models in a strong external field
   is discussed in [2].
- The proposed schemes are applicable to the Ising model in the absence of an external magnetic field as well. E.g., partitionings in Figs. 3 to 5 are valid even if the external field is not present. We will consider Ising models in the absence of an external field in our numerical experiments in Section V-B.

That being the case, to observe fast convergence in the dual domain, not all the coupling parameters need to be strong, but a restricted subset of them. Therefore, the schemes of this paper can be regarded as supplementary to the schemes presented in [1], where the focus was on models at low temperature (corresponding to models in which all the coupling parameters are strong).

#### V. NUMERICAL EXPERIMENTS

The importance sampling schemes of Section IV are applied to estimate the free energy (3) per site, i.e.,  $\frac{1}{N} \ln Z$ , of 2D Ising models of size  $N=30\times 30$ . All simulation results show  $\frac{1}{N} \ln Z$  vs. the number of samples for models with periodic boundary conditions, where to create periodic boundary conditions extra edges (with appropriate factors) are added to connect the sites on opposite sides of the boundary. In this case,  $|\mathcal{B}|=2N$ .

We consider 2D ferromagnetic Ising models in an external field with spatially varying model parameters in Section V-A, and 2D ferromagnetic Ising models with spatially varying coupling parameters in the absence of an external field in Section V-B. We will also compare the efficiency of the importance sampling scheme and uniform sampling. This

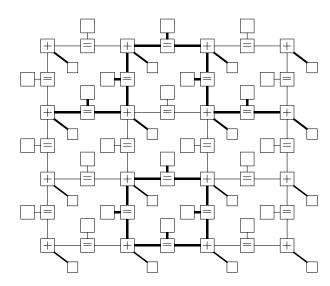


Fig. 5. Another example of a partitioning of variables on the dual Forney factor graph. The thick edges represent variables in  $\tilde{\mathbf{X}}_A$ , and the rest of the edges represent variables in  $\tilde{\mathbf{X}}_B$ . As in Figs. 3 and 4, variables in  $\tilde{\mathbf{X}}_B$  are linear combinations (involving XOR factors) of the variables in  $\tilde{\mathbf{X}}_A$ .

comparison was carried out for models in a strong external field in [2]. In the absence of an external field, applying Monte Carlo methods (Gibbs sampling and uniform sampling) in the dual domain to 2D Ising models is also discussed in [1], [3].

## A. 2D Ising models in an external field

In all the experiments, we set  $J_k \stackrel{\text{i.i.d.}}{\sim} \mathcal{U}[0.1, 1.0]$  for  $k \in \mathcal{B}_A$ , and set  $H_m \stackrel{\text{i.i.d.}}{\sim} \mathcal{U}[0.2, 0.8]$ .

In the first experiment, we set  $J_k \stackrel{\text{i.i.d.}}{\sim} \mathcal{U}[1.15, 1.25]$  for  $k \in \mathcal{B}_B$ . Simulation results for one instance of the Ising model obtained from Algorithm 1 are shown in Fig. 6, where the estimated free energy per site is about 2.256. Rejected samples are counted in the number of samples in Fig. 6.

In the second experiment,  $J_k \stackrel{\text{i.i.d.}}{\sim} \mathcal{U}[1.0, 1.25]$  for  $k \in \mathcal{B}_B$ . For one instance of the model, simulation results obtained from Algorithm 2 are shown in Fig. 7. The estimated free energy per site is about 2.180(6).

## B. 2D Ising models in the absence of an external field

We consider 2D Ising models in the absence of an external magnetic field, and set  $J_k \stackrel{\text{i.i.d.}}{\sim} \mathcal{U}[1.15, 1.25]$  for  $k \in \mathcal{B}_B$ , in both experiments.

We set  $J_k \stackrel{\text{i.i.d.}}{\sim} \mathcal{U}[1.0, 1.15]$  for  $k \in \mathcal{B}_A$ , in the first experiment. Fig. 8 shows simulation results obtained from importance sampling (solid lines) and from uniform sampling (dashed lines) for one instance of the Ising model. From Fig. 8, the estimated free energy per site is about 2.275.

As was pointed out in [2], uniform sampling could be employed for models at very low temperature (large  $J_k$ ), however, for a wider range of model parameters, it has problems with slow and erratic convergence.

In the second experiment, we set  $J_{k,\ell} \stackrel{\text{i.i.d.}}{\sim} \mathcal{U}[0.5, 1.15]$  for  $k \in \mathcal{B}_A$ . Fig. 9 shows simulation results obtained from

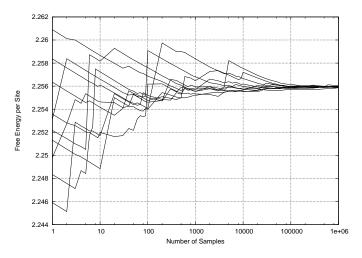


Fig. 6. Estimated free energy per site vs. the number of samples for a  $30 \times 30$  ferromagnetic Ising model in an external field with periodic boundary conditions, where  $J_k \sim \mathcal{U}[0.1, 1.0]$  for  $k \in \mathcal{B}_A$ ,  $J_k \sim \mathcal{U}[1.15, 1.25]$  for  $k \in \mathcal{B}_B$ , and  $H_m \sim \mathcal{U}[0.2, 0.8]$ . The plot shows ten different sample paths obtained from Algorithm 1 on the dual factor graph.

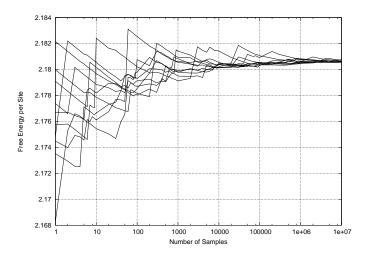


Fig. 7. Everything as in Fig. 6, but with  $J_k \sim \mathcal{U}[1.0, 1.25]$  for  $k \in \mathcal{B}_B$ , using Algorithm 2 on the dual factor graph.

importance sampling for one instance of the model. From Fig. 9, the estimated  $\frac{1}{N} \ln Z$  is about 2.026.

## C. Discussion

It is numerically advantageous to replace each factor (9) in the dual factor graph by

$$\lambda_m(\tilde{x}_m) = (\tanh H_m)^{\tilde{x}_m} \tag{24}$$

and each factor (10) by

$$\gamma_k(\tilde{x}_k) = (\tanh J_k)^{\tilde{x}_k} \tag{25}$$

The required scale factor to recover  $Z_{\rm d}$ , can then be computed by multiplying all the local scale factors in terms of  $\cosh J_k$  and  $\cosh H_m$ .

Finally, note that  $\lim_{t\to\infty} \tanh t=1$ , therefore the factors in (25) tend to constant if  $J_k$  is large for  $k\in\mathcal{B}_B$ , which

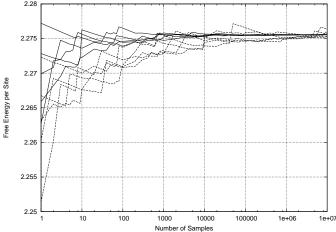


Fig. 8. Estimated free energy per site vs. the number of samples for a  $30 \times 30$  ferromagnetic Ising model with periodic boundary conditions, where  $J_k \sim \mathcal{U}[1.0, 1.15]$  for  $k \in \mathcal{B}_A$ , and  $J_k \sim \mathcal{U}[1.15, 1.25]$  for  $k \in \mathcal{B}_B$ . The plot shows five different sample paths obtained from importance sampling (solid lines) and five different sample paths obtained from uniform sampling (dashed lines) on the dual factor graph.

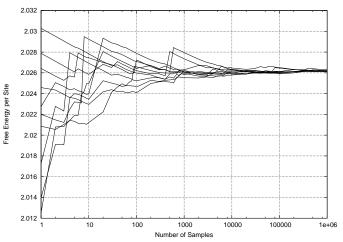


Fig. 9. Estimated free energy per site vs. the number of samples for a  $30 \times 30$  ferromagnetic Ising model with periodic boundary conditions, where  $J_k \sim \mathcal{U}[0.5, 1.15]$  for  $k \in \mathcal{B}_A$ , and  $J_k \sim \mathcal{U}[1.15, 1.25]$  for  $k \in \mathcal{B}_B$ . The plot shows ten different sample paths obtained from importance sampling.

explains the reason for the fast convergence of the importance sampling schemes in this case. If all the model parameters (i.e.,  $J_k$  and  $H_m$ ) are large, (24) and (25) both tend to constant factors. In this case, uniform sampling is also expected to exhibit good convergence in the dual domain.

#### VI. CONCLUSION

Two importance sampling schemes were presented for estimating the partition function of the 2D ferromagnetic Ising model. Both schemes are described in the dual Forney factor graph representing the model. After introducing auxiliary importance sampling distributions, the methods operate by simulating a subset of the variables, followed by doing the computations on the remaining variables. The schemes can

efficiently compute an estimate of the partition function in a wide range of model parameters. With our choices of partitioning, this is particularly the case when a subset of the coupling parameters of the model is strong. The methods of this paper should be compared to the method introduced in [2], where the emphasis was on models in a strong external field.

Depending on the value of the model parameters and their spatial distributions, different choices of partitioning yield schemes with different convergence properties. If the coupling parameters are not very strong, ideas from annealed importance sampling [19]–[21] can be employed. The schemes of this paper are applicable to the three-dimensional Ising model and to the *q*-state Potts model too; see [2] for a similar approach. For duality results in the context of statistical physics, see [5], [22], [23, Chapter 16], [24, Chapter 10].

#### **ACKNOWLEDGEMENTS**

The author wishes to thank Hans-Andrea Loeliger for his helpful comments. The author is grateful to Pascal Vontobel for pointing out [5] to him, and for his comments and advice that greatly improved the content and the presentation of this paper.

#### REFERENCES

- M. Molkaraie and H.-A. Loeliger, "Partition function of the Ising model via factor graph duality," *Proc. 2013 IEEE Int. Symp. on Information Theory*, Istanbul, Turkey, July 7–12, 2013, pp. 2304–2308.
- [2] M. Molkaraie, "An importance sampling scheme on dual factor graphs. I. models in a strong external field," arXiv:1401.4912 [stat.CO]. 2014.
- [3] A. Al-Bashabsheh and Y. Mao, "On stochastic estimation of partition function," arXiv:1401.7273[cs.IT], 2014.
- [4] K. Binder and D. W. Heermann, Monte Carlo Simulation in Statistical Physics. Springer, 2010.
- [5] R. Savit, "Duality in field theory and statistical systems," Rev. of Modern Physics, vol. 52, pp. 453–487, April 1980.

- [6] B. A. Cipra, "An introduction to the Ising model," Amer. Mathematical Monthly, vol. 94, pp. 937–959, Dec. 1987.
- [7] M. Niss, "History of the Lenz-Ising model 1920–1950: from ferromagnetic to cooperative phenomena," *Archive for History of Exact Sciences*, vol. 59, pp. 267–318, Springer-Verlag, March 2005.
- [8] J. M. Yeomans, Statistical Mechanics of Phase Transitions. Oxford University Press, 1992.
- [9] D. E. Knuth, "Two notes on notation," Amer. Mathematical Monthly, vol. 99, pp. 403–422, May 1992.
- [10] G. D. Forney, Jr., "Codes on graphs: normal realization," *IEEE Trans. Inform. Theory*, vol. 47, pp. 520–548, Feb. 2001.
- [11] H.-A. Loeliger, "An introduction to factor graphs," *IEEE Signal Proc. Mag.*, vol. 29, pp. 28–41, Jan. 2004.
- [12] J. M. Hammersley and D. C. Handscomb, Monte Carlo Methods. Methuen & Co., London, 1964.
- [13] R. M. Neal, Probabilistic Inference Using Markov Chain Monte Carlo Methods. Techn. Report CRG-TR-93-1, Dept. Computer Science, Univ. of Toronto, Sept. 1993.
- [14] G. D. Forney, Jr., "Codes on graphs: duality and MacWilliams identities," IEEE Trans. Inform. Theory, vol. 57, pp. 1382–1397, Feb. 2011.
- [15] A. Al-Bashabsheh and Y. Mao, "Normal factor graphs and holographic transformations," *IEEE Trans. Inform. Theory*, vol. 57, pp. 752–763, Feb. 2011.
- [16] G. D. Forney, Jr. and P. O. Vontobel, "Partition functions of normal factor graphs," 2011 Information Theory and Applications Workshop, La Jolla, USA, Feb. 6–11, 2011.
- [17] R. J. Baxter, Exactly Solved Models in Statistical Mechanics. Dover Publications, 2007.
- [18] R. J. McEliece, The Theory of Information and Coding: A Mathematical Framework for Communication. Addison-Wesley, 1977.
- [19] R. M. Neal, "Annealed importance sampling," Statistics and Computing, vol. 11, pp. 125–139, 2001.
- [20] R. Salakhutdinov and I. Murray, "On the quantitative analysis of deep belief networks," *Proc.* 25th Int. Conf. on Machine Learning, Helsinki, Finland, July 5–9, 2008, pp. 872–879.
- [21] M. Molkaraie and H.-A. Loeliger, "Monte Carlo algorithms for the partition function and information rates of two-dimensional channels," *IEEE Trans. Inform. Theory*, vol. 59, pp. 495–503, Jan. 2013.
- [22] H. A. Kramers and G. H. Wannier, "Statistics of the two-dimensional ferromagnet. Part I," *Phys. Rev.*, vol. 60, pp. 252–262, Aug. 1941.
- [23] G. H. Wannier, Statistical Physics. John Wiley, 1966.
- [24] H. Nishimoro and G. Oritz, Elements of Phase Transition and Critical Phenomena. Oxford University Press, 2011.