Era of Big Data Processing: A New Approach via Tensor Networks and Tensor Decompositions

Andrzej CICHOCKI RIKEN Brain Science Institute, Japan and Systems Research Institute of the Polish Academy of Science, Poland a.cichocki@riken.jp

Part of this work was presented on the International Workshop on Smart Info-Media Systems in Asia, (invited talk - SISA-2013) Sept.30–Oct.2, 2013, Nagoya, Japan

Abstract—Many problems in computational neuroscience, pattern/image recognition, processing and machine learning generate massive amounts of multidimensional data with multiple aspects and high dimensionality. Tensors (i.e., multi-way arrays) provide often a natural and compact representation for such massive multidimensional data via suitable low-rank approximations. Big data analytics require novel technologies to efficiently process huge datasets within tolerable elapsed times. Such a new emerging technology for multidimensional big data is a multiway analysis via tensor networks (TNs) and tensor decompositions (TDs) which represent tensors by sets of factor (component) matrices and lower-order (core) tensors. Dynamic tensor analysis allows us to discover meaningful hidden structures of complex data and to perform generalizations by capturing multi-linear and multi-aspect relationships. We will discuss some fundamental TN models, their mathematical and graphical descriptions and associated learning algorithms for large-scale TDs and TNs, with many potential applications including: Anomaly detection, feature extraction, classification, cluster analysis, data fusion and integration, pattern recognition, predictive modeling, regression, time series analysis and multiway component analysis.

Keywords: Large-scale HOSVD, Tensor decompositions, CPD, Tucker models, Hierarchical Tucker (HT) decomposition, low-rank tensor approximations (LRA), Tensorization/Quantization, tensor train (TT/QTT) - Matrix Product States (MPS), Matrix Product Operator (MPO), DMRG, Strong Kronecker Product (SKP).

I. Introduction and Motivations

Big Data consists of multidimensional, multi-modal data-sets that are so huge and complex that they cannot be easily stored or processed by using standard computers. Big data are characterized not only by big Volume but also another specific "V" features (see Fig. 1). High Volume implies the need for algorithms that are scalable; High Velocity address the challenges related to process data in near real-time, or virtually real-time; High Veracity demands robust and predictive algorithms for noisy, incomplete or inconsistent data, and finally, high Variety may require integration across different kind of data,

e.g., neuroimages, time series, spiking trains, genetic and behavior data. Many challenging problems for big data

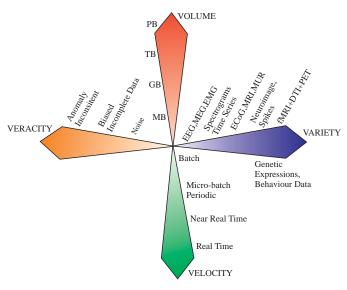
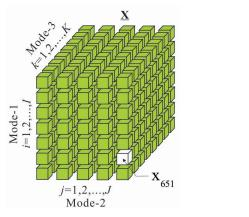


Figure 1: Big Data analysis for neuroscience recordings. Brain data can be recorded by electroencephalography (EEG), electrocorticography (ECoG), magnetoencephalography (MEG), fMRI, DTI, PET, Multi Unit Recording (MUR). This involves analysis of multiple modalities/multiple subjects neuroimages, spectrograms, time series, genetic and behavior data. One of the challenges in computational and system neuroscience is to make fusion (assimilation) of such data and to understand the multiple relationships among them in such tasks as perception, cognition and social interactions. The our "V"s of big data: Volume - scale of data, Variety - different forms of data, Veracity - uncertainty of data, and Velocity - analysis of streaming data, comprise the challenges ahead of us.

are related to capture, manage, search, visualize, cluster, classify, assimilate, merge, and process the data within a tolerable elapsed time, hence demanding new innovative solutions and technologies. Such emerging technology is Tensor Decompositions (TDs) and Tensor Networks (TNs) via low-rank matrix/tensor approximations. The challenge is how to analyze large-scale, multiway data



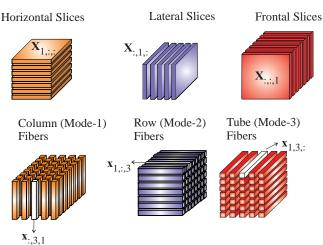


Figure 2: A 3rd-order tensor $\underline{\mathbf{X}} \in \mathbb{R}^{I \times J \times K}$, with entries $x_{i,j,k} = \underline{\mathbf{X}}(i,j,k)$ and its sub-tensors: Slices and fibers. All fibers are treated as column vectors.

sets. Data explosion creates deep research challenges that require new scalable, TD and TN algorithms.

Tensors are adopted in diverse branches of science such as a data analysis, signal and image processing [1]–[4], Psychometric, Chemometrics, Biometric, Quantum Physics/Information, and Quantum Chemistry [5]–[7]. Modern scientific areas such as bioinformatics or computational neuroscience generate massive amounts of data collected in various forms of large-scale, sparse tabular, graphs or networks with multiple aspects and high dimensionality.

Tensors, which are multi-dimensional generalizations of matrices (see Fig. 2 and Fig. 3), provide often a useful representation for such data. Tensor decompositions (TDs) decompose data tensors in factor matrices, while tensor networks (TNs) represent higher-order tensors by interconnected lower-order tensors. We show that TDs and TNs provide natural extensions of blind source separation (BSS) and 2-way (matrix) Component Analysis (2-way CA) to multi-way component analysis (MWCA) methods. In addition, TD and TN algorithms are suitable for dimensionality reduction and they can handle missing values, and noisy data. Moreover, they are potentially useful for analysis of linked (coupled)

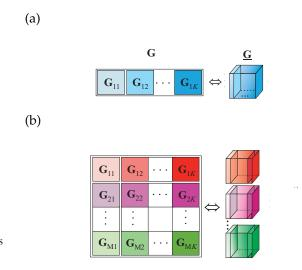


Figure 3: Block matrices and their representations by (a) a 3rd-order tensor and (b) a 4th-order tensor.

block of tensors with millions and even billions of non-zero entries, using the map-reduce paradigm, as well as divide-and-conquer approaches [8]–[10]. This all suggest that multidimensional data can be represented by linked multi-block tensors which can be decomposed into common (or correlated) and distinctive (uncorrelated, indpendent) components [3], [11], [12]. Effective analysis of coupled tensors requires the development of new models and associated algorithms that can identify the core relations that exist among the different tensor modes, and the same tome scale to extremely large datasets. Our objective is to develop suitable models and algorithms for linked low-rank tensor approximations (TAs), and associated scalable software to make such analysis possible.

Review and tutorial papers [2], [4], [13]–[15] and books [1], [5], [6] dealing with TDs already exist, however, they typically focus on standard TDs and/or do not provide explicit links to big data processing topics and do not explore natural connections with emerging areas including multi-block coupled tensor analysis and tensor networks. This paper extends beyond the standard TD models and aims to elucidate the power and flexibility of TNs in the analysis of multi-dimensional, multi-modal, and multi-block data, together with their role as a mathematical backbone for the discovery of hidden structures in large-scale data [1], [2], [4].

Motivations - Why low-rank tensor approximations? A wealth of literature on (2-way) component analysis (CA) and BSS exists, especially on Principal Component Analysis (PCA), Independent Component Analysis (ICA), Sparse Component Analysis (SCA), Nonnegative Matrix Factorizations (NMF), and Morphological Component Analysis (MCA) [1], [16], [17]. These techniques are maturing, and are promising tools for blind source separation (BSS), dimensionality reduction, feature extraction, clustering, classification, and visualization [1], [17].

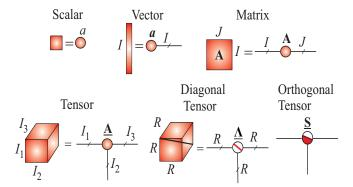


Figure 4: Basic symbols for tensor network diagrams.

The "flattened view" provided by 2-way CA and matrix factorizations (PCA/SVD, NMF, SCA, MCA) may be inappropriate for large classes of real-world data which exhibit multiple couplings and cross-correlations. In this context, higher-order tensor networks give us the opportunity to develop more sophisticated models performing distributed computing and capturing multiple interactions and couplings, instead of standard pairwise interactions. In other words, to discover hidden components within multiway data the analysis tools should account for intrinsic multi-dimensional distributed patterns present in the data.

II. Basic Tensor Operations

A higher-order tensor can be interpreted as a multiway array, as illustrated graphically in Figs. 2, 3 and 4. Our adopted convenience is that tensors are denoted by bold underlined capital letters, e.g., $\underline{\mathbf{X}} \in \mathbb{R}^{I_1 \times I_2 \times \cdots \times I_N}$, and that all data are real-valued. The order of a tensor is the number of its "modes", "ways" or "dimensions", which can include space, time, frequency, trials, classes, and dictionaries. Matrices (2nd-order tensors) are denoted by boldface capital letters, e.g., \mathbf{X} , and vectors (1st-order tensors) by boldface lowercase letters; for instance the columns of the matrix $\mathbf{A} = [a_1, a_2, \ldots, a_R] \in \mathbb{R}^{I \times R}$ are denoted by a_r and elements of a matrix (scalars) are denoted by lowercase letters, e.g., a_{ir} (see Table I).

The most common types of tensor multiplications are denoted by: \otimes for the Kronecker, \odot for the Khatri-Rao, \circledast for the Hadamard (componentwise), \circ for the outer and \times_n for the mode-n products (see Table II).

TNs and TDs can be represented by tensor network diagrams, in which tensors are represented graphically by nodes or any shapes (e.g., circles, spheres, triangular, squares, ellipses) and each outgoing edge (line) emerging from a shape represents a mode (a way, dimension, indices) (see Fig. 4) Tensor network diagrams are very useful not only in visualizing tensor decompositions, but also in their different transformations/reshapings and graphical illustrations of mathematical (multilinear) operations.

It should also be noted that block matrices and hierarchical block matrices can be represented by tensors.

TABLE I: Basic tensor notation and symbols. A tensor are denoted by underline bold capital letters, matrices by uppercase bold letters, vectors by lowercase boldface letters and scalars by lowercase letters.

$\underline{\mathbf{X}} \in \mathbb{R}^{I_1 \times I_2 \times \cdots \times I_N}$	N th-order tensor of size $I_1 \times I_2 \times \cdots \times I_N$
\underline{G} , \underline{G}_{r} , \underline{G}_{X} , \underline{G}_{Y} , \underline{S}	core tensors
$\underline{\mathbf{\Lambda}} \in \mathbb{R}^{R \times R \times \dots \times R}$	N th-order diagonal core tensor with nonzero λ_r entries on main diagonal
$\mathbf{A} = [a_1, a_2, \dots, a_R] \in \mathbb{R}^{I \times R}$	matrix with column vectors $a_r \in \mathbb{R}^I$ and entries a_{ir}
A , B , C , B ⁽ⁿ⁾ , U ⁽ⁿ⁾	component matrices
$\boldsymbol{i} = [i_1, i_2, \dots, i_N]$	vector of indices
$\mathbf{X}_{(n)} \in \mathbb{R}^{I_n \times I_1 \cdots I_{n-1} I_{n+1} \cdots I_N}$	mode- n unfolding of \underline{X}
$x_{:,i_2,i_3,\ldots,i_N}$	mode-1 fiber of \underline{X} obtained by fixing all but one index
$\mathbf{X}_{:,:,i_3,,i_N}$	tensor slice of $\underline{\boldsymbol{X}}$ obtained by fixing all but two indices
$\mathbf{X}_{:,:,:,i_4,,i_N}$	subtensor of $\underline{\mathbf{X}}$, in which several indices are fixed
$x = \text{vec}(\underline{X})$	vectorization of \underline{X}
diag{•}	diagonal matrix

For example, 3rd-order and 4th-order tensors that can be represented by block matrices as illustrated in Fig. 3 and all algebraic operations can be performed on block matrices. Analogously, higher-order tensors can be represented as illustrated in Fig. 5 and Fig. 6. Subtensors are formed when a subset of indices is fixed. Of particular interest are *fibers*, defined by fixing every index but one, and *matrix slices* which are two-dimensional sections (matrices) of a tensor, obtained by fixing all the indices but two (see Fig. 2). A matrix has two modes: rows and columns, while an *N*th-order tensor has *N* modes.

The process of unfolding (see Fig. 7) flattens a tensor into a matrix. In the simplest scenario, mode-n unfolding (matricization, flattening) of the tensor $\underline{\mathbf{A}} \in \mathbb{R}^{I_1 \times I_2 \times \cdots \times I_N}$ yields a matrix $\mathbf{A}_{(n)} \in \mathbb{R}^{I_n \times (I_1 \cdots I_{n-1} I_{n+1} \cdots I_N)}$, with entries $a_{i_n,(j_1,\dots,i_{n-1},j_{n+1},\dots,i_N)}$ such that remaining indices $(i_1,\dots,i_{n-1},i_{n+1},\dots,i_N)$ are arranged in a specific order, e.g., in the lexicographical order [4]. In tensor networks we use, typically a generalized mode-([n]) unfolding as illustrated in Fig. 7 (b).

By a multi-index $i = i_1, i_2, ..., i_N$, we denote an index which takes all possible combinations of values of $i_1, i_2, ..., i_n$, for $i_n = 1, 2, ..., I_n$ in a specific and consistent orders. The entries of matrices or tensors in matricized and/or vectorized forms can be ordered in

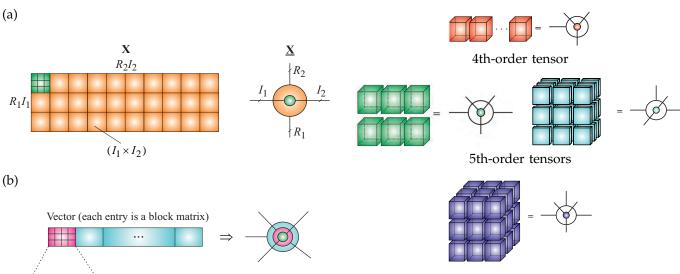


Figure 6: Graphical representations and symbols for higher-order block tensors. Each block represents a 3rd-order tensor or 2nd-order tensor. An external circle represent a global structure of the block tensor (e.g., a vector, a matrix, a 3rd-order tensor) and inner circle represents a structure of each element of the block tensor.

6th-order tensor

Vector (each entry is a block matrix)

...

Matrix

Block matrix

(c)

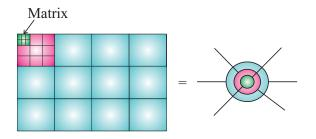


Figure 5: Hierarchical block matrices and their representations as tensors: (a) a 4th-order tensor for a block matrix $\mathbf{X} \in \mathbb{R}^{R_1 I_1 \times R_2 I_2}$, comprising block matrices $\mathbf{X}_{r_1, r_2} \in \mathbb{R}^{I_1 \times I_2}$, (b) a 5th-order tensor and (c) a 6th-order tensor.

at least two different ways.

Remark: The multi–index can be defined using two different conventions:

1) The little-endian convention

$$\overline{i_1, i_2, \dots, i_N} = i_1 + (i_2 - 1)I_1 + (i_3 - 1)I_1I_2
\dots + (i_N - 1)I_1 \dots I_{N-1}.$$
(1)

2) The big-endian

$$\overline{i_1, i_2, \dots, i_N} = i_N + (i_{N-1} - 1)I_N + + (i_{N-2} - 1)I_N I_{N-1} + \dots + (i_1 - 1)I_2 \dots I_N.$$
 (2)

The little–endian notation is consistent with the Fortran style of indexing, while the big–endian notation is similar to numbers written in the positional system and corresponds to reverse lexicographic order. The definition unfolding of tensors and the Kronecker (tensor) product \otimes should be also consistent with the chosen

convention¹. In this paper we will use the big-endian notation, however it is enough to remember that $c = a \otimes b$ means that $c_{\overline{i,j}} = a_i b_j$.

The Kronecker product of two tensors: $\underline{\mathbf{A}} \in \mathbb{R}^{I_1 \times I_2 \dots \times I_N}$ and $\underline{\mathbf{B}} \in \mathbb{R}^{J_1 \times J_2 \times \dots \times J_N}$ yields $\underline{\mathbf{C}} = \underline{\mathbf{A}} \otimes \underline{\mathbf{B}} \in \mathbb{R}^{I_1 I_2 \times \dots \times I_N J_N}$, with entries $c_{\overline{i_1,j_1},\dots,\overline{i_N,j_N}} = a_{i_1,\dots,i_N} b_{j_1,\dots,j_N}$, where $\overline{i_n,j_n} = j_n + (i_n - 1)J_n$.

The mode-n product of a tensor $\underline{\mathbf{A}} \in \mathbb{R}^{I_1 \times \cdots \times I_N}$ by a vector $\mathbf{b} \in \mathbb{R}^{I_n}$ is defined as a tensor $\underline{\mathbf{C}} = \underline{\mathbf{A}} \bar{\mathbf{x}}_n \mathbf{b} \in \mathbb{R}^{I_1 \times \cdots \times I_{n-1} \times I_{n+1} \times \cdots \times I_N}$, with entries $c_{i_1,\dots,i_{n-1},i_{n+1},\dots,i_N} = \sum_{i_n=1}^{I_n} (a_{i_1,i_2,\dots,i_N}) b_{i_n}$, while a mode-n product of the tensor $\underline{\mathbf{A}} \in \mathbb{R}^{I_1 \times \cdots \times I_N}$ by a matrix $\mathbf{B} \in \mathbb{R}^{J \times I_n}$ is the tensor $\underline{\mathbf{C}} = \underline{\mathbf{A}} \times_n \mathbf{B} \in \mathbb{R}^{I_1 \times \cdots \times I_{n-1} \times J \times I_{n+1} \times \cdots \times I_N}$, with entries $c_{i_1,i_2,\dots,i_{n-1},j,i_{n+1},\dots,i_N} = \sum_{i_n=1}^{I_n} a_{i_1,i_2,\dots,i_N} b_{j,i_n}$. This can also be expressed in a matrix form as $\mathbf{C}_{(n)} = \mathbf{B} \mathbf{A}_{(n)}$ (see Fig. 8), which allows us to employ fast matrix by vector and matrix by matrix multiplications for very large scale problems.

If we take all the modes, then we have a full multilinear product of a tensor and a set of matrices, which is compactly written as [4] (see Fig. 9 (a))):

$$\underline{\mathbf{C}} = \underline{\mathbf{G}} \times_1 \mathbf{B}^{(1)} \times_2 \mathbf{B}^{(2)} \cdots \times_N \mathbf{B}^{(N)}$$
$$= [\underline{\mathbf{G}}; \mathbf{B}^{(1)}, \mathbf{B}^{(2)}, \dots, \mathbf{B}^{(N)}]. \tag{3}$$

In a similar way to mode-n multilinear product, we can define the mode- $\binom{m}{n}$ product of two tensors (tensor contraction) $\underline{\mathbf{A}} \in \mathbb{R}^{I_1 \times I_2 \times ... \times I_N}$ and

¹The standard and more popular definition in multilinear algebra assumes the big–endian convention, while for the development of the efficient program code for big data usually the little–endian convention seems to be more convenient (see for more detail papers of Dolgov and Savostyanov [18], [19]).

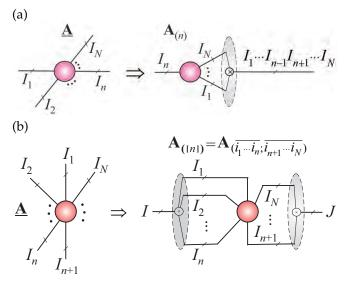


Figure 7: Unfoldings in tensor networks: (a) Graphical representation of the basic mode-n unfolding (matricization, flattening) $\mathbf{A}_{(n)} \in \mathbb{R}^{I_n \times I_1 \cdots I_{n-1} I_{n+1} \cdots I_N}$ for an Nth-order tensor $\underline{\mathbf{A}} \in \mathbb{R}^{I_1 \times I_2 \times \cdots \times I_N}$. (b) More general unfolding of the Nth-order tensor into a matrix $\mathbf{A}_{([n])} = \mathbf{A}_{(\overline{i_1, \dots, i_n}; \overline{i_{n+1}, \dots, i_N})} \in \mathbb{R}^{I_1 I_2 \cdots I_n \times I_{n+1} \cdots I_N}$. All entries of an unfolded tensor are arranged in a specific order, e.g., in lexicographical order. In a more general case, let $r = \{m_1, m_2, \dots, m_R\} \subset \{1, 2, \dots, N\}$ be the row indices and $c = \{n_1, n_2, \dots, n_C\} \subset \{1, 2, \dots, N\} - r$ be the column indices, then the mode-(r, c) unfolding of $\underline{\mathbf{A}}$ is denoted as $\mathbf{A}_{(r,c)} \in \mathbb{R}^{I_{m_1} I_{m_2} \cdots I_{m_R} \times I_{n_1} I_{n_2} \cdots I_{n_C}}$.

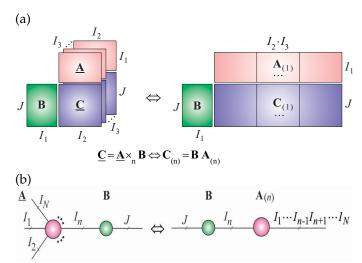


Figure 8: From a matrix format to the tensor network format. (a) Multilinear mode-1 product of a 3rd-order tensor $\underline{\mathbf{A}} \in \mathbb{R}^{I_1 \times I_2 \times I_3}$ and a factor (component) matrix $\mathbf{B} \in \mathbb{R}^{J \times I_1}$ yields a tensor $\underline{\mathbf{C}} = \underline{\mathbf{A}} \times_1 \mathbf{B} \in \mathbb{R}^{J \times I_2 \times I_3}$. This is equivalent to simple matrix multiplication formula $\mathbf{C}_{(1)} = \mathbf{B}\mathbf{A}_{(1)}$. (b) Multilinear mode-n product an Nth-order tensor and a factor matrix $\mathbf{B} \in \mathbb{R}^{J \times I_n}$.

 $\underline{\mathbf{B}} \in \mathbb{R}^{J_1 \times J_2 \times \cdots \times J_M}$, with common modes $I_n = J_m$ that yields an (N + M - 2)-order tensor $\underline{\mathbf{C}} \in \mathbb{R}^{I_1 \times \cdots I_{n-1} \times I_{n+1} \times \cdots \times I_N \times J_1 \times \cdots J_{m-1} \times J_{m+1} \times \cdots \times J_M}$:

$$\mathbf{C} = \mathbf{A} \times_{n}^{m} \mathbf{B}, \tag{4}$$

with entries $c_{i_1,...i_{n-1},i_{n+1},...i_N,j_1,...j_{m-1},j_{m+1},...j_M}$

TABLE II: Basic tensor/matrix operations.

 $\sum_{i=1}^{I_n} a_{i_1,\dots,i_{n-1}, i \, i_{n+1},\dots i_N} b_{j_1,\dots,j_{m-1}, i, j_{m+1},\dots,j_M}$ (see Fig. 10 (a)). This operation can be considered as a contraction of two tensors in single common mode. Tensors can be contracted in several modes or even in all modes as illustrated in Fig. 10.

If not confusing a super- or sub-index m,n can be neglected. For example, the multilinear product of the tensors $\underline{\mathbf{A}} \in \mathbb{R}^{I_1 \times I_2 \times \cdots \times I_N}$ and $\underline{\mathbf{B}} \in \mathbb{R}^{J_1 \times J_2 \times \cdots \times J_M}$, with a common modes $I_N = I_1$ can be written as

$$\underline{\mathbf{C}} = \underline{\mathbf{A}} \times_{N}^{1} \underline{\mathbf{B}} = \underline{\mathbf{A}} \times_{N} \underline{\mathbf{B}} = \underline{\mathbf{A}} \bullet \underline{\mathbf{B}}$$

$$\in \mathbb{R}^{I_{1} \times I_{2} \times \times I_{N-1} \times \times J_{2} \times \cdots \times J_{M}}, \tag{5}$$

with entries: $c_{i_2,i_3,\dots,i_N,j_1,j_3,\dots,j_M} = \sum_{i=1}^{I_1} a_{i,i_2,\dots,i_N} b_{j_1,i,j_3,\dots,j_M}$. Furthermore, note that for multiplications of matrices and vectors this notation implies that $\mathbf{A} \times_2^1 \mathbf{B} = \mathbf{A} \mathbf{B}$, $\mathbf{A} \times_2^2 \mathbf{B} = \mathbf{A} \mathbf{B}^T$, $\mathbf{A} \times_{1,2}^{1,2} \mathbf{B} = \langle \mathbf{A}, \mathbf{B} \rangle$, and $\mathbf{A} \times_2^1 x = \mathbf{A} \times_2 x = \mathbf{A} x$.

Remark: If we use contraction for more than two tensors the order has to be specified (defined) as follows: $\mathbf{\underline{A}} \times_a^b \mathbf{\underline{B}} \times_c^d \mathbf{\underline{C}} = \mathbf{\underline{A}} \times_a^b (\mathbf{\underline{B}} \times_c^d \mathbf{\underline{C}})$ for b < c.

The outer or tensor product $\underline{\mathbf{C}} = \underline{\mathbf{A}} \circ \underline{\mathbf{B}}$ of the tensors $\underline{\mathbf{A}} \in \mathbb{R}^{I_1 \times \cdots \times I_N}$ and $\underline{\mathbf{B}} \in \mathbb{R}^{J_1 \times \cdots \times J_M}$ is the tensor $\underline{\mathbf{C}} \in \mathbb{R}^{I_1 \times \cdots \times I_N \times J_1 \times \cdots \times J_M}$, with entries $c_{i_1, \dots, i_N, j_1, \dots, j_M} = a_{i_1, \dots, i_N} \ b_{j_1, \dots, j_M}$. Specifically, the outer product of two

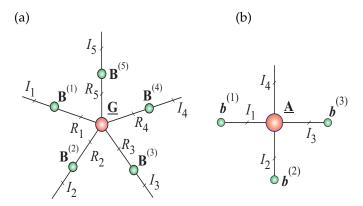


Figure 9: Multilinear products via tensor network diagrams. (a) Multilinear full product of tensor (Tucker decomposition) $\underline{\mathbf{G}} \in \mathbb{R}^{R_1 \times R_2 \times \cdots \times R_5}$ and factor (component) matrices $\mathbf{B}^{(n)} \in \mathbb{R}^{I_n \times R_n}$ $(n = 1, 2, \dots, 5)$ yields the Tucker tensor decomposition $\underline{\mathbf{C}} = \underline{\mathbf{G}} \times_1 \mathbf{B}^{(1)} \times_2 \mathbf{B}^{(2)} \cdots \times_5 \mathbf{B}^{(5)} \in \mathbb{R}^{I_1 \times I_2 \times \cdots \times I_5}$. b) Multilinear product of tensor $\underline{\mathbf{A}} \in \mathbb{R}^{I_1 \times I_2 \times \cdots \times I_4}$ and vectors $\boldsymbol{b}_n \in \mathbb{R}^{I_n}$ (n = 1, 2, 3) yields a vector $\boldsymbol{c} = \underline{\mathbf{A}} \bar{\times}_1 \boldsymbol{b}^{(1)} \bar{\times}_2 \boldsymbol{b}^{(2)} \bar{\times}_3 \boldsymbol{b}^{(3)} \in \mathbb{R}^{I_4}$.

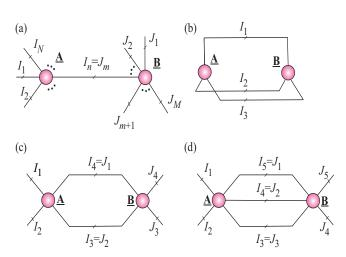


Figure 10: Examples of tensor contractions: (a) Multilinear product of two tensors is denoted by $\underline{\mathbf{C}} = \underline{\mathbf{A}} \times_n^m \underline{\mathbf{B}}$. (b) Inner product of two 3rd-order tensors yields a scalar $c = \langle \underline{\mathbf{A}}, \underline{\mathbf{B}} \rangle = \underline{\mathbf{A}} \times_{1,2,3}^{\mathbf{A}} \underline{\mathbf{B}} = \underline{\mathbf{A}} \times \underline{\mathbf{B}} = \sum_{i_1,i_2,i_3} a_{i_1,i_2,i_3} b_{i_1,i_2,i_3}$. (c) Tensor contraction of two 4th-order tensors yields $\underline{\mathbf{C}} = \underline{\mathbf{A}} \times_{4,3}^{1,2} \underline{\mathbf{B}} \in \mathbb{R}^{I_1 \times I_2 \times J_3 \times J_4}$, with entries $c_{i_1,i_2,j_3,j_4} = \sum_{i_3,i_4} a_{i_1,i_2,i_3,i_4} b_{i_4,i_3,j_3,j_4}$. (d) Tensor contraction of two 5th-order tensors yields 4th-order tensor $\underline{\mathbf{C}} = \underline{\mathbf{A}} \times_{3,4,5}^{1,2,3} \underline{\mathbf{B}} \in \mathbb{R}^{I_1 \times I_2 \times J_4 \times J_5}$, with entries $c_{i_1,i_2,j_3,i_4,i_5} = \sum_{i_3,i_4,i_5} a_{i_1,i_2,i_3,i_4,i_5} b_{i_5,i_4,i_3,j_4,j_5}$.

nonzero vectors $\mathbf{a} \in \mathbb{R}^I$, $\mathbf{b} \in \mathbb{R}^J$ produces a rank-1 matrix $\mathbf{X} = \mathbf{a} \circ \mathbf{b} = \mathbf{a} \mathbf{b}^T \in \mathbb{R}^{I \times J}$ and the outer product of three nonzero vectors: $\mathbf{a} \in \mathbb{R}^I$, $\mathbf{b} \in \mathbb{R}^J$ and $\mathbf{c} \in \mathbb{R}^K$ produces a 3rd-order rank-1 tensor: $\underline{\mathbf{X}} = \mathbf{a} \circ \mathbf{b} \circ \mathbf{c} \in \mathbb{R}^{I \times J \times K}$, whose entries are $x_{ijk} = a_i \ b_j \ c_k$. A tensor $\underline{\mathbf{X}} \in \mathbb{R}^{I_1 \times I_2 \times \cdots \times I_N}$ is said to be rank-1 if it can be expressed exactly as $\underline{\mathbf{X}} = \mathbf{b}_1 \circ \mathbf{b}_2 \circ \cdots \circ \mathbf{b}_N$, with entries $x_{i_1,i_2,\dots,i_N} = b_{i_1}b_{i_2}\cdots b_{i_N}$, where $\mathbf{b}_n \in \mathbb{R}^{I_n}$ are nonzero vectors. We refer to [1], [4] for more detail regarding the basic notations and tensor operations.

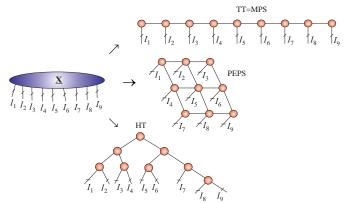


Figure 11: Examples of tensor networks. Illustration of representation of 9th-order tensor $\underline{\mathbf{X}} \in \mathbb{R}^{I_1 \times I_2 \times \cdots \times I_9}$ by different kinds of tensor networks (TNs): Tensor Train (TT) which is equivalent to the Matrix Product State (MPS) (with open boundary conditions (OBC)), the Projected Entangled-Pair State (PEPS), called also Tensor Product States (TPS, and Hierarchical Tucker (HT) decomposition, which is equivalent to the Tree-Tensor Network State (TTNS). The objective is to decompose a high-order tensor into sparsely connected low-order and low-rank tensors, typically 3rd-order and/or 4th-order tensors, called cores.

III. Tensor Networks

A tensor network aims to represent or decompose a higher-order tensor into a set of lower-order tensors (typically, 2nd (matrices) and 3rd-order tensors called cores or components) which are sparsely interconnected. In other words, in contrast to TDs, TNs represent decompositions of the data tensors into a set of sparsely (weakly) interconnected lower-order tensors. Recently, the curse of dimensionality for higher-order tensors has been considerably alleviated or even completely avoided through the concept of tensor networks (TN) [20], [21]. A TN can be represented by a set of nodes interconnected by lines. The lines (leads, branches, edges) connecting tensors between each other correspond to contracted modes, whereas lines that do not go from one tensor to another correspond to open (physical) modes in the TN (see Fig. 11).

An edge connecting two nodes indicates a contraction of the respective tensors in the associated pair of modes as illustrated in Fig. 10. Each free (dangling) edge corresponds to a mode, that is not contracted and, hence, the order of the entire tensor network is given by the number of free edges (called often physical indices). A tensor network may not contain any loops, i.e., any edges connecting a node with itself. Some examples of tensor network diagrams are given in Fig. 11.

If a tensor network is a tree, i.e., it does not contain any cycle, each of its edges splits the modes of the data tensor into two groups, which is related to the suitable matricization of the tensor. If, in such a tree tensor network, all nodes have degree 3 or less, it corresponds to an Hierarchical Tucker (HT) decomposition shown in Fig. 12 (a). The HT decomposition has been first introduced

in scientific computing by Hackbusch and Kühn and further developed by Grasedyck, Kressner, Tobler and others [7], [22]–[26]. Note that for 6th-order tensor, there are two such tensor networks (see Fig. 12 (b)), and for 10th-order there are 11 possible HT decompositions [24], [25].

A simple approach to reduce the size of core tensors is to apply distributed tensor networks (DTNs), which consists in two kinds of cores (nodes): Internal cores (nodes) which have no free edges and external cores which have free edges representing physical indices of a data tensor as illustrated in Figs. 12 and 13.

The idea in the case of the Tucker model, is that a core tensor is replaced by distributed sparsely interconnected cores of lower-order, resulting in a Hierarchical Tucker (HT) network in which only some cores are connected (associated) directly with factor matrices [7], [22], [23], [26].

For some very high-order data tensors it has been observed that the ranks R_n (internal dimensions of cores) increase rapidly with the order of the tensor and/or with an increasing accuracy of approximation for any choice of tensor network, that is, a tree (including TT and HT decompositions) [25]. For such cases, the Projected Entangled-Pair State (PEPS) or the Multi-scale Entanglement Renormalization Ansatz (MERA) tensor networks can be used. These contain cycles, but have hierarchical structures (see Fig. 13). For the PEPS and MERA TNs the ranks can be kept considerably smaller, at the cost of employing 5th and 4th-order cores and consequently a higher computational complexity w.r.t. tensor contractions. The main advantage of PEPS and MERA is that the size of each core tensor in the internal tensor network structure is usually much smaller than the cores in TT/HT decompositions, so consequently the total number of parameters can be reduced. However, it should be noted that the contraction of the resulting tensor network becomes more difficult when compared to the basic tree structures represented by TT and HT models. This is due to the fact that the PEPS and MERA tensor networks contain loops.

IV. Basic Tensor Decompositions and their Representation via Tensor Networks Diagrams

The main objective of a standard tensor decomposition is to factorize a data tensor into physically interpretable or meaningful factor matrices and a single core tensor which indicates the links between components (vectors of factor matrices) in different modes.

A. Constrained Matrix Factorizations and Decompositions – Two-Way Component Analysis

Two-way Component Analysis (2-way CA) exploits *a priori* knowledge about different characteristics, features or morphology of components (or source signals) [1], [27] to find the hidden components thorough constrained

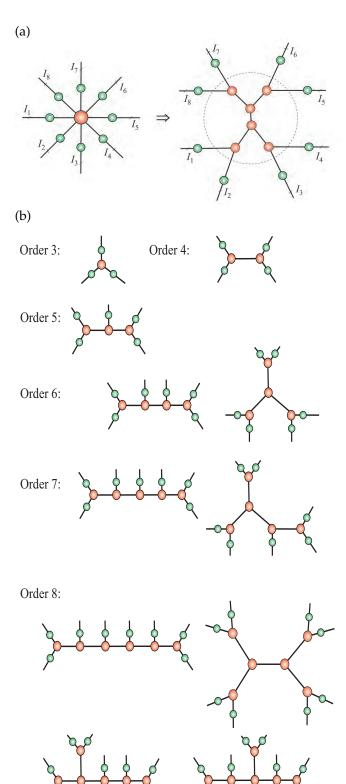


Figure 12: (a) The standard Tucker decomposition and its transformation into Hierarchical Tucker (HT) model for an 8th-order tensor using interconnected 3rd-order core tensors. (b) Various exemplary structure HT/TT models for different order of data tensors. Green circles indicate factor matrices while red circles indicate cores.

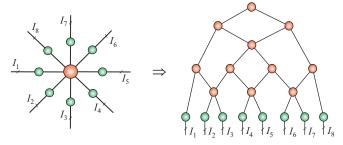


Figure 13: Alternative distributed representation of 8th-order Tucker decomposition where a core tensor is replaced by MERA (Multi-scale Entanglement Renormalization Ansatz) tensor network which employs 3rd-order and 4th-order core tensors. For some data-sets, the advantage of such model is relatively low size (dimensions) of the distributed cores.

matrix factorizations of the form

$$\mathbf{X} = \mathbf{A}\mathbf{B}^T + \mathbf{E} = \sum_{r=1}^R a_r \circ b_r + \mathbf{E} = \sum_{r=1}^R a_r b_r^T + \mathbf{E}, \quad (6)$$

where the constraints imposed on factor matrices **A** and/or **B** include orthogonality, sparsity, statistical independence, nonnegativity or smoothness. The CA can be considered as a bilinear (2-way) factorization, where $\mathbf{X} \in \mathbb{R}^{I \times J}$ is a known matrix of observed data, $\mathbf{E} \in \mathbb{R}^{I \times J}$ represents residuals or noise, $\mathbf{A} = [a_1, a_2, \ldots, a_R] \in \mathbb{R}^{I \times R}$ is the unknown (usually, full column rank R) mixing matrix with R basis vectors $\mathbf{a}_r \in \mathbb{R}^I$, and $\mathbf{B} = [\mathbf{b}_1, \mathbf{b}_2, \ldots, \mathbf{b}_R] \in \mathbb{R}^{J \times R}$ is the matrix of unknown components (factors, latent variables, sources).

Two-way component analysis (CA) refers to a class of signal processing techniques that decompose or encode superimposed or mixed signals into components with certain constraints or properties. The CA methods exploit *a priori* knowledge about the true nature or diversities of latent variables. By diversity, we refer to different characteristics, features or morphology of sources or hidden latent variables [27].

For example, the columns of the matrix **B** that represent different data sources should be: as statistically independent as possible for ICA; as sparse as possible for SCA; take only nonnegative values for (NMF) [1], [16], [27].

Remark: Note that matrix factorizations have an inherent symmetry, Eq. (6) could be written as $\mathbf{X}^T \approx \mathbf{B} \mathbf{A}^T$, thus interchanging the roles of sources and mixing process.

Singular value decomposition (SVD) of the data matrix $\mathbf{X} \in \mathbb{R}^{I \times J}$ is a special case of the factorization in Eq. (6). It is exact and provides an explicit notion of the range and null space of the matrix \mathbf{X} (key issues in low-rank approximation), and is given by

$$\mathbf{X} = \mathbf{U} \mathbf{\Sigma} \mathbf{V}^T = \sum_{r=1}^R \sigma_r \ \mathbf{u}_r \mathbf{v}_r^T = \sum_{r=1}^R \sigma_r \ \mathbf{u}_r \circ \mathbf{v}_r, \tag{7}$$

where **U** and **V** are column-wise orthonormal matrices and Σ is a diagonal matrix containing only nonnegative singular values σ_r .

Another virtue of component analysis comes from a representation of multiple-subject, multiple-task datasets by a set of data matrices X_k , allowing us to perform simultaneous matrix factorizations:

$$\mathbf{X}_k \approx \mathbf{A}_k \mathbf{B}_k^T, \qquad (k = 1, 2, \dots, K),$$
 (8)

subject to various constraints. In the case of statistical independence constraints, the problem can be related to models of group ICA through suitable pre-processing, dimensionality reduction and post-processing procedures [28].

The field of CA is maturing and has generated efficient algorithms for 2-way component analysis (especially, for sparse/functional PCA/SVD, ICA, NMF and SCA) [1], [16], [29]. The rapidly emerging field of tensor decompositions is the next important step that naturally generalizes 2-way CA/BSS algorithms and paradigms. We proceed to show how constrained matrix factorizations and component analysis (CA) models can be naturally generalized to multilinear models using constrained tensor decompositions, such as the Canonical Polyadic Decomposition (CPD) and Tucker models, as illustrated in Figs. 14 and 15.

B. The Canonical Polyadic Decomposition (CPD)

The CPD (called also PARAFAC or CANDECOMP) factorizes an Nth-order tensor $\underline{\mathbf{X}} \in \mathbb{R}^{I_1 \times I_2 \times \cdots \times I_N}$ into a linear combination of terms $\boldsymbol{b}_r^{(1)} \circ \boldsymbol{b}_r^{(2)} \circ \cdots \circ \boldsymbol{b}_r^{(N)}$, which are rank-1 tensors, and is given by [30]–[32]

$$\underline{\mathbf{X}} \cong \sum_{r=1}^{R} \lambda_r \, \boldsymbol{b}_r^{(1)} \circ \boldsymbol{b}_r^{(2)} \circ \cdots \circ \boldsymbol{b}_r^{(N)}
= \underline{\boldsymbol{\Lambda}} \times_1 \mathbf{B}^{(1)} \times_2 \mathbf{B}^{(2)} \cdots \times_N \mathbf{B}^{(N)}
= [\underline{\boldsymbol{\Lambda}}; \mathbf{B}^{(1)}, \mathbf{B}^{(2)}, \dots, \mathbf{B}^{(N)}],$$
(9)

where the only non-zero entries λ_r of the diagonal core tensor $\underline{\mathbf{G}} = \underline{\mathbf{\Lambda}} \in \mathbb{R}^{R \times R \times \cdots \times R}$ are located on the main diagonal (see Fig. 14 for a 3rd-order and 4th-order tensors).

Via the Khatri-Rao products the CPD can also be expressed in a matrix/vector form as:

$$\mathbf{X}_{(n)} \cong \mathbf{B}^{(n)} \mathbf{\Lambda} (\mathbf{B}^{(1)} \odot \cdots \odot \mathbf{B}^{(n-1)} \odot \mathbf{B}^{(n+1)} \odot \cdots \odot \mathbf{B}^{(N)})^T$$

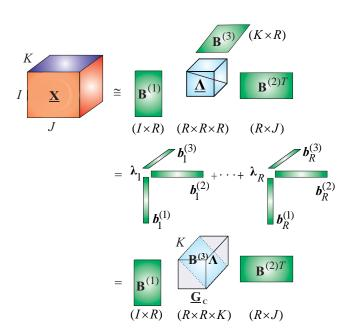
$$\operatorname{vec}(\underline{\mathbf{X}}) \cong [\mathbf{B}^{(1)} \odot \mathbf{B}^{(2)} \odot \cdots \odot \mathbf{B}^{(N)}] \lambda,$$
 (10)

where $\mathbf{B}^{(n)} = [\mathbf{b}_1^{(n)}, \mathbf{b}_2^{(n)}, \dots, \mathbf{b}_R^{(n)}] \in \mathbb{R}^{I_n \times R}$, $\lambda = [\lambda_1, \lambda_2, \dots, \lambda_R]^T$ and $\Lambda = \operatorname{diag}\{\lambda\}$ is a diagonal matrix.

The rank of tensor \underline{X} is defined as the smallest R for which CPD (9) holds exactly.

Algorithms to compute CPD. In the presence of noise in real world applications the CPD is rarely exact and has to be estimated by minimizing a suitable cost function, typically of the Least-Squares (LS) type in the form of the Frobenius norm $||\underline{\mathbf{X}} - [\![\underline{\boldsymbol{\Lambda}}; \mathbf{B}^{(1)}, \mathbf{B}^{(2)}, \dots, \mathbf{B}^{(N)}]\!]||_F$, or using Least Absolute Error (LAE) criteria [33]. The Alternating Least Squares (ALS) algorithms [1], [13],

(a) Standard block diagram



(b) CPD in tensor network notation

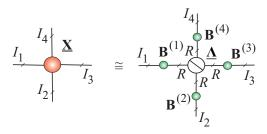


Figure 14: Representation of the CPD. (a) The Canonical Polyadic Decomposition (CPD) of a 3rd-order tensor as: $\underline{\mathbf{X}}\cong\underline{\mathbf{\Lambda}}\times_1\mathbf{B}^{(1)}\times_2\mathbf{B}^{(2)}\times_3\mathbf{B}^{(3)}=\sum_{r=1}^R\lambda_r\;b_r^{(1)}\circ b_r^{(2)}\circ b_r^{(3)}=\underline{\mathbf{G}}_c\times_1\mathbf{B}^{(1)}\times_2\mathbf{B}^{(2)}$ with $\underline{\mathbf{G}}=\underline{\mathbf{\Lambda}}$ and $\underline{\mathbf{G}}_c=\underline{\mathbf{\Lambda}}\times_3\mathbf{B}^{(3)}$. (b) The CPD for a 4th-order tensor as: $\underline{\mathbf{X}}\cong\underline{\mathbf{\Lambda}}\times_1\mathbf{B}^{(1)}\times_2\mathbf{B}^{(2)}\times_3\mathbf{B}^{(3)}\times_4\mathbf{B}^{(4)}=\sum_{r=1}^Rb_r^{(1)}\circ b_r^{(2)}\circ b_r^{(3)}\circ b_r^{(4)}$. The objective of the CPD is to estimate the factor matrices $\mathbf{B}^{(n)}$ and a rank of tensor R, that is, the number of components R.

[31], [34] minimize the LS cost function by optimizing individually each component matrix, while keeping the other component matrices fixed. For instance, assume that the diagonal matrix Λ has been absorbed in one of the component matrices; then, by taking advantage of the Khatri-Rao structure the component matrices $\mathbf{B}^{(n)}$ can be updated sequentially as [4]

$$\mathbf{B}^{(n)} \leftarrow \mathbf{X}_{(n)} \left(\bigodot_{k \neq n} \mathbf{B}^{(k)} \right) \left(\circledast_{k \neq n} (\mathbf{B}^{(k) T} \mathbf{B}^{(k)}) \right)^{\dagger}, \quad (11)$$

which requires the computation of the pseudo-inverse of small $(R \times R)$ matrices.

The ALS is attractive for its simplicity and for well defined problems (not too many, well separated, not

collinear components) and high SNR, the performance of ALS algorithms is often satisfactory. For ill-conditioned problems, more advanced algorithms exist, which typically exploit the rank-1 structure of the terms within CPD to perform efficient computation and storage of the Jacobian and Hessian of the cost function [35], [36].

Constraints. The CPD is usually unique by itself, and does not require constraints to impose uniqueness [37]. However, if components in one or more modes are known to be e.g., nonnegative, orthogonal, statistically independent or sparse, these constraints should be incorporated to relax uniqueness conditions. More importantly, constraints may increase the accuracy and stability of the CPD algorithms and facilitate better physical interpretability of components [38], [39].

C. The Tucker Decomposition

The Tucker decomposition can be expressed as follows [40]:

$$\underline{\mathbf{X}} \cong \sum_{r_1=1}^{R_1} \cdots \sum_{r_N=1}^{R_N} g_{r_1 r_2 \cdots r_N} \left(\mathbf{b}_{r_1}^{(1)} \circ \mathbf{b}_{r_2}^{(2)} \circ \cdots \circ \mathbf{b}_{r_N}^{(N)} \right)$$

$$= \underline{\mathbf{G}} \times_1 \mathbf{B}^{(1)} \times_2 \mathbf{B}^{(2)} \cdots \times_N \mathbf{B}^{(N)}$$

$$= [\underline{\mathbf{G}}; \mathbf{B}^{(1)}, \mathbf{B}^{(2)}, \dots, \mathbf{B}^{(N)}]. \tag{12}$$

where $\underline{\mathbf{X}} \in \mathbb{R}^{I_1 \times I_2 \times \cdots \times I_N}$ is the given data tensor, $\underline{\mathbf{G}} \in \mathbb{R}^{R_1 \times R_2 \times \cdots \times R_N}$ is the core tensor and $\mathbf{B}^{(n)} = [\boldsymbol{b}_1^{(n)}, \boldsymbol{b}_2^{(n)}, \dots, \boldsymbol{b}_{R_n}^{(n)}] \in \mathbb{R}^{I_n \times R_n}$ are the mode-n component matrices, $n = 1, 2, \dots, N$ (see Fig. 15).

Using Kronecker products the decomposition in (12) can be expressed in a matrix and vector form as follows:

$$\mathbf{X}_{(n)} \cong \mathbf{B}^{(n)} \mathbf{G}_{(n)} (\mathbf{B}^{(1)} \cdots \otimes \mathbf{B}^{(n-1)} \otimes \mathbf{B}^{(n+1)} \cdots \otimes \mathbf{B}^{(N)})^T$$

$$\operatorname{vec}(\underline{\mathbf{X}}) \cong [\mathbf{B}^{(1)} \otimes \mathbf{B}^{(2)} \cdots \otimes \mathbf{B}^{(N)}] \operatorname{vec}(\underline{\mathbf{G}}).$$
 (13)

The core tensor (typically, $R_n < I_n$) models a potentially complex pattern of mutual interaction between the vectors (components) in different modes.

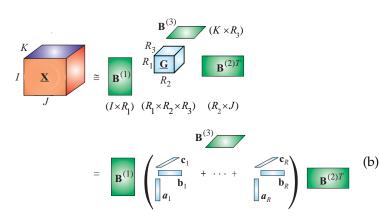
Multilinear rank. The *N*-tuple $(R_1, R_2, ..., R_N)$ is called the multilinear-rank of $\underline{\mathbf{X}}$, if the Tucker decomposition holds exactly.

Note that the CPD can be considered as a special case of the Tucker decomposition, in which the core tensor has nonzero elements only on main diagonal. In contrast to the CPD the Tucker decomposition, in general, is non unique. However, constraints imposed on all factor matrices and/or core tensor can reduce the indeterminacies to only column-wise permutation and scaling [41].

In Tucker model some selected factor matrices can be identity matrices, this leads to Tucker-(K, N) model, which is graphically illustrated in Fig. 16 (a). In a such model (N-K) factor matrices are equal to identity matrices. In the simplest scenario for 3rd-order tensor $\underline{\mathbf{X}} \in \mathbb{R}^{I_1 \times I_2 \times I_3}$ the Tucker-(2,3) model, called simply Tucker-2, can be described as

$$\underline{\mathbf{X}} \cong \underline{\mathbf{G}} \times_1 \mathbf{B}^{(1)} \times_2 \mathbf{B}^{(2)}. \tag{14}$$

(a) Standard block diagram of TD



(b) TD in tensor network notations

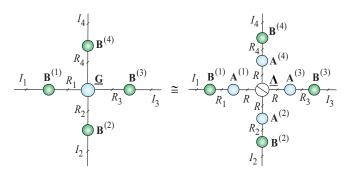


Figure 15: Representation of the Tucker Decomposition (TD). (a) TD of a 3rd-order tensor $\underline{X}\cong \underline{G}\times_1 B^{(1)}\times_2 B^{(2)}\times_3 B^{(3)}$. The objective is to compute factor matrices $B^{(n)}$ and core tensor \underline{G} . In some applications, in the second stage, the core tensor is approximately factorized using the CPD as $\underline{G}\cong \sum_{r=1}^R a_r\circ b_r\circ c_r$. (b) Graphical representation of the Tucker and CP decompositions in two-stage procedure for a 4th-order tensor as: $\underline{X}\cong \underline{G}\times_1 B^{(1)}\times_2 B^{(2)}\cdots\times_4 B^{(4)}= \underline{\mathbb{G}}; B^{(1)}, B^{(2)}, B^{(3)}, B^{(4)}\underline{\mathbb{I}}\cong (\underline{\Lambda}\times_1 A^{(1)}\times_2 A^{(2)}\cdots\times_4 A^{(4)})\times_1 B^{(1)}\times_2 B^{(2)}\cdots\times_4 B^{(4)}= \underline{\mathbb{G}}; B^{(1)}A^{(1)}, B^{(2)}A^{(2)}, B^{(3)}A^{(3)}, B^{(4)}A^{(4)}.$

Similarly, we can define PARALIND/CONFAC-(K, N) models²described as [42]

$$\underline{\mathbf{X}} \cong \underline{\mathbf{G}} \times_{1} \mathbf{B}^{(1)} \times_{2} \mathbf{B}^{(2)} \cdots \times_{N} \mathbf{B}^{(N)}$$

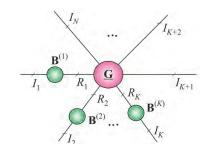
$$= \mathbf{II} : \mathbf{B}^{(1)} \Phi^{(1)}, \dots, \mathbf{B}^{(K)} \Phi^{(K)}, \mathbf{B}^{(K+1)}, \dots, \mathbf{B}^{(N)} \mathbf{I},$$
(15)

where the core tensor, called constrained tensor or interaction tensor, is expressed as

$$\mathbf{G} = \underline{\mathbf{I}} \times_1 \Phi^{(1)} \times_2 \Phi^{(2)} \cdots \times_K \Phi^{(K)}, \tag{16}$$

with $K \leq N$. The factor matrices $\Phi^{(n)} \in \mathbb{R}^{R_n \times R}$, with $R \geq \max(R_n)$ are constrained matrices, called often interaction matrices (see Fig. 16 (b).

Another important, more complex constrained CPD model, which can be represented graphically as nested



(a)

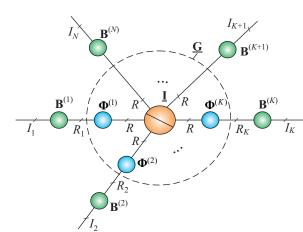


Figure 16: Graphical illustration of constrained Tucker and CPD models: (a) Tucker-(K,N) decomposition of a Nth-order tensor, with $N \geq K$, $\underline{\mathbf{X}} \cong \underline{\mathbf{G}} \times_1 \mathbf{B}^{(1)} \times_2 \mathbf{B}^{(2)} \cdots \times_K \mathbf{B}^{(K)} \times_{K+1} \mathbf{I} \times_{K+2} \cdots \times_N \mathbf{I} = [\![\underline{\mathbf{G}}; \mathbf{B}^{(1)}, \mathbf{B}^{(2)}, \dots, \mathbf{B}^{(K)}]\!]$, (b) Constrained CPD model, called PARALIND/CONFAC-(K,N) $\underline{\mathbf{X}} \cong \underline{\mathbf{G}} \times_1 \mathbf{B}^{(1)} \times_2 \mathbf{B}^{(2)} \cdots \times_N \mathbf{B}^{(N)} = [\![\underline{\mathbf{I}}; \mathbf{B}^{(1)} \boldsymbol{\Phi}^{(1)}, \mathbf{B}^{(2)} \boldsymbol{\Phi}^{(2)}, \dots, \mathbf{B}^{(K)} \boldsymbol{\Phi}^{(K)}, \mathbf{B}^{(K+1)}, \dots, \mathbf{B}^{(N)}]\!]$, where core tensor $\mathbf{G} = \underline{\mathbf{I}} \times_1 \boldsymbol{\Phi}^{(1)} \times_2 \boldsymbol{\Phi}^{(2)} \cdots \times_K \boldsymbol{\Phi}^{(K)}$ with $K \leq N$.

Tucker-(K, N) model is the PARATUCK-(K, N) model (see review paper of Favier and de Almeida [42] and references therein).

D. Multiway Component Analysis Using Constrained Tucker Decompositions

A great success of 2-way component analysis (PCA, ICA, NMF, SCA) is largely due to the various constraints we can impose. Without constraints matrix factorization loses its most sense as the components are rather arbitrary and they do not have any physical meaning. There are various constraints that lead to all kinds of component analysis methods which are able give unique components with some desired physical meaning and properties and hence serve for different application purposes. Just similar to matrix factorization, unconstrained Tucker decompositions generally can only be served as multiway data compression as their results lack physical meaning. In the most practical applications we need to consider constrained Tucker decompositions which can

²PARALIND is abbreviation of PARAllel with LINear Dependencies, while CONFAC means CONstrained FACtor model (for more detail see [42] and references therein.)

provide multiple sets of essential unique components with desired physical interpretation and meaning. This is direct extension of 2-way component analysis and is referred to as multiway component analysis (MWCA) [2].

The MWCA based on Tucker-*N* model can be considered as a natural and simple extension of multilinear SVD and/or multilinear ICA, in which we apply any efficient CA/BSS algorithms to each mode, which provides essential uniqueness [41].

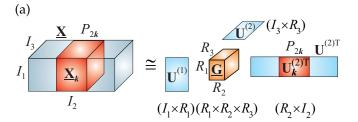
There are two different models to interpret and implement constrained Tucker decompositions for MWCA. (1) the columns of the component matrices $\mathbf{B}^{(n)}$ represent the desired latent variables, the core tensor \mathbf{G} has a role of "mixing process", modeling the links among the components from different modes, while the data tensor \mathbf{X} represents a collection of 1-D or 2-D mixing signals; (2) the core tensor represents the desired (but hidden) N-dimensional signal (e.g., 3D MRI image or 4D video), while the component matrices represent mixing or filtering processes through e.g., time-frequency transformations or wavelet dictionaries [3].

The MWCA based on the Tucker-N model can be computed directly in two steps: (1) for $n=1,2,\ldots,N$ perform model reduction and unfolding of data tensors sequentially and apply a suitable set of CA/BSS algorithms to reduced unfolding matrices $\tilde{\mathbf{X}}_{(n)}$, - in each mode we can apply different constraints and algorithms; (2) compute the core tensor using e.g., the inversion formula: $\hat{\mathbf{G}} = \mathbf{X} \times_1 \mathbf{B}^{(1)\dagger} \times_2 \mathbf{B}^{(2)\dagger} \cdots \times_N \mathbf{B}^{(N)\dagger}$ [41]. This step is quite important because core tensors illuminate complex links among the multiple components in different modes [1].

V. Block-wise Tensor Decompositions for Very Large-Scale Data

Large-scale tensors cannot be processed by commonly used computers, since not only their size exceeds available working memory but also processing of huge data is very slow. The basic idea is to perform partition of a big data tensor into smaller blocks and then perform tensor related operations block-wise using a suitable tensor format (see Fig. 17). A data management system that divides the data tensor into blocks is important approach to both process and to save large datasets. The method is based on a decomposition of the original tensor dataset into small block tensors, which are approximated via TDs. Each block is approximated using low-rank reduced tensor decomposition, e.g., CPD or a Tucker decomposition.

There are three important steps for such approach before we would be able to generate an output: First, an effective tensor representation should be chosen for the input dataset; second, the resulting tensor needs to be partitioned into sufficiently small blocks stored on a distributed memory system, so that each block can fit into the main memory of a single machine; third, a



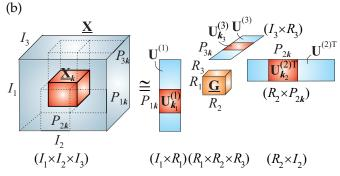


Figure 17: Conceptual models for performing the Tucker decomposition (HOSVD) for large-scale 3rd-order data tensors by dividing the tensors into blocks (a) along one largest dimension mode, with blocks $\underline{\mathbf{X}}_k \cong \underline{\mathbf{G}} \times_1 \mathbf{U}^{(1)} \times_2 \mathbf{U}_k^{(2)} \times_3 \mathbf{U}^{(3)}$, $(k=1,2\ldots,K)$, and (b) along all modes with blocks $\underline{\mathbf{X}}_k \cong \underline{\mathbf{G}} \times_1 \mathbf{U}_{k_1}^{(1)} \times_2 \mathbf{U}_{k_2}^{(2)} \times_3 \mathbf{U}_{k_3}^{(3)}$. The models can be used for an anomaly detection by fixing a core tensor and some factor matrices and by monitoring the changes along one or more specific modes. First, we compute tensor decompositions for sampled (pre-selected) small blocks and in the next step we analyze changes in specific factor matrices $\mathbf{U}^{(n)}$.

suitable algorithm for TD needs to be adapted so that it can take the blocks of the original tensor, and still output the correct approximation as if the tensor for the original dataset had not been partitioned [8]–[10].

Converting the input data tensors from its original format into this block-structured tensor format is straightforward, and needs to be performed as a preprocessing step. The resulting blocks should be saved into separate files on hard disks to allow efficient random or sequential access to all of blocks, which is required by most TD and TN algorithms.

We have successfully applied such techniques to CPD [10]. Experimental results indicate that our algorithms cannot only process out-of-core data, but also achieve high computation speed and good performance.

VI. Multilinear SVD (MLSVD) for Large Scale Problems

MultiLinear Singular Value Decomposition (MLSVD), called also higher-order SVD (HOSVD) can be considered as a special form of the Tucker decomposition [43], [44], in which all factor matrices $\mathbf{B}^{(n)} = \mathbf{U}^{(n)} \in \mathbb{R}^{I_n \times I_m}$ are orthogonal and the core tensor $\underline{\mathbf{G}} = \underline{\mathbf{S}} \in \mathbb{R}^{I_1 \times I_2 \times \cdots \times I_N}$ is all-orthogonal (see Fig. 18).

We say that the core tensor is all-orthogonal if it satisfies the following conditions:

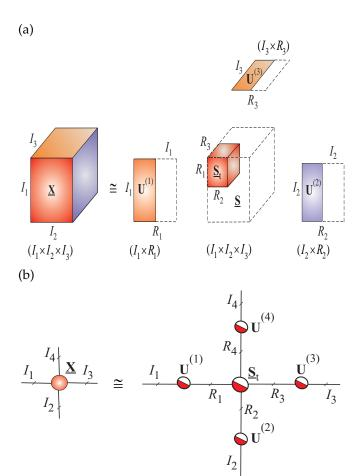


Figure 18: Graphical illustration of the HOSVD. (a) The exact HOSVD and truncated (approximative) HOSVD a for 3rd-order tensor as: $\underline{\mathbf{X}} \cong \underline{\mathbf{S}}_t \times_1 \mathbf{U}^{(1)} \times_2 \mathbf{U}^{(2)} \times_3 \mathbf{U}^{(3)}$ using a truncated SVD. (b) Tensor network notation for the HOSVD for a 4th-order tensor $\underline{\mathbf{X}} \cong \underline{\mathbf{S}}_t \times_1 \mathbf{U}^{(1)} \times_2 \mathbf{U}^{(2)} \times_3 \mathbf{U}^{(3)} \times_4 \mathbf{U}^{(4)}$. All factor matrices $\mathbf{U}^{(n)}$ and the core tensor $\underline{\mathbf{S}}_t$ are orthogonal; due to orthogonality of the core tensor the HOSVD is unique for a specific multilinear rank.

(1) All orthogonality: Slices in each mode are mutually orthogonal, e.g., for a 3rd-order tensor

$$\langle \mathbf{S}_{k}, \mathbf{S}_{l}, \rangle = 0$$
, for $k \neq l$, (17)

(2) Pseudo-diagonality: Frobenius norms of slices in each mode are decreasing with the increase of the running index

$$||\mathbf{S}_{:,k,:}||_F \ge ||\mathbf{S}_{:,l,:}||_F, \quad k \ge l.$$
 (18)

These norms play a role similar to that of the singular values in the matrix SVD.

The orthogonal matrices $\mathbf{U}^{(n)}$ can be in practice computed by the standard SVD or truncated SVD of unfolded mode-n matrices $\mathbf{X}_{(n)} = \mathbf{U}^{(n)} \mathbf{\Sigma}_n \mathbf{V}^{(n)T} \in \mathbb{R}^{I_n \times I_1 \cdots I_{n-1} I_{n+1} \cdots I_N}$. After obtaining the orthogonal matrices $\mathbf{U}^{(n)}$ of left singular vectors of $\mathbf{X}_{(n)}$, for each n, we can compute the core tensor $\mathbf{G} = \mathbf{S}$ as

$$\underline{\mathbf{S}} = \underline{\mathbf{X}} \times_1 \mathbf{U}^{(1) T} \times_2 \mathbf{U}^{(2) T} \cdots \times_N \mathbf{U}^{(N) T}, \tag{19}$$

such that

$$\underline{\mathbf{X}} = \underline{\mathbf{S}} \times_1 \mathbf{U}^{(1)} \times_2 \mathbf{U}^{(2)} \cdots \times_N \mathbf{U}^{(N)}. \tag{20}$$

Due to orthogonality of the core tensor \underline{S} its slices are mutually orthogonal, this reduces to the diagonality in the matrix case.

In some applications we may use a modified HOSVD in which the SVD can be performed not on the unfolding mode-n matrices $\mathbf{X}_{(n)}$ but on their transposes, i.e., $\mathbf{X}_{(n)}^T \cong \mathbf{V}^{(n)} \mathbf{\Sigma}_n \mathbf{U}^{(n)T}$. This leads to the modified HOSVD corresponding to Grassmann manifolds [45], that requires the computation of very large (tall-and-skinny) factor orthogonal matrices $\mathbf{V}^{(n)} \in \mathbb{R}^{I_{\bar{n}} \times I_n}$, where $I_{\bar{n}} = \prod_{k \neq n} I_k = I_1 \cdots I_{n-1} I_{n+1} \cdots I_N$, and the core tensor $\underline{\mathbf{S}} \in \mathbb{R}^{I_{\bar{1}} \times I_{\bar{2}} \times \cdots \times I_{\bar{N}}}$ based on the following model:

$$\underline{\mathbf{X}} = \underline{\tilde{\mathbf{S}}} \times_1 \mathbf{V}^{(1) T} \times_2 \mathbf{V}^{(2) T} \cdots \times_N \mathbf{V}^{(N) T}.$$
 (21)

In practical applications the dimensions of unfolding matrices $\mathbf{X}_{(n)} \in \mathbb{R}^{I_n \times I_{\bar{n}}}$ may be prohibitively large (with $I_{\bar{n}} \gg I_n$), easily exceeding memory of standard computers. A truncated SVD of a large-scale unfolding matrix $\mathbf{X}_{(n)} = \mathbf{U}^{(n)} \mathbf{\Sigma}_n \mathbf{V}^{(n)T}$ is performed by partitioning it into Q slices, as $\mathbf{X}_{(n)} = [\mathbf{X}_{1,n}, \mathbf{X}_{2,n}, \dots, \mathbf{X}_{Q,n}] =$ $\mathbf{U}^{(n)}\mathbf{\Sigma}_{n}[\mathbf{V}_{1,n}^{T},\mathbf{V}_{2,n}^{T},\ldots,\mathbf{V}_{O,n}^{T}]$. Next, the orthogonal matrices $\mathbf{U}^{(n)}$ and the diagonal matrices Σ_n are obtained from eigenvalue decompositions $\mathbf{X}_{(n)}\mathbf{X}_{(n)}^T = \mathbf{U}^{(n)}\mathbf{\Sigma}_n^2\mathbf{U}^{(n)T} =$ $\sum_{q} \mathbf{X}_{q,n} \mathbf{X}_{q,n}^T \in \mathbb{R}^{I_n \times I_n}$, allowing for the terms $\mathbf{V}_{q,n} =$ $\mathbf{X}_{a,n}^T \mathbf{U}^{(n)} \mathbf{\Sigma}_n^{-1}$ to be computed separately. This allows us to optimize the size of the *q*-th slice $\mathbf{X}_{q,n} \in \mathbb{R}^{I_n \times (I_{\bar{n}}/Q)}$ so as to match the available computer memory. Such a simple approach to compute matrices $\mathbf{U}^{(n)}$ and/or $\mathbf{V}^{(n)}$ does not require loading the entire unfolding matrices at once into computer memory, instead the access to the dataset is sequential. Depending on the size of computer memory, the dimension I_n is typically less than 10,000, while there is no limit on the dimension $I_{\bar{n}} = \prod_{k \neq n} I_k$. More sophisticated approaches which also exploit partition of matrices or tensors into blocks for QR/SVD, PCA, NMF/NTF and ICA can be found in [10], [29], [46]–[48].

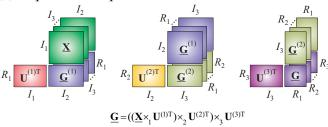
When a data tensor $\underline{\mathbf{X}}$ is very large and cannot be stored in computer memory, then another challenge is to compute a core tensor $\underline{\mathbf{G}} = \underline{\mathbf{S}}$ by directly using the formula:

$$\mathbf{G} = \underline{\mathbf{X}} \times_1 \mathbf{U}^{(1)T} \times_2 \mathbf{U}^{(2)T} \cdots \times_n \mathbf{U}^{(n)T}, \tag{22}$$

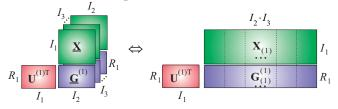
which is generally performed sequentially as illustrated in Fig. 19 (a) and (b) [8], [9].

For very large tensors it is useful to divide the data tensor $\underline{\mathbf{X}}$ into small blocks $\underline{\mathbf{X}}_{[k_1,k_2,...,k_N]}$ and in order to store them on hard disks or distributed memory. In similar way, we can divide the orthogonal factor matrices $\mathbf{U}^{(n)T}$ into corresponding blocks of matrices $\mathbf{U}^{(n)T}_{[k_n,p_n]}$ as illustrated in Fig. 19 (c) for 3rd-order tensors [9]. In a general case, we can compute blocks within the resulting

(a) Sequential computation



(b) Distributed computation



(c) Divide-and-conquer approach

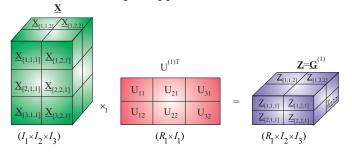


Figure 19: Computation of a core tensor for a large-scale HOSVD: (a) using sequential computing of multilinear products $\underline{\mathbf{G}} = \underline{\mathbf{S}} = (((\underline{\mathbf{X}} \times_1 \mathbf{U}^{(1)T}) \times_2 \mathbf{U}^{(2)T}) \times_3 \mathbf{U}^{(3)T})$, and (b) by applying fast and distributed implementation of matrix by matrix multiplications; (c) alternative method for very large-scale problems by applying divide and conquer approach, in which a data tensor $\underline{\mathbf{X}}$ and factor matrices $\mathbf{U}^{(n)T}$ are partitioned into suitable small blocks: Subtensors $\underline{\mathbf{X}}_{[k_1,k_2,k_3]}$ and blocks matrices $\mathbf{U}^{(1)T}_{[k_1,p_1]}$, respectively. We compute the blocks of tensor $\underline{\mathbf{Z}} = \underline{\mathbf{G}}^{(1)} = \underline{\mathbf{X}} \times_1 \mathbf{U}^{(1)T}$ as follows $\underline{\mathbf{Z}}_{[q_1,k_2,k_3]} = \sum_{k_1=1}^{K_1} \mathbf{X}_{[k_1,k_2,k_3]} \times_1 \mathbf{U}^{(1)T}_{[k_1,q_1]}$ (see Eq. (23) for a general case.)

tensor $G^{(n)}$ sequentially or in parallel way as follows:

$$\underline{\mathbf{G}}_{[k_1,k_2,\dots,q_n,\dots,k_N]}^{(n)} = \sum_{k_n=1}^{K_n} \mathbf{X}_{[k_1,k_2,\dots,k_n,\dots,k_N]} \times_n \mathbf{U}_{[k_n,q_n]}^{(n)}.$$
(23)

If a data tensor has low-multilinear rank, so that its multilinear rank $\{R_1, R_2, \ldots, R_N\}$ with $R_n \ll I_n$, $\forall n$, we can further alleviate the problem of dimensionality by first identifying a subtensor $\underline{\mathbf{W}} \in \mathbb{R}^{P_1 \times P_2 \times \cdots P_N}$ for which $P_n \geq R_n$, using efficient CUR tensor decompositions [49]. Then the HOSVD can be computed from subtensors as illustrated in Fig. 20 for a 3rd-order tensor. This feature can be formulated in more general form as the following Proposition.

Proposition 1: If a tensor $\underline{\mathbf{X}} \in \mathbb{R}^{I_1 \times I_2 \times \cdots \times I_N}$ has low multilinear rank $\{R_1, R_2, \dots, R_N\}$, with

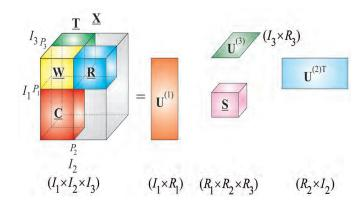


Figure 20: Alternative approach to computation of the HOSVD for very large data tensor, by exploiting multilinear low-rank approximation. The objective is to select such fibers (up to permutation of fibers) that the subtensor $\underline{\mathbf{W}} \in \mathbb{R}^{P_1 \times P_2 \times P_3}$ with $P_n \geq R_n$ (n=1,2,3) has the same multilinear rank $\{R_1,R_2,R_3\}$ as the whole huge data tensor $\underline{\mathbf{X}}$, with $R_n \ll I_n$. Instead of unfolding (and applying the standard SVD) for typically much smaller subtensors $\underline{\mathbf{X}}^{(1)} = \underline{\mathbf{C}} \in \mathbb{R}^{I_1 \times P_2 \times P_3}$, $\underline{\mathbf{X}}^{(2)} = \underline{\mathbf{R}} \in \mathbb{R}^{P_1 \times I_2 \times P_3}$, $\underline{\mathbf{X}}^{(3)} = \underline{\mathbf{T}} \in \mathbb{R}^{P_1 \times P_2 \times I_3}$, each in a single mode-n, (n=1,2,3). This approach can be applied if data tensor admits low multilinear rank approximation. For simplicity of illustration, we assumed that fibers are permuted in a such way that the first $P-1,P_2,P_3$ fibers were selected.

 $R_n \leq I_n$, $\forall n$, then it can be fully reconstructed via the HOSVD using only N subtensors $\underline{\mathbf{X}}^{(n)} \in \mathbb{R}^{P_1 \times \cdots \times P_{n-1} \times I_n \times P_{n+1} \times \cdots \times P_N}$, $(n = 1, 2, \dots, N)$, under the condition that subtensor $\underline{\mathbf{W}} \in \mathbb{R}^{P_1 \times P_2 \times \cdots \times P_N}$, with $P_n \geq R_n$, $\forall n$ has the multilinear rank $\{R_1, R_2, \dots, R_N\}$.

In practice, we can compute the HOSVD for low-rank, large-scale data tensors in several steps. In the first step, we can apply the CUR FSTD decomposition [49] to identify close to optimal a subtensor $\underline{\mathbf{W}} \in \mathbb{R}^{R_1 \times R_2 \times \cdots \times R_N}$ (see the next Section), In the next step, we can use the standard SVD for unfolding matrices $\mathbf{X}_{(n)}^{(n)}$ of subtensors $\underline{\mathbf{X}}^{(n)}$ to compute the left orthogonal matrices $\widetilde{\mathbf{U}}^{(n)} \in \mathbb{R}^{I_n \times R_n}$. Hence, we compute an auxiliary core tensor $\underline{\mathbf{G}} = \underline{\mathbf{W}} \times_1 \mathbf{B}^{(1)} \cdots \times_N \mathbf{B}^{(N)}$, where $\mathbf{B}^{(n)} \in \mathbb{R}^{R_n \times R_n}$ are inverses of the sub-matrices consisting the first R_n rows of the matrices $\widetilde{\mathbf{U}}^{(n)}$. In the last step, we perform HOSVD decomposition of the relatively small core tensor as $\underline{\mathbf{G}} = \underline{\mathbf{S}} \times_1 \mathbf{Q}^{(1)} \cdots \times_N \mathbf{Q}^{(N)}$, with $\mathbf{Q}^{(n)} \in \mathbb{R}^{R_n \times R_n}$ and then desired orthogonal matrices are computed as $\mathbf{U}^{(n)} = \widetilde{\mathbf{U}}^{(n)} \mathbf{Q}^{(n)}$.

VII. CUR Tucker Decomposition for Dimensionality Reduction and Compression of Tensor Data

Note that instead of using the full tensor, we may compute an approximative tensor decomposition model from a limited number of entries (e.g., selected fibers, slices or subtensors). Such completion-type strategies have been developed for low-rank and low-multilinear-rank [50], [51]. A simple approach would be to apply

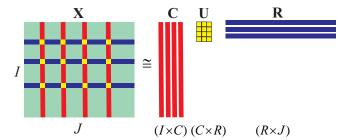


Figure 21: CUR decomposition for a huge matrix.

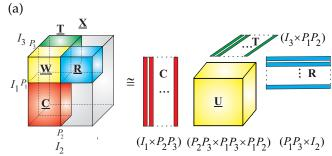
CUR decomposition or Cross-Approximation by sampled fibers for the columns of factor matrices in a Tucker approximation [49], [52]. Another approach is to apply tensor networks to represent big data by high-order tensors not explicitly but in compressed tensor formats (see next sections). Dimensionality reduction methods are based on the fundamental assumption that large datasets are highly redundant and can be approximated by low-rank matrices and cores, allowing for a significant reduction in computational complexity and to discover meaningful components while exhibiting marginal loss of information.

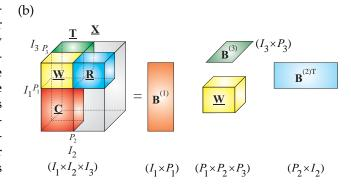
For very large-scale matrices, the so called CUR matrix decompositions can be employed for dimensionality reduction [49], [52]–[55]. Assuming a sufficiently precise low-rank approximation, which implies that data has some internal structure or smoothness, the idea is to provide data representation through a linear combination of a few "meaningful" components, which are exact replicas of columns and rows of the original data matrix [56].

The CUR model, also called skeleton Cross-Approximation, decomposes a data matrix $\mathbf{X} \in \mathbb{R}^{I \times J}$ as [53], [54] (see Fig. 21):

$$X = CUR + E, (24)$$

where $\mathbf{C} \in \mathbb{R}^{I \times C}$ is a matrix constructed from C suitably selected columns of the data matrix \mathbf{X} , $\mathbf{R} \in \mathbb{R}^{R \times J}$ consists of *R* rows of **X**, and the matrix $\mathbf{U} \in \mathbb{R}^{C \times R}$ is chosen to minimize the norm of the error $\mathbf{E} \in \mathbb{R}^{I \times J}$. Since typically, $C \ll I$ and $R \ll I$, these columns and rows are chosen so as to exhibit high "statistical leverage" and provide the best low-rank fit to the data matrix, at the same time the error cost function $||\mathbf{E}||_F^2$ is minimized. For a given set of columns (C) and rows (R), the optimal choice for the core matrix is $\mathbf{U} = \mathbf{C}^{\dagger} \mathbf{X} (\mathbf{R}^{\dagger})^{T}$. This requires access to all the entries of **X** and is not practical or feasible for large-scale data. A pragmatic choice for the core matrix would be $\mathbf{U} = \mathbf{W}^{\dagger}$, where the matrix $\mathbf{W} \in \mathbb{R}^{R \times C}$ is defined from the intersections of the selected rows and columns. It should be noted that, if rank(X) < C, R, then the CUR approximation is exact. For the general case, it has been proven that, when the intersection sub-matrix W is of maximum volume (the volume of a sub-matrix W is defined as $|\det(W)|$, this approximation is close to the optimal SVD solution [54].





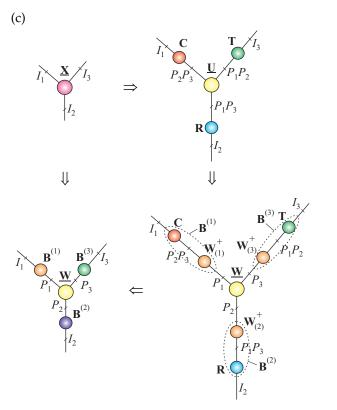


Figure 22: (a) CUR decomposition of a large 3rd-order tensor (for simplicity of illustration up to permutation of fibers) $\underline{\mathbf{X}} \cong \underline{\mathbf{U}} \times_1 \mathbf{C} \times_2 \mathbf{R} \times_3 \mathbf{T} = [\![\underline{\mathbf{U}}; \mathbf{C}, \mathbf{R}, \mathbf{T}]\!]$, where $\underline{\mathbf{U}} = \underline{\mathbf{W}} \times_1 \mathbf{W}^\dagger_{(1)} \times_2 \mathbf{W}^\dagger_{(2)} \times_3 \mathbf{W}^\dagger_{(3)} = [\![\underline{\mathbf{W}}; \mathbf{W}^\dagger_{(1)}, \mathbf{W}^\dagger_{(2)}, \mathbf{W}^\dagger_{(3)}]\!]$. (b) equivalent decomposition expressed via subtensor $\underline{\mathbf{W}}$, (c) Tensor network diagram illustrating transformation from CUR Tucker format (a) to form (b) as: $\underline{\mathbf{X}} \cong \underline{\mathbf{W}} \times_1 \mathbf{B}^{(1)} \times_2 \mathbf{B}^{(2)} \times_3 \mathbf{B}^{(3)} = [\![\underline{\mathbf{W}}; \mathbf{CW}^\dagger_{(1)}, \mathbf{RW}^\dagger_{(2)}, \mathbf{TW}^\dagger_{(3)}]\!]$.

The concept of CUR decomposition has been successfully generalized to tensors. In [52] the matrix CUR decomposition was applied to one unfolded version of the tensor data, while in [49] a reconstruction formula of a tensor having a low rank Tucker approximation was proposed, termed the Fiber Sampling Tucker Decomposition (FSTD), which is a practical and fast technique. The FSTD takes into account the linear structure in all the modes of the tensor simultaneously. Since real-life data often have good low multilinear rank approximations, the FSTD provides such a low-rank Tucker decomposition that is directly expressed in terms of a relatively small number of fibers of the data tensor (see Fig. 22).

For a given 3rd-order tensor $\underline{\mathbf{X}} \in \mathbb{R}^{I_1 \times I_2 \times I_3}$ for which an exact rank- (R_1, R_2, R_3) Tucker representation exists, FSTD selects $P_n \geq R_n$ (n = 1, 2, 3) indices in each mode, which determine an intersection sub-tensor $\underline{\mathbf{W}} \in \mathbb{R}^{P_1 \times P_2 \times P_3}$ so that the following exact Tucker representation can be obtained:

$$\underline{\mathbf{X}} = [\![\underline{\mathbf{U}}; \mathbf{C}, \mathbf{R}, \mathbf{T}]\!], \tag{25}$$

in which the core tensor is computed as $\underline{\mathbf{U}} = \underline{\mathbf{G}} = [\underline{\mathbf{W}}; \mathbf{W}_{(1)}^{\dagger}, \mathbf{W}_{(2)}^{\dagger}, \mathbf{W}_{(3)}^{\dagger}]$, and the factor matrices $\mathbf{C} \in \mathbb{R}^{I_1 \times P_2 P_3}, \mathbf{R} \in \mathbb{R}^{I_2 \times P_1 P_3}, \mathbf{T} \in \mathbb{R}^{I_3 \times P_1 P_2}$ contain the fibers (columns, rows and tubes, respectively). This can also be written as a Tucker representation:

$$\underline{\mathbf{X}} = [\![\underline{\mathbf{W}}; \mathbf{C}\mathbf{W}_{(1)}^{\dagger}, \mathbf{R}\mathbf{W}_{(2)}^{\dagger}, \mathbf{T}\mathbf{W}_{(3)}^{\dagger}]\!]. \tag{26}$$

Observe that for N=2 this model simplifies into the CUR matrix case, $\mathbf{X}=\mathbf{CUR}$, and the core matrix is $\mathbf{U}=[\mathbf{W};\mathbf{W}_{(1)}^{\dagger},\mathbf{W}_{(2)}^{\dagger}]=\mathbf{W}^{\dagger}\mathbf{W}\mathbf{W}^{\dagger}=\mathbf{W}^{\dagger}$.

In a more general case for an Nth-order tensor, we can formulate the following Proposition [49].

Proposition 2: If tensor $\underline{\mathbf{X}} \in \mathbb{R}^{I_1 \times I_2 \times \cdots \times I_N}$ has low multilinear rank $\{R_1, R_2, \dots, R_N\}$, with $R_n \leq I_n$, $\forall n$, then it can be fully reconstructed via the CUR FSTD $\underline{\mathbf{X}} = [\![\underline{\mathbf{U}}; \mathbf{C}^{(1)}, \mathbf{C}^{(2)}, \dots, \mathbf{C}^{(N)}]\!]$, using only N factor matrices $\underline{\mathbf{C}}^{(n)} \in \mathbb{R}^{I_n \times P_n}$, $(n = 1, 2, \dots, N)$, built up from fibers of the data tensor, and a core tensor $\underline{\mathbf{U}} = \underline{\mathbf{G}} = [\![\underline{\mathbf{W}}; \mathbf{W}_{(1)}^{\dagger}, \mathbf{W}_{(2)}^{\dagger}, \dots, \mathbf{W}_{(N)}^{\dagger}]\!]$, under the condition that subtensor $\underline{\mathbf{W}} \in \mathbb{R}^{P_1 \times P_2 \times \cdots \times P_N}$ with $P_n \geq R_n$, $\forall n$ has multilinear rank $\{R_1, R_2, \dots, R_N\}$).

An efficient strategy for the selection of suitable fibers, only requiring access to a partial (small) subset of entries of a data tensor through identifying the entries with maximum modulus within single fibers is given in [49]. The indices are selected sequentially using a deflation approach making the FSTD algorithm suitable for very large-scale but relatively low-order tensors (including tensors with missing fibers or entries).

VIII. Analysis of Coupled Multi-Block Tensor Data – Linked Multiway Component Analysis (LMWCA)

Group analysis or multi-block data analysis aims to identify links between hidden components in data making it possible to analyze the correlation, variability and consistency of the components across multi-block data sets. This equips us with enhanced flexibility: Some components do not necessarily need to be orthogonal or statistically independent, and can be instead sparse, smooth or non-negative (e.g., for spectral components). Additional constraints can be used to reflect the spatial distributions, spectral, or temporal patterns [3].

Consider the analysis of multi-modal high-dimensional data collected under the same or very similar conditions, for example, a set of EEG and MEG or fMRI signals recorded for different subjects over many trials and under the same experiment configuration and mental tasks. Such data share some common latent (hidden) components but can also have their own independent features. Therefore, it is quite important and necessary that they will be analyzed in a linked way instead of independently.

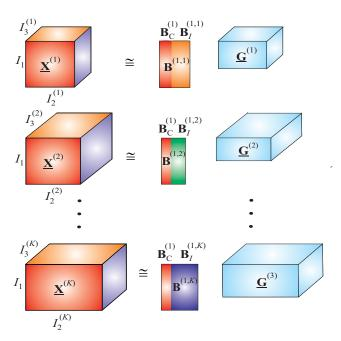


Figure 23: Linked Multiway Component Analysis (LMWCA) for coupled multi-block 3rd-order tensors, with different dimensions in each mode except of the first mode. The objective is to find the common components $\mathbf{B}_{C}^{(1)} \in \mathbb{R}^{I_1 \times C_1}$, where $C_1 \leq R_1$ is the number of the common components in mode-1.

The linked multiway component analysis (LMWCA) for multi-block tensors data is formulated as a set of approximate joint Tucker-(1, N) decompositions of a set of data tensors $\mathbf{X}^{(k)} \in \mathbb{R}^{I_1^{(k)} \times I_2^{(k)} \times \cdots \times I_N^{(k)}}$, with $I_1^{(k)} = I_1$, $\forall k$ $(k = 1, 2, \ldots, K)$ (see Fig. 23):

$$\underline{\mathbf{X}}^{(k)} = \underline{\mathbf{G}}^{(k)} \times_1 \mathbf{B}^{(1,k)}, \quad (k = 1, 2, \dots K)$$
 (27)

where each factor (component) matrix $\mathbf{B}^{(1,k)} = [\mathbf{B}_C^{(1)}, \mathbf{B}_I^{(1,k)}] \in \mathbb{R}^{I_n \times R_n}$ has two sets of components: (1) Components $\mathbf{B}_C^{(1)} \in \mathbb{R}^{I_1 \times C}$ (with $0 \le C \le R$), which are common for all available blocks and correspond to identical or maximally correlated components, and (2) components $\mathbf{B}_I^{(1,k)} \in \mathbb{R}^{I_1 \times (R_1 - C_1)}$, which are different

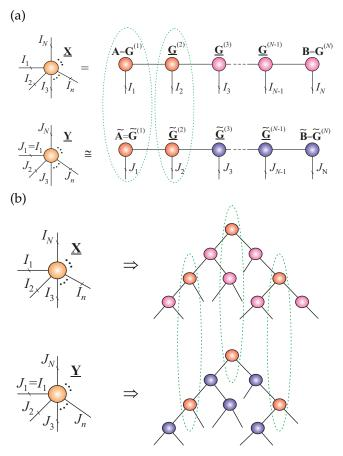


Figure 24: Conceptual models of generalized Linked Multiway Component Analysis (LMWCA) applied to tensor networks: The objective is to find core tensors which are maximally correlated for (a) Tenor Train and for (b) Tensor Tree States (Hierarchical Tucker).

independent processes, for example, latent variables independent of excitations or stimuli/tasks. The objective is to estimate the common components $\mathbf{B}_{C}^{(1)}$ and independent (distinctive) components $\mathbf{B}_{I}^{(1,k)}$ (see Fig. 23) [3].

If $\mathbf{B}^{(n,k)} = \mathbf{B}^{(n)}_C \in \mathbb{R}^{I_n \times R_n}$ for a specific mode n (in our case n=1), under additional assumption that tensors are of the same dimension. Then the problem simplifies into generalized Common Component Analysis or tensor Population Value Decomposition (PVD) [57] and can be solved by concatenating all data tensors along one mode, and perform constrained Tucker or CP tensor decompositions (see [57]).

In a more general case, when $C_n < R_n$, we can unfold each data tensor $\underline{\mathbf{X}}^{(k)}$ in common mode, and perform a set of linked and constrained matrix factorizations: $\mathbf{X}_{(1)}^{(k)} \cong \mathbf{B}_C^{(1)} \mathbf{A}_C^{(1,k)} + \mathbf{B}_I^{(1,k)} \mathbf{A}_I^{(1,k)}$ through solving constrained optimization problems:

min
$$\sum_{k=1}^{K} \|\mathbf{X}_{(1)}^{(k)} - \mathbf{B}_{C}^{(1)} \mathbf{A}_{C}^{(1,k)} - \mathbf{B}_{I}^{(1,k)} \mathbf{A}_{I}^{(1,k)} \|_{F}$$

$$+ f_{1}(\mathbf{B}_{C}^{(1)}), \quad s.t. \quad \mathbf{B}_{C}^{(1)} \mathbf{B}_{I}^{(1,k)} = \mathbf{0} \quad \forall k,$$
(28)

where f_1 are the penalty terms which impose additional

constraints on common components $\mathbf{B}_{C}^{(1)}$, in order to extract as many as possible unique and desired components. In a special case, when we impose orthogonality constraints, the problem can be transformed to a generalized eigenvalue problem and solved by the power method [11]. The key point is to assume that common factor sub-matrices $\mathbf{B}_{C}^{(1)}$ are present in all multiple data blocks and hence reflect structurally complex (hidden) latent and intrinsic links between them. In practice, the number of common components C_1 in each mode is unknown and should be estimated (see [11] for detail).

The linked multiway component analysis model provides a quite flexible and general framework and thus supplements currently available techniques for group ICA and feature extraction for multi-block data. The LWCA models are designed for blocks of *K* tensors, where dimensions naturally split into several different modalities (e.g., time, space and frequency). In this sense, a multi-block multiway CA attempts to estimate both common and independent or uncorrelated components, and is a natural extension of group ICA, PVD, and CCA/PLS methods (see [3], [11], [12], [58] and references therein). The concept of LMWCA can be generalized to tensor networks as illustrated in Fig. 24.

IX. Mathematical and Graphical Description of Tensor Trains (TT) Decompositions

In this section we discuss in more detail the Tensor Train (TT) decompositions which are the simplest tensor networks. Tensor train decomposition was introduced by Oseledets and Tyrtyshnikov [21], [59] and can take various forms depending on the order of input data as illustrated in Fig. 25.

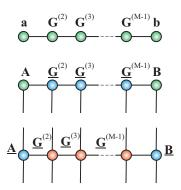


Figure 25: Various forms of tensor train (TT) models: (Top) Scalar function can be expressed as $x = a^T \mathbf{G}^{(2)} \mathbf{G}^{(3)} \cdots \mathbf{G}^{(M-1)} \boldsymbol{b}$, (middle) TT/MPS model of an Mth-order data tensor (multidimensional vector) is expressed by 3rd-order tensors and two factor matrices as: $\underline{\mathbf{X}} = [\![\mathbf{A}, \underline{\mathbf{G}}^{(2)}, \underline{\mathbf{G}}^{(3)}, \dots, \underline{\mathbf{G}}^{(M-1)}, \mathbf{B}]\!]$; (bottom) TT/MPO model of 2Mth-order data tensor (multidimensional matrix) can be expressed by the chain of 3rd-order and 4th-order cores as: $\underline{\mathbf{X}} = [\![\mathbf{A}, \underline{\mathbf{G}}^{(2)}, \underline{\mathbf{G}}^{(3)}, \dots, \underline{\mathbf{G}}^{(M-1)}, \underline{\mathbf{B}}]\!]$.

The basic Tensor Train [21], [59], [60], called also Matrix Product State (MPS), in quantum physics [61]–[64] decomposes the higher-order tensor into set of 3rd-order core tensors and factor matrices as illustrated in

(a)




Figure 26: Illustration of tensor train decomposition (TT/MPS) of a 4th-order data tensor $\underline{\mathbf{X}} \in \mathbb{R}^{I_1 \times I_2 \times I_3 \times I_4}$. (a) Tensor form via multilinear product of cores and/or the outer product of vectors (fibers) as sum of rank-1 tensors as: $\underline{\mathbf{X}} \cong \underline{\mathbf{G}}^{(1)} \times_3^1 \underline{\mathbf{G}}^{(2)} \times_3^1 \underline{\mathbf{G}}^{(3)} \times_3^1 \underline{\mathbf{G}}^{(3)} \times_3^1 \underline{\mathbf{G}}^{(4)} = \sum_{r_1=1}^{R_1} \sum_{r_2=1}^{R_2} \sum_{r_3=1}^{R_3} (\mathbf{g}_{1,r_1} \circ \mathbf{g}_{r_1,r_2}^{(2)} \circ \mathbf{g}_{r_2,r_3}^{(3)} \circ \mathbf{g}_{r_3,1}^{(4)})$ (for $R_1=3, R_2=4, R_3=5; R_0=R_4=1$). All vectors (fibers) $\mathbf{g}_{r_{n-1}r_n}^{(n)} \in \mathbb{R}^{I_n}$ are considered as the column vectors. (b) Scalar form via slice matrices as: $x_{i_1,i_2,i_3,i_4} \cong \mathbf{G}^{(1)}(i_1) \ \mathbf{G}^{(2)}(i_2) \ \mathbf{G}^{(3)}(i_3) \ \mathbf{G}^{(4)}(i_4) = \sum_{r_1,r_2,r_3,r_4=1}^{R_1,R_2,\dots,R_N} g_{1,i_1,r_1}^{(1)} g_{r_1,i_2,r_2}^{(2)} g_{r_2,i_3,r_3}^{(3)} g_{r_3,i_4,1}^{(4)}$.

Figs. 26 – 27. Note that the TT model is equivalent to the MPS only if the MPS has the open boundary conditions (OBC) [65], [66].

The tensor train (TT/MPS) for an Nth-order data tensor $\underline{\mathbf{X}} \in \mathbb{R}^{I_1, \times I_2, \times \cdots \times I_N}$ can be described in the various equivalent mathematical forms as follows.

In a compact tensor form using multilinear products:

$$\underline{\mathbf{X}} \cong \mathbf{A} \times_{2}^{1} \underline{\mathbf{G}}^{(2)} \times_{3}^{1} \underline{\mathbf{G}}^{(3)} \times_{3}^{1} \cdots \times_{3}^{1} \underline{\mathbf{G}}^{(N-1)} \times_{3}^{1} \mathbf{B}$$

$$= [\mathbf{A}, \underline{\mathbf{G}}^{(2)}, \underline{\mathbf{G}}^{(3)}, \dots, \underline{\mathbf{G}}^{(N-1)}, \mathbf{B}], \qquad (29)$$

where 3rd-order cores are defined as $\underline{\mathbf{G}}^{(n)} \in \mathbb{R}^{R_{n-1} \times I_n \times R_n}$ for n = 2, 3, ..., N-1 (see Fig. 26 (a)).

• By unfolding of cores $\underline{\mathbf{G}}^{(n)}$ and suitable reshaping of matrices, we can obtain other very useful mathematical and graphical descriptions of the MPS, for example, as summation of rank-1 tensors using outer (tensor) product (similar to CPD, Tucker and

PARATREE formats):

$$\underline{\mathbf{X}} \cong \sum_{r_1, r_2, \dots, r_{N-1}=1}^{R_1, R_2, \dots, R_{N-1}} \mathbf{g}_{1, r_1}^{(1)} \circ \mathbf{g}_{r_1, r_2}^{(2)} \circ \mathbf{g}_{r_2, r_3}^{(3)} \circ \dots \circ \mathbf{g}_{r_{N-1}, 1}^{(N)}$$
(30)

where $g_{r_{n-1},r_n}^{(n)} \in \mathbb{R}^{I_n}$ are column vectors of matrices $\mathbf{G}_{(2)}^{(n)} = [g_{1,1}^{(n)}, \ g_{2,1}^{(n)}, \dots, g_{R_{n-1},1}^{(n)}, g_{1,2}^{(n)}, \dots, g_{R_{n-1},R_n}^{(n)}] \in \mathbb{R}^{I_n \times R_{n-1}R_n} \ (n=1,2,\dots,N),$ with $R_0 = R_N = 1$. Note that $g_{1,r_1}^{(1)} = a_{r_1}$ are columns of the matrix $\mathbf{A} = [a_1,a_2,\dots,a_{R_1}] \in \mathbb{R}^{I_1 \times R_1}$, while $g_{r_{N-1},1}^{(N)} = b_{r_{N-1}}$ are vector of the transposed factor matrix $\mathbf{B}^T = [b_1,b_2,\dots,b_{R_{N-1}}] \in \mathbb{R}^{I_N \times R_{N-1}}$ (see Fig. 26 (a)). The minimal (N-1) tuple $\{R_1,R_2,\dots,R_{N-1}\}$ is called TT-rank (strictly speaking for the exact TT decomposition).

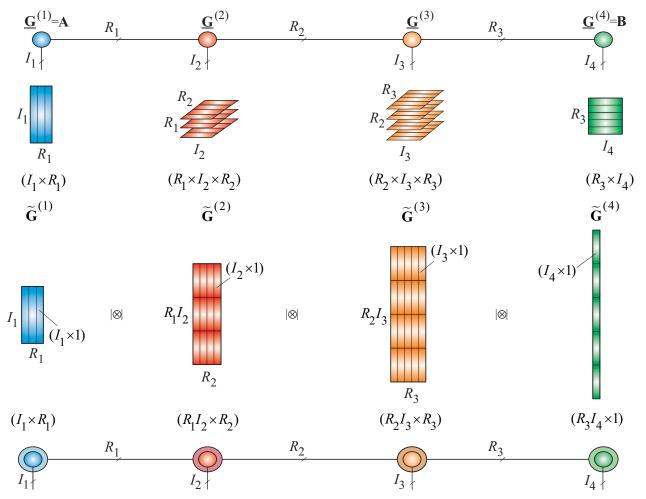


Figure 27: Alternative representation of the tensor train decomposition (TT/MPS) expressed via strong Kronecker products of block matrices in the form of a vector as: $\mathbf{x}_{\overline{l_1,l_2,l_3,l_4}} \cong \widetilde{\mathbf{G}}^{(1)} | \otimes | \widetilde{\mathbf{G}}^{(2)} | \otimes | \widetilde{\mathbf{G}}^{(3)} | \otimes | \widetilde{\mathbf{G}}^{(4)} \in \mathbb{R}^{I_1I_2I_3I_4}$, where block matrices are defined as $\widetilde{\mathbf{G}}^{(n)} \in \mathbb{R}^{R_{n-1}I_n \times R_n}$, with block vectors $\mathbf{g}_{r_{n-1},r_n}^{(n)} \in \mathbb{R}^{I_n \times 1}$ for n = 1, 2, 3, 4 and $R_0 = R_4 = 1$. For an illustrative purpose, we assumed that N = 4, $R_1 = 3$, $R_2 = 4$ and $R_3 = 5$.

• Alternatively, we can use the standard scalar form:

$$x_{i_{1},i_{2},...,i_{N}} \cong \sum_{r_{1},r_{2},...,r_{N-1}=1}^{R_{1},R_{2},...,R_{N-1}} g_{1,i_{1},r_{1}}^{(1)} g_{r_{1},i_{2},r_{2}}^{(2)} \cdots g_{r_{N-1},i_{N},1}^{(n)},$$
(31)

or equivalently using slice representations (see Fig. 26):

$$x_{i_1,i_2,...,i_N} \cong \mathbf{G}^{(1)}(i_1) \mathbf{G}^{(2)}(i_2) \cdots \mathbf{G}^{(N)}(i_N)$$

= $\mathbf{g}^{(1) T}(i_1) \mathbf{G}^{(2)}(i_2) \cdots \mathbf{g}^{(N)}(i_N),$ (32)

where slice matrices $\mathbf{G}^{(n)}(i_n) = \mathbf{G}^{(n)}(:,i_n,:)$ = $\mathbf{G}^{(n)}_{R_{n-1},R_n}(i_n) \in \mathbb{R}^{R_{n-1}\times R_n}$ (with $\mathbf{G}^{(1)}(i_1) = \mathbf{g}^{(1)}(i_1) \in \mathbb{R}^{1\times R_1}$ and $\mathbf{G}^{(N)}(i_N) = \mathbf{g}^{(N)}(i_N) \in \mathbb{R}^{R_{N-1}\times 1}$) are lateral slices of the cores $\underline{\mathbf{G}}^{(n)} \in \mathbb{R}^{R_{n-1}\times I_n\times R_n}$ for $n=1,2,\ldots,N$ with $R_0=R_N=1$.

 $\mathbb{R}^{R_{n-1} \times I_n' \times R_n}$ for n = 1, 2, ..., N with $R_0 = \overline{R_N} = 1$. • By representing the cores $\underline{\mathbf{G}}^{(n)} \in \mathbb{R}^{R_{n-1} \times I_n \times R_n}$ by unfolding matrices $\widetilde{\mathbf{G}}^{(n)} = (\mathbf{G}_{(3)}^{(n)})^T \in \mathbb{R}^{R_{n-1}I_n \times R_n}$ for n = 1, 2, ..., N with $R_0 = R_N = 1$ and considering them as block matrices with blocks $g_{r_{n-1},r_n}^{(n)} \in \mathbb{R}^{I_n \times 1}$, we can express the TT/MPS in the matrix form via strong Kronecker products [67]–[69] (see Fig. 27 (c) and Fig. 28):

$$x_{\overline{i_1,i_2,\dots,i_N}} \cong \widetilde{\mathbf{G}}^{(1)} \mid \otimes \mid \widetilde{\mathbf{G}}^{(2)} \mid \otimes \mid \dots \mid \otimes \mid \widetilde{\mathbf{G}}^{(N)}, \quad (33)$$

where the vector $\mathbf{x}_{\overline{l_1},\overline{l_2},...,\overline{l_N}} = \mathbf{x}_{(1:N)} \in \mathbb{R}^{I_1I_2...I_N}$ denotes vectorization of the tensor $\underline{\mathbf{X}}$ in lexicographical order of indices and $|\otimes|$ denotes strong Kronecker product.

The strong Kronecker product of two block matrices (e.g., unfolding cores):

$$\mathbf{A} = \begin{bmatrix} \mathbf{A}_{1,1} & \cdots & \mathbf{A}_{1,R_2} \\ \vdots & \ddots & \vdots \\ \mathbf{A}_{R_1,1} & \cdots & \mathbf{A}_{R_1,R_2} \end{bmatrix} \in \mathbb{R}^{R_1 I_1 \times R_2 J_1}$$

and

$$\mathbf{B} = \begin{bmatrix} \mathbf{B}_{1,1} & \cdots & \mathbf{B}_{1,R_3} \\ \vdots & \ddots & \vdots \\ \mathbf{B}_{R_2,1} & \cdots & \mathbf{B}_{R_2,R_3} \end{bmatrix} \in \mathbb{R}^{R_2 I_2 \times R_3 J_2}$$

is defined as a block matrix

$$\mathbf{C} = \mathbf{A} \mid \otimes \mid \mathbf{B} \in \mathbb{R}^{R_1 I_1 I_2 \times R_3 J_1 J_2}, \tag{34}$$

with blocks $\mathbf{C}_{r_1,r_3} = \sum_{r_2=1}^{R_2} \mathbf{A}_{r_1,r_2} \otimes \mathbf{B}_{r_2,r_3} \in \mathbb{R}^{I_1 I_2 \times J_1 J_2}$, where $\mathbf{A}_{r_1,r_2} \in \mathbb{R}^{I_1 \times J_1}$ and $\mathbf{B}_{r_2,r_3} \in \mathbb{R}^{I_2 \times J_2}$ are block matrices of \mathbf{A} and \mathbf{B} , respectively (see also Fig. 28 for graphical illustration).

Figure 28: Illustration of definition of the strong Kronecker product for two block matrices. The strong Kronecker product of two block matrices $\mathbf{A} = [\mathbf{A}_{r_1,r_2}] \in \mathbb{R}^{R_1I_1 \times R_2J_1}$ and $\mathbf{B} = [\mathbf{B}_{r_2,r_3}] \in \mathbb{R}^{R_2I_2 \times R_3J_2}$ is defined as the block matrix $\mathbf{C} = \mathbf{A} | \otimes | \mathbf{B} \in \mathbb{R}^{R_1I_1I_2 \times R_3J_1J_2}$, with blocks $\mathbf{C}_{r_1,r_3} = \sum_{r_2=1}^{R_2} \mathbf{A}_{r_1,r_2} \otimes \mathbf{B}_{r_2,r_3} \in \mathbb{R}^{I_1I_2 \times J_1J_2}$, for $r_1 = 1,2$; $r_2 = 1,2,3$ and $r_3 = 1,2$.

The matrix strong Kronecker product can be generalized to block tensors as follows: Let $\underline{\mathbf{A}} = [\underline{\mathbf{A}}_{r_1,r_2}] \in \mathbb{R}^{R_1I_1 \times R_2J_1 \times K_1}$ and $\underline{\mathbf{B}} = [\underline{\mathbf{B}}_{r_2,r_3}] \in \mathbb{R}^{R_2I_2 \times R_3J_2 \times K_2}$ are $R_1 \times R_2$ and $R_2 \times R_3$ block tensors, where blocks $\underline{\mathbf{A}}_{r_1,r_2} \in \mathbb{R}^{I_1 \times J_1 \times K_1}$ and $\underline{\mathbf{B}}_{r_2,r_3} \in \mathbb{R}^{I_2 \times I_2 \times K_2}$ are 3rd order tensors, then the strong Kronecker product of $\underline{\mathbf{A}}$ and $\underline{\mathbf{B}}$ is defined by the $R_1 \times R_3$ block tensor

$$\underline{\mathbf{C}} = \left[\underline{\mathbf{C}}_{r_1, r_3}\right] = \underline{\mathbf{A}} \mid \otimes \mid \underline{\mathbf{B}} \in \mathbb{R}^{R_1 I_1 I_2 \times R_3 J_1 J_2 \times K_1 K_2}, \quad (35)$$

where

$$\underline{\mathbf{C}}_{r_1,r_3} = \sum_{r_2=1}^{R_2} \underline{\mathbf{A}}_{r_1,r_2} \otimes \underline{\mathbf{B}}_{r_2,r_3} \in \mathbb{R}^{I_1 I_2 \times J_1 J_2 \times K_1 K_2},$$

for
$$r_1 = 1, 2, ..., R_1$$
 and $r_3 = 1, 2, ..., R_3$.

Another important TT model, called matrix TT or MPO (Matrix Product Operator with Open Boundary Conditions), consists of a chain (train) of 3rd-order and 4th-order cores, as illustrated in Fig. 29. Note that a 3rd-order tensor can be represented equivalently as a block (column or row) vector in which each element (block) is a matrix (lateral slice) of the tensor, while a 4th-order tensor can represented equivalently as a block matrix. The TT/MPO model for 2Nth-order tensor $\underline{\mathbf{X}} \in \mathbb{R}^{I_1 \times I_2 \times \cdots I_{2N}}$ can be described mathematically in the following general forms (see also Table III).

• A) In the tensor compact form using multilinear products

$$\underline{\mathbf{X}} \cong \underline{\mathbf{G}}^{(1)} \times_{4}^{1} \underline{\mathbf{G}}^{(2)} \times_{4}^{1} \cdots \times_{4}^{1} \underline{\mathbf{G}}^{(N)} \\
= [\underline{\mathbf{G}}^{(1)}, \underline{\mathbf{G}}^{(2)}, \dots, \underline{\mathbf{G}}^{(N)}],$$
(36)

where the cores are defined as $\underline{\mathbf{G}}^{(n)} \in \mathbb{R}^{R_{n-1} \times I_{2n-1} \times I_{2n} \times R_n}$, with $R_0 = R_N = 1$, (n = 1, 2, ..., N).

 B) Using the standard (rather long and tedious) scalar form:

$$x_{i_{1},i_{2},...,i_{2N}} \cong \sum_{r_{1}=1}^{R_{1}} \sum_{r_{2}=1}^{R_{2}} \cdots \sum_{r_{N-1}=1}^{R_{N-1}} g_{1,i_{1},i_{2},r_{1}}^{(1)} g_{r_{1},i_{3},i_{4},r_{2}}^{(2)} \cdots g_{r_{N-2},i_{2N-3},i_{2N-2},r_{N-1}}^{(N-1)} g_{r_{N-1},i_{2N-1},i_{2N},1}^{(N)}.$$
(37)

 C) By matrix representations of cores, the TT/MPO decomposition can be expressed by strong Kronecker products (see Fig. 29):

$$\mathbf{X}_{(\overline{i_1,i_3,...,i_{2N-1}};\overline{i_2,i_4,...,i_{2N}})} \cong \widetilde{\mathbf{G}}^{(1)} \mid \otimes \mid \widetilde{\mathbf{G}}^{(2)} \mid \otimes \mid \cdots \mid \otimes \mid \widetilde{\mathbf{G}}^{(N)},$$
 (38) where $\mathbf{X}_{(\overline{i_1,i_3,...,i_{2N-1}};\overline{i_2,i_4,...,i_{2N}})} \in \mathbb{R}^{I_1I_3...I_{2N-1} \times I_2I_4...I_{2N}}$ is unfolding matrix of $\underline{\mathbf{X}}$ in lexicographical order of indices and $\widetilde{\mathbf{G}}^{(n)} \in \mathbb{R}^{R_{n-1}I_{2n-1} \times R_nI_{2n}}$ are block matrices with blocks $\mathbf{G}_{r_{n-1},r_n}^{(n)} \in \mathbb{R}^{I_{2n-1} \times I_{2n}}$ and the number of blocks $R_{n-1} \times R_n$. In the special case when ranks of the TT/MPO $R_n = 1$, $\forall n$ the strong Kronecker products simplify to the standard Kronecker products.

The Tensor Train (TT) format [59], can be interpreted as a special case of the HT [7], where all nodes of the underlying tensor network are aligned and where, moreover, the leaf matrices are assumed to be identities (and thus need not be stored). An advantage of the TT format is its simpler practical implementation using SVD or alternative low-rank matrix approximations, as no binary tree need be involved [21], [70] (see Figs. 30 and 31).

Two different types of approaches to perform tensor approximation via TT exist [26]. The first class of methods is based on combining standard iterative algorithms, with a low-rank decompositions, such as SVD/QR or CUR or Cross-Approximations. Similar to the Tucker decomposition, the TT and HT decompositions are usually based on low rank approximation of generalized unfolding matrices $\mathbf{X}_{([n])}$, and a good approximation in a decomposition for a given TT/HT-rank can be obtained using the truncated SVDs of the unfolding matrices [59], [70].

In [55] Oseledets and Tyrtyshnikov proposed for TT decomposition a new approximative formula in which a Nth-order data tensor is interpolated using special form of Cross-Approximation, which is a modification of CUR algorithm. The total number of entries and the complexity of the interpolation algorithm depend linearly on the order of data tensor N, so the developed algorithm does not suffer from the curse of dimensionality. The TT-Cross-Approximation is analog to the SVD/HOSVD like algorithms for TT/MPS, but uses adaptive cross-approximation instead of the computationally more expensive SVD.

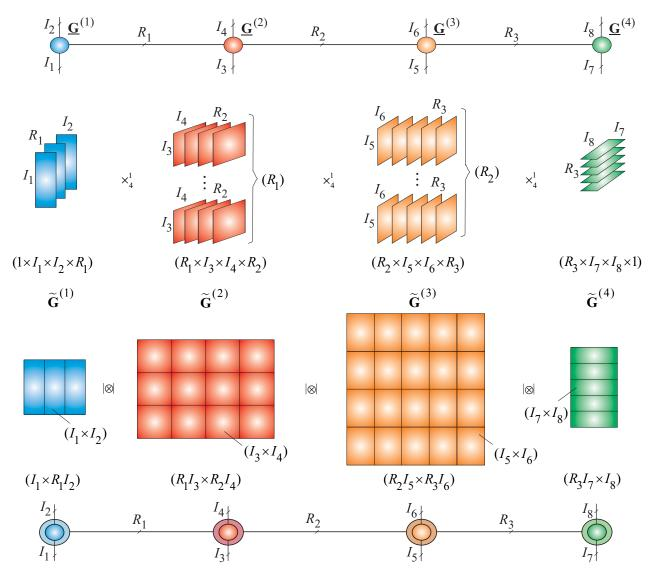


Figure 29: The matrix tensor train decomposition (TT/MPO) for an 8th-order data tensor or equivalently multidimensional matrix $\mathbf{X} \in \mathbb{R}^{\bar{I}_1 \times \bar{I}_2}$, with $\bar{I}_1 = I_1 I_3 I_5 I_7$ and $\bar{I}_2 = I_2 I_4 I_6 I_8$, expressed by the chain of 4th-order cores as: $\underline{\mathbf{X}} \cong \underline{\mathbf{G}}^{(1)} \times_{\underline{\mathbf{4}}}^{\underline{\mathbf{G}}} \underline{\mathbf{G}}^{(2)} \times_{\underline{\mathbf{4}}}^{\underline{\mathbf{4}}} \underline{\mathbf{G}}^{(2)} \underline{\mathbf{G}}^{(3)} \times_{\underline{\mathbf{4}}}^{\underline{\mathbf{4}}} \underline{\mathbf{G}}^{(3)} \underline{\mathbf{G}}^{(4)} \underline{\mathbf{G}}^{($

The second class of algorithms based on optimization of suitable designed cost functions, often with additional penalty or regularization terms. Optimization techniques include gradient descent, conjugate gradient, and Newton-like methods (see [26], [71] and references therein). Gradient descent methods leads often to the Alternating Least Squares (ALS) type of algorithms, which can be improved in various ways [71], [73] (see Fig. 32).

A quite successful improvement in TNs (TT, HT) is called the DMRG method. It joins two neighboring factors (cores), optimize the resulting "supernode", and splits the result into separate factors by a low-rank matrix factorization [65], [66], [71], [72] (see Fig. 33).

Remark: In most optimization problems it is very convenient to present TT in a canonical form, in which all cores are left or right orthogonal [71], [74] (see also Fig. 32 and Fig. 33).

The N-order core tensor is called right-orthogonal if

$$\mathbf{G}_{(1)}\mathbf{G}_{(1)}^T = \mathbf{I}.\tag{39}$$

Analogously the *N*-order core tensor is called left orthogonal if

$$\mathbf{G}_{(N)}\mathbf{G}_{(N)}^T = \mathbf{I}.\tag{40}$$

In contrast, for the all-orthogonal core tensor we have $\mathbf{G}_{(n)}\mathbf{G}_{(n)}^T=\mathbf{I}, \ \forall n.$

TABLE III: Different forms of the Tensor Trains (TT): MPS and MPO (with OBC) representations of an Nth-order tensor $\underline{\mathbf{X}} \in \mathbb{R}^{I_1 \times I_1 \times \cdots \times I_N}$ and a 2Nth-order tensor $\underline{\mathbf{Y}} \in \mathbb{R}^{I_1 \times J_1 \times I_2 \times J_2 \cdots \times I_N \times J_N}$, respectively. It is assumed that the TT rank is $\{R_1, R_2, \dots, R_{N-1}\}$, with $R_0 = R_N = 1$ ($r_0 = r_N = 1$).

Scalar (standard) Representations

$$x_{i_1,i_2,\dots,i_N} = \sum_{r_1,r_2,\dots,r_{N-1}=1}^{R_1,R_2,\dots,R_{N-1}} g_{1,i_1,r_1}^{(1)} g_{r_1,i_2,r_2}^{(2)} g_{r_2,i_3,r_3}^{(3)} \cdots g_{r_{N-1},i_N,1}^{(N)}$$

$$x_{i_{1},i_{2},\dots,i_{N}} = \sum_{r_{1},r_{2},\dots,r_{N-1}=1}^{R_{1},R_{2},\dots,r_{N-1}} g_{1,i_{1},r_{1}}^{(1)} g_{r_{1},i_{2},r_{2}}^{(2)} g_{r_{2},i_{3},r_{3}}^{(3)} \cdots g_{r_{N-1},i_{N},1}^{(N)} \qquad y_{i_{1},j_{1},i_{2},j_{2},\dots,i_{N},j_{N}} = \sum_{r_{1},r_{2},\dots,r_{N-1}=1}^{R_{1},R_{2},\dots,r_{N-1}} g_{1,i_{1},j_{1},r_{1}}^{(1)} g_{r_{1},i_{2},j_{2},r_{2}}^{(N)} \cdots g_{r_{N-1},i_{N},j_{N},1}^{(N)}$$

$$g_{r_{n-1},i_n,r_n}^{(n)}$$
 entries of a 3rd-order core $\underline{\mathbf{G}}^{(n)} \in \mathbb{R}^{R_{n-1} \times I_n \times R_n}$

 $g_{r_{n-1},i_n,j_n,r_n}^{(n)}$ entries of a 4th-order core $\underline{\mathbf{G}}^{(n)} \in \mathbb{R}^{R_{n-1} \times I_n \times J_n \times R_n}$

Slice Representations

$$x_{i_1,i_2,...,i_N} = \mathbf{G}^{(1)}(i_1) \ \mathbf{G}^{(2)}(i_2) \cdots \mathbf{G}^{(N-1)}(i_{N-1}) \ \mathbf{G}^{(N)}(i_N)$$

$$y_{i_1,j_1,i_2,j_2,...,i_N,j_N} = \mathbf{G}^{(1)}(i_1,j_1) \mathbf{G}^{(2)}(i_2,j_2) \cdots \mathbf{G}^{(N)}(i_N,j_N)$$

$$\mathbf{G}^{(n)}(i_n) \in \mathbb{R}^{R_{n-1} \times R_n}$$
 lateral slices of cores $\underline{\mathbf{G}}^{(n)}$

$$\mathbf{G}^{(n)}(i_n, i_n) \in \mathbb{R}^{R_{n-1} \times R_n}$$
 slices of cores $\mathbf{G}^{(n)}$

Tensor Representations: Multilinear Products (tensor contractions)

$$\underline{\mathbf{X}} = \underline{\mathbf{G}}^{(1)} \times_3^1 \underline{\mathbf{G}}^{(2)} \times_3^1 \cdots \times_3^1 \underline{\mathbf{G}}^{(N-1)} \times_3^1 \underline{\mathbf{G}}^{(N)}$$

$$\underline{\mathbf{Y}} = \underline{\mathbf{G}}^{(1)} \times_{4}^{1} \underline{\mathbf{G}}^{(2)} \times_{4}^{1} \cdots \times_{4}^{1} \underline{\mathbf{G}}^{(N-1)} \times_{4}^{1} \underline{\mathbf{G}}^{(N)}$$

$$\mathbf{G}^{(n)} \in \mathbb{R}^{R_{n-1} \times I_n \times R_n}, (n = 1, 2, \dots, N)$$

$$\mathbf{G}^{(n)} \in \mathbb{R}^{R_{n-1} \times I_n \times J_n \times R_n}$$

Tensor Representations: Outer Products

$$\underline{\mathbf{X}} = \sum_{1,r_1}^{R_1,R_2,\ldots,R_{N-1}} \mathbf{g}_{1,r_1}^{(1)} \circ \mathbf{g}_{r_1,r_2}^{(2)} \circ \cdots \circ \mathbf{g}_{r_{N-2},r_{N-1}}^{(N-1)} \circ \mathbf{g}_{r_{N-1},1}^{(N)}$$

$$\underline{\mathbf{X}} = \sum_{r_1, r_2, \dots, r_{N-1} = 1}^{R_1, R_2, \dots, R_{N-1}} \mathbf{g}_{1, r_1}^{(1)} \circ \mathbf{g}_{r_1, r_2}^{(2)} \circ \dots \circ \mathbf{g}_{r_{N-2}, r_{N-1}}^{(N-1)} \circ \mathbf{g}_{r_{N-1}, 1}^{(N)} \qquad \underline{\mathbf{Y}} = \sum_{r_1, r_2, \dots, r_{N-1} = 1}^{R_1, R_2, \dots, R_{N-1}} \mathbf{G}_{1, r_1}^{(1)} \circ \mathbf{G}_{r_1, r_2}^{(2)} \circ \dots \circ \mathbf{G}_{r_{N-2}, r_{N-1}}^{(N-1)} \circ \mathbf{G}_{r_{N-1}, 1}^{(N)}$$

$$\boldsymbol{g}_{r_{n-1},r_n}^{(n)} \in \mathbb{R}^{I_n} \text{ blocks of a matrix } \widetilde{\boldsymbol{G}}^{(n)} = (\boldsymbol{G}_{(3)}^{(n)})^T \in \mathbb{R}^{R_{n-1}I_n \times R_n} \qquad \boldsymbol{G}_{r_{n-1},r_n}^{(n)} \in \mathbb{R}^{I_n \times J_n} \text{ blocks of a matrix } \widetilde{\boldsymbol{G}}^{(n)} \in \mathbb{R}^{R_{n-1}I_n \times R_nJ_n}$$

$$\mathbf{G}_{r_{n-1},r_n}^{(n)} \in \mathbb{R}^{I_n \times J_n}$$
 blocks of a matrix $\widetilde{\mathbf{G}}^{(n)} \in \mathbb{R}^{R_{n-1}I_n \times R_nJ_n}$

Vector/Matrix Representations: Kronecker and Strong Kronecker Products

$$x_{(\overline{i_1,\dots,i_N})} = \sum_{\substack{r_1,r_2,\dots,r_{N-1}=1\\r_{N-1}=1}}^{R_1,R_2,\dots,R_{N-1}} g_{1,r_1}^{(1)} \otimes g_{r_1,r_2}^{(2)} \otimes \dots \otimes g_{r_{N-1},1}^{(N)}$$

$$\boldsymbol{x}_{(\overline{i_{1},...,i_{N}})} = \sum_{r_{1},r_{2},...,r_{N-1}=1}^{R_{1},R_{2},...,R_{N-1}} \boldsymbol{g}_{1,r_{1}}^{(1)} \otimes \boldsymbol{g}_{r_{1},r_{2}}^{(2)} \otimes \cdots \otimes \boldsymbol{g}_{r_{N-1},1}^{(N)}$$

$$\boldsymbol{Y}_{(\overline{i_{1},...,i_{N}}); \overline{j_{1},...,j_{N}})} = \sum_{r_{1},r_{2},...,r_{N-1}=1}^{R_{1},R_{2},...,R_{N-1}} \boldsymbol{G}_{1,r_{1}}^{(1)} \otimes \boldsymbol{G}_{r_{1},r_{2}}^{(2)} \otimes \cdots \otimes \boldsymbol{G}_{r_{N-1},1}^{(N)}$$

$$\boldsymbol{x}_{(\overline{i_1,\dots,i_N})} = \widetilde{\mathbf{G}}^{(1)} \mid \otimes \mid \widetilde{\mathbf{G}}^{(2)} \mid \otimes \mid \dots \mid \otimes \mid \widetilde{\mathbf{G}}^{(N)} \in \mathbb{R}^{I_1 I_2 \dots I_N}$$

$$\mathbf{Y}_{(\overline{i_1,...,i_N});\,\overline{j_1,...,j_N})} = \widetilde{\mathbf{G}}^{(1)} \mid \otimes \mid \widetilde{\mathbf{G}}^{(2)} \mid \otimes \mid \cdots \mid \otimes \mid \widetilde{\mathbf{G}}^{(N)} \in \mathbb{R}^{I_1 \cdots I_N \times J_1 \cdots J_N}$$

$$\widetilde{\mathbf{G}}^{(n)} \in \mathbb{R}^{R_{n-1}I_n imes R_n}$$
 a block matrix with blocks $m{g}_{r_{n-1},r_n}^{(n)} \in \mathbb{R}^{I_n}$;

$$\widetilde{\mathbf{G}}^{(n)} \in \mathbb{R}^{R_{n-1}I_n \times R_n} \text{ a block matrix with blocks } \boldsymbol{g}^{(n)}_{r_{n-1},r_n} \in \mathbb{R}^{I_n}; \quad \widetilde{\mathbf{G}}^{(n)} \in \mathbb{R}^{R_{n-1}I_n \times R_nI_n} \text{ a block matrix with blocks } \mathbf{G}^{(n)}_{r_{n-1},r_n} \in \mathbb{R}^{I_n \times I_n}$$

TT-Rounding TT-rounding (also called truncation or recompression) [55] is post-processing procedure to reduce the TT ranks which in the first stage after applying low-rank matrix factorizations are usually not optimal with respect of desired approximation errors. The optimal computation of TT-tensor is generally impossible without TT-rounding. The tensor expressed already in TT format is approximated by another TT-tensor with smaller TT-ranks but with prescribed accuracy of approximation ϵ . The most popular TT-rounding algorithm is based on the QR/SVD algorithm, which requires $O(NIR^3)$ operations [21], [75]. In practice, we avoid explicit construction of these matrices and the SVDs when truncating a tensor in TT decomposition to lower TT-rank. Such truncation algorithms for TT are described by Oseledets in [59]. In fact, the method exploits microiterations algorithm where the SVD is performed only on a relatively small core at each iteration. A similar approach has been developed by Grasedyck for the HT [76]. HT/TT algorithms that avoid the explicit computation of these SVDs when truncating a tensor that is already in tensor network format are discussed in [26], [72], [77].

TT Toolbox developed by Oseledets (http://spring.

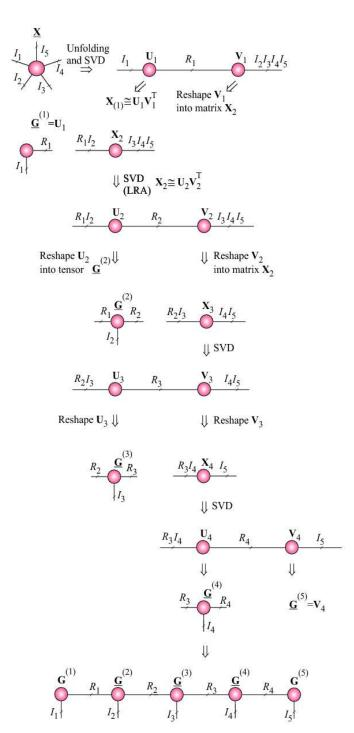


Figure 30: Illustration of the SVD algorithm for TT/MPS for a 5th-order tensor. Instead of truncated SVD, we can employ any low-rank matrix factorizations, especially QR, CUR, SCA, ICA, NMF.

inm.ras.ru/osel/?page_id=24) is focussed on TT structures, and deals with the curse of dimensionality [75]. The Hierarchical Tucker (HT) toolbox by Kressner and Tobler (http://www.sam.math.ethz.ch/NLAgroup/htucker_toolbox.html) and Calculus library by Hackbusch, Waehnert and Espig, focuss mostly on HT and TT tensor networks [25], [75], [77]. See also

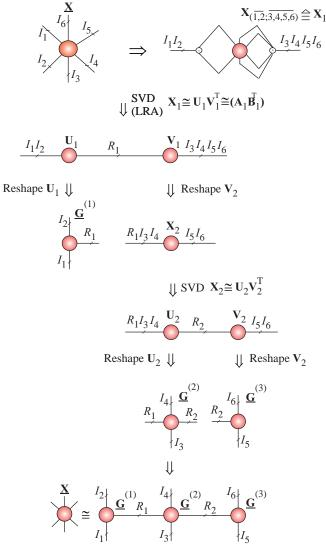


Figure 31: SVD algorithm for TT/MPO for a 6th-order tensor. Instead of the SVD we can use alternative Low-Rank Approximations (constrained matrix factorizations, e.g., CUR or NMF).

recently developed TDALAB (http://bsp.brain.riken.jp/TDALAB and TENSORBOX http://www.bsp.brain.riken.jp/~phan that provide user-friendly interface and advanced algorithms for selected TD (Tucker, CPD) models [78], [79]. The \(\)http://www.esat.kuleuven.be/sista/tensorlab/\)Tensorlab toolbox builds upon the complex optimization framework and offers efficient numerical algorithms for computing the TDs with various constraints (e.g. nonnegativity, orthogonality) and the possibility to combine and jointly factorize dense, sparse and incomplete tensors [80]. The problems related to optimization of existing TN/TD algorithms are active area of research [26], [71], [73], [81], [82].

X. Hierarchical Outer Product Tensor Approximation (HOPTA) and Kronecker Tensor Decompositions

Recent advances in TDs/TNs include, TT/HT [26], [60], [71], PARATREE [83], Block Term Decomposition

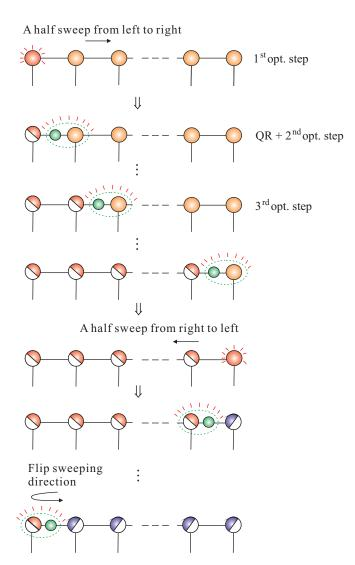


Figure 32: Extension of the ALS algorithm for TT decomposition. The idea is to optimize only one core tensor at a time (by a minimization of suitable cost function), while keeping the others fixed. Optimization of each core tensor is followed by an orthogonalization step via the QR or more expensive SVD decomposition. Factor matrices **R** are absorbed (incorporated) into the following core.

(BTD) [84], Hierarchical Outer Product Tensor Approximation (HOPTA) and Kronecker Tensor Decomposition (KTD) [85]–[87].

HOPTA and KTD models can be expressed mathematically in simple nested (hierarchical) forms, respectively (see Fig. 34 and Fig. 35):

$$\underline{\mathbf{X}} \cong \sum_{r=1}^{R} (\underline{\mathbf{A}}_r \circ \underline{\mathbf{B}}_r),$$
 (41)

$$\underline{\tilde{\mathbf{X}}} = \sum_{r=1}^{R} (\underline{\mathbf{A}}_r \otimes \underline{\mathbf{B}}_r), \tag{42}$$

where each factor tensor can be represented recursively as $\underline{\mathbf{A}}_r \cong \sum_{r_1=1}^{R_1} (\underline{\mathbf{A}}_{r_1}^{(1)} \circ \underline{\mathbf{B}}_{r_1}^{(1)})$ or $\underline{\mathbf{B}}_r \cong \sum_{r_2=1}^{R_2} \underline{\mathbf{A}}_{r_2}^{(2)} \circ \underline{\mathbf{B}}_{r_2}^{(2)}$, etc. The Kronecker product of two tensors: $\underline{\mathbf{A}} \in \mathbb{R}^{I_1 \times I_2 \times \cdots \times I_N}$ and $\underline{\mathbf{B}} \in \mathbb{R}^{I_1 \times I_2 \times \cdots \times I_N}$ yields $\underline{\mathbf{C}} = \underline{\mathbf{A}} \otimes \underline{\mathbf{B}} \in$

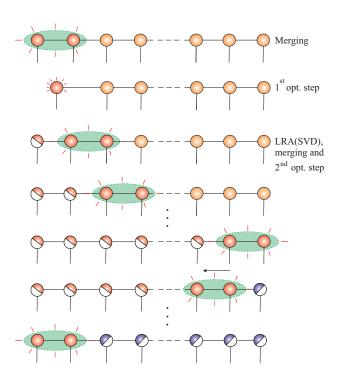


Figure 33: Modified ALS (MALS) algorithm related to the Density Matrix Renormalization Group (DMRG) for TT decomposition. In each optimization step, two neighbor cores are merged. An optimization performed over merged "supercore". After optimization in the next step we apply truncated SVD or other low-rank matrix factorizations (LRA) to separate the optimized supercore. For example, for nonnegative TT SVD steps can replaced by a non-negative matrix factorization (NMF) algorithm. Note that each optimization sub-problem is more expensive than the standard ALS and complexity increases but convergence speed may increase dramatically (see also [71], [72]).

 $\mathbb{R}^{I_1J_2\times\cdots\times I_NJ_N}$, with entries $c_{i_1\otimes j_1,\dots,i_N\otimes j_N}=a_{i_1,\dots,i_N}\,b_{j_1,\dots,j_N}$, where the operator $\bar{\otimes}$ for indices $i_n=1,2,\dots,I_n$ and $j_n=1,2,\dots,J_n$ is defined as follows $\overline{i_n,j_n}=j_n+(i_n-1)J_n$ (see Fig. 34).

Note that the 2Nth-order sub-tensors $\underline{\mathbf{A}}_r \circ \underline{\mathbf{B}}_r$ and $\underline{\mathbf{A}}_r \otimes \underline{\mathbf{B}}_r$ actually have the same elements, arranged differently. For example, if $\underline{\mathbf{X}} = \underline{\mathbf{A}} \circ \underline{\mathbf{B}}$ and $\underline{\mathbf{X}}' = \underline{\mathbf{A}} \otimes \underline{\mathbf{B}}$, where $\underline{\mathbf{A}} \in \mathbb{R}^{J_1 \times J_2 \times \cdots \times J_N}$ and $\underline{\mathbf{B}} \in \mathbb{R}^{K_1 \times K_2 \times \cdots \times K_N}$, then $x_{j_1,j_2,\dots,j_N,k_1,k_2,\dots,k_N} = x'_{k_1+K_1(j_1-1),\dots,k_N(K_N-1)}$.

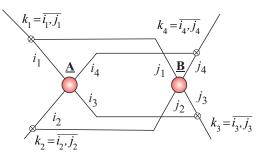


Figure 34: Kronecker product of two 4th-order tensors yields a tensor $\underline{\mathbf{C}} = \underline{\mathbf{A}} \otimes \underline{\mathbf{B}} \in \mathbb{R}^{I_1J_1 \times \cdots \times I_4J_4}$, with entries $c_{k_1,k_2,\dots,k_4} = a_{i_1,\dots,i_4} b_{j_1,\dots,j_4}$, where $k_n = \overline{i_n,j_n} = i_n \otimes j_n = j_n + (i_n-1)J_n$ (n = 1,2,3,4).

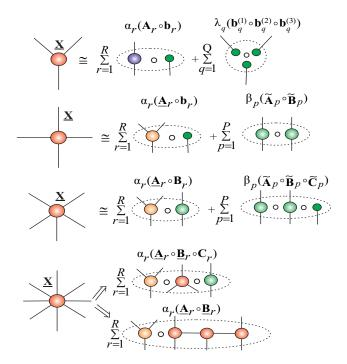


Figure 35: Illustration of Hierarchical Outer Product Tensor Approximation (HOPTA) for higher-order data tensors of different orders. Each component tensor: $\underline{\mathbf{A}}_r$, $\underline{\mathbf{B}}_r$ and/or $\underline{\mathbf{C}}_r$ can be further decomposed using a suitable tensor network model. The model can be considered as an extension or generalization of the Block Term Decomposition (BTD) model to higher order tensors.

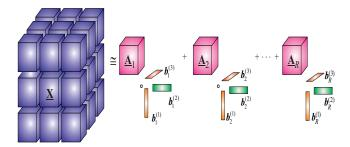


Figure 36: Illustration of the decomposition of an 6th-order tensor using the BTD of rank- $(L_r, L_r, 1)$ as: $\underline{\mathbf{X}} = \sum_{r=1}^{R} \underline{\mathbf{A}}_r \circ (\boldsymbol{b}_r^{(1)} \circ \boldsymbol{b}_r^{(2)} \circ \boldsymbol{b}_r^{(3)})$ [36], which can be considered as a special case of the HOPTA.

It is interesting to note that the KTD and HOPTA can be considered in special cases as a flexible form of Block Term Decomposition (BTD) introduced first by De Lathauwer [36], [84], [88], [89].

The definition of the tensor Kronecker product assumes that both core tensors $\underline{\mathbf{A}}_r$ and $\underline{\mathbf{B}}_r$ have the same order. It should be noted that vectors and matrices can be treated as tensors, e.g, matrix of dimension $I \times J$ can be treated formally as 3rd-order tensor of dimension $I \times J \times 1$. In fact, from the KTD model, we can generate many existing and emerging TDs by changing structures and orders of factor tensors: $\underline{\mathbf{A}}_r$ and $\underline{\mathbf{B}}_r$, for example:

• If $\underline{\mathbf{A}}_r$ are rank-1 tensors of size $I_1 \times I_2 \times \cdots \times I_N$, and $\underline{\mathbf{B}}_r$ are scalars, $\forall r$, then (42) expresses the rank-

R CPD.

- If $\underline{\mathbf{A}}_r$ are rank- L_r tensors in the Kruskal (CP) format, of size $I_1 \times I_2 \times \cdots \times I_R \times 1 \times \cdots \times 1$, and $\underline{\mathbf{B}}_r$ are rank-1 CP tensor of size $1 \times \cdots \times 1 \times I_{R+1} \times \cdots \times I_N$, $\forall r$, then (42) expresses the rank- $(L_r \circ 1)$ BTD [84].
- If $\underline{\mathbf{A}}_r$ and $\underline{\mathbf{B}}_r$ are expressed by KTDs, we have Nested Kronecker Tensor Decomposition (NKTD), where Tensor Train (TT) decomposition is a particular case [59], [60], [90]. In fact, the model (42) can be used for) the recursive TT-decompositions [59].

In this way, a large variety of tensor decomposition models can be generated. However, only some of them yield unique decompositions and to date only a few have found concrete applications is scientific computing.

The advantage of HOPTA models over BTD and KTD is that they are more flexible and can approximate very high order tensors with a relative small number of cores, and they allow us to model more complex data structures.

XI. Tensorization and Quantization – Blessing of Dimensionality

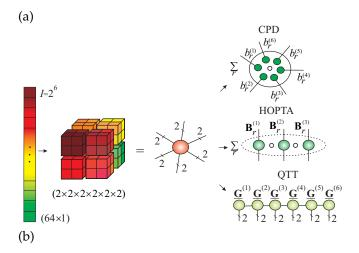
A. Curse of Dimensionality

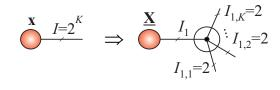
The term curse of dimensionality, in the context of tensors, refers to the fact that the number of elements of an Nth-order $(I \times I \times \cdots \times I)$ tensor, I^N , grows exponentially with the tensor order N. Tensors can easily become really big for very high order tensors since the size is exponentially growing with the number of dimensions (ways, or modes). For example, for the Tucker decomposition the number of entries of a original data tensor but also a core tensor scales exponentially in the tensor order, for instance, the number of entries of an Nth-order $(R \times R \times \cdots \times R)$ core tensor is R^N .

If all computations are performed on a CP tensor format and not on the raw data tensor itself, then instead of the original I^N raw data entries, the number of parameters in a CP representation reduces to NRI, which scales linearly in N and I (see Table IV). This effectively bypasses the curse of dimensionality, however the CP approximation may involve numerical problems, since existing algorithms are not stable for high-order tensors. At the same time, existing algorithms for tensor networks, especially TT/HT ensure very good numerical properties (in contrast to CPD algorithms), making it possible to control an error of approximation i.e., to achieve a desired accuracy of approximation [60].

B. Quantized Tensor Networks

The curse of dimensionality can be overcome through quantized tensor networks, which represents a tensor of possibly very high-order as a set of sparsely interconnected low-order and very low dimensions cores [60], [91]. The concept of quantized tensor networks was first proposed by Khoromskij [92] and Oseledets [91]. The very low-dimensional cores are interconnected via tensor





(c)

Figure 37: Tensorization. (a) Illustration of the concept of tensorization of a (large-scale) vector $(I=2^K)$ or matrix $(2^L\times 2^L)$ into a higher-order tensor. In order to achieve supercompression through a suitable quantized tensor decomposition (e.g., decomposition into rank-1 tensors $\underline{\mathbf{X}}\cong \sum_{r=1}^R b_r^{(1)}\circ b_r^{(2)}\circ\cdots\circ b_r^{(6)}$ or rank-q terms using Hierarchical Outer Product Tensor Approximation (HOPTA) as: $\underline{\mathbf{X}}\cong \sum_{\tilde{r}=1}^{\tilde{R}} \mathbf{A}_{\tilde{r}}\circ \mathbf{B}_{\tilde{r}}\circ \mathbf{C}_{\tilde{r}}$ or Quantized Tensor Train (QTT). (b) Symbolic representation of tensorization of the vector $\mathbf{x}\in \mathbb{R}^I$ into Kth-order quantized tensor $\underline{\mathbf{X}}\in \mathbb{R}^{2\times 2\times \cdots \times 2}$. (c) Tensorization of a 3rd-order tensor $\underline{\mathbf{X}}\in \mathbb{R}^{I_1\times I_2\times I_3}$ into $(K_1+K_2+K_3)$ th-order tensor $\underline{\mathbf{Y}}\in \mathbb{R}^{I_{1,1}\times \cdots \times I_{1,K_1}\times I_{2,1}\times \cdots \times I_{3,K_3}}$ with $I_{n,k_n}=q$.

contractions to provide an efficient, highly compressed low-rank representation of a data tensor.

The procedure of creating a data tensor from lowerorder original data is referred to as tensorization. In other words, lower-order data tensors can be reshaped (reformatted) into high-order tensors. The purpose of a such tensorization is to achieve super compression [92]. In general, very large-scale vectors or matrices can be easily tensorized to higher-order tensors, then efficiently compressed by applying a suitable TT decomposition; this is the underlying principle for big data analysis [91], [92]. For example, the quantization and tensorization of a huge vector $x \in \mathbb{R}^I$, $I = 2^K$ can be achieved through reshaping to give an $(2 \times 2 \times \cdots \times 2)$ tensor \underline{X} of order K, as illustrated in Figure 37 (a). Such a quantized tensor \underline{X} often admits low-rank approximations, so that a good compression of a huge vector x can be achieved by enforcing a maximum possible low-rank structure on the tensor network.

Even more generally, an Nth-order tensor $\underline{\mathbf{X}} \in \mathbb{R}^{I_1 \times \cdots \times I_N}$, with $I_n = q^{K_n}$, can be quantized in all modes simultaneously to yield a $(q \times q \times \cdots q)$ quantized tensor $\underline{\mathbf{Y}}$ of higher-order, with small q, (see Fig. 37 (c) and Fig. 38).

In the example shown in Fig. 38 the Tensor Train of a huge 3rd-order tensor cab be represented by the strong Kronecker products of block tensors with relatively small 3rd-order blocks.

Recall that the strong Kronecker product of two

block cores:
$$\underline{\mathbf{G}}^{(n)} = \begin{bmatrix} \underline{\mathbf{G}}_{1,1}^{(n)} & \cdots & \underline{\mathbf{G}}_{1,R_n}^{(n)} \\ \vdots & \ddots & \vdots \\ \underline{\mathbf{G}}_{R_{n-1},1}^{(n)} & \cdots & \underline{\mathbf{G}}_{R_{n-1},R_n}^{(n)} \end{bmatrix} \in$$

 $\mathbb{R}^{R_{n-1}I_{3n-2}\times R_nI_{3n-1}\times I_{3n}}$ and

$$\underline{\mathbf{G}}^{(n+1)} = \begin{bmatrix} \underline{\mathbf{G}}_{1,1}^{(n+1)} & \cdots & \underline{\mathbf{G}}_{1,R_{n+1}}^{(n+1)} \\ \vdots & \ddots & \vdots \\ \underline{\mathbf{G}}_{R_n,1}^{(n+1)} & \cdots & \underline{\mathbf{G}}_{R_n,R_{n+1}}^{(n+1)} \end{bmatrix} \in$$

 $\mathbb{R}^{R_n I_{3n+1} \times R_{n+1} I_{3n+2} \times I_{3n+3}}$ is defined as a block tensor

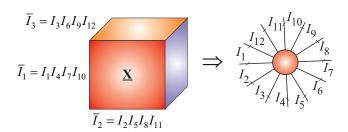
$$\underline{\mathbf{C}} = \underline{\mathbf{G}}^{(n)} | \otimes | \underline{\mathbf{G}}^{(n+1)} \\ \in \mathbb{R}^{R_{n-1}I_{3n-2}I_{3n+1} \times R_{n+1}I_{3n-1}I_{3n+2} \times I_{3n}I_{3n+3}}, (43)$$

with blocks $\underline{\mathbf{G}}_{r_{n-1},r_{n+1}}^{(n)} = \sum_{r_n=1}^{R_n} \underline{\mathbf{G}}_{r_{n-1},r_n}^{(n)} \otimes \underline{\mathbf{G}}_{r_n,r_{n+1}}^{(n+1)}$ where $\underline{\mathbf{G}}_{r_{n-1},r_n}^{(n)} \in \mathbb{R}^{I_{3n-2} \times I_{3n-1} \times I_{3n}}$ and $\underline{\mathbf{G}}_{r_n,r_{n+1}}^{(n+1)} \in \mathbb{R}^{I_{3n+1} \times I_{3n+2} \times I_{3n+3}}$ are block tensors of $\underline{\mathbf{G}}^{(n)}$ and $\underline{\mathbf{G}}^{(n+1)}$, respectively.

In practice, a fine (q = 2, 3, 4) quantization is desirable to create as many virtual modes as possible, thus allowing us to implement efficient low-rank tensor approximations. For example, the binary encoding (q = 2) reshapes an Nth-order tensor with $(2^{K_1} \times 2^{K_2} \times \cdots \times 2^{K_N})$ elements into a tensor of order $(K_1 + K_2 + \cdots + K_N)$, with the same number of elements. In other words, the idea of the quantized tensor is quantization of each n-th physical mode (dimension) by replacing it with K_n virtual modes, provided that the corresponding mode size I_n are factorized as $I_n = I_{n,1}I_{n,2}\cdots I_{n,K_n}$. This corresponds to reshaping the n-th mode of size I_n into K_n modes of sizes $I_{n,1}, I_{n,2}, \ldots, I_{n,K_n}$.

The TT decomposition applied to quantized tensors is referred to as the QTT; it was first introduced as a compression scheme for large-scale matrices [91], and also independently for more general settings [69], [74], [92]–[94]. The attractive property of QTT is that not only its rank is typically small (below 10) but it is





(b)

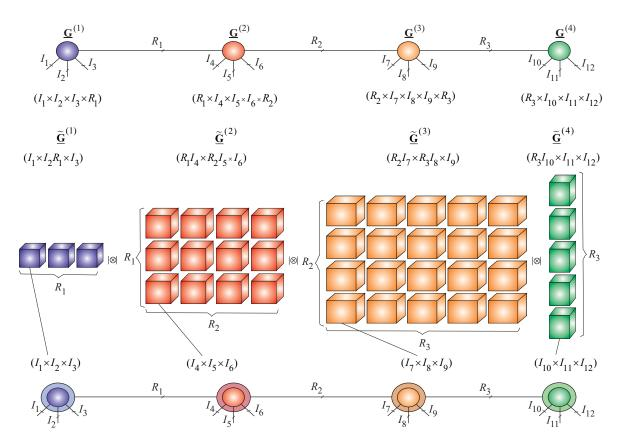


Figure 38: Example of tensorization and decomposition of a large-scale 3rd-order tensor $\underline{\mathbf{X}} \in \mathbb{R}^{\overline{I}_1 \times \overline{I}_2 \times \overline{I}_3}$ into 12th-order tensor assuming that $\overline{I}_1 = I_1I_4I_7I_{10}$, $\overline{I}_2 = I_2I_5I_8I_{11}$ and $\overline{I}_3 = I_3I_6I_9I_{12}$: (a) Tensorization and (b) representation of the higher-order tensor via generalized Tensor Train refereed to as the Tensor Product States (TPS). The data tensor can be expressed by strong Kronecker product of block tensors as $\underline{\mathbf{X}} \cong \underline{\widetilde{\mathbf{G}}}^{(1)} \mid \otimes \mid \underline{\widetilde{\mathbf{G}}}^{(2)} \mid \otimes \mid \underline{\widetilde{\mathbf{G}}}^{(3)} \mid \otimes \mid \underline{\widetilde{\mathbf{G}}}^{(4)} \in \mathbb{R}^{\overline{I}_1 \times \overline{I}_2 \times \overline{I}_3}$, where each block of the core $\underline{\widetilde{\mathbf{G}}}^{(n)} \in \mathbb{R}^{R_{n-1}I_{3n-2} \times R_nI_{3n-1} \times I_{3n}}$ is a 3rd-order tensor of dimensions $(I_{3n-2} \times I_{3n-1} \times I_{3n})$, with $R_0 = R_4 = 1$ for n = 1, 2, 3, 4.

almost independent or at least uniformly bounded by data size (even for $I=2^{50}$), providing a logarithmic (sub-linear) reduction of storage requirements: $\mathcal{O}(I^N) \to \mathcal{O}(N\log_a(I))$ – so-called super-compression [92].

Compared to the TT decomposition (without quantization), the QTT format often represents more deep structure in the data by introducing some "virtual" dimensions. The high compressibility of the QTT-approximation is a consequence of the noticeable separability properties in the quantized tensor for suitably structured data.

The fact that the TT/QTT ranks are often moderate or even low, e.g., constant or growing linearly with respect to N and constant or growing logarithmically with respect to I, is an important issue in the context of big data analytic and has been addressed so far mostly experimentally (see [26], [60], [92] and references therein). On the other hand, the high efficiency of multilinear algebra in the TT/QTT algorithms based on the well-posedness of the TT low-rank approximation problems and the fact that such problems are solved quite efficiently with the use of SVD/QR, CUR and other cross-approximation

TABLE IV: Storage complexities of tensor decomposition models for an Nth-order tensor $\mathbf{X} \in \mathbb{R}^{I_1 \times I_2 \times \cdots \times I_N}$, for which the original storage complexity is $\mathcal{O}(I^N)$, where $I = \max\{I_1, I_2, \dots, I_N\}$, while R is an upper bound on the ranks of tensor decompositions considered, that is $R = \max\{R_1, R_2, \dots, R_{N-1}\}$ or $R = \max\{R_1, R_2, \dots, R_N\}$.

1. CPD	$\mathcal{O}(NIR)$
2. Tucker	$\mathcal{O}(NIR + R^N)$
3. TT/MPS	$\mathcal{O}(NIR^2)$
4. TT/MPO	$\mathcal{O}(NI^2R^2)$
5. Quantized TT/MPS (QTT)	$\mathcal{O}(NR^2\log_q(I))$
6. QTT+Tucker	$\mathcal{O}(NR^2\log_q(I) + NR^3)$
7. Hierarchical Tucker (HT)	$\mathcal{O}(NIR + NR^3)$

techniques.

In general, tensor networks can be considered as distributed high-dimensional tensors built up from many core tensors of low dimension through specific tensor contractions. Indeed, tensor networks (TT, MPS, MPO, PEPS and HT) have already been successfully used to solve intractable problems in computational quantum chemistry and in scientific computing [63], [68], [69], [94]–[96].

However, in some cases, the ranks of the TT or QTT formats grow quite significantly with the linearly increasing of approximation accuracy. To overcome this problem, new tensor models of tensor approximation were developed, e.g., Dolgov and Khoromskij, proposed the QTT-Tucker format [74] (see Fig. 39), which exploits the TT approximation not only for the Tucker core tensor, but also QTT for the factor matrices. This model allows distributed computing, often with bounded ranks and to avoid the curse of dimensionality. For very large scale tensors we can apply a more advanced approach in which factor matrices are tensorized to higher-order tensors and then represented by TTs as illustrated in Fig. 39.

Modern methods of tensor approximations combine many TNs and TDs formats including the CPD, BTD, Tucker, TT, HT decompositions and HOPTA (see Fig. 35) low-parametric tensor format. The concept tensorization and by representation of a very high-order tensor in tensor network formats (TT/QTT, HT, QTT-Tucker) allows us to treat efficiently a very large-scale structured data that admit low rank tensor network approximations. TT/QTT/HT tensor networks have already found promising applications in very large-scale problems in scientific computing, such as eigenanalysis, super-fast Fourier transforms, and solving huge systems of large linear equations (see [26], [66], [74], [93], [97] and references therein).

In summary, the main concept or approach is to ap-

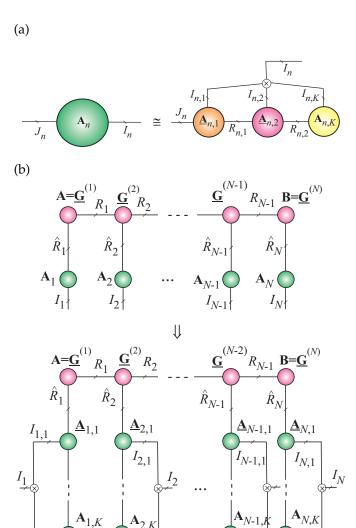


Figure 39: QTT-Tucker format. (a) Distributed representation of a large matrix $\mathbf{A}_n \in \mathbb{R}^{I_n \times R_n}$ with large dimension of I_n via QTT by tensorization of the matrix to high-order quantized tensor and next by performing QTT decomposition. (b) Distributed representation of a large-scale Nth-order Tucker model via a quantized TT model in which core tensor and all large-scale factor matrices \mathbf{A}_n $(n=1,2,\ldots,N)$ are represented by tensor trains [74].

 $I_{N-1,K}$

 $I_{N.K}$

 $I_{1,K}$

ply a suitable tensorization and quantization of tensor data and then perform approximative decomposition of this data into a tensor network and finally perform all computations (tensors/matrix/vectors operations, optimizations) in tensor network formats.

XII. Conclusions and Future Directions

Tensor networks can be considered as a generalization and extension of TDs and are promising tools for the analysis of big data due to their extremely good compression abilities and distributed and parallel processing. TDs have already found application in generalized multivariate regression, multi-way blind source separation, sparse representation and coding, feature extraction, classification, clustering and data assimilation. Unique

advantages of tensor networks include potential ability of tera- or even peta-byte scaling and distributed faulttolerant computations.

Overall, the benefits of multiway (tensor) analysis methods can be summarized as follows:

- "Super" compression of huge multidimensional, structured data which admits a low-rank approximation via TNs of high-order tensors by extracting factor matrices and/or core tensors of low-rank and low-order and perform all mathematical manipulations in tensor formats (especially, TT and HT formats).
- A compact and very flexible approximate representation of structurally rich data by accounting for their spatio-temporal and spectral dependencies.
- Opportunity to establish statistical links between cores, factors, components or hidden latent variables for blocks of data.
- Possibility to operate with noisy, incomplete, missing data by using powerful low-rank tensor/matrix approximation techniques.
- A framework to incorporate various diversities or constraints in different modes and thus naturally extend the standard (2-way) CA methods to largescale multidimensional data.

Many challenging problems related to low-rank tensor approximations remain to be addressed.

- A whole new area emerges when several TNs which operate on different datasets are coupled or linked.
- As the complexity of big data increases, this requires more efficient iterative algorithms for their computation, extending beyond the ALS, MALS/DMRG, SVD/QR and CUR/Cross-Approximation class of algorithms.
- Methodological approaches are needed to determine the kind of constraints that should be imposed on cores to extract desired hidden (latent) variables with meaningful physical interpretation.
- We need methods to reliably estimate the ranks of TNs, especially for structured data corrupted by noise and outliers.
- The uniqueness of various TN models under different constraints needs to be investigated.
- Special techniques are needed for distributed computing and to save and process huge ultra large-scale tensors.
- Better visualization tools need to be developed to address large-scale tensor network representations.

In summary, TNs and TDs is a fascinating and perspective area of research with many potential applications in multi-modal analysis of massive big data sets.

Acknowledgments: The author wish to express his appreciation and gratitude to his colleagues, especially: Drs. Namgill LEE, Danilo MANDIC, Qibin ZHAO, Cesar CAIAFA, Anh Huy PHAN, André ALMEIDA,

Qiang WU, Guoxu ZHOU and Chao LI for reading the manuscript and giving him comments and suggestions.

REFERENCES

- A. Cichocki, R. Zdunek, A.-H. Phan, and S. Amari, Nonnegative Matrix and Tensor Factorizations: Applications to Exploratory Multiway Data Analysis and Blind Source Separation. Chichester: Wiley, 2009.
- [2] A. Cichocki, D. Mandic, C. Caiafa, A.-H. Phan, G. Zhou, Q. Zhao, and L. D. Lathauwer, "Multiway Component Analysis: Tensor Decompositions for Signal Processing Applications," (in print), 2013.
- [3] A. Cichocki, "Tensors decompositions: New concepts for brain data analysis?" *Journal of Control, Measurement, and System Integration (SICE)*, vol. 47, no. 7, pp. 507–517, 2011.
- [4] T. Kolda and B. Bader, "Tensor decompositions and applications," SIAM Review, vol. 51, no. 3, pp. 455–500, September 2009.
- [5] P. Kroonenberg, Applied Multiway Data Analysis. New York: John Wiley & Sons Ltd, 2008.
- [6] A. Smilde, R. Bro, and P. Geladi, Multi-way Analysis: Applications in the Chemical Sciences. New York: John Wiley & Sons Ltd, 2004.
- [7] W. Hackbusch, Tensor Spaces and Numerical Tensor Calculus, ser. Springer series in computational mathematics. Heidelberg: Springer, 2012, vol. 42.
- [8] S. K. Suter, M. Makhynia, and R. Pajarola, "TAMRESH tensor approximation multiresolution hierarchy for interactive volume visualization," Comput. Graph. Forum, vol. 32, no. 3, pp. 151–160, 2013
- [9] H. Wang, Q. Wu, L. Shi, Y. Yu, and N. Ahuja, "Out-of-core tensor approximation of multi-dimensional matrices of visual data," ACM Trans. Graph., vol. 24, no. 3, pp. 527–535, 2005.
- ACM Trans. Graph., vol. 24, no. 3, pp. 527–535, 2005.
 [10] A.-H. Phan and A. Cichocki, "PARAFAC algorithms for large-scale problems," Neurocomputing, vol. 74, no. 11, pp. 1970–1984, 2011
- [11] G. Zhou, A. Cichocki, S. Xie, and D. Mandic, "Beyond Canonical Correlation Analysis: Common and individual features analysis," *ArXive*, 2013. [Online]. Available: http://arxiv.org/abs/1212. 3913,2012
- [12] T. Yokota, A. Cichocki, and Y. Yamashita, "Linked PARAFAC/CP tensor decomposition and its fast implementation for multi-block tensor analysis," in *Neural Information Processing*. Springer, 2012, pp. 84–91.
- [13] P. Comon, X. Luciani, and A. L. F. de Almeida, "Tensor decompositions, Alternating Least Squares and other Tales," *Jour. Chemometrics*, vol. 23, pp. 393–405, 2009.
- [14] H. Lu, K. Plataniotis, and A. Venetsanopoulos, "A survey of multilinear subspace learning for tensor data," *Pattern Recognition*, vol. 44, no. 7, pp. 1540–1551, 2011.
 [15] M. Mørup, "Applications of tensor (multiway array) factoriza-
- [15] M. Mørup, "Applications of tensor (multiway array) factorizations and decompositions in data mining," Wiley Interdisc. Rew.: Data Mining and Knowledge Discovery, vol. 1, no. 1, pp. 24–40, 2011.
- [16] P. Comon and C. Jutten, Eds., Handbook of Blind Source Separation: Independent Component Analysis and Applications. Academic Press, 2010
- [17] F. De la Torre, "A least-squares framework for component analysis," *IEEE Transactions Pattern Analysis and Machine Intelligence (PAMI)*, vol. 34, no. 6, pp. 1041–1055, 2012.
- [18] S. Dolgov and D. Savostyanov, "Alternating minimal energy methods for linear systems in higher dimensions. part i: SPD systems," arXiv preprint arXiv:1301.6068, 2013.
- [19] —, "Alternating minimal energy methods for linear systems in higher dimensions. part ii: Faster algorithm and application to nonsymmetric systems," arXiv preprint arXiv:1304.1222, 2013.
- [20] J. Ballani, L. Grasedyck, and M. Kluge, "Black box approximation of tensors in hierarchical Tucker format," *Linear Algebra and its Applications*, vol. 438, no. 2, pp. 639–657, 2013.
- [21] I. Oseledets and E. Tyrtyshnikov, "Breaking the curse of dimensionality, or how to use SVD in many dimensions," SIAM J. Scientific Computing, vol. 31, no. 5, pp. 3744–3759, 2009.
- [22] A. Uschmajew and B. Vandereycken, "The geometry of algorithms using hierarchical tensors," *Linear Algebra and its Applications*, vol. 439, 2013.
- [23] L. Grasedyck and W. Hackbusch, "An introduction to hierarchical (h-) rank and tt-rank of tensors with examples," Comput. Meth. in Appl. Math., vol. 11, no. 3, pp. 291–304, 2011.

- [24] C. Tobler, "Low-rank Tensor Methods for Linear Systems and Eigenvalue Problems," Ph.D. dissertation, ETH Zurich, Zurich, Switzerland, 2012.
- [25] D. Kressner and C. Tobler, "Algorithm 941: htucker A Matlab Toolbox for Tensors in Hierarchical Tucker Format," ACM Trans. Math. Softw., vol. 40, no. 3, p. 22, 2014.
- [26] L. Grasedyck, D. Kessner, and C. Tobler, "A literature survey of low-rank tensor approximation techniques," CGAMM-Mitteilungen, vol. 36, pp. 53-78, 2013.
- [27] A. Cichocki, "Generalized Component Analysis and Blind Source Separation Methods for Analyzing Mulitchannel Brain Signals,' in in Statistical and Process Models for Gognitive Neuroscience and Aging. Lawrence Erlbaum Associates, 2007, pp. 201-272
- [28] V. Calhoun, J. Liu, and T. Adali, "A review of group ICA for fMRI data and ICA for joint inference of imaging, genetic, and ERP data," Neuroimage, vol. 45, pp. 163–172, 2009. [29] G. Zhou, A. Cichocki, and S. Xie, "Fast Nonnegative Ma-
- trix/Tensor Factorization Based on Low-Rank Approximation," IEEE Transactions on Signal Processing, vol. 60, no. 6, pp. 2928-2940, June 2012.
- [30] F. L. Hitchcock, "Multiple invariants and generalized rank of a p-way matrix or tensor," Journal of Mathematics and Physics, vol. 7, pp. 39-79, 1927.
- [31] R. A. Harshman, "Foundations of the PARAFAC procedure: Models and conditions for an explanatory multimodal factor analysis," UCLA Working Papers in Phonetics, vol. 16, pp. 1–84, 1970.
- J. Carroll and J.-J. Chang, "Analysis of individual differences in multidimensional scaling via an n-way generalization of 'Eckart-Young' decomposition," Psychometrika, vol. 35, no. 3, pp. 283–319, September 1970.
- [33] S. Vorobyov, Y. Rong, N. Sidiropoulos, and A. Gershman, "Robust iterative fitting of multilinear models," IEEE Transactions Signal
- Processing, vol. 53, no. 8, pp. 2678–2689, 2005. A. Cichocki and H. A. Phan, "Fast local algorithms for large scale nonnegative matrix and tensor factorizations," IEICE Transactions on Fundamentals of Electronics, Communications and Computer Sciences, vol. E92-A, no. 3, pp. 708-721, 2009.
- [35] A.-H. Phan, P. Tichavsky, and A. Cichocki. Damped Gauss-Newton algorithms CANDECOMP/PARAFAC," SIAM Journal on Matrix Analysis and Applications (SIMAX), vol. 34, no. 1, pp. 126-147, 2013.
- L. Sorber, M. Van Barel, and L. De Lathauwer, "Optimizationbased algorithms for tensor decompositions: Canonical Polyadic Decomposition, decomposition in rank- $(L_r, L_r, 1)$ terms and a new generalization," SIAM J. Optimization, vol. 23, no. 2, 2013.
- [37] N. Sidiropoulos and R. Bro, "On the uniqueness of multilinear decomposition of N-way arrays," J. Chemometrics, vol. 14, no. 3, pp. 229–239, 2000.
- [38] M. Sørensen, L. De Lathauwer, P. Comon, S. Icart, and L. Deneire, "Canonical Polyadic Decomposition with orthogonality constraints," SIAM J. Matrix Anal. Appl., vol. 33, no. 4, pp. 1190–1213,
- [39] G. Zhou and A. Cichocki, "Canonical Polyadic Decomposition based on a single mode blind source separation," IEEE Signal Processing Letters, vol. 19, no. 8, pp. 523–526, 2012.
- [40] L. R. Tucker, "Some mathematical notes on three-mode factor analysis," Psychometrika, vol. 31, no. 3, pp. 279-311, September 1966.
- [41] G. Zhou and A. Cichocki, "Fast and unique Tucker decompositions via multiway blind source separation," Bulletin of Polish Academy of Science, vol. 60, no. 3, pp. 389-407, 2012.
- [42] G. Favier and A. L. F. de Almeida, "Overview of constrained PARAFAC models," ArXiv e-prints, May 2014. [Online]. Available: http://adsabs.harvard.edu/abs/2014arXiv1405.7442F
- [43] L. De Lathauwer, B. De Moor, and J. Vandewalle, "A multilinear singular value decomposition," SIAM Journal of Matrix Analysis and Applications, vol. 24, pp. 1253-1278, 2000.
- "On the best rank-1 and rank-(R1,R2,...,RN) approximation of higher-order tensors," SIAM J. Matrix Anal. Appl., vol. 21, pp. 1324-1342, March 2000.
- [45] Y. Lui, J. Beveridge, and M. Kirby, "Action classification on product manifolds," in Computer Vision and Pattern Recognition
- (CVPR), 2010 IEEE Conference on. IEEE, 2010, pp. 833–839. [46] A. Benson, J. Lee, B. Rajwa, and D. Gleich, "Scalable methods for nonnegative matrix factorizations of near-separable talland-skinny matrices," ArXiv e-prints, vol. abs/1402.6964, 2014. [Online]. Available: http://arxiv.org/abs/1402.6964

- [47] A. Benson, D. Gleich, and J. Demmel, "Direct QR factorizations for tall-and-skinny matrices in MapReduce architectures," ArXiv e-prints, vol. abs/1301.1071, 2013. [Online]. Available: http: //arxiv.org/abs/1301.1071
- [48] M. Vasilescu and D. Terzopoulos, "Multilinear analysis of image ensembles: Tensorfaces," in Proc. European Conf. on Computer Vision (ECCV), vol. 2350, Copenhagen, Denmark, May 2002, pp. 447-460.
- [49] C. Caiafa and A. Cichocki, "Generalizing the column-row matrix decomposition to multi-way arrays," Linear Algebra and its Applications, vol. 433, no. 3, pp. 557-573, 2010.
- [50] E. Acar, D. Dunlavy, T. Kolda, and M. Mørup, "Scalable tensor factorizations for incomplete data," Chemometrics and Intelligent Laboratory Systems, vol. 106 (1), pp. 41-56, 2011. [Online]. Available: http://www2.imm.dtu.dk/pubdb/p.php?5923
- S. Gandy, B. Recht, and I. Yamada, "Tensor completion and lown-rank tensor recovery via convex optimization," Inverse Problems, vol. 27, no. 2, 2011.
- [52] M. W. Mahoney, M. Maggioni, and P. Drineas, "Tensor-CUR decompositions for tensor-based data," SIAM Journal on Matrix Analysis and Applications, vol. 30, no. 3, pp. 957-987, 2008.
- S. A. Goreinov, N. L. Zamarashkin, and E. E. Tyrtyshnikov, "Pseudo-skeleton approximations by matrices of maximum volume," Mathematical Notes, vol. 62, no. 4, pp. 515-519, 1997.
- [54] S. A. Goreinov, E. E. Tyrtyshnikov, and N. L. Zamarashkin, "A theory of pseudo-skeleton approximations," Linear Algebra Appl., vol. 261, pp. 1-21, 1997.
- [55] I. Oseledets and E. Tyrtyshnikov, "TT-cross approximation for multidimensional arrays," *Linear Algebra and its Applications*, vol. 432, no. 1, pp. 70-88, 2010.
- [56] M. Mahoney and P. Drineas, "CUR matrix decompositions for improved data analysis," Proc. National Academy of Science, vol. 106, pp. 697–702, 2009.
- [57] A. Phan and A. Cichocki, "Tensor decompositions for feature extraction and classification of high dimensional datasets," Nonlinear Theory and Its Applications, IEICE, vol. 1, no. 1, pp. 37-68, 2010.
- Q. Zhao, C. Caiafa, D. Mandic, Z. Chao, Y. Nagasaka, N. Fujii, L. Zhang, and A. Cichocki, "Higher-order partial least squares (HOPLS): A generalized multi-linear regression method," IEEE Trans on Pattern Analysis and Machine Intelligence (PAMI), vol. 35, no. 7, pp. 1660-1673, 2013.
- [59] I. V. Oseledets, "Tensor-train decomposition," SIAM J. Scientific
- Computing, vol. 33, no. 5, pp. 2295–2317, 2011.

 B. Khoromskij, "Tensors-structured numerical methods in scientific computing: Survey on recent advances," Chemometrics and Intelligent Laboratory Systems, vol. 110, no. 1, pp. 1-19, 2011.
- [61] D. Perez-Garcia, F. Verstraete, M. M. Wolf, and J. I. Cirac, "Matrix product state representations," Quantum Info. Comput., vol. 7, no. 5, pp. 401-430, Jul. 2007. [Online]. Available: http://dl.acm.org/citation.cfm?id=2011832.2011833
- [62] F. Verstraete, V. Murg, and J. Cirac, "Matrix product states, projected entangled pair states, and variational renormalization group methods for quantum spin systems," Advances in Physics, vol. 57, no. 2, pp. 143–224, 2008.
- [63] R. Orus, "A Practical Introduction to Tensor Networks: Matrix Product States and Projected Entangled Pair States," The Journal of Chemical Physics, 2013.
- [64] U. Schollwöck, "Matrix product state algorithms: DMRG, TEBD and relatives," in Strongly Correlated Systems. Springer, 2013, pp.
- -, "The density-matrix renormalization group in the age of matrix product states," Annals of Physics, vol. 326, no. 1, pp. 96-192, 2011.
- [66] T. Huckle, K. Waldherr, and T. Schulte-Herbriggen, "Computations in quantum tensor networks," Linear Algebra and its Applications, vol. 438, no. 2, pp. 750 - 781, 2013.
- [67] W. de Launey and J. Seberry, "The strong Kronecker product." J. Comb. Theory, Ser. A, vol. 66, no. 2, pp. 192-213, 1994. [Online]. Available: http://dblp.uni-trier.de/db/journals/jct/jcta66.html# LauneyS94
- [68] V. Kazeev, B. Khoromskij, and E. Tyrtyshnikov, "Multilevel Toeplitz matrices generated by tensor-structured vectors and convolution with logarithmic complexity," SIAM J. Scientific Computing, vol. 35, no. 3, 2013.
- V. Kazeev, O. Reichmann, and C. Schwab, "Low-rank tensor structure of linear diffusion operators in the TT and QTT formats,'

- Linear Algebra and its Applications, vol. 438, no. 11, pp. 4204–42221, 2013
- [70] G. Vidal, "Efficient classical simulation of slightly entangled quantum computations," *Physical Review Letters*, vol. 91, no. 14, p. 147902, 2003.
- [71] S. Holtz, T. Rohwedder, and R. Schneider, "The alternating linear scheme for tensor optimization in the tensor train format," SIAM J. Scientific Computing, vol. 34, no. 2, pp. 683–713, 2012.
- [72] D. Kressner and C. Tobler, "htucker—A MATLAB toolbox for tensors in hierarchical Tucker format," MATHICSE, EPF Lausanne, 2012. [Online]. Available: http://anchp.epfl.ch/htucker
- [73] T. Rohwedder and A. Uschmajew, "On local convergence of alternating schemes for optimization of convex problems in the tensor train format," SIAM Journal on Numerical Analysis, vol. 51, no. 2, pp. 1134–1162, 2013.
- [74] S. Dolgov and B. Khoromskij, "Two-level QTT-Tucker format for optimized tensor calculus," SIAM J. Matrix Analysis Applications, vol. 34, no. 2, pp. 593–623, 2013.
- [75] I. Oseledets, "TT-toolbox 2.2," 2012. [Online]. Available: https://github.com/oseledets/TT-Toolbox
- [76] L. Grasedyck, "Hierarchical Singular Value Decomposition of tensors," SIAM J. Matrix Analysis Applications, vol. 31, no. 4, pp. 2029–2054, 2010.
- [77] M. Espig, M. Schuster, A. Killaitis, N. Waldren, P. Wähnert, S. Handschuh, and H. Auer, "Tensor Calculus library," 2012. [Online]. Available: http://gitorious.org/tensorcalculus
- [78] G. Zhou and A. Cichocki, "TDALAB: Tensor Decomposition Laboratory," LABSP, Wako-shi, Japan, 2013. [Online]. Available: http://bsp.brain.riken.jp/TDALAB/
- [79] A.-H. Phan, P. Tichavský, and A. Cichocki, "Tensorbox: a matlab package for tensor decomposition," LABSP, RIKEN, Japan, 2012. [Online]. Available: http://www.bsp.brain.riken.jp/ ~phan/tensorbox.php
- [80] L. Sorber, M. Van Barel, and L. De Lathauwer, "Tensorlab v1.0," Feb. 2013. [Online]. Available: http://esat.kuleuven.be/ sista/tensorlab/
- [81] N. Lee and A. Cichocki, "Fundamental tensor operations for large-scale data analysis in tensor train formats," RIKEN, Brain Science Institute, LABSP, Tech. Rep., 2014. [Online]. Available: http://www.bsp.brain.riken.jp/
- [82] Q. Wu and A. Cichocki, "Algorithms for tensor train newtworks," RIKEN, Brain Science Institute, LABSP, Tech. Rep., 2013. [Online]. Available: http://www.bsp.brain.riken.jp/
- [83] J. Salmi, A. Richter, and V. Koivunen, "Sequential unfolding SVD for tensors with applications in array signal processing," *IEEE Transactions on Signal Processing*, vol. 57, pp. 4719–4733, 2009.
- [84] L. De Lathauwer, "Decompositions of a higher-order tensor in block terms Part I and II," SIAM Journal on Matrix Analysis and Applications (SIMAX), vol. 30, no. 3, pp. 1022–1066, 2008, special Issue on Tensor Decompositions and Applications. [Online]. Available: http://publi-etis.ensea.fr/2008/De08e
- [85] A. H. Phan, A. Cichocki, P. Tichavsky, D. Mandic, and K. Matsuoka, "On Revealing Replicating Structures in Multiway Data: A Novel Tensor Decomposition Approach," in *Proc. 10th International Conf. LVA/ICA*, Tel Aviv, March 12-15,, 2012, pp. 297–305.
- [86] S. Ragnarsson, "Structured tensor computations: Blocking, symmetries and Kronecker factorizations," PhD Dissertation, Cornell University, Department of Applied Mathematics, 2012.
- [87] A.-H. Phan, A. Cichocki, P. Tichavský, R. Zdunek, and S. Lehky, "From basis components to complex structural patterns," in Proc. of the IEEE International Conference on Acoustics, Speech, and Signal Processing (ICASSP 2013), Vancouver, Canada, 2013.
- [88] L. De Lathauwer, "Blind separation of exponential polynomials and the decomposition of a tensor in rank- $(L_r, L_r, 1)$ terms," SIAM J. Matrix Analysis Applications, vol. 32, no. 4, pp. 1451–1474, 2011.
- [89] L. De Lathauwer and D. Nion, "Decompositions of a higher-order tensor in block terms Part III: Alternating least squares algorithms," SIAM Journal on Matrix Analysis and Applications (SIMAX), vol. 30, no. 3, pp. 1067–1083, 2008.
- [90] I. V. Oseledets and E. E. Tyrtyshnikov, "Algebraic wavelet transform via quantics tensor train decomposition," SIAM J. Scientific Computing, vol. 33, no. 3, pp. 1315–1328, 2011.
- [91] I. Oseledets, "Approximation of 2^d × 2^d matrices using tensor decomposition," SIAM J. Matrix Analysis Applications, vol. 31, no. 4, pp. 2130–2145, 2010.

- [92] B. Khoromskij, "O(d log N)-quantics approximation of N-d tensors in high-dimensional numerical modeling," Constructive Approximation, vol. 34, no. 2, pp. 257–280, 2011.
- [93] S. V. Dolgov, B. Khoromskij, I. Oseledets, and D. V. Savostyanov, "Computation of extreme eigenvalues in higher dimensions using block tensor train format," *Computer Physics Communications*, vol. 185, no. 4, pp. 1207–1216, 2014.
- [94] V. Kazeev and B. Khoromskij, "Low-rank explicit qtt representation of the laplace operator and its inverse," SIAM J. Matrix Analysis Applications, vol. 33, no. 3, pp. 742–758, 2012.
- [95] N. Nakatani and G. Chan, "Efficient tree tensor network states (TTNS) for quantum chemistry: Generalizations of the density matrix renormalization group algorithm," The Journal of Chemical Physics, 2013.
- [96] V. Kazeev, M. Khammash, M. Nip, and C. Schwab, "Direct solution of the Chemical Master Equation using Quantized Tensor Trains," PLOS Computational Biology, March 2014.
- [97] D. Kressner, M. Steinlechner, and A. Uschmajev, "Low-rank tensor methods with subspace correction for symmetric eigenvalue problems," (in print), 2014. [Online]. Available: http://sma.epfl. ch/~uschmaje/paper/EVAMEN.pdf