On the existence of the *NN*-decoupled dibaryon d_1^* (1956).

A.S. Khrykin^{1a}

¹Joint Institute for Nuclear Research, Dubna, 141980 Russia

Abstract. We present strong experimental evidence for the existence of a nonstrange dibaryon with a mass of about 1956 MeV stable against strong decay, which is a very likely candidate for long-sought multiquark hadrons with the baryon number **B**=2. We start by presenting the first evidence for the existence of this dibaryon called $d_1(1956)$, that was found in the energy spectrum of coincident photons emitted at $\pm 90^{\circ}$ from the reaction $pp \rightarrow pp\gamma\gamma$ at an energy of 216 MeV measured at JINR. We then show its signatures found in several experimental energy spectra of single photons and invariant mass spectra of photon pairs from photon production processes induced by nucleon-nucleon and nucleon-nucleus collisions at intermediate energies.

1 INTRODUCTION

The problem of possible existence of multiquark hadrons with the baryon number B=2 (exotic dibaryons) was raised for the first time by R.L.Jaffe, who in the framework of the *MIT* model predicted existence of a dibaryon with strangeness S=-2 stable against strong decay, called the *H* dibaryon [1]. Since then, this problem has been the subject of a great deal of theoretical and experimental efforts.

Unfortunately, static properties of exotic dibaryons (masses, widths and quantum numbers) are not calculable from the first principles of QCD since the relevant equations of the theory defy solutions by perturbation methods. At the same time, reliable calculations of these properties using the lattice QCD are still also impossible [2-4]. For this reason, most, if not all, predictions for the static properties of the exotic dibaryons have been obtained within the scope of QCD-inspired models [5-9]. Of course, the predictions obtained are highly model dependent. In this connection, the experimental discovery of any such hadron would have a big effect on our understanding of this theory and would provide valuable information for the stringent test of both QCD models and QCD itself.

Promising candidates for nonstrange exotic dibaryons would be *NN*-decoupled dibaryons with masses $M_R \leq 2m_N + m_\pi (m_N \text{ and } m_\pi \text{ are the masses of the nucleon and the pion, respectively) [10,11]. These dibaryons should have the isospin <math>I=2$ or I=1(0) and such combinations of the total momentum J and parity P that are forbidden for *NN* systems by the Pauli Exclusion Principle: $I(J^P)=1(1^+,3^+,\text{etc.})$ or $0(0^\pm,2^-,4^-,\text{etc.})$. It is clear that such *NN*-decoupled dibaryons should be stable against strong decay and could only decay into two nucleon states via electromagnetic interaction with the dominant decay mode ${}^2B \rightarrow NN\gamma$. It is natural to expect that they should be very narrow ($\Gamma_R \sim keV$ or even less).

If any *NN*-decoupled dibaryon with $M_R \leq 2m_N + m_\pi$ (²*B*) exists in nature, it may be produced in the radiative capture process $NN \rightarrow {}^2B\gamma$. This process of the ²*B* production would entail a new, dibaryon mechanism of the two-photon production in *NN* collisions $NN \rightarrow {}^2B\gamma \rightarrow NN\gamma\gamma$, which would compete with the conventional mechanisms of the reaction $NN \rightarrow NN\gamma\gamma$. In this regard, the reaction $pp \rightarrow pp\gamma\gamma$ possesses high sensitivity to the existence of such a mechanism, since its cross section due to conventional mechanisms is very small [12,13].

2. First Evidence for the *d*^{*}₁(1956) dibaryon .

The experimental evidence for the existence of the dibaryon mechanism of the two-photon production in *NN* collisions was found for the first time in the energy spectrum of coincident photons emitted at the laboratory angles $\pm 90^{\circ}$ from the reaction $pp \rightarrow \gamma\gamma X$ at 216 MeV [14]. The spectrum is shown in Fig. 1 (left). It consists of a narrow peak at an energy of about 24 MeV and a relatively broad peak in the energy range (45 - 75) MeV. The statistical significances for the narrow (S_N) and broad (S_B) peaks are 5.3 σ and 3.5 σ , respectively. The width of the narrow peak (FWHM) was found to be about 9 MeV, comparable with that of the energy resolution of the experimental setup. The analysis of this spectrum showed that its behavior conformed to the signature of the dibaryon mechanism $pp \rightarrow {}^{2}B\gamma \rightarrow pp\gamma\gamma$ of the reaction $pp \rightarrow pp\gamma\gamma$ with the ${}^{2}B$ mass ~ 1956 MeV. The obtained

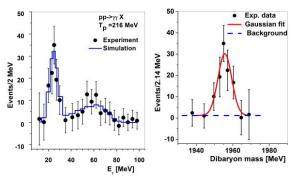


Fig.1 (Color online) Left: Experimental energy spectrum of photons emitted at $\pm 90^{0}$ from the process $pp \rightarrow \gamma\gamma X$ at 216 MeV [14] (full circles) compared to the Monte Carlo simulated energy spectrum of photons from the process $pp \rightarrow \gamma {}^{2}B \rightarrow \gamma\gamma pp$, for the dibaryon ${}^{2}B$ with a mass of 1956 MeV (solid line). Right: Experimental dibaryon mass distribution (full circles). The solid line indicates the Gaussian fit to the experimental data.

invariant mass distribution of the ²B is shown in Fig. 1(right). The extracted mass of the dibaryon called $d_i^*(1956)$ is $M_R = 1956 \pm 1$ stat ± 7 syst MeV. The energy spectrum of photons from the process $pp \rightarrow d_i^*(1956) \rightarrow pp \gamma\gamma$ calculated in the dipole approximation was found to be in good agreement with the measured one. Since the narrow and broad peaks of this spectrum refer to the signature of the $d_i^*(1956)$ its total statistical significance is $S_{tot} = (S_N^2 + S_R^2)^{1/2} = 6.35\sigma$.

2. Indications for the $d_1^*(1956)$ in inclusive photon energy spectra.

Clear evidence for the existence of the $d_i^*(1956)$ dibaryon is demonstrated by the experimental inclusive energy spectra of photons emitted at the laboratory angle 90^0 from the reactions $np \rightarrow \gamma X$ at 170 ± 35 MeV [15,16], $pd \rightarrow \gamma X$ at 195 MeV [17] and $p^{12}C \rightarrow \gamma X$ at 200 MeV [18] shown in Fig.2. A common feature of these spectra is a structure in the energy range from 45 to 75 MeV, the origin of which is not explicable in terms of the conventional photon production mechanisms of these reactions [19]. At the same time, our calculations show that the mechanisms of photon emission associated with the $d_i^*(1956)$ production in these reactions give contributions to the same energy region where the structures reside and hence are very likely to cause their appearance. The presence of this structure in the spectrum of the $pd \rightarrow \gamma X$ reaction leads to serious disagreement between the experimental [17] and theoretical data [20]. In Fig. 2 we also show the calculated spectrum that corresponds to a sum of the $d_i^*(1956)$ contribution and the theoretical spectrum [20]. It is clearly seen that agreement between the calculated and the experimental spectrum of the $pd\gamma$ reaction becomes significantly better [22].

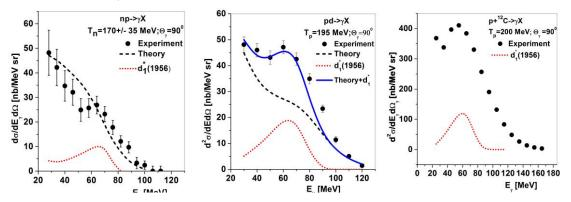


Fig.2.(Color online) The energy spectra of photons emitted at 90^{0} (full circles) from the reactions $np \rightarrow \gamma X$ at 170 ± 35 MeV [15], $pd \rightarrow \gamma X$ at 195 MeV [17] and $p^{12}C \rightarrow \gamma X$ at 200 MeV [18]. The dashed lines are the theoretical predictions [16,20] and the dotted lines show the simulated $d_{1}^{*}(1956)$ contributions [22]. The solid line is the sum of the calculation [20] and $d_{1}^{*}(1956)$ contribution [22].

3.2. Indications in two-photon invariant mass spectra of the reactions.

<u>Reaction pp \rightarrow \gamma\gamma pp</u>. The invariant mass spectra of the photon pairs emitted from this reaction at energies

1.36 and **1.2** GeV [23] were measured by the *CELSIUS-WASA Collaboration* at the CELSIUS ring using the WASA detector facility and the pellet hydrogen target. All four particles of this reaction were detected in coincidence. A surprising feature of these spectra is that they both contain pronounced resonant structures located around a mass of **280** MeV. The conservative estimates of the statistical significance *S* of these structures by the formulae $S=N_S/(N_S+N_B)^{1/2}$ amount to 4.5σ for the spectrum measured at **1.36** GeV and **3.2** σ at **1.2** GeV, where N_S and N_B are the numbers of the events attributed to a signal and a background, respectively. Thus, if these structures refer to the signature of the same mechanism of the reaction $pp \rightarrow pp\gamma\gamma$, then its total statistical significance is **5.5\sigma**. These resonance-like

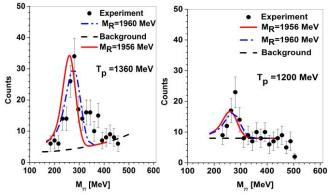


Fig.3. (Color online) Experimental twophoton invariant mass spectra of the reaction $pp \rightarrow pp\gamma\gamma$ (full circles) at **1.36** GeV (left) and 1.2 GeV (right) [23]. The dot-dashed and the solid lines show the Monte Carlo simulated two-photon invariant mass spectra of the process $pp \rightarrow \gamma d_i^* \rightarrow pp\gamma\gamma$ for the d_i^* mass of 1956 MeV and 1960 MeV, respectively. The dashed line corresponds to the expected background due to the double ppbremsstrahlung reaction.

structures were regarded by the authors of Ref. [23] as a possible manifestation of the dynamical formation of the S-wave dipion resonance σ in the *pp* collision with its subsequently decay into two photons. We proposed an alternative interpretation of their origin according to which these structures are due to the dibaryon mechanism of two-photon production in *pp* collisions $pp \rightarrow \gamma d^*_1(1956) \rightarrow pp \gamma \gamma$ [24]. It was found that the Monte Carlo simulated invariant mass spectra of photon pairs from this mechanism at **1.36** and **1.2** GeV (see Fig. 3) reasonably well reproduce the experimentally observed spectra in the vicinity of the resonance-like structures. This fact is a valid argument in favour of the $pp \rightarrow \gamma d^*_1(1956) \rightarrow pp \gamma \gamma$ mechanism existence.

<u>Reaction $p+{}^{12}C \rightarrow \gamma\gamma X$ </u>. The two-photon invariant mass spectra of this reaction were measured at the

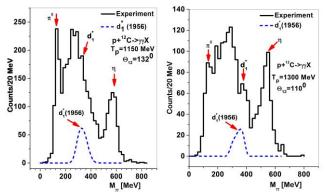


Fig. 4. (Color online) Experimental twophoton invariant mass spectra of the reaction $p+{}^{12}C \rightarrow \gamma\gamma X$ at **1150** MeV (left) [26] and **1300** MeV (right) [27]. The dashed lines correspond to the contribution of the dibaryon mechanism $pN \rightarrow \gamma d_i^*(1956) \rightarrow pN\gamma\gamma$.

proton synchrotron Saturne at Saclay, for several proton kinetic energies ranging from **800** MeV to **1500** MeV, by a two-arm neutral meson spectrometer **PINOT** [25]. In Fig. 4 we show two such spectra borrowed from Ref. [26] and Ref. [27]. In these spectra the peaks corresponding to the π^0 and η mesons production are clearly seen. At the same time, one more peak can also be seen in both spectra. Our calculations show that this peak can be attributed to the dibaryon mechanism of photon production $NN \rightarrow \gamma t_1^i(1956) \rightarrow NN\gamma\gamma$.

<u>Reaction</u> $d + {}^{12}C \rightarrow \gamma \gamma X$. The $\gamma \gamma$ -invariant mass spectrum of this reaction was measured by a two-arm photon spectrometer at the incident deuteron momentum $p_d = 2.75$ GeV per nucleon [28]. A pronounced

resonance structure at $M_{\gamma\gamma} = 360 \pm 7 \pm 9$ MeV was observed in this spectrum. This spectrum along with the Monte Carlo simulated invariant mass spectrum of photon pairs from the process $NN \rightarrow \gamma d_i^*(1956)$ $\rightarrow NN\gamma\gamma$ is shown in Fig.5. As can be seen, the calculated spectrum is in good agreement with the measured one. This fact strongly suggests that the origin of the structure is due to the $NN \rightarrow \gamma d_i^*(1956)$ $\rightarrow NN\gamma\gamma$ process.

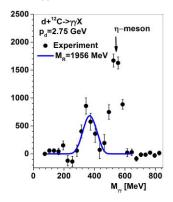


Fig. 5. (Color online) Experimental invariant mass spectrum of photon pairs from the reaction $d+{}^{12}C \rightarrow \gamma\gamma X$ at $p_d = 2.75$ GeV per nucleon (full circles) [28] compared to the Monte Carlo simulated invariant mass spectrum of photon pairs from the process $NN \rightarrow \gamma d_1^*(1956) \rightarrow NN\gamma\gamma$ (solid line) for the incident nucleon momentum $p_N = 2.75$ GeV.

References

1. R.L. Jaffe, Phys.Rev.Lett. 38, 195(1977); 38, 617(1977)(E).

- 2. T. Inoue et al.[HAL QCD collaboration], Phys. Rev. Lett. 106, 162002 (2011).
- 3. S. R. Beane et al.[NPLQCD Collaboration], Phys. Rev. Lett. 106, 162001(2011).
- 4. P. E. Shanahan, A. W. Thomas, and R. D. Young , Phys. Rev. Lett. 107, 092004 (2011).
- 5. P.J. Mülders, A.T. Aerts, and J.J. de Swart, Phys. Rev. D21, 2653(1980).
- 6. L.A.Kondratyuk, B.V.Martem'yanov, and M.G.Shcepkin, Yad. Fiz., vol.45, 1252(1987).
- 7. V.B. Kopeliovich, Yad. Fiz., vol.56, 160(1993); Yad. Fiz., vol.58, 1317(1995).
- 8. Sverker Fredriksson and Magnus Jandel, Phys.Rev.Lett. ,48,14(1981).
- 9. M.P. Locher, M.E. Sainio, and A. Svarc, Adv. Nucl. Phys. 17, 47(1986).
- 10. S.B.Gerasimov and A.S.Khrykin, Mod. Phys. Lett. A8, 2457(1993).
- 11. S.B.Gerasimov, S.N.Ershov, and A.S.Khrykin, Yad. Fiz., vol.58, 844(1995).
- 12. O.Sholton and A.Yu.Kortchin, Phys. Rev. C65, 054004(2002).
- 13. S.B.Gerasimov, nucl-th/9712064.
- 14. A.S.Khrykin et al., Phys. Rev. C 64, 034002(2001).
- 15. F. Malek, H.Nifenecker, J.A.Pinston, F.Schusser, S.Drissi, J.Julien, Phys.Lett. B266, 255(1991).
- 16. M. Jetter and H.V. von Geramb, Phys. Rev. C 49, 1832(1994).
- 17. J Clayton, et al., Phys. Rev. C45, 1810(1992).
- 18. J.A.Pinston, et al., Phys.Lett. B249, 402(1990).
- 19. F.P. Brady, et al., Phys.Lett. B349, 272(1995).
- 20. K. Nakayama, Phys. Rev. C45, 2039(1992).
- 21. L.V. Fil'kov et al. Phys. Rev. C61, 044004(2000).
- 22. A.S.Khrykin, Nucl.Phys. A721, 625c(2003).
- 23. M. Bashkanov et al., Int. Jour of Mod. Phys. A20, 554(2005); hep-ex/0406081.
- 24. A.S.Khrykin and S.B.Gerasimov, in: *Proceeding of the 11th International Conference on Meson-Nucleon Physics and the Structure of the Nucleon*, IKP, Forschungentrum Juelich, Germany,
- September 10-14, 2007, edited by H. Machner and S. Krewald, eConf C070910(2008), 250.
- 25. E.Chiavassa, et al., Z. Phys. A342, 107 (1992).
- 26. E.Chiavassa, et al., Europhys. Lett., 41 (4), 365(1998).
- 27. C.D. Oliveira et al., Brazilian Journal of Physics, vol 31, no. 4, 533(2001).
- 28. Kh.U.Abraamyan et al., Phys. Rev. C80, 034001(2009); nucl-ex/0607027v1.