Chiral Molecule in the Standard Model.

Takeshi Fukuyama¹

Research Center for Nuclear Physics (RCNP), Osaka University, Ibaraki, Osaka, 567-0047, Japan

abstract

This review is based on the talk in the conference of "Spectroscopic Studies on Molecular Chirality" held on Dec 20-21 2013. The objects of the present paper are to (1) derive the energy difference between Laevorotatory, or left-handed, (L-) and Dextrotatory, or righthanded, (D-) molecules and to (2) discuss how this tiny energy difference leads us to the observed enantiomer excess. Before discussing these topics, we review the Standard Model minimally necessary for these purposes.

 $^{^1}$ E-mail:fukuyama@se.ritsumei.ac.jp

I. STANDARD MODEL

We first review the essence of the Standard Model (SM) [1], which is necessary for deriving the estimate of the parity violating energy difference in atoms and molecules. SM and theories beyond the SM consist of two ingredients, gauge symmetry and its spontaneous breaking. The gauge principle to construct invariant Lagrangians was first comprehensively discussed by Utiyama [2]. Unfortunately, it could not leads us to realsitic weak interaction without spontaneous symmetry breaking mechanism since weak bosons remain massless. Spontaneous symmetry breaking implies that the ground state is not invariant under the symmetry transformation. The gauge symmetry of the SM is $SU(3)_c \times SU(2)_L \times U(1)_Y$, which is spontaneously broken to $SU(3)_c \times U(1)_{em}$ theory.

The idea of spontaneous symmetry breaking was pioneered by Ginzburg and Landau [3] as the phenomenological theory of the phase transition of the second kind,

$$L = L_0 - \frac{\mathbf{B}^2}{8\pi} - \frac{\hbar^2}{4m} \left| \left(\nabla - \frac{2ie}{\hbar c} \mathbf{A} \right) \phi \right|^2 - a \left| \phi \right|^2 - \frac{b}{2} \left| \phi \right|^4.$$
(1)

Here we have expressed the case corresponding to superconductivity theory of Bardeen-Cooper-Schrieffer [4]. L_0 is the Lagrangian of the normal state without magnetic field. This Lagrangian has the minimum if a < 0

$$|\phi|^2 = -\frac{a}{b} \neq 0. \tag{2}$$

This gives the skin effect in the London equation. Nambu-Jona-Lasinio further developed this idea to hadron world, considering the following fermion interaction [5]

$$L = -\overline{\psi}\gamma^{\mu}\partial_{\mu}\psi + g\left[\left(\overline{\psi}\psi\right)^{2} - \left(\overline{\psi}\gamma_{5}\psi\right)^{2}\right].$$
(3)

This Lagrangian is invariant under

$$\psi \to e^{i\alpha}\psi, \ \overline{\psi} \to \overline{\psi}e^{-i\alpha}$$
 (4)

$$\psi \to e^{i\alpha\gamma_5}\psi, \quad \overline{\psi} \to \overline{\psi}e^{i\alpha\gamma_5}.$$
 (5)

If vacuum (expectation value) breaks the chiral symmetry (5),

$$\langle \overline{\psi}\psi \rangle_0 \neq 0,$$
 (6)

then hadron has mass

$$m = -2g < \overline{\psi}\psi >_0.$$
⁽⁷⁾

Most of mass in the world is due to hadrons and, therefore, to chiral symmetry breaking.

On the other hand, there appears a Nambu-Goldstone boson when the continuous group is broken spontaneosly [5], [6]. Nicely enough, if this theorem is incorporated in gauge theory, this boson is eaten to the longitudinal part of broken gauge boson and changes it to be massive one. Thus weak boson, playing an essential role in this paper, and leptonsquarks have masses by the relativistic version of (2) in the minimal coupling of these field with so-called Higgs field [7].

Combining this symmetry breaking mechanism with the gauge symmetry $SU(3)_c \times SU(2)_L \times U(1)_Y$, the SM was constructed [1].

The interaction Lagrangian of leptons with the electro-weak fields in the SM is

$$L_{int}^{(e)} = g\left(\overline{L_e}\gamma^{\alpha}\mathbf{T}L_e\right) \cdot \mathbf{A}_{\alpha} + g'\left[-\frac{1}{2}\left(\overline{L_e}\gamma^{\alpha}L_e\right) + (-1)\left(\overline{R_e}\gamma^{\alpha}R_e\right)\right]B_{\alpha}.$$
(8)

Here the first and second terms are $SU(2)_L$ and $U(1)_Y$ gauge interactions, respectively, and $\mathbf{A}_{\alpha}(g)$ and $B_{\alpha}(g')$ are corresponding gauge fields (gauge coupling constants). The factors -1/2 and -1 indicate $U(1)_Y$ charges assigned to the SM particles. The quark sector is similarly obtained. See Table I, where left-handed up quark, for instance, is defined by

$$u_L = \psi_L^{(u)} \equiv \frac{1}{2} (1 - \gamma_5) \,\psi^{(u)}. \tag{9}$$

 u_R^c is the charge conjugation of right-handed up quark etc. h is the Higgs doublet. Color indices for quarks are omitted since they are not concerned with electro-weak interaction.

After the symmetry breaking of $SU(2)_L \times U(1)_Y$ to $U(1)_{em}$, the third (isospin) component of gauge fields \mathbf{A}_{α} and B_{α} are mixed to give rise to the electromagnetic and neutral weak fields,

$$A_{\mu} = \cos\theta B_{\mu} + \sin\theta A_{\mu}^{3} : \text{electromagnetic field},$$

$$Z_{\mu} = -\sin\theta B_{\mu} + \cos\theta A_{\mu}^{3} : \text{neutral weak boson.}$$
(10)

Here θ is the Weinberg angle and experimentally determined as $\sin^2 \theta = 0.23$. Substituting

	$SU(3)_c$	$SU(2)_L$	$U(1)_Y$	$U(1)_B$	$U(1)_L$
$Q_L = \begin{pmatrix} u \\ d \end{pmatrix}_L$	3	2	$+\frac{1}{6}$	$+\frac{1}{3}$	0
u_R^c	3^*	1	$-\frac{2}{3}$	$-\frac{1}{3}$	0
d_R^c	3*	1	$+\frac{1}{3}$	$-\frac{1}{3}$	0
$L_e = \begin{pmatrix} \nu_e \\ e \end{pmatrix}_L$	1	2	$-\frac{1}{2}$	0	+1
e_R^c	1	1	+1	0	-1
$h = \begin{pmatrix} h^0 \\ h^- \end{pmatrix}$	1	2	$-\frac{1}{2}$	0	0

TABLE I: The model is constructed by assigning the following quantum numbers. Quarks and leptons have three families having the same sets of first family explicitly shown in this Table.

(10) into (8), we obtain

$$L_{int} = \frac{g}{\sqrt{2}} \overline{L}_e \gamma^{\alpha} (T_- W_{\alpha}^- + T_+ W_{\alpha}^+) L_e + \left[g \cos \theta \overline{L}_e \gamma^{\alpha} T_3 L_e + g' \sin \theta \left(\frac{1}{2} \overline{L}_e \gamma^{\alpha} L_e + \overline{R}_e \gamma^{\alpha} R_e \right) \right] Z_{\alpha}$$
(11)

$$+ \left[-g' \cos \theta \left(\frac{1}{2} \overline{L}_e \gamma^{\alpha} L_e + \overline{R}_e \gamma^{\alpha} R_e \right) + g \sin \theta \overline{L}_e \gamma^{\alpha} T_3 L_e \right] A_{\alpha}$$
$$\equiv J_{-}^{(e)\alpha} W_{\alpha}^{-} + J_{+}^{(e)\alpha} W_{\alpha}^{+} + J_{0}^{(e)\alpha} Z_{\alpha} - e J_{EM}^{(e)\alpha} A_{\alpha}.$$
(12)

 A_{α} is the electromagnetic field, and $e = g \sin \theta = g' \cos \theta$ or equivalently $e = \frac{gg'}{\sqrt{g^2 + g'^2}}$. The second term of (11) is the neutral current which takes essential roles in this paper,

$$L_{neutral} = \left[g\cos\theta\overline{L}_e\gamma^{\alpha}T_3L_e + g'\sin\theta\left(\frac{1}{2}\overline{L}_e\gamma^{\alpha}L_e + \overline{R}_e\gamma^{\alpha}R_e\right)\right]Z_{\alpha}.$$

II. HOW DOES L- AND D-MOLECULAR ENERGY DIFFERENCE APPEAR ?

Assigning the $U(1)_Y$ charge of quarks in Table I, we can easily generalize the neutral current to lepton-quark systems,

$$H_{int} = \left(J_0^{(e)\mu}(x) + J_0^{(u)\mu}(x) + J_0^{(d)\mu}(x)\right) Z_{\mu}.$$
(13)

Here $J_0^{(e)\mu}$, $J_0^{(u)\mu}$ and $J_0^{(d)\mu}$ are the neutral currents of electron, up quark, and down quark, respectively. Their explicit forms are

$$J_0^{(i)\mu}(x) \equiv \frac{g}{4\cos\theta} \epsilon_i \overline{\psi}_i(x) \gamma^\mu (C_V^i - \gamma_5) \psi_i(x), \quad (i = e, u, d)$$
(14)

with

$$\epsilon_u = 1, \ \epsilon_d = \epsilon_e = -1,$$

$$C_V^e = 1 - 4\sin^2\theta, \ C_V^u = 1 - \frac{8}{3}\sin^2\theta,$$

$$C_V^d = 1 - \frac{4}{3}\sin^2\theta.$$
(15)

Proton and neutron are composed of p = uud and n = udd, and

$$J^{p}_{\mu} = 2J^{u}_{\mu} + J^{d}_{\mu}, \quad J^{n}_{\mu} = J^{u}_{\mu} + 2J^{d}_{\mu}.$$
 (16)

Parity violating electron-nucleon interaction is obtained by contracting neutral weak boson Z which intermediates electron and nucleon currents with mass M_Z ,

$$H_{eN}^{PV} = -\frac{G_F}{\sqrt{2}} (e^{\dagger}(x)\gamma_5 e(x)) \left(\frac{Z-N}{2} - 2\sin^2\theta Z\right)$$

$$\equiv -\frac{G_F}{\sqrt{2}} (e^{\dagger}(x)\gamma_5 e(x)) \frac{Q_W}{2}.$$
(17)

The Fermi constant G_F is defined by $G_F/\sqrt{2} = g^2/(8M_Z^2\cos^2\theta)$ and Q_W is called weak charge. In the nonrelativistic limit, electron wave function is described as

$$e(x) = \psi(x) = \begin{pmatrix} \varphi(x) \\ \frac{\sigma \cdot \mathbf{p}}{2m_e} \varphi(x) \end{pmatrix}$$
(18)

and

$$\langle a|e^{\dagger}(x)\gamma_{5}e(x)|b\rangle = \psi_{a}^{*}(x)\gamma_{5}\psi_{b}(x) = \left[\varphi_{a}^{*}\left(\frac{\sigma\cdot\mathbf{p}}{2m_{e}}\varphi_{b}\right) + \left(\frac{\sigma\cdot\mathbf{p}}{2m_{e}}\varphi_{a}\right)^{*}\varphi_{b}\right].$$
(19)

Then we obtain parity-violating potential becomes

$$V_{eN}^{PV} = \frac{G_F \alpha^2}{4\sqrt{2}} \sum_{a,i} Q_W^a \{ \sigma_i \cdot \mathbf{p}_i, \delta^3(\mathbf{r}_{ia}) \}_+ \text{ in atomic units (a.u.)},$$
(20)

where \mathbf{r}_{ia} is the distance from *i*'th electron to the center of *a*'th nucleus. Let us consider Z-scaling for V_{PV} [8][9]. In terms of the radial wave function R_{nl} . the matrix element of V_{PV}^{eN} becomes

$$\langle ns_{1/2} | V_{PV}^{eN} | n'p_{1/2} \rangle = \frac{3i}{16\pi m_e c} \left(\frac{G_F}{\sqrt{2}} \right) Q_W(Z,N) R_{n0}(0) \frac{dR_{n'1}(0)}{dr} \approx i \frac{\hbar (G_F/\sqrt{2}) Q_W Z^2}{4\pi m_e c a_B^4 (\nu_n \nu_{n'})^{3/2}}$$
(21)

with the effective principal quantum number ν_n and the Bohr radius a_B . Here use has been made of

$$R_{n0} \approx \frac{2Z^{1/2}}{a_B^{3/2}\nu_n^{3/2}}, \quad \frac{dR_{n'1}(0)}{dr} \approx \frac{2}{3} \frac{Z^{3/2}}{a_B^{5/2}\nu_n^{3/2}}.$$
(22)

Electron-electron parity-violating potential, on the other hand, is given by

$$V_{ee}^{PV} = -\frac{G_F \alpha}{2\sqrt{2}} (1 - 4\sin^2\theta) \{ \sigma \cdot \mathbf{p}, \ n_e(x) \}_+$$
(23)

for a single valence electron case, and

$$r \equiv \left|\frac{\langle ns|V_{ee}^{PV}|n'p\rangle}{\langle ns|V_{eN}^{PV}|n'p\rangle}\right| < \frac{112}{9\pi} \frac{1 - 4\sin^2\theta}{(1 - 4\sin^2\theta)Z - N}.$$
(24)

Taking $\sin^2 \theta = 0.23$, Z = 55, N = 78, we obtain $r < 4.3 \times 10^{-3}$ [9]. So hereafter we consider only e-N interaction for PV interaction. In nonrelativistic limit, the molecular wave function may always be chosen to be real, while the coordinate part of H^{PV} is pure imaginary. So the expectation value of H^{PV} is zero. In order to get non-zero value we must invoke spin-orbit interaction,

$$V^{SO} = \frac{e\hbar}{4m_e^2 c^2} (\mathbf{E} \times \mathbf{p}_a) \cdot \sigma_a = \frac{\hbar^2}{2m_e^2 c^2 r} \frac{dU}{dr} \mathbf{l}_a \cdot \mathbf{s}_a \equiv f(r)_a \mathbf{l}_a \cdot \mathbf{s}_a.$$
(25)

Here we have used $\mathbf{E} = \frac{\mathbf{r}}{r} \frac{dU}{dr}$. Thus the second-order perturbation is given by the replacement,

$$\psi_0 \to \psi_0 + \sum_n \frac{\langle n | V^{SO} | 0 \rangle}{E_0 - E_n} \psi_n$$

and

$$\Delta E^{PV} = \sum_{n} \frac{\langle 0|V^{PV}|n\rangle \langle n|V^{SO}|0\rangle}{E_0 - E_n} + c.c.$$
$$= \frac{G_F}{\sqrt{2}} \sum_{i,n,\alpha,\beta} Q_W \frac{\langle \varphi_i | \{\mathbf{p}, \ \delta^3(\mathbf{r}_a)\}_+ |\varphi_n\rangle \cdot \langle \varphi_n | f(\mathbf{r}_\beta) \mathbf{l}_\beta | \varphi_i \rangle}{\epsilon_i - \epsilon_n}$$

The order estimation of V^{SO} is as follows. The main contribution is given by distance close to the nucleus of the order of the Bohr radius, $\hbar^2/(Zm_ee^2) \equiv a_B/Z$, and

$$|U(r)| \approx Ze^2/r \to Z^2 \tag{26}$$

in a.u. and

$$f \approx \hbar^2 U / (m_e^2 c^2 r^2) \to Z^4 \alpha^2.$$
⁽²⁷⁾

The mean value of f is

$$\overline{f} = fw \approx fZ^{-2} \approx Z^2 \alpha^2.$$
(28)

Here w is the probability of finding the electron in the region $r \leq 1/Z$ and given by [10]

$$w \approx |\psi|^2 r^3 \approx Z^{-2},\tag{29}$$

where use has been made of

$$|\psi| \approx \frac{1}{r\sqrt{p}} \approx \frac{1}{r|U|^{1/4}} \approx \sqrt{Z}.$$
(30)

So if $E_0 - E \approx 1$ eV, then we obtain

$$\Delta E^{PV} \approx G_F \alpha^4 Z^5 \approx 8.5 \times 10^{-21} Z^5 \text{ a.u.} = 2.3 \times 10^{-19} Z^5 \text{ eV}, \tag{31}$$

where we have set $Q_W \approx -N \approx -Z$.

So far we have not discussed molecules explicitly. Chiral property concerning with this paper appears first when we consider molecules. The energy difference of chiral molecules is schematically described in Fig.1. It should be remarked that ΔE_{PV}^* and ΔE_{PV} must be different otherwise no difference appears in L- and D-molecules. The expectation value of spin orbit interaction of alkali atom (32) is

$$V^{SO} = f(r) \left(J(J+1) - L(L+1) - S(S+1) \right)$$
(32)

For the transition from $S_{1/2}$ to $P_{1/2}$, V^{SO} gives different energy shift at each level and, therefore, different ΔE^{PV} .

Parity-violating interaction in polyatomic molecule is obtained by summing over i=1,...,nelectrons and a=1,...,N nuclei in (20) and there

$$Q_a = Z_a (1 - 4\sin^2\theta) - N_a. \tag{33}$$

Here Z_a (N_a) is the number of protons (neutrons) of *a*'th nucleus. For more detailed calculation, we need complicated calculations of wave function in general. Parity violation indeed appears in many places in molecules other than the electron term. In the case of electric dipole moments polar molecules take very important roles since nuclear rotation energy level (smaller than electron terms by factor $m_e/M_{nucleus}$) enhances the electron electric

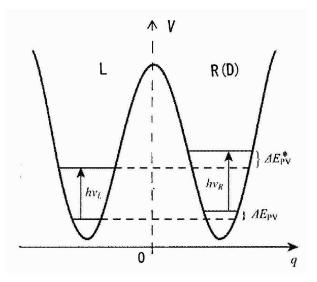


FIG. 1: The energy difference between L- and D-molecules. q is a spatial coordinate perpendicular to mirror. It should be remarked that ΔE_{PV}^* and ΔE_{PV} must be different otherwise no difference appears in L- and D-molecules.

dipole moment together with the strong internal electric field [11]. For chiral molecules, the selection rule of the spin-axis interaction corresponding to (32) may give some restriction.

Parity-violating energy difference in molecules is evaluated [12] and

$$\Delta E^{PV} \approx 4 f_{geo} \times 10^{-21} Z_{eff}^5 \text{ eV}, \qquad (34)$$

where f_{geo} is a geometry-dependent empirical factor and usually smaller than 1. However, as we mentioned, many points are left ambiguous in molecule. Detailed arguments on molecules are out of the scope of this review and will be discussed in a separate form.

III. HOW DOES TINY L-D ENERGY DIFFERENCE CAUSE THE OBSERVED ENANTIOMER EXCESS ?

We have known that the Standard Model produces the L-D energy difference but it is so tiny. So we need its globarization even if it is the origin of the enantiomer excess of our world. Here we consider linear amplification model [13] and nonlinear (an auto-catalytic) model [14] as illustrations.

A. linear amplification model

Let us consider D- and L- molecule A and A' which are polymerized to D- and L-type deoxyribonucleic acid (DNA) by many steps,

$$A_1 \to A_2 \to A_3 \to \dots$$
real (D-) DNA, (35)

$$A'_1 \to A'_2 \to A'_3 \to \dots$$
 imaginary (L-) DNA. (36)

Let us denote the ratio of reaction rate of kth reaction in the real series relative to imaginary series by p_k . Then a final ratio of final products will be

$$\frac{N_{real}}{N_{imag}} = p_1 p_2 \dots p_n. \tag{37}$$

For simplicity we assume all $p_k = p = 1 + g$, $g = \Delta E^{PV} / kT \ll 1$.

$$\frac{N_{real}}{N_{imag}} = p^n = (1+g)^n \approx e^{gn}.$$
(38)

n may be of order of the number of nucleotides in a cell $1 \times (10^8 - 10^9)$. Thus even if $g \ll 1$, the observed enantiomer excess may be realized.

B. auto-catalytic model

Next we explain the other nonlinear scenario, that is, auto-catalytic process [14]. We start with matters A,B which have no chirality, making the following reactions:

(i) A and B combine to produce L-handed molecule X_L and D-handed molecule X_D :

$$A + B \xrightarrow{K_{1L}} X_L, \quad A + B \xleftarrow{K_{-1L}} X_L, \tag{39}$$
$$A + B \xrightarrow{K_{1D}} X_D, \quad A + B \xleftarrow{K_{-1D}} X_D,$$

where $K_{\pm 1L}$ and $K_{\pm 1D}$ are the corresponding reaction rates.

(ii) X_L and X_D can autocatalitically reproduced:

$$X_{L} + A + B \xrightarrow{K_{2L}} 2X_{L}, \quad X_{L} + A + B \xleftarrow{K_{-2L}} 2X_{L}, \tag{40}$$
$$X_{D} + A + B \xrightarrow{K_{2D}} 2X_{D}, \quad X_{D} + A + B \xleftarrow{K_{-2D}} 2X_{D}.$$

(iii) X_L and X_D react to form achiral D irreversibly,

$$X_L + X_D \xrightarrow{K_3} D. \tag{41}$$

The system is assumed to be open to maintain the concentration of A,B constant and D is removed continually and back reaction of (iii) is eliminated. Thus the kinetic equations of this system become

$$\frac{dX_L}{dt} = K_{1L}(AB) - K_{-1L}(X_L) + K_{2L}(ABX_L) - K_{-2L}(X_L^2) - K_3(X_LX_D), \qquad (42)$$

$$\frac{dX_D}{dt} = K_{1D}(AB) - K_{-1D}(X_D) + K_{2D}(ABX_D) - K_{-2D}(X_D^2) - K_3(X_L X_D), \quad (43)$$

where (AB) etc. are the concentrations of the corresponding AB etc. We will discuss the intermediate states X_L^* , X_D^* with energy difference ΔE , and

$$\frac{K_L}{K_D} = e^{\Delta E/kT} \simeq 1 + (\Delta E/kT) \equiv 1 + g.$$
(44)

Before doing that, we first study simpler case where $K_{\pm iL} = K_{\pm iD}$ (i=1,2). This is the case when there is no parity-violating interaction. Let us consider the steady states, $dX_L/dt = dX_D/dt = 0$. If $(AB) > (AB)_c$, the symmetric state becomes unstable and new symmetrybreaking state becomes possible. To express this, let's introduce

$$\alpha \equiv ((X_L) - (X_D))/2, \quad \beta \equiv ((X_L) + (X_D))/2.$$
(45)

Then (42) and (43) are rewritten as

$$\frac{d\alpha}{dt} = \{-K_{-1} + K_2(AB) - 2K_{-2}\beta\}\alpha,\tag{46}$$

$$\frac{d\beta}{dt} = K_1(AB) - K_{-1}\beta + K_2(AB)\beta - K_{-2}(\beta^2 + \alpha^2) - K_3(\beta^2 - \alpha^2).$$
(47)

If $(AB) < (AB)_c$ the symmetric steady solution appears:

$$\alpha_S = 0, \tag{48}$$

$$\beta_S = \frac{2K_{-2}\beta_A + \left[(2K_{-2}\beta_A)^2 + 4(K_{-2} + K_3)K_1AB\right]^{1/2}}{2(K_{-2} + K_3)},\tag{49}$$

where β_A is given by (51).

If (AB) exceeds $(AB)_c$, the system will be driven to one of the asymmetric state.

$$\alpha_A = \pm \left(\frac{\beta_A^2 - K_1(AB)}{K_3 - K_{-2}}\right)^{1/2},\tag{50}$$

$$\beta_A = (K_2 A B - K_{-1})/2K_{-2}.$$
(51)

 α versus (AB) relation is described in Fig.2(a). Thus even if parity is not violated, symmetric phase is not stable. However, \pm asymmetric phases can be equally produced. Neither L-nor D-molecule is predominant, of course.

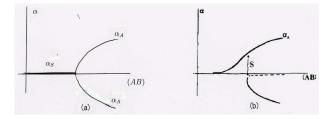


FIG. 2: The symmetric phase becomes unstable if (AB) exceeds $(AB)_c$. (a) and (b) are the cases in the absence and presence of parity-violating interaction, respectively. In the latter case L- and D-molecule bifurcate. S is proportional to $g^{1/3}$ (See (57)). Figures are cited from [14].

If we give asymmetric initial condition between L- and D-molecules concentrations and if there is strong autocatalytic reaction, then there appears non zero α_A phase even if there is no reaction rate difference between L- and D-molecules (Fig.3).

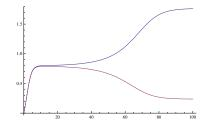


FIG. 3: The growth of asymmetric autocatalysis due to tiny difference of the initial conditions $(X_L(0)) = 0.002$ and $(X_D(0)) = 0.000$ with (A) = 0.5, (B) = 0.5 $K_{-1} = 0.1$, $K_2 = 2.0$, $K_{-2} = 0.2$, $K_3 = 0.5$. Horizontal axis is time. The upper (lower) line is (X_L) $((X_D))$. The splitting $(\alpha \neq 0)$ occurs when the auto catalytic process is strong (large K_2).

Remark that the asymmetric phase appears when K_2 is much larger than the other K's unlike the book of Prigogine-Kondepudi [15]. However, in this case we have set the initial condition by hand.

In the presence of ΔE^{PV} , we set

$$K_{1L} = (1 + g/2)K_1, \quad K_{1D} = (1 - g/2)K_1$$
(52)

and ignore the effect of the perturbation on the other kinetic constants and $K_{-1L} = K_{-1D}$

etc.

$$\frac{d\alpha}{dt} = -U\alpha^3 + V((AB) - (AB)_c)\alpha + Wg$$

$$= -U(\alpha - \alpha_0)^2(\alpha - \alpha_1).$$
(53)

Here

$$U = \frac{2K_{-2}^2(K_3 - K_{-2})}{K_3(K_2(AB)_c - K_{-1})}$$
(54)

$$V = K_2 - \frac{K_{-2}}{K_3} \left(K_2 + \frac{2K_1 K_{-2}}{K_2 (AB)_c - K_{-1}} \right)$$
(55)

$$W = \frac{1}{2}K_1(AB)_c \tag{56}$$

Then one of α_A phases bifurcates from the other one depicted in Fig.2(b). S is given by

$$S = \alpha_1 - \alpha_0 = 3 \left(\frac{Wg}{2U}\right)^{1/3}.$$
(57)

IV. DISCUSSIONS

We have discussed in this review how the energy difference between L- and D-molecules in the framework of the standard model. The difference is very tiny but some grow-up mechanisms have been briefly discussed. Unfortunately the seed of such mechanism does not necessarily depend on the energy difference due to the parity violating neutral current. Z scale dependence of the energy difference becomes less clear in molecular case than in atomic case and need further study. Though very briefly, we have discussed the origin and the growth of enantiomer. Problem how to detect the existing enantiomer excess is another important problem. We must give one comment on this problem discussed in this workshop. Hirota gave a nice method to detect enantiomer difference using three types of rotational spectra [16] and Patterson et al. realized this method experimentally in a very beautiful way [17]. In the recent development of molecule spectroscopy, detection of ΔE^{PV} directly becomes the target of on-going experiments [18].

Acknowledgements

We are grateful to Dr.Momose for inviting the author to the workshop of Spectroscopic Structures on Molecular Chirality. We also thank Drs. M.Quack, H.Kanamori. T.Shida, T.Aoki, and H.Sugiyama for useful discussions.

- S.L.Glashow, Nucl. Phys. 22, 579 (1961); S.W.Weinberg, Phys.Rev.Lett. 19, 1264 (1967);
 A.Salam, Proceedings of the Eighth Nobel Symposium, ed. N.Svartholm (New York, Wileyinterscience, 1968).
- [2] R.Utiyama, Phys.Rev.**101**, 1597 (1956).
- [3] V.L.Ginzburg and L.D.Landau, J.E.T.P. 20, 1064 (1950).
- [4] J.Bardeen, L.Cooper, and J.Schrieffer, Phys.Rev. 108, 1175 (1957).
- [5] Y.Nambu and G.Jona-Lasinio, Phys.Rev.122, 345 (1961); Phys.Rev.124, 246 (1961).
- [6] J.Goldstone, Nuovo Cimento, **19**, 154 (1961).
- [7] P.W.Higgs, Phys.Lett. 12, 132 (1964), Phys.Rev.Lett. 13, 508 (1964); F.Englert and R.Brout,
 Phys.Rev.Lett. 13, 321 (1964).
- [8] B.Ya.Zel'dovich, D.b.Saakyan, and I.I.Sobel'man, JETP Lett. 25, 94 (1977).
- [9] M.A.Bouchiat and C.Bouchiat, Le Journal de Physique, **35**, 899 (1974).
- [10] L.D.Landau and E.M.Lifshitz, Quantum Mechanics (Pergamon Press, 1977).
- [11] T.Fukuyama, Int.J.Mod.Phys. A27, 1230015 (2012).
- [12] M.Quack, J.Stohner, and M.Willeke, Ann.Rev, Phys.Chem. 59, 741 (2008).
- [13] Y.Yamagata, J.Theor.Biol. **11**, 495 (1966).
- [14] D.K.Kondepudi and G.W.Nelson, Physica **125A**, 465 (1984).
- [15] I.Prigogine and D.K.Kondepudi, Thermodynamique (Editions Oblide Jacob, Paris 1999).
- [16] E.Hirota, Proc.Jpn.Acad, **B88**, 120 2012).
- [17] D.Patterson, M.Schnell, and J.M.Doyle, Nature 497, 475 (2013).
- [18] B. Darquie et al., Chirality 22, 870-884, (2010) (Wiley-Liss, Inc.).