Interaction-induced anomalous quantum Hall state on the honeycomb lattice

Tanja Đurić, ¹ Nicholas Chancellor, ¹ and Igor F. Herbut^{2,3}

¹London Centre for Nanotechnology, University College London, 17-19 Gordon St, London, WC1H 0AH, UK

²Department of Physics, Simon Fraser University, Burnaby, British Columbia, V5A 1S6, Canada

³Max-Planck-Institut für Physik Komplexer Systeme, Nöthnitzer Str. 38, 01187 Dresden, Germany

(Dated: October 12, 2018)

We examine the existence of the interaction-generated quantum anomalous Hall phase on the honeycomb lattice. For the spinless model at half filling, the existence of a quantum anomalous Hall phase (Chern insulator phase) has been predicted using mean-field methods. However, recent exact diagonalization studies for small clusters with periodic boundary condition have not found a clear sign of an interaction-driven Chern insulator phase. We use exact diagonalization method to study properties of small clusters with open boundary condition and, contrary to previous studies, we find clear signatures of the topological phase transition for finite size clusters. We also examine applicability of the entangled-plaquette state (correlator-product state) ansatz to describe the ground states of the system. Within this approach the lattice is covered with plaquettes and the ground state wave-function is written in terms of the plaquette coefficients. Configurational weights can then be optimized using a variational Monte Carlo algorithm. Using the entangled-plaquette state ansatz we study the ground state properties of the system for larger system sizes and show that the results agree with the exact diagonalization results for small clusters. This confirms validity of the entangled-plaquette state ansatz to describe the ground states of the system and provides further confirmation of the existence of the quantum anomalous Hall phase in the thermodynamic limit, as predicted by the mean-field theory calculations.

PACS numbers: 02.70.Ss, 71.10.Fd, 71.27.+a, 73.43.-f

I. INTRODUCTION

In recent years, the interest in topological phases of matter and topological phase transitions¹⁻³ was renewed by the discovery of topological insulators and superconductors. 4-9 For noninteracting insulators possible topological states have been classified^{10,11} and the transitions between different topological states have been found to be characterized by closing of the singleparticle gap. 1,4,5 Much of the recent research has focused on understanding the role of interactions in topological insulators. 12 Of particular interest are interactiongenerated topological insulators, or topological Mott insulators. 13-16 Such states appear due to the presence of electronic interactions that give rise to nonlocal complex bond order parameters and spontaneous breaking of time reversal symmetry. 13-15,17 The possibility of realizing novel interaction-generated topologically nontrivial phases, without requirement of strong intrinsic spin-orbit coupling, could significantly extend the class of topologically nontrivial materials and is thus of great importance.

Interacting spinless fermions on a honeycomb lattice is perhaps the best studied example in which an interaction-generated topologically nontrivial state, a quantum anomalous Hall (QAH) state, is predicted to appear by several mean-field theory calculations. ^{13–15} However, recent exact diagonalization (ED) studies of small clusters with periodic boundary condition ^{18,19} find no clear sign of a such topologically nontrivial state. In this manuscript we present ED results for small clusters with open boundary condition. Contrary to previous ED studies, ^{18,19} we find clear signatures of the interaction-

driven topological transition in the fidelity metric^{20–29} and show that the transition is characterized by closing of the excitation gap. We also demonstrate the existence of the edge states in the QAH phase by calculating the density profile of a hole created out of the ground state at half-filling.^{30,31}

To study properties of the system for larger system sizes we use entangled plaquette state (EPS) ansatz, also called correlator product state (CPS) ansatz, 32-40 for the ground state wave function of the system and variational Monte Carlo (VMC). 40-44 In the EPS approach the lattice is covered with plaquettes and the ground state wave-function is written in terms of the plaquette coefficients. Configurational weights are then optimized using a VMC algorithm. Very accurate results have been obtained for several frustrated and unfrustrated models within the EPS approach. The approach overcomes some of the limitations of two main numerical techniques, density matrix renormalization group (DMRG)⁴⁵ and quantum Monte Carlo (QMC),46 that have been successfully applied to study various quantum many-body systems. While DMRG gives very accurate results only in one dimension⁴⁷ and QMC suffers from the sign problem for Fermi systems, the EPS and VMC approach can be applied to systems of any spatial dimensionality and is sign problem free.

The values of the plaquette coefficients that minimize the energy can be found using the stochastic minimization method. 40,42,43 Due to the presence of the statistical error in the stochastic algorithm it is difficult to obtain good estimates of the ground state energies for small system sizes. Having a larger number of parameters allows the optimization method more freedom in finding the minimum energy state and the statistical error can be controlled by increasing the sample size. Therefore, instead of comparing the EPS ansatz results with ED results for small clusters, we show that the EPS results for larger system sizes predict the same phases of the system as ED results predict for small clusters. In particular, we calculate within the EPS approach the density profiles and the density-functional fidelity⁴⁸ for a range of parameter values. This then provides a confirmation of the validity of the EPS ansatz to describe the ground states of the system and a further confirmation of the existence of the QAH state in the thermodynamic limit, as predicted by the mean-field theory calculations.

The manuscript is organized as follows. In Sec. II we introduce the extended Hubbard model for spinless fermions on a honeycomb lattice. In Sec. III we review the mean-field phase diagram for the half-filled case. In Sec. IV we present results for small clusters with open boundary condition. The results for larger system sizes obtained within the EPS and VMC approach are presented in Sec. V. In the final section Sec. VI we draw our conclusions and discuss possible directions for future research.

II. MODEL

We consider the system of interacting spinless fermions on a honeycomb lattice. The system can be described by an extended Hubbard model

$$H = -t \sum_{\langle ij \rangle} \left(c_i^{\dagger} c_j + c_j^{\dagger} c_i \right) + V_1 \sum_{\langle ij \rangle} n_i n_j + V_2 \sum_{\langle \langle ij \rangle \rangle} n_i n_j, \tag{1}$$

where c_i (c_i^{\dagger}) are the fermion creation (annihilation) operators at site i, $n_i = c_i^{\dagger} c_i$ is the number operator at site i, V_1 is a repulsive nearest neighbor (NN) interaction and V_2 is a repulsive next to nearest neighbor (NNN) interaction. Here $\langle ij \rangle$ and $\langle \langle ij \rangle \rangle$ denote NN and NNN sites i and j, respectively.

The honeycomb lattice is a bipartite lattice, consisting of two triangular sublattices further referred to as sublattices A and B. In the noninteracting limit $(V_1 = V_2 = 0)$ the system is in the semimetal (SM) phase with two inequivalent Fermi points. The NN interaction V_1 is the interaction between NN fermions on two different sublattices and favors charge density wave phase (CDW) with an order parameter $\rho = (\langle c_{iA}^{\dagger} c_{iA} \rangle - \langle c_{iB}^{\dagger} c_{iB} \rangle)/2$. However, the NNN interaction V_2 between NN fermions on the same sublattice introduces frustration that can cause suppression of the CDW order and appearance of the topologically nontrivial states in the phase diagram of the system.

For the system at half filling predicted topologically nontrivial state is the QAH state $^{13-15}$ characterized by spontaneously broken time reversal symmetry and a non-local bond order parameter $\chi_{ij} = \langle c_i^{\dagger} c_j \rangle$. Properties of the SM-QAH critical point have been investigated in

several previous studies 49,50 and the SM-QAH quantum phase transition was also found at weak interaction and in the presence of strain. 51,52

The mean-field theory calculations also predict charge modulated phase¹⁵ (charge density wave with reduced rotational symmetry) for larger values of the NNN interaction $V_2 \gtrsim 2.5t$, and Kekulé phase characterized by an alternating bond strength.^{14,15} We review the mean-field phase diagram in the following section.

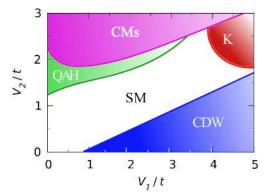
III. MEAN-FIELD PHASE DIAGRAM

The mean-field phase diagram for the half-filled case, obtained by Grushin $et~al.^{15}$ is shown in Fig.1. For the NN interaction $V_1=0$ and $V_2\leq V_{2c}^{(1)}$ the system is in the SM phase, and with increasing V_2 beyond the critical value $V_{2c}^{(1)}$ there is a continuous transition from the semimetal to the QAH phase and further a first-order transition to the charge modulated phase (CMs) at $V_2=V_{2c}^{(2)}$. The QAH phase is found for $1.5\lesssim V_2/t\lesssim 2.5$. In the SM phase that is connected to the noninteracting $(V_1=V_2=0)$ limit of the Hamiltonian (1) there are two inequivalent Fermi points (Dirac points) where two energy bands intersect linearly. In the vicinity of these Dirac points the electrons behave as relativistic two-dimensional massless Dirac fermions.

The QAH phase is an example of a topological phase that appears as a consequence of spontaneously broken time reversal symmetry. The QAH state has chiral edge states and a nonzero Chern number $C=\pm 1$. The state is characterized by a complex bond order parameter $\chi_{ij}=\chi_{ji}^*=\langle c_i^{\dagger}c_j\rangle$ that corresponds to the complex hopping term of the Haldane model¹ and breaks time reversal symmetry.

The charge modulated phase (CMs) is characterized

FIG. 1: Mean-field phase diagram for the half-filling case obtained in Ref.15. The various phases are discussed in the text. SM stands for semimetal, QAH for the quantum anomalous Hall phase, CMs for the charge modulated phase, CDW for the charge density wave phase, and K for the Kekulé phase.



by a charge modulation within the same sublattice. The phase is a charge density wave with reduced rotational symmetry and it appears in the $V_2 \gtrsim V_1$ regime where it becomes energetically favorable to reduce the NNN energetic contribution $\propto V_2$ by paying the corresponding NN energy cost $\propto V_1$. The CMs phase is a rather unconventional phase. The phase is a Mott insulator since it emerges from a large NNN interaction strength V_2/t . However, its band gap is determined by the hopping integral t, that is a property of band insulators.

For $V_1 > 0$ a CDW phase and a Kekulé ordered phase were also found. The CDW phase with broken inversion symmetry appears for $V_1 > V_2$. The CDW order with charge imbalance between the two different sublattices reduces the amount of NN interaction energy, and with increasing V_2 a Kekulé ordered phase appears at $V_2 \sim V_1$. The Kekulé phase is characterized by an alternating bond strength, Z_3 order parameter and broken translational symmetry of the original honeycomb lattice that opens a gap in the energy spectrum.

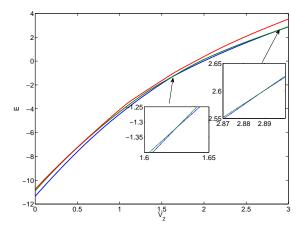
IV. EXACT DIAGONALIZATION RESULTS FOR SMALL CLUSTERS WITH OPEN BOUNDARY CONDITION

Using exact diagonalization (ED) method, we first examine signatures of topological phase transitions for small clusters with open boundary condition. The key signature of the topological phase transition is the existence of a topologically protected level crossing that is robust and defines a topological phase transition even in a finite size system.²⁰ For the interaction-driven topological transition the level crossing corresponds to the closing of the excitation gap. Accordingly, a topological transition in an interacting system is marked by the closing of the excitation gap. Choice of the boundary condition that can be used to detect topological order in finite size systems depends on spatial symmetries of the system.

The level crossing can also be observed in the fidelity metric.^{20–29} If we denote by $|\psi_0(\beta)\rangle$ and $|\psi_0(\beta + \delta\beta)\rangle$ two ground states corresponding to slightly different values of the relevant parameter β , the fidelity between the two ground states is equivalent to the modulus of the

FIG. 2: Illustration of the cluster of 18 sites studied in section IV. A an B labels correspond to two triangular sublattices of the honeycomb lattice.

FIG. 3: The ground state and the first two excited states energies as functions of the NNN interaction strength $\bar{V}_2 = V_2/t$. The insets show a closeup view of the level crossing at $\bar{V}_2 = \bar{V}_{2c}^{(1)}$ and $\bar{V}_2 = \bar{V}_{2c}^{(2)}$. The level crossing at $\bar{V}_2 = \bar{V}_{2c}^{(1)}$ marks the second order transition from SM to QAH state, where the value of the topological index (Chern number) changes from zero to one. The level crossing at $\bar{V}_2 = \bar{V}_{2c}^{(2)}$ corresponds to the first order phase transition from the QAH to CMs phase accompanied with the change of the value of the Chern number from one to zero.



overlap between the two states:

$$F(\beta, \beta + \delta\beta) = |\langle \psi_0(\beta + \delta\beta) | \psi_0(\beta) \rangle|. \tag{2}$$

The equation (2) can be rewritten as

$$F = 1 - \frac{(\delta \beta)^2}{2} \chi_F + ..., \tag{3}$$

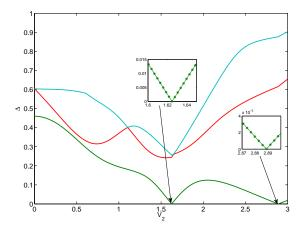
where χ_F is the fidelity susceptibility,

$$\chi_F(\beta) = \lim_{\delta\beta \to 0} \frac{-2\ln F}{\delta\beta^2} = -\frac{\partial^2 F}{\partial(\delta\beta)^2}.$$
 (4)

The overlap measures similarity between two states, it gives unity if two states are the same and zero if the states are orthogonal. At the point of level-crossing between two orthogonal states the fidelity shows a very sharp drop that corresponds to a singular peak in the fidelity susceptibility. The topological transition can then be characterized by a singular peak in the fidelity susceptibility.

Since we are primarily interested in examining stability of the QAH phase that is, according to the mean-field theory calculations, stabilized by the NNN interaction V_2 , we focus on the case $V_1=0$ for which the QAH phase is most extended in $(V_1,\,V_2)$ parameter space. In the ED calculations the finite size effects can exceed the energy scale of the many-body energy gap of an incompressible ground state, so that the incompressibility can not be recognized. For the topologically nontrivial insulating states choice of open boundary conditions, instead of periodic boundary conditions, changes the energy spectrum

FIG. 4: The excitation gaps for the first three excited states as functions of the NNN interaction strength $\bar{V}_2 = V_2/t$. Closing of the excitation gap at $\bar{V}_2 = \bar{V}_{2c}^{(1)}$ marks the transition from SM to QAH state, and at $\bar{V}_2 = \bar{V}_{2c}^{(2)}$ the transition from QAH to CMs state.



of the system by introducing the edge states within the bulk energy gap. In some cases this allows identification of the topological insulating states from the ED calculations, even when such states can not be identified from the ED calculations with periodic boundary conditions. We therefore study properties of the system for several small system sizes and with open boundary condition.

We present the results for the cluster of 18 sites (two 3×3 triangular sublattices) illustrated in Fig.2, for which signatures of the topological phase transitions predicted by the mean-field theory calculations can be clearly seen. For smaller systems sizes and different aspect ratios (clusters with two 2×2 , 2×3 , 2×4 and 3×4 triangular sublattices) we do not observe the level crossings. That is consistent with the previous findings^{20,25} that the topological transitions can be detected by the ED calculations only if one studies clusters with a reciprocal space that contains Dirac points.

The energies of the ground state and first two excited states as functions of the NNN interaction strength $\bar{V}_2 = V_2/t$ are shown in Fig.3. The level crossing at $\bar{V}_2 = \bar{V}_{2c}^{(1)}$ marks the second order transition from SM to QAH state, where the value of the topological index (Chern number) changes from zero to one. The level crossing at $\bar{V}_2 = \bar{V}_{2c}^{(2)}$ corresponds to the first order phase transition from the QAH to CMs phase accompanied with the change of the value of the Chern number from one to zero. The level crossings can also be clearly seen in Fig.4 that shows the excitation gaps $\Delta^{(n)} = E_n - E_0$ for the first three excited states (n=1,2 and 3). In addition, the topological transitions are characterized by singular points in the fidelity susceptibility shown in Fig.5. The fidelity and fidelity susceptibility are defined by equations (2)-(4), where here the relevant parameter $\beta = \bar{V}_2$.

We further examine the existence of the edge states in

the $\bar{V}_{2c}^{(1)} < \bar{V}_2 < \bar{V}_{2c}^{(2)}$ regime by considering the density profile of a hole created out of the ground state. The energy of single particle (hole) excitation is defined as $\Delta E_p = E_0^{N+1} - E_0^N \; (\Delta E_h = E_0^N - E_0^{N-1})$, where E_0^N is the ground state energy of the system with N fermions. The density profile of a hole created out of the ground state is

$$\Delta n_i = \langle \psi_0^N | n_i | \psi_0^N \rangle - \langle \psi_0^{N-1} | n_i | \psi_0^{N-1} \rangle, \tag{5}$$

where $|\psi_0^N\rangle$ is the ground state wave-function with N fermions. In the presence of the in-gap edge states the density profile should be localized on the edges. The density profile for several values of the NNN interaction strength V_2/t is shown in Fig.6. The results confirm that for the value of $V_2/t=2$, when the system is in the QAH regime, the density profile is indeed localized on the edges, while for the values of $V_2/t=0$, 1.5 and 3, corresponding to SM and CMs regimes, the density profile is delocalized. Note that for $V_2/t=2$ the density profile $\Delta n_j < 0$ at the sites of the central plaquette and > 0 at the sites of the plaquettes at the edges of the cluster.

We also note that for a finite cluster in the QAH regime the ground state obtained from ED will be a superposition of two spontaneously generated QAH states with opposite chirality (Chern number $C=\pm 1$). More precisely, the QAH state that we find is a linear combination of the two Haldane states with C=+1 and C=-1 which is odd under time-reversal. This can be seen by considering the time-reversal symmetry of the system.

For the spinless fermions the (antiunitary) timereversal (TR) symmetry operator $T = \sigma_1 K$, where σ_1 denotes Pauli matrix and K complex conjugation. The TR symmetry operator T is an exact symmetry operator of the Hamiltonian (1), and therefore it commutes with the Hamiltonian. In the basis of the two states that are related by the TR symmetry, $|\psi_+\rangle$ and $|\psi_-\rangle = T|\psi_+\rangle$,

FIG. 5: The fidelity susceptibility $\chi_F(\bar{V}_2, \delta \bar{V}_2)$ with $\delta \bar{V}_2 = 0.003$ as a function of the interaction strength $\bar{V}_2 = V_2/t$ for the 18 sites cluster shown in Fig. 2.

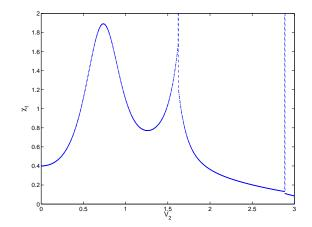
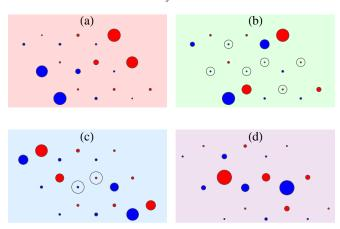


FIG. 6: The density profile of a hole created out of the ground state (Δn_j) at half-filling for the 18 sites cluster shown in Fig.2 and for the interaction strength a) $\bar{V}_2=0$, b) $\bar{V}_2=1.5$, c) $\bar{V}_2=2$ and d) $\bar{V}_2=3$. Here the radius of each filled circle is proportional to the magnitude of $|\Delta n_j|$ and empty circles denote lattice sites where $\Delta n_j<0$.



the Hamiltonian then has to be proportional to the unit matrix and to σ_1 . However, although the system has TR symmetry the antiunitary TR symmetry operator squares to one $(T^2 = +1)$, and as such does not imply Kramers' degeneracy. Accordingly, there is no two-fold degeneracy of the QAH phase in the finite size system we are studying.

The symmetry associated with the two states that cross is the TR symmetry. The QAH state has a different quantum number for the TR symmetry operator than SM and CMs phases. The QAH ground state that we find is the linear combination of the two TR symmetry breaking states which is odd under TR, whereas the SM and CMs phases are even under TR. Since the Hamiltonian can not have matrix elements between states that are odd and even under TR the level crossings are allowed.

In summary, our ED results show clear signs of an interaction-driven Chern insulator (QAH) phase, contrary to recent ED studies for small clusters with periodic boundary condition. ^{18,19} This confirms importance of the boundary condition and the symmetry of the cluster to detect topological order in finite size systems. In the following section we study the ground state properties of the system for larger system sizes to further confirm the existence of the QAH phase in the thermodynamic limit.

V. THE EPS ANSATZ AND VARIATIONAL MONTE CARLO ALGORITHM

Studying larger system sizes with ED method is not possible due to the rapid increase in the size of the Hilbert space with the increase of the size of the system. However, recently there has been much success

in using tensor network methods to numerically simulate variety of strongly correlated models. In this section we examine applicability of the entangled-plaquette state (EPS) ansatz^{32–40} to describe the ground states of the system. Within this approach the lattice is covered with plaquettes and the ground state wave-function is written in terms of the plaquette coefficients. Configurational weights can then be optimized using a variational Monte Carlo (VMC) algorithm. This then allows to study the ground state properties of the system for larger system sizes and further confirmation of the existence of the QAH phase in the thermodynamic limit.

For a lattice with l sites an arbitrary quantum many-body wave function can be written as

$$|\psi\rangle = \sum_{n_1, n_2, \dots, n_l} W_{n_1, n_2, \dots, n_l} |n_1, n_2, \dots, n_l\rangle$$

$$= \sum_{\mathbf{n}} W_{\mathbf{n}} |\mathbf{n}\rangle,$$
(6)

where \mathbf{n} denotes the vector of occupancies $(n_i \in \{0, 1\})$ in a fermion system) and $W_{\mathbf{n}}$ is the amplitude or weight of a given configuration \mathbf{n} . In the EPS description, also called correlator product state (CPS) description, the weight $W(\mathbf{n})$ is expressed as a product of the plaquette coefficients over the lattice. A correlator is an operator that is diagonal in the lattice basis and can be chosen to act on an arbitrary number of sites. Such a general correlator for a plaquette p with l_p sites can be written as

$$\hat{c}_p = \sum_{\mathbf{n}_p} c_p^{\mathbf{n}_p} \hat{P}_{\mathbf{n}_p},\tag{7}$$

where $\mathbf{n}_p = \{n_{p1}, n_{p2}, ..., n_{pl_p}\}$ is the occupancy vector of the sites of the plaquette p and $\hat{P}_{\mathbf{n}_p}$ is the projection operator

$$\hat{P}_{\mathbf{n}_p} = |\mathbf{n}_p\rangle\langle\mathbf{n}_p|. \tag{8}$$

The EPS (CPS) is then obtained by applying a product of correlators to a reference wavefunction $|\Phi\rangle$

$$|\psi\rangle_{EPS} = \hat{C}|\Phi\rangle = \prod_{p} \hat{c}_{p}|\Phi\rangle.$$
 (9)

FIG. 7: Illustration of the 8 sites plaquette correlators used in the calculation of the ground state properties of the system for larger system sizes. Here the underlying triangular lattice has two-site basis, where the basis sites are labeled by A and B.

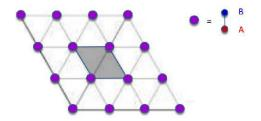
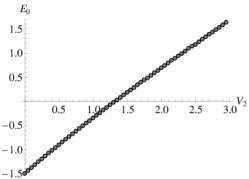


FIG. 8: The ground state energy at half filling as a function of the NNN interaction strength V_2/t ($V_1=0$) for the 128 sites cluster of the same shape as the cluster in Fig.7 and with open boundary condition, obtained using the EPS ansatz with 8 sites plaquettes (Fig.7) and stochastic minimization method. Statistical errors are smaller than the symbol size.



For a fermionic system the Jastrow-Slater CPS fermion wave function is obtained by applying a set of correlators (Jastrow factors) to a Slater determinant reference of orbitals 34

$$|\Phi\rangle = \det|\phi_1\phi_2....\phi_k| \tag{10}$$

and the wave function amplitudes $W_{\mathbf{n}}$ in the equation (6) are in this case given by

$$W_{n_1,n_2,...,n_l} = \prod_{n} c_p^{\mathbf{n}_p} \times \det |\phi_1(r_1)\phi_2(r_2)...\phi_l(r_k)|, (11)$$

where $r_1, r_2, ..., r_k$ label the positions of k occupied sites in the occupancy vector $|n_1, n_2, ..., n_l\rangle$.

Here the Slater determinant (10) orbitals can be obtained by solving the noninteracting limit of the Hamiltonian (1) with $V_1 = V_2 = 0$. By applying a product of correlators to a Slater determinant reference wave function the correlations between sites are introduced into the wave function EPS ansatz and are explicitly encoded in correlator building blocks. The wave function of the original system, expressed as the product of the wave functions for sub-blocks (plaquettes) gives reasonable estimates of the ground state energy and short-range correlations.

The estimates improve with the increase of the plaquette size and also, in general, the greater overlap between the plaquettes gives more accurate description of the ground state. By increasing the number of sites covered by correlators (larger plaquette size) the EPS becomes an exact family of states. However, in many cases even correlators with a small number of parameters can describe the qualitative behavior of large systems. Here we choose 8 sites plaquettes illustrated in Fig.7 and consider as an example a cluster of 128 sites (two 8×8 triangular sublattices) of the same shape as the cluster in Fig.7 and with open boundary condition.

Expectation values of the energy and other operators can be obtained by using Monte Carlo importance

sampling. $^{40-43}$ In variational Monte Carlo (VMC) the energy E is written as

$$E = \langle \psi | H | \psi \rangle = \frac{\sum_{\mathbf{n}, \mathbf{n}'} W^*(\mathbf{n}') \langle \mathbf{n}' | H | \mathbf{n} \rangle W(\mathbf{n})}{\sum_{\mathbf{n}} |W(\mathbf{n})|^2}, \quad (12)$$

where we assume that the wavefunction $|\psi\rangle$ is not normalized. The energy can then be further rewritten as

$$E = \sum_{\mathbf{n}} P(\mathbf{n}) E(\mathbf{n}), \tag{13}$$

where $E(\mathbf{n})$ is the local energy

$$E(\mathbf{n}) = \sum_{\mathbf{n}'} \frac{W^*(\mathbf{n}')}{W^*(\mathbf{n})} \langle \mathbf{n}' | H | \mathbf{n} \rangle$$
 (14)

and the probability $P(\mathbf{n})$ is given by

$$P(\mathbf{n}) = \frac{|W(\mathbf{n})|^2}{\sum_{\mathbf{n}} |W(\mathbf{n})|^2}.$$
 (15)

The expectation value of any operator \hat{O} can be written in the same form by replacing the Hamiltonian H with the operator \hat{O} in the previous expressions. According to the variational principle minimization of the expression (13) with respect to the weights gives an upper bound of the ground state energy. The probability of a given configuration $P(\mathbf{n})$ is never explicitly calculated from the equation (15). Instead, the Metropolis algorithm⁴⁴ is

FIG. 9: Density-functional fidelity susceptibility $\chi_{F_n}(\bar{V}_2, \delta \bar{V}_2)$ with $\delta \bar{V}_2 = 0.05$ as a function of the interaction strength $\bar{V}_2 = V_2/t$ ($V_1 = 0$) for the 128 sites cluster of the same shape as the cluster in Fig.7 and with open boundary condition. Statistical errors are smaller than the symbol size. SM to QAH phase transition (a) and QAH to CMs phase transition (b) are characterized by a singular peak (discontinuity) in $\chi_{F_n}(\bar{V}_2, \delta \bar{V}_2)$.

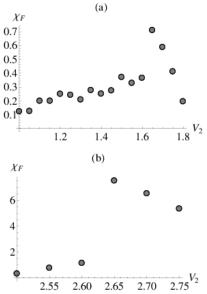
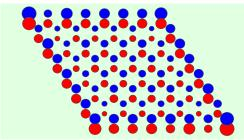


FIG. 10: The ground state density distribution for 128 sites cluster with open boundary condition at $V_2/t = 1.8$ ($V_1 = 0$), when the system is in the QAH phase. Here the radius of each circle is proportional to the magnitude of the density.



used to sample the probability distribution and to efficiently compute the overall energy as an average of the sampled local energies.

The plaquette coefficients that minimize the energy can be found by using the stochastic minimization method $^{40-43}$ which requires only the first derivatives of the energy with respect to the plaquette coefficients given by

$$\frac{\partial E}{\partial c_p^{\mathbf{n}_p}} = 2 \sum_{\mathbf{n}} \{ P(\mathbf{n}) \Delta_p^{\mathbf{n}_p} [E(\mathbf{n}) - \sum_{\mathbf{n}'} P(\mathbf{n}') E(\mathbf{n}')] \}, \quad (16)$$

where the wavefunction $|\psi\rangle$ in the equation (12) is approximated by the EPS wavefunction (9) and

$$\Delta_p^{\mathbf{n}_p} = \frac{1}{W(\mathbf{n})} \frac{\partial W(\mathbf{n})}{\partial c_p^{\mathbf{n}_p}} = \frac{b_p}{c_p^{\mathbf{n}_p}}$$
(17)

with $W(\mathbf{n})$ given by the equation (11). Here b_p denotes the number of times the plaquette coefficient $c_p^{\mathbf{n}_p}$ appears in the product (11) for the amplitude $W(\mathbf{n})$ for the configuration \mathbf{n} . If each correlator is used only once $b_p = 1$.

To calculate the ground state energy and the ground state expectation value of any operator \hat{O} , we follow the variational algorithm used in several previous studies of various strongly correlated models.^{40,42,43}

For a given set of plaquette coefficients the energy (13) and its first derivative (16) can be efficiently computed using the Metropolis algorithm. In our calculation the total number of fermions N is fixed. We start from a randomly chosen initial configuration $|\mathbf{n}\rangle = |n_1, n_2, ..., n_l\rangle$ with $\sum_{i=1}^{l} n_i = N$, and then generate via the Metropolis algorithm a large set of new configurations by exchanging the occupancy numbers n_i and n_j at two neighboring sites i and j. Starting from the configuration $|\mathbf{n}\rangle$, the acceptance probability for a new configuration $|\mathbf{n}'\rangle$ is given by

$$P_A = \min \left[\frac{|W(\mathbf{n}')|^2}{|W(\mathbf{n})|^2}, 1 \right]. \tag{18}$$

The overall energy can then be efficiently computed as an average of the local energies sampled by a Markov chain in the Metropolis algorithm. The first derivative can be

calculated equivalently from the same sample.

It is also important to note that there is no need to compute the wave function normalization at any point in the calculation. The most time-consuming step in the calculation is the evaluation of the fraction $W(\mathbf{n}')/W(\mathbf{n})$. However, the configuration weights $W(\mathbf{n})$ are given by a simple product of numbers, and to calculate the fraction $W(\mathbf{n}')/W(\mathbf{n})$ it is necessary to calculate only products of the plaquette coefficients that represent sites $\{i\}$ where the occupancy numbers $n_{\{i\}}$ have changed to $n'_{\{i\}} \neq n_{\{i\}}$. Also, if the Hamiltonian is local, there are only a few nonzero matrix elements $\langle \mathbf{n}|H|\mathbf{n}'\rangle$ in the expression (14) for the local energy, and only a few fraction terms $W(\mathbf{n}')/W(\mathbf{n})$ need to be calculated for each contribution to the energy.

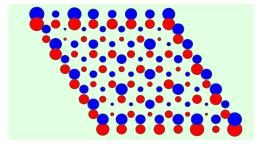
The values of the plaquette coefficients that minimize the energy can be found using the stochastic minimization method. The steps of the variational algorithm to calculate the ground state energy are: (1) start from the randomly chosen complex values for the plaquette coefficients, (2) evaluate the energy and its gradient vector, (3) update all the plaquette coefficients $c_p^{\mathbf{n}_p}$ according to

$$c_p^{\mathbf{n}_p} \to c_p^{\mathbf{n}_p} - r\delta(k) \cdot \operatorname{sign}\left(\frac{\partial E}{\partial c_p^{\mathbf{n}_p}}\right)^*,$$
 (19)

and (4) iterate from (2) until convergence of the energy is reached. Here r is a random number between 0 and 1, and $\delta(k)$ is the step size for a given iteration k.

The energy and its derivative are estimated from $3 \times F(k) \times l$ sampled values in each iteration k, where l is the number of lattice sites and F(k) is called the number of sweeps per sample. In a given sweep each lattice site is visited sequentially and a move $\mathbf{n} \to \mathbf{n}'$ to a new configuration is proposed by exchanging the occupancy numbers n_i and n_j of two neighboring sites i and j (3 NN for each lattice site). Also, to achieve convergence and reach the optimal energy value it is important to carefully tune the gradient step $\delta(k)$. For each iteration k, the number of sweeps F is increased linearly, $F = F_0 k$, and the procedure of evaluating the energy and updating the coefficients is repeated $G = G_0 k$ times. The step size

FIG. 11: The ground state density distribution for 128 sites cluster with open boundary condition at $V_2/t = 2.8$ ($V_1 = 0$), when the system is in the CMs phase. Here the radius of each circle is proportional to the magnitude of the density.



is gradually reduced per iteration. Here we use a geometric form $\delta = \delta_0 Q^k$ with Q = 0.9.

The number of sweeps per iteration is increased because the derivatives become smaller as the energy minimum is approached and require more sampling in order not to be dominated by noise. Increasing G effectively corresponds to a slower cooling rate. Here we take $F_0 = 10$, $G_0 = 10$ and Q = 0.9. The initial minimization routine is performed with $\delta_0 = 0.05$ for 50 iterations. The resulting plaquette coefficients are then used as a starting point for a new run of 50 iterations with $\delta_0 = 0.005$. After the minimization is complete the expectation values are calculated by repeating the procedure for a single iteration with zero step size and large F and G to obtain more accurate estimates of the expectation values. The results for the ground state energy as a function of the NNN interaction strength V_2/t ($V_1=0$) for the 128 sites cluster with open boundary condition are shown in Fig.

To confirm the topological phase transitions found for the smaller system sizes we further calculate the densityfunctional fidelity and its susceptibility⁴⁸ for the 128 sites cluster. The density-functional fidelity measures the similarity between density distributions of two ground states in parameter space. As explained in Sec. IV the topological transition can be characterized by a singular peak in the fidelity susceptibility (4). However, according to the Hohenberg-Kohn theorems⁵³ the ground state properties of a quantum many-body system are uniquely determined by the density distribution $n_{\mathbf{r}}$ that minimizes the groundstate energy functional $E_0[n_r]$. Therefore the most relevant information about the ground state of the system is captured by the density distribution and any change in the structure of the wavefunction corresponds to a change of the density distribution. Accordingly the topological phase transition can be found by calculating the similarity between density distributions and is characterized by a singular peak in the density-functional fidelity susceptibility. Moreover, the density-functional fidelity can be easily measured in experiments and provides a strategy to study quantum critical phenomena both theoretically and experimentally.

The density distribution can be obtained as

$$n_{\mathbf{r}} = \langle \Psi_0(\beta) | \hat{n}_{\mathbf{r}} | \Psi_0(\beta) \rangle, \tag{20}$$

where $\mathbf{r} = (x, y)$ denotes sites of the honeycomb lattice, $\hat{n}_{\mathbf{r}} = c_{\mathbf{r}}^{\dagger} c_{\mathbf{r}}$ is the number operator at site \mathbf{r} , and β is the relevant parameter in the Hamiltonian (here $\beta = V_2/t$). The density-functional fidelity for two ground states at β and β' is given by⁴⁸

$$F_n(\beta, \beta') = \operatorname{tr}\sqrt{n(\beta)n(\beta')},$$
 (21)

where

$$n = \sum_{\mathbf{r}} n_{\mathbf{r}} |\mathbf{r}\rangle \langle \mathbf{r}|. \tag{22}$$

The equation (21) can be rewritten as

$$F_n(\beta, \beta + \delta\beta) = 1 - \frac{(\delta\beta)^2}{2} \chi_{F_n} + \dots$$
 (23)

where $\delta \beta = \beta - \beta'$ and the density-functional fidelity susceptibility χ_{F_n} has the form

$$\chi_{F_n} = \sum_{\mathbf{r}} \frac{1}{4n_{\mathbf{r}}} \left(\frac{\partial n_{\mathbf{r}}}{\partial \beta} \right)^2 \tag{24}$$

Density-functional fidelity is a functional of $n_{\mathbf{r}}$ and $\partial n_{\mathbf{r}}/\partial \beta$ that both maximize the density-functional fidelity susceptibility (24) at the critical point (for example if the density in a certain region vanishes rapidly).

The topological phase transitions from SM to QAH phase and from QAH phase to CMs phase for 128 sites cluster, characterized by singular points in the density-functional fidelity susceptibility, can be clearly seen in Fig.9. Also, a charge modulation within the same sublattice in the CMs phase can be clearly seen in the density distribution as shown in Fig.11, while the charge modulation is absent in the QAH phase (Fig.10). Our results indicate that for the 128 sites cluster and at $V_1 = 0$ the QAH phase is found for $1.6 \lesssim V_2/t \lesssim 2.6$, that is very close to the mean-field theory predictions for the system in the thermodynamic limit and to the ED result obtained for a much smaller system size (18 site cluster).

We also note that in the thermodynamic limit the two lowest energy states, that are odd and even under TR, become exactly degenerate in the QAH regime. Consequantly there are two degenerate QAH ground states with oposite chirality (Chern number $C=\pm 1$) in the thermodynamic limit. That also leads to the disappearance of the cusp in the energy as a function of V_2/t at the SM-QAH phase transition, and confirms that the SM-QAH transition is a continuous phase transition as predicted by the mean-field theory calculations.

In summary, our results obtained using the EPS ansatz for the ground state wavefunction and VMC indicate existence of the QAH state for larger system sizes and provide further confirmation of the presence of the QAH phase in the thermodynamic limit, as predicted by several mean-field theory calculations. This is in contrast to the previous results botained using ED method for small clusters with periodic boundary condition and cluster perturbation theory.

VI. CONCLUSIONS

We have studied the system of interacting spinless fermions on a honeycomb lattice. Using exact diagonalization method for small system sizes, and entangled-plaquette state ansatz and variational Monte Carlo method for larger system sizes, we find evidence for the existence of the interaction generated quantum Hall state previously predicted by several mean-field theory calculations. ^{13–15} In particular, we presented results for

18 sites cluster and 128 sites cluster with open boundary condition. We find clear signs of the predicted topological phase transitions (from semimetal to interactiongenerated quantum Hall state and from quantum Hall state to charge modulated state) in the fidelity metric and also demonstrate the appearance of the sublattice charge modulation in the charge modulated phase by calculating the density profile for the 128 sites cluster. The quantum Hall state was not found in the previous exact diagonalization studies of small clusters with periodic boundary condition. 18,19 Our results thus indicate importance of the boundary condition and the symmetry of the cluster to detect topological order in finite size systems. The results also confirm validity of the Jastrow-Slater entangled-plaquette state (correlatorproduct state) ansatz to describe the ground states of the system.

Further work is necessary for more direct comparison of the entangled-plaquette state ansatz results with the exact diagonalization results for small clusters. As mentioned before, a disadvantage of the variational Monte Carlo stochastic algorithm is the presence of the statistical error which can be controlled by increasing the system size. To obtain the results that can be directly compared with the exact diagonalization results for small clusters it is therefore necessary to use nonstochastic algorithm³⁴ to evaluate the energy and to optimize the amplitudes

of the entangled-plaquette state wavefunction. Also, further insights could be obtained by considering the results using different types of correlators (plaquettes of different shapes and sizes). Additional directions of future research are to study the ground states of the system at nonzero nearest neighbor interaction strength V_1 and possible topological phases of the system away from half-filling that are predicted by mean-field theory calculations. We hope that the results presented in this manuscript will motivate further studies of the extended Hubbard model for fermions on a honeycomb lattice and other models for which the interaction-generated topologically nontrivial phases have been predicted.

Acknowledgments

We thank Fakher F. Assaad, Derek K. K. Lee and Chris Hooley for very helpful suggestions and discussions. We also thank Andrew G. Green for very useful suggestions and for carefully reading the manuscript. This work was funded by the EPSRC under grant code $\rm EP/K02163X/1$. Nicholas Chancellor was funded by Lockheed Martin Corporation at the time this work was carried out. Igor F. Herbut is supported by the NSERC of Canada.

¹ F. D. M. Haldane, Phys. Rev. Lett. **61**, 2015 (1988)

² F. D. M. Haldane, Phys. Rev. Lett. **93**, 206602 (2004)

³ X.-G. Wen, Quantum Field Theory of Many-Body Systems (Oxford University Press, Oxford, 2004)

⁴ X.-L. Qi, and S.-C. Zhang, Rev. Mod. Phys. **83**, 1057 (2011)

⁵ M. Z. Hasan, and C. L. Kane, Rev. Mod. Phys. 82, 3045(2010)

⁶ C. L. Kane, and E. J. Mele, Phys. Rev. Lett. **95**, 146802 (2005)

⁷ C. L. Kane, and E. J. Mele, Phys. Rev. Lett. **95**, 226801 (2005)

⁸ B. A. Bernevig, T. L. Hughes, and S. Zhang, Science **314**, 1757 (2006)

⁹ M. König, S. Wiedmann, C. Brüne, A. Roth, H. Buhmann, L.-W. Molenkamp, X.-L. Qi, and S.-C. Zhang, Science 318, 766 (2007)

A. Kitaev, in Advances in Theoretical Physics: Landau Memorial Conference, edited by V. Lebedev and M. Feigel'man, AIP Conf. Proc., Vol. 1134 (AIP, Melville, NY, 2009), p. 22.

¹¹ A. P. Schnyder, S. Ryu, A. Furusaki, and A. W. W. Ludwig, Phys. Rev. B **78**, 195125 (2008)

¹² M. Hohenadler, and F. F. Assaad, J. Phys.: Condens. Matter **25**, 143201 (2013)

¹³ S. Raghu, X.-L. Qi, C. Honerkamp, and S.-C. Zhang, Phys. Rev. Lett. **100**, 156401 (2008)

¹⁴ C. Weeks and M. Franz, Phys. Rev. B **81**, 085105 (2010).

A. G. Grushin, E. V. Castro, A. Cortijo, F. de Juan, M. A. H. Vozmediano, and B. Valenzuela, Phys. Rev. B 87,

^{085136 (2013)}

¹⁶ J. C. Budich, R. Thomale, G. Li, M. Laubach, and S.-C. Zhang, Phys. Rev. B 86, 201407(R) (2012)

¹⁷ C. Wu, and S.-C. Zhang, Phys. Rev. Lett. **93**, 036403 (2004)

¹⁸ M. Daghofer, and M. Hohenadler, Phys. Rev. B **89**, 035103 (2014)

¹⁹ N. A. García-Martínez, A. G. Grushin, T. Neupert, B. Valenzuela, and E. V. Castro, Phys. Rev. B 88, 245123 (2013)

²⁰ C. N. Varney, K. Sun, M. Rigol, and V. Galitski, Phys. Rev. B 84, 241105 (R) (2011)

²¹ Z. Wang, Q.-F. Liang, and D.-X. Yao, Phys. Lett. A **377**, 2653 (2013)

²² S.-J. Gu, Int. J. Mod. Phys. B **24**, 4371 (2010)

²³ D. F. Abasto, A. Hamma, and P. Zanardi, Phys. Rev. A 78, 010301 (R) (2008)

E. Eriksson, and H. Johannesson, Phys. Rev. A 79, 060301
 (R) (2009)

²⁵ C. N. Varney, K. Sun, M. Rigol, and V. Galitski, Phys. Rev. B 82, 115125 (2010)

P. Zanardi, and N. Paunković, Phys. Rev. E 74, 031123
 (2006)

²⁷ L. C. Venuti, and P. Zanardi, Phys. Rev. Lett. **99**, 095701 (2007)

²⁸ M. Rigol, B. S. Shastry, and S. Haas, Phys. Rev. B 80, 094529 (2009)

²⁹ C. N. Varney, K. Sun, V. Galitski, and M. Rigol, Phys. Rev. Lett. **107**, 077201 (2011)

³⁰ X. Li, E. Zhao, and W. V. Liu, Nature Communications

- 4, 1523 (2013)
- ³¹ Christopher N. Varney, K. Sun, M. Rigol, and V. Galitski, Phys. Rev. B 82, 115125 (2010)
- ³² H. J. Changlani, J. M. Kinder, C. J. Umrigar, and G. K.-L. Chan, Phys. Rev. B 80, 245116 (2009)
- ³³ F. Mezzacapo, and J. I. Cirac, New J. Phys. **12**, 103039 (2010)
- ³⁴ E. Neuscamman, H. Changlani, J. Kinder, and G. K.-L. Chan, Phys. Rev. B **84**, 205132 (2011)
- ³⁵ F. Mezzacapo, Phys. Rev. B **86**, 045115 (2012)
- ³⁶ F. Mezzacapo, N. Schuch, M. Boninsegni, and J. I. Cirac, New J. Phys. **11**, 083026 (2009)
- ³⁷ F. Mezzacapo, Phys. Rev. B **83**, 115111 (2011)
- ³⁸ F. Mezzacapo, and M. Boninsegni, Phys. Rev. B 85, 060402(R) (2012)
- ³⁹ E. Neuscamman, G. K.-L. Chan, Phys. Rev. B **86**, 064402 (2012)
- ⁴⁰ S. Al-Assam, S. R. Clark, C. J. Foot, and D. Jaksch, Phys. Rev. B 84, 205108 (2011)
- W. M. C. Foulkes, L. Mitas, R. J. Needs, and G. Rajagopal, Rev. Mod. Phys. 73, 33 (2001)

- ⁴² A. W. Sandvik and G. Vidal, Phys. Rev. Lett. **99**, 220602 (2007)
- ⁴³ J. Lou and A. W. Sandvik, Phys. Rev. B **76**, 104432 (2007)
- ⁴⁴ N. Metropolis, A. W. Rosenbluth, M. N. Rosenbluth, A. H. Teller, and E. Teller, J. Chem. Phys. 21, 1087 (1953)
- ⁴⁵ S. R. White, Phys. Rev. Lett. **69**, 2863 (1992)
- ⁴⁶ D. M. Ceperley, and B. J. Alder, Phys. Rev. Lett. **45**, 566 (1980)
- ⁴⁷ S. Liang, and H. Pang, Phys. Rev. B **49**, 9214 (1994)
- ⁴⁸ S.-J. Gu, Chinese Phys. Lett. **26**, 026401 (2009)
- ⁴⁹ I. F. Herbut, V. Juričić, and B. Roy, Phys. Rev. B **79**, 085116 (2009)
- ⁵⁰ I. F. Herbut, V. Juričić, and O. Vafek, Phys. Rev. B 80, 075432 (2009)
- ⁵¹ I. F. Herbut, Phys. Rev. B **78**, 205433 (2008)
- ⁵² B. Roy, and I. F. Herbut, Phys. Rev. B **88**, 045425 (2013)
- ⁵³ P. Hohenberg, and W. Kohn, Phys. Rev. **136**, B864 (1964)
- ⁵⁴ E. V. Castro, A. G. Grushin, B. Valenzuela, M. A. H. Vozmediano, A. Cortijo, and F. de Juan, Phys. Rev. Lett. **107**, 106402 (2011)