RESEARCH

Modeling the rise in Internet-based petitions

Taha Yasseri, Scott A. Hale and Helen Z. Margetts

Oxford Internet Institute, University of Oxford, OX1 3JS Oxford, UK

Abstract

Contemporary collective action, much of which involves social media and other Internet-based platforms, leaves a digital imprint which may be harvested to better understand the dynamics of mobilization. Petition signing is an example of collective action which has gained in popularity with rising use of social media and provides such data for the whole population of petition signatories for a given platform. This paper tracks the growth curves of all 20,000 petitions to the UK government over 18 months, analyzing the rate of growth and outreach mechanism. Previous research has suggested the importance of the first day to the ultimate success of a petition, but has not examined early growth within that day, made possible here through hourly resolution in the data. The analysis shows that the vast majority of petitions do not achieve any measure of success; over 99 percent fail to get the 10,000 signatures required for an official response and only 0.1 percent attain the 100,000 required for a parliamentary debate. We analyze the data through a multiplicative process model framework to explain the heterogeneous growth of signatures at the population level. We define and measure an average outreach factor for petitions and show that it decays very fast (reducing to 0.1% after 10 hours). After 24 hours, a petition's fate is virtually set. The findings seem to challenge conventional analyses of collective action from economics and political science, where the production function has been assumed to follow an S-shaped curve.

Keywords: petitions; collective action; e-democracy; big data; popularity dynamics; social contagion; multiplicative process

Introduction

Increasingly collective action takes place in whole or at least in part online [1], leaving transactional data that allow for new forms of analysis. Studying the dynamics of protest recruitment through social media [2, 3, 4], modeling emergence and resolution of conflict in online mass collaboration projects [5, 6], characterizing online partisans [7], and quantifying "collective emotions" [8] are some examples of the research based on these new type of data, which have been called "big data" in the literature.

Petition-signing provides an example of a popular, low-cost act of political participation that is increasingly carried out digitally and shared via social media [9]. In this paper, we analyze growth patterns in petitions submitted to the UK Government on the central government portal. This electronic petition platform was developed by the UK Cabinet Office for the Coalition Government in 2010 and launched in August 2011 at http://epetitions.direct.gov.uk.

Yasseri et al. Page 2 of 10

The petition platform replaced an earlier government platform on the No. 10 Downing Street website, which was the first online petition platform operated by the UK government. The previous platform ran from November 2006 until March 2011, during which time the site received more than 12 million signatures associated with over 5 million unique email addresses [10]. Both the No. 10 site and the newer Cabinet Office site have allowed anyone to view petitions and any user with a valid email address and UK postcode to create a new petition or to sign an existing petition. There are important differences between the sites, however. Whereas the first site showed the names of the 500 most recent signatories to a petition, the new site shows only the name of the petition creator (see Figure 1). The sites also have provided alternative measures for the "success" of a petition. For the earlier, No. 10 site, the government guaranteed an official response to all petitions receiving at least 500 signatures, while for the new site the coalition government promises an official response at 10,000 signatures and that any petition attracting more than 100,000 signatures will qualify for a parliamentary debate on the issue raised.



In this paper we focus on the second petition website. In previous work [11] we analyzed data from the first website, finding that the number of signatures a petition received on its first day was pivotal to its ultimate success. The low threshold for success (500 signatures) and the coarse daily resolution of data on growth for the earlier site did not allow for an in-depth examination of the critical early moments of petitions. In this paper, we undertake a new in-depth investigation of the early growth of petitions aided by the higher threshold for success on the new platform

Yasseri *et al*. Page 3 of 10

(100,000 vs 500 signatures) and a finer-grained capture of petition growth (hourly vs. daily resolution). Analysis of this second platform also allows us to compare its dynamics with those of the earlier platform, which we do throughout our analysis where possible, to find properties of petition growth that transcend any specific web platform

Background

Signing petitions has long been among the more popular political activities, leading the field for participatory acts outside of voting [12]. In addition to the potential to bring about policy change, petition signing has had other social benefits ascribed to it such as reinforcing civic mindedness [13]. Online petitioning is one of a growing portfolio of Internet-based democratic innovations [14], and the widespread use of electronic petition platforms by both governments and NGOs (e.g., Avaaz and 38 Degrees) has received accolades for their democratic contribution [15, 16].

The UK petition platforms have received little attention in recent political science research, with the exception of qualitative work by Wright [10, 17]. The German e-petition platforms have been analyzed more extensively [18, 19]. Jungherr and Jürgens [19] examined the distribution of signatures to the top petitions and found that while some successful petitions had an early number of signatures others received the bulk of their signatures later. Schmidt and Johnsen combined qualitative and quantitative methods to provide a typology for the petitions based on their dynamics [20].

Online petitions are examples of mobilizations with strong online imprints, which will include the entire transaction history for both successful and unsuccessful mobilizations. The data that can be harvested from the signing of electronic petitions represent a transactional audit trail of what people actually did (as opposed to what people think they did) and an entire population (without the need to take a representative sample). Data like this represents a shift for social science research into political behavior, which has traditionally rested on survey data, or, for elections, voting data. These data make it possible to look at the different patterns of growth in the 20,000 mobilization curves that we have and identify the distinctive characteristics of those mobilizations that succeed and those that fail with our digital hindsight. Such studies, using data that has rarely been available to political science researchers before the current decade, may tell us something about the nature of collective action itself in a digital world. Of the research noted above, Jungherr and Jürgens used a smaller dataset to illustrate the viability of a big data approach (or computational social science) [19], but other studies used surveys [18] or more qualitative approaches [10].

Data

The UK Government's petition website was accessed hourly from 5 August 2011 to 22 February 2013 with an automated script. Every hour, the number of total signatures to date for each active petition was recorded. In addition, whenever a new petition appeared, the title of the petition, the name of the petitioner, the text of the petition, the launch date of the petition, and the government department at which the petition was directed were recorded. Overall, 19,789 unique petitions

Yasseri et al. Page 4 of 10

were tracked, representing all active petitions available publicly at any point during the study.

Results

Overall statistics

A total of 7,303,019 signatures were collected for the 19,789 petitions. Figure 2 shows that the distribution of these signatures is highly skewed, by plotting the total number of signatures for each petition against the rank order of the petition by total number of signatures. It is clear that a small number of petitions have been signed many times each, while a large number of petitions have only been signed a few times each (indeed, half the petitions received only one signature).

Only 5 percent of petitions obtained 500 signatures in total, which is similar to the percentage achieving 500 signatures on the previous, No. 10 petition site [11]. Beyond this, 4 percent of the petitions received 1,000 signatures. Only 0.7 percent attained the 10,000 signatures required for receiving an official response, and 0.1 percent attained the 100,000 signatures required for a parliamentary debate.

Despite the much larger threshold for success compared to the previous No. 10 platform (10,000 vs 500 signatures for an official response and the additional measure of success of 100,000 signatures for a parliamentary debate), a similar pattern in growth emerges suggesting that the first day was crucial to achieving any kind of success. Any petition receiving 100,000 signatures after three months, needed to have obtained 3,000 signatures within the first 10 hours on average. The external measure of 100,000 signatures as success is also clear in Figure 2: petitions rarely grow further once passing the 100,000 signature mark.

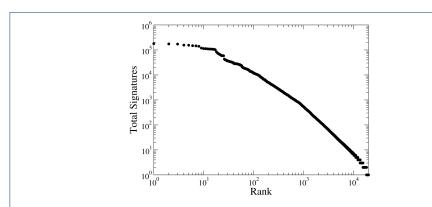


Figure 2 Total number of signatures per petitions plotted against the rank order of the petition based on its total number of signatures.

Outreach and growth

Figure 3 shows the number of signatures over time (hours passed from each petition's launch time). The lines are shaded according to the final number of signatures each petition collected. From this figure it can be easily observed that even those petitions with large number of signatures, collected them very shortly after the launch and generally after a few days the growth slows significantly for all petitions (note the logarithmic scale of the y-axis).

Yasseri et al. Page 5 of 10

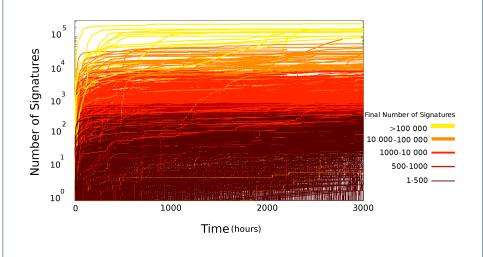


Figure 3 Growth of the number of signatures for all petitions. Lines are shaded according to the total number of signatures on the petition at the end of the collection period.

At first glance these findings seem to contradict the normal assumptions of economists and sociologists, who have assumed the production function for collective action to follow an S-shaped curve, with the shape dependent upon the distribution of thresholds in the population [21, 22, 23, 24]. Rather than a slow accumulation of supporters building up to critical mass, at which point support "tips over" into success, petitions that have been successful in receiving large number of signatures demonstrate very rapid early growth, which decelerates overtime. The exponential growth of the number of signatures within the first few hours would suggest even a finer zoom into the data would not capture any build-up period.

We attempt to capture the characteristic of early rapid growth and decay that the data reveal, with a model of "collective attention" decay, drawing on Wu and Huberman [25]. In their model, they calculate a "novelty" parameter relating to the novelty of news items on Digg (http://digg.com), a news sharing platform, that decays over time. In a more general framework, the decay in attention could occur for different reasons, for example reaching the system size limit, or lack of viral spread.

In the model, N agents at the time t, bring $N\mu$ new agents in the next step on average, μ being a multiplication factor. In our case, this would mean that every signature on petition i brings μ_i new signatures in the next hour, leading to an exponential growth of rate μ_i in the number of signatures. This model fits the data we observe empirically quite well for the short period of time directly after a petition's launch (see Figure 3). Very soon, however, the rate decays and new signatures come at a much lower rate.

As in the model of Wu and Huberman [25], we introduce a decay factor to capture this decrease. Specifically, we let the multiplication factor decay by introducing a second factor r(t), which decays in a way that is intrinsic to the medium: each signature at time t, on average brings $\mu_i r(t)$ new signatures in the next hour. This "outreach parameter" can change overtime and dampen the fast initial growth, correcting for the early saturation observed in the empirical data. The growth equation then reads:

Yasseri et al. Page 6 of 10

$$N_i(t+1) = N_i(t)(1 + \mu_i r(t)) \tag{1}$$

The number of signatures at time t then can be written as:

$$N_i(t) = N_i(0)(1 + \mu_i r(0))(1 + \mu_i r(1))\dots(1 + \mu_i r(t-1))$$
(2)

In the limit of small time increments, Equation 2 converts to:

$$N_i(t) = N_i(0)e^{(\mu_i \sum_{t'=0}^{t'=t} (r(t'))}$$
(3)

We can assume that the number of signatures at the beginning is one (the initiator of the petition), and therefore averaging of the logarithm of both sides of Equation 3 leads to:

$$E[\log(N_i(t))] = E[\mu_i] \sum_{t'=0}^{t'=t} (r(t')), \tag{4}$$

where E[.] indicates the average over the whole sample.

In this framework, each petition has its own fitness and therefore an individual growth rate of μ_i , whereas r characterizes the overall outreach power of the platform as a whole. The outreach of the platform is assumed to be independent of the petition fitness and popularity. The disentanglement between these two factors enables us to calculate the outreach factor of the system by considering the whole sample of petitions and averaging over the logarithm of the number of signatures in hourly bins, starting from the time a petition is launched and then calculated in hourly increment at time t and normalized by the logarithm of the number of signatures up to time t as follows:

$$r(t) = \frac{\mathrm{E}[\log(N_i(t))] - \mathrm{E}[\log(N_i(t-1))]}{\mathrm{E}[\log(N_i(t)]}.$$
 (5)

We have calculated the outreach factor as a function of time according to Equation 5 and illustrated it in Figure 4. The outreach factor decays very fast and, after a time span of 10 hours, reduces to 0.1%.

The model holds, however, only when the growth rates of different petitions come from a localized distribution with finite average and variance. To check this condition, we calculate the ratio between the sample average and variance of $\log(N(t))$ for different t and check the following linear relation holds:

$$\frac{\mathrm{E}[\log(N(t))]}{\mathrm{Var}[\log(N(t))]} = \frac{\mathrm{E}[\mu_i] \sum_{t'=0}^{t'=t} (r(t'))}{\mathrm{Var}[\mu_i] \sum_{t'=0}^{t'=t} (r(t'))} = \frac{\mu}{\sigma^2},\tag{6}$$

where μ and σ are the sample average and the standard deviation of the individual growth rates. If the multiplicative model and the framework are valid, the ratio between the sample mean and the variance of $\log(N)$ should remain constant over time. Figure 5 plots these two values and demonstrates the ratio does indeed remain constant. The root mean square of residuals from a diagonal line is 0.03.

Yasseri et al. Page 7 of 10

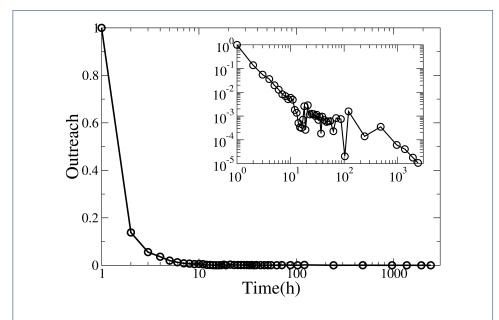


Figure 4 The outreach factor for the petition site as a whole calculated according to Equation 5. The inset shows the same quantity on a log-log scale.

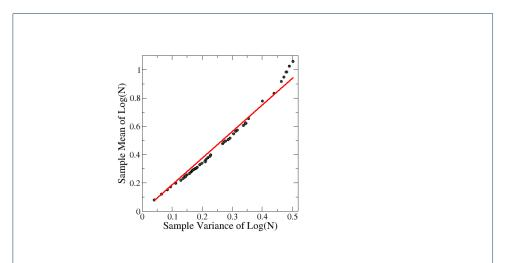


Figure 5 The sample average of $\log(N)$ against the variance of the same quantity to validate the multiplicative model according to Equation 6. The solid line is a linear fit of the form of y=ax with $a=1.872\pm0.03$.

Discussion and Conclusions

This paper analyzes growth patterns in petitions created on the UK government petitions platform for 18 months from August 2011 to February 2013. We find that most petitions started on the platform failed to achieve any real traction, while the minority of petitions that did amass a large number signatures did so quickly. The distribution of the number of signatures per petition is highly skewed: a few petitions captured a large number of signatures, while most petitions received very few signatures. By applying a simple multiplicative growth model, we have illustrated that the intrinsic time scale of the platform is very short and the growth of signatures on petitions exhibits rapid dynamics.

Yasseri et al. Page 8 of 10

These findings have immediate application to petition platform designers as well as to petitioners themselves. Although the UK site defaults to having petitions active for one year, our analysis indicates that most signatures are added shortly after a petition is launched. Shorter deadlines such as the three/six week deadlines of German petitions [19] or the one month deadline of US petitions on the WeThePeople site, therefore, might produce similar outcomes without the clutter of old petitions on the sites. We are examining this design option through a comparison with the US and German petitions platforms, and advising policy-makers regarding the optimal design^[1]. The analysis also highlights the importance for petitioners of gaining early traction. Experimental research shows that the willingness of individuals to sign a petition varies with the social information provided on how many other individuals have signed the petition already [26, 27]. The early growth of petitions reflects a similar feedback loop as the petitions with the most signatures get further signatures. The outreach factor, however, decays very quickly indicating that the window of opportunity for success is very small on the platform.

The outreach factor is fit to all the data on the platform and reflects the collective decay in attention to the platform as a whole. In comparison to the work by Wu and Huberman [25] on the Digg news sharing website, where the outreach factor (there called novelty) decayed "faster than power law," with a half-life of approximately one hour, the petition outreach factor decays very close to a power law.

Thus, attention to petitions lasts somewhat longer than attention to the news links analyzed by Wu and Huberman [25]. It will be useful in future research to compare the outreach of various platforms, political and non-political, to understand the variations in the dynamics of different platforms. The growth patterns revealed by this analysis challenge our current understanding of collective action in online environments.

The explanation for the different patterns observed here may derive from the means by which petition signatories come to find out about petitions. Analytics data for the petition platform show the importance of social networking sites in disseminating petitions: about 50% of users arrive at the petitions platform via either Facebook or Twitter, which also have a very high intrinsic pace [28].

Intuitively, we would expect dissemination via social networking sites to encourage early bursts, because if a user does not receive the information about a petition in their Facebook feed or Twitter stream when it is first sent and appears there, they will not do so unless they seek it out, which evidence from previous research suggests most users do not [29, 30].

Other investigations into the role of social networking sites in the growth of mobilizations have identified an S-shaped curve, with critical mass reached only after "mid" participants have responded to evidence of the contribution of early participants [2]. Such accounts follow conventional frameworks of collective action in assuming that people have heterogeneous thresholds for joining a mobilization and that until participation reaches the threshold of the majority of potential participants, the joining rate will be slow [31, 22]. In contrast, we find no slow early growth in those mobilizations that were successful, but rather a very rapid growth

 $^{{}^{[1]}{\}rm http://www.parliament.uk/business/committees/committees-a-z/commons-select/}$

Yasseri *et al*. Page 9 of 10

such that even with the hourly resolution of data collection, we do not observe any initial slow growth phase.

In the context of petitions, it seems that becoming aware of a petition is more important to eventual success (analogous to sharing news, as in Wu and Huberman [25]) than influence from the originator of the petition or the identity of those who have shared it on social networking platforms (as in, for example, [2]). Signing a petition is a very low cost activity (especially when the name of the signer is not publicly displayed). As such there are many individuals with low enough thresholds to sign, and the main challenge to a petition organizer is reaching these individuals in the crucial time window to be successful.

Although we do not find evidence of the S-shaped curve identified by Gonzalez-Bailon et al. [2], our pattern of early growth could be commensurate with the finding of others that social contagion (where social contagion refers to dissemination) requires exposure to a diversity of sources [32], and that evidence of recruitment bursts would suggest that the effect of multiple and diverse exposures are magnified if they take place in a short time window [2]. These observations suggest that S-shaped commutative growth might not be a proper model to describe Internet-based collective behavior where the costs of participation are very low and the pool of potential participants is very large. Instead, an initial momentum that decays over time seems to be a more relevant picture for online mobilization. Further research would be needed to investigate this hypothesis, examining the spread of petitions through social networking sites to understand variations in the dynamics of different platforms.

Competing interests

The authors declare that they have no competing interests.

Author's contributions

TY has performed the data analysis and modeling. SH has collected the data. HM designed the research project. All the authors have contributed to writing and reviewed the manuscript.

Acknowledgements

This work was supported by the Economic and Social Research Council [grant number RES-051-27-0331].

References

- Harlow, S., Harp, D.: Collective action on the web. Information, Communication & Society 15(2), 196–216 (2012)
- 2. González-Bailón, S., Borge-Holthoefer, J., Rivero, A., Moreno, Y.: The dynamics of protest recruitment through an online network. Scientific Reports 1(197) (2011)
- 3. Borge-Holthoefer, J., Rivero, A., García, I., Cauhé, E., Ferrer, A., Ferrer, D., Francos, D., Iniguez, D., Pérez, M.P., Ruiz, G., Sanz, F., Serrano, F., Vinas, C., Tarancón, A., Moreno, Y.: Structural and dynamical patterns on online social networks: The spanish may 15th movement as a case study. PLoS ONE **6**(e23883) (2011)
- 4. Ghonim, W.: Revolution 2.0: The Power of the People Is Greater than the People in Power: A Memoir. Houghton Mifflin Harcourt, New York (2012)
- Yasseri, T., Sumi, R., Rung, A., Kornai, A., Kertész, J.: Dynamics of conflicts in Wikipedia. PloS ONE 7(6), 38869 (2012)
- Iñiguez, G., Török, J., Yasseri, T., Kaski, K., Kertész, J.: Modeling social dynamics in a collaborative environment. EPJ Data Science in press (2014)
- Conover, M.D., Gonçalves, B., Flammini, A., Menczer, F.: Partisan asymmetries in online political activity. EPJ Data Science 1(6) (2012)
- Chmiel, A., Sienkiewicz, J., Paltoglou, G., Buckley, K., Skowron, M., Thelwall, M., Kappas, A., Hołyst, J.: Collective emotions online. In: Agarwal, N., Lim, M., Wigand, R.T. (eds.) Online Collective Action. Lecture Notes in Social Networks, pp. 59–74. Springer, ??? (2014)
- 9. Hale, S.A., John, P., Margetts, H., Yasseri, T.: Investigating political participation and social information using big data and a natural experiment. Prepared for delivery at the 2014 Annual Meeting of the American Political Science Association In press. (2014)
- Wright, S.: Assessing (e-)democratic innovations: "democratic goods" and Downing Street e-petitions. Journal of Information Technology & Politics 9(4), 453–470 (2012). doi:10.1080/19331681.2012.712820. http://www.tandfonline.com/doi/pdf/10.1080/19331681.2012.712820

Yasseri et al. Page 10 of 10

 Hale, S.A., Margetts, H., Yasseri, T.: Petition growth and success rates on the UK No. 10 Downing Street Website. In: Proceedings of the 5th Annual ACM Web Science Conference. WebSci '13, pp. 132–138. ACM, New York, NY, USA (2013). doi:10.1145/2464464.2464518. http://doi.acm.org/10.1145/2464464.2464518

- 12. Parry, G., Moyser, G., Day, N.: Political Participation and Democracy in Britain. Cambridge University Press, Cambridge (1992)
- 13. Whyte, A., Renton, A., Macintosh, A.: e-petitioning in Kingston and Bristol: Evaluation of e-petitioning in the local e-democracy national project. International Teledemocracy Centre, Napier University, Edinburgh (2005)
- 14. Smith, G.: Democratic Innovations: Designing Institutions for Citizen Participation. Cambridge University Press, Cambridge (2009)
- Escher, T.: Writetothem.com: Analysis of users and usage for UK citizens online democracy. UK Citizens Online Democracy (2011)
- Chadwick, A.: Web 2.0: New challenges for the study of e-democracy in an era of informational exuberance.
 Journal of Law and Policy for the Information Society 5(1), 9–41 (2008)
- 17. Fox, R., Gibbons, V., Korris, M.: What next for e-petitions. Technical report, Hansard Society. (2012)
- 18. Lindner, R., Riehm, U.: Broadening participation through e-petitions? An empirical study of petitions to the German Parliament. Policy & Internet 3(1), 63–85 (2011)
- Jungherr, A., Jürgens, P.: The political click: Political participation through e-petitions in Germany. Policy & Internet 2(4), 131–165 (2010). doi:10.2202/1944-2866.1084
- Schmidt, J.-H., Johnsen, K.: On the use of the e-petition platform of the german bundestag. preprint available at http://dx.doi.org/10.2139/ssrn.2444672 (2014)
- Granovetter, M.: Threshold models of collective behavior. American Journal of Sociology 83(6), 1420–1443 (1978)
- 22. Schelling, T.: Micromotives and Macrobehavior. WW Norton and Company, New York (1978)
- Centola, D.M.: Homophily, networks, and critical mass: Solving the start-up problem in large group collective action. Rationality and Society 25(1), 3–40 (2013). doi:10.1177/1043463112473734. http://rss.sagepub.com/content/25/1/3.full.pdf+html
- 24. Marwell, G., Oliver, P.: The Critical Mass in Collective Action: A Micro-social Theory. Cambridge University Press, Cambridge, England (1993)
- Wu, F., Huberman, B.A.: Novelty and collective attention. Proceedings of the National Academy of Sciences 104(45), 17599–17601 (2007). doi:10.1073/pnas.0704916104. http://www.pnas.org/content/104/45/17599.full.pdf+html
- 26. Margetts, H., John, P., Escher, T., Reissfelder, S.: Social information and political participation on the Internet: An experiment. European Political Science Review 3(3), 321–344 (2011). doi:10.1017/S1755773911000129
- 27. Margetts, H.Z., John, P., Hale, S.A., Reissfelder, S.: Leadership without leaders? starters and followers in online collective action. Political Studies (2013)
- 28. Bright, J.: Does the news media set the social agenda? Working Paper (2014)
- 29. Lin, Y.-R., Margolin, D., Keegan, B., Baronchelli, A., Lazer, D.: #bigbirds never die: Understanding social dynamics of emergent hashtags (2013)
- 30. Gleeson, J.P., Cellai, D., Onnela, J.-P., Porter, M.A., Reed-Tsochas, F.: A simple generative model of collective online behaviour. arXiv preprint arXiv:1305.7440 (2013)
- 31. Granovetter, M.: Threshold models of collective behavior. American journal of sociology
- 32. Centola, D., Macy, M.: Complex contagions and the weakness of long ties. American Journal of Sociology 113(3), 702–734 (2007)