Magic wavelengths for trapping the alkali-metal atoms with circularly polarized light

B. K. Sahoo

Theoretical Physics Division, Physical Research Laboratory, Navrangpura, Ahmedabad-380009, India

Bindiya Arora *

Department of Physics, Guru Nanak Dev University, Amritsar, Punjab-143005, India

(Dated: Received date; Accepted date)

Extending the search for the magic wavelengths using the circularly polarized light in rubidium [**Phys. Rev. A 86, 033416 (2012**)], we pursue here to look for the magic wavelengths in the $ns - np_{1/2,3/2}$ transitions of Li, Na and K alkali atoms. These wavelengths for all possible sub-levels are given and compared with the corresponding wavelengths due to the linearly polarized light. We have also mentioned explicitly the dynamic polarizabilities at few important wave lengths. The present study suggests that it is possible to carry out state insensitive trapping of different alkali atoms using the circularly polarized light.

PACS numbers: 37.10.Gh, 32.10.Dk, 06.30.Ft, 32.80.-t

It has been known for some time that atoms can be trapped and manipulated by the gradient forces of light waves [1-3]. However, for any two internal states of an atom, the Stark shifts caused due to the trap light are different which affects the fidelity of the experiments [4, 5]. Katori et al. [6] suggested a solution to this problem that the trapping laser can be tuned to wavelength, " λ_{magic} ", where the differential ac Stark shifts of the transition vanishes. Knowledge of magic wavelengths is necessary in many areas of physics. In particular, these wavelengths have unavoidable application for atomic clocks and quantum computing [7, 8]. For example, a major concern for the accuracy of optical lattice clocks is the ability to cancel the large light shifts created by the trapping potential of the lattice. Similarly, for most of the quantum computational schemes, it is often desirable to optically trap the neutral atoms without affecting the internal energy-level spacing for the atoms.

Over the years, there has been quite a large number of calculations of the magic wavelengths of alkali-metal atoms for linearly polarized traps [9–11], with rather fewer calculations of the magic wavelength for the circularly polarized traps. Using the circularly polarized light may be advantageous owing to the dominant role played by vector polarizabilities in estimating the ac Stark shifts [12–14]. These polarizability contributions are absent in the linearly polarized light. Recently, we had investigated the magic wavelengths for the circularly polarized light in rubidium (Rb) atom and found spectacular results that can lead to state insensitive trapping of Rb atoms using this light [12]. In this Brief Report, we aim at searching for magic wavelengths in the Li, Na, and K atoms and compare them with the magic wavelengths due to the linearly polarized light. For this purpose, we determine frequency dependent polarizabilities of the ground ns and excited $np_{1/2,3/2}$ states of the above

TABLE I: Comparision of present calculated polarizabilities of the ground and first excited states in Li, Na and K (a.u.) with other theory ad experiment. ncorrespond to their respective principal quantum numbers of the ground states.^{*a*}Ref. [18],^{*b*} [19], ^{*c*}Ref. [11], ^{*d*}Ref. [20],^{*e*}Ref. [21],^{*f*}Ref. [22],^{*g*}derived from Ref. [23] D1 line Stark shift measurements and recommended values for ground state polarizability from Ref. [19],^{*h*}Ref. [24].

λ	$ns lpha_v^0$	$np_{1/2}$	$np lpha_v^0$	$^{3/2}$ α_v^2
	α_v	α_v	α_v	α_v
Li				
Present	164(1)	128	127	1.5
Other theory [25]	164.16(5)	126.97(5)	126.98(5)	1.610(26)
Exp.	$164.2(11)^{a}$	- ``	-	-
Na				
Present	162.4(2)	361	362	-88
Other theory	$162.6(3)^{b}$	359.9^{c}	361.6^{c}	-88.4^{c}
Exp.	$162.7(8)^d$	$359.2(6)^d$	$360.4(7)^d$	$-88.3(4)^{e}$
K			~ /	
Present	289.8(6)	605.3	616.0	-107.5
Other theory [11]	$290.2(8)^{b}$	602^{c}	613^{c}	-109^{c}
Exp.	$290.58(1.42)^f$	$606.7(6)^{g}$	$614(10)^h$	$107(2)^{h}$

atoms and study their differential ac Stark shifts. To evaluate these polarizabilities, we employ the same relativistic coupled-cluster (RCC) method and consider similar approximations as in Ref. [12] to calculate the electric dipole (E1) matrix elements and other relevant theoretical results and use the available experimental energies from the national institute of science and technology (NIST) database [15–17].

The dynamic polarizabilities are evaluated using the formula given by [26]

$$\begin{aligned} \alpha_v(\omega) &= \alpha_v^0(\omega) + \mathcal{A}\cos\theta_k \frac{m_j}{j} \alpha_v^1(\omega) \\ &+ \left\{ \frac{3\cos^2\theta_p - 1}{2} \right\} \frac{3m_j^2 - j(j+1)}{j(2j-1)} \alpha_v^2(\omega), (1) \end{aligned}$$

^{*}Email: arorabindiya@gmail.com

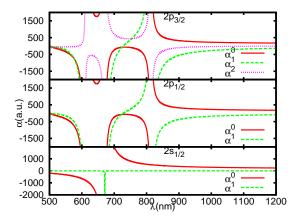


FIG. 1: (color online)Scalar α^0 , vector α^1 and tensor α^2 polarizability (in a.u.) for $2s_{1/2}$, $2p_{1/2}$ and $2p_{3/2}$ state of Li atom as a function of wavelength (in n.m.)

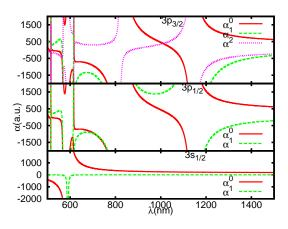


FIG. 2: (color online) Scalar α^0 , vector α^1 and tensor α^2 polarizability (in a.u.) for $3s_{1/2}$, $3p_{1/2}$ and $3p_{3/2}$ state of Na atom as a function of wavelength (in n.m.)

where \mathcal{A} , θ_k and θ_p define degree of circular polarization, angle between wave vector of the electric field and z-axis and angle between the direction of polarization and zaxis, respectively. In this formula, the frequency ω is assumed to be several line-widths off-resonance and $\mathcal{A} =$ 1 for the right-handed and $\mathcal{A} = -1$ for the left-handed circularly polarized light. In the absence of magnetic field (or in weak magnetic field), we can choose $\cos(\theta_k) =$ $\cos(\theta_p) = 1$. The total polarizability is being investigated for all possible m_j sub-levels after evaluating α_v^0 , α_v^1 and α_v^2 factors which are known as scalar, vector and tensor polarizabilities, respectively, [12].

We list the values of static scalar and tensor polarizabilities for Li, Na, and K atom in Table I. We use the experimental values complied in Ref. [27] along with their uncertainties for the first ns - np matrix elements, for example, the $4s - 4p_j$ matrix elements in K. We use RCC values for the other dominant contributions to the static scalar polarizability. The details of the method used for polarizability calculations have been discussed in Ref. [12, 28]. The most accurate experimental measure-

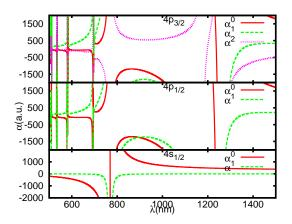


FIG. 3: (color online) Scalar α^0 , vector α^1 and tensor α^2 polarizability (in a.u.) for $4s_{1/2}$, $4p_{1/2}$ and $4p_{3/2}$ state of K atom as a function of wavelength (in n.m.)

ment of Li ground state polarizability $\alpha_{2s}^0 = 164.2(11)$ a.u. was obtained in [18]. Our coupled-cluster result $\alpha_{2s}^0 = 164(1)$ a.u. is in excellent agreement with the experimental value. The most strigent experimental value for Na ground state polarizability was obtained by interferometry experiment as $\alpha_{3s}^0 = 162.7(8)$ a.u. [20] and our present value $\alpha_{3s}^0 = 162.4(2)$ a.u. agrees well with the experimental value within the uncertainty limits. The most recent experimental result available for the ground state polarizability in K is $\alpha_{4s}^0 = 290.58(1.42)$ a.u. [22], which is very close to our calculated value $\alpha_{4s}^0 = 289.8(6)$ a.u. The agreement between the experimental and present polarizabilities is excellent for the ns states which establishes the correctness of our approach. The differential ac Stark shift for a transition is defined as the difference between the Stark shifts of individual levels which are calculated from the frequency-dependent polarizabilities. In Figs. 1, 2, and 3, we present our frequency dependent scalar, vector and tensor polarizabilities for Li, Na, and K atoms, respectively. The results are shown for the ns, $np_{1/2}$ and $np_{3/2}$ states for n representing principle quantum number for the ground state of the corresponding element.

In Table II, we list magic wavelengths for the considered atoms in the presence of linearly polarized light. As shown in the table, the magic wavelengths found in the present work agrees very well with the previous publications [11, 25]. We do not discuss these results in detail here since they are discussed in the above works and we focus mainly on the results obtained due to the circularly polarized light. It is to be noted that we did not find any other data to compare our magic wavelength results in the case of K atom for wavelengths less than 600 nm. We consider hereafter the left-handed circularly polarized light for all the practical purposes as the results will have a similar trend with the right-handed circularly polarized light due to the linear dependency of degree of polarizability \mathcal{A} in Eq. (1) as also mentioned in [12].

In Table III, we list magic wavelengths for the ns –

TABLE II: List of magic wavelengths in Li, Na and K atoms for the linearly polarized light.^{*a*}Ref. [25], ^{*b*}Ref. [11]

	$np_{1/2} \rightarrow ns$	$np_{3/2} \rightarrow ns$
$m_j \rightarrow $	1/2	1/2 $ 3/2 $
$\mathbf{L}_{\mathbf{I}}$	200	957 999
$\alpha(\lambda_{ m magic})$	-328	-357 -288
λ_{magic}	550(1)	557(1) $537(3)$
λ^a_{magic}	549.42(6)	557.15(2) $537.61(7)$
$\lambda_{\text{magic}}(\text{avg})$	550(1)	547(20)
$\alpha(\lambda_{ m magic})$	-398	339 - 021(2)
$\lambda_{ ext{magic}} \ \lambda^a_{ ext{magic}}$	873(2)	931(2) -
λ_{magic}	872.57(9)	930.3(2) -
$\lambda_{ m magic}(m avg) \ {f Na}$	873(2)	931(2)
$lpha(\lambda_{ m magic})$	-520	-522 -
$\lambda_{ m magic}$	514.73(1)	515.01(1) -
$\lambda^b_{ ext{magic}}$	514.72(1)	515.01(1) -
$\lambda_{ m magic}(m avg)$	514.73(1)	515.01(1)
$\alpha(\lambda_{\text{magic}})$	-1981	-2063 -2002
$\lambda_{ m magic}$	566.594(5)	567.451(3) $566.819(2)$
$\lambda^b_{ ext{magic}}$	566.57(1)	567.43(1) 566.79(1)
$\lambda_{ m magic}(m avg)$	566.59(1)	567(1)
$\alpha(\lambda_{\text{magic}})$	53361	-66978 -47
$\lambda_{ m magic}$	589.45702(3)	589.63628(2) $589.5563(3)$
$\lambda_{\text{magic}}^{b}$	589.457	589.636 $589.557(1)$
$\lambda_{ m magic}(m avg)$	589.4570(1)	589.6(1)
$\alpha(\lambda_{\text{magic}})$	1931	1876 -
$\lambda_{ m magic}$	615.872(1)	616.708(1) -
$\lambda_{\text{magic}}^{b}$	615.88(1)	616.712(1) -
$\lambda_{ m magic}(m avg)$	616.872(1)	616.708(1)
$\alpha(\lambda_{\text{magic}})$	244	255 -
λ_{magic}	1028.6(4)	984.7(9) -
$\lambda_{\text{magic}}^{b}$	1028.7(2)	984.8(1) -
$\lambda_{ m magic} (m avg)$	1028.6(4)	984.7(9)
K	1020.0(4)	304.1(3)
$lpha(\lambda_{ ext{magic}})$	-208	-209 -210
$\lambda_{ ext{magic}}$	502.59(1)	503.70(2) $504.0(1)$
$\lambda_{ m magic}(m avg)$	502.59(1)	503.8(3)
$lpha(\lambda_{ ext{magic}})$	-216	-218 -
$\lambda_{ m magic}$	508.086(4)	509.31(5) -
$\lambda_{ m magic}(m avg)$	508.086(4)	509.31(5)
$lpha(\lambda_{ ext{magic}})$	-218	-221 -221
$\lambda_{ m magic}$	509.428(8)	510.83(2) $510.80(8)$
$\lambda_{ m magic}(m avg)$	509.43(1)	510.8(1)
$lpha(\lambda_{ ext{magic}})$	-258	-260 -
$\lambda_{ m magic}$	532(2)	533.07(1) -
$\lambda_{ m magic}(m avg)$	532(2)	533.07(1)
$lpha(\lambda_{ ext{magic}})$	-262	-266 -265
$\lambda_{ m magic}$	534.091(2)	535.81(2) $535.53(1)$
$\lambda_{\text{magic}}(\text{avg})$	534.091(2)	535.7(3)
$lpha(\lambda_{ m magic})$	-367	-371 -
λ_{magic}	577.36(1)	578.71(8) -
$\lambda_{\text{magic}}(\text{avg})$	577.36(1)	578.7(1)
$\alpha(\lambda_{ m magic})$	-379	-385 - 384
λ_{magic}	581.163(1)	583.168(1) $582.98(3)$
$\lambda_{\text{magic}}(\text{avg})$	581.163(1)	583.1(8)
$lpha(\lambda_{ m magic})$	-1203	
λ_{magic}	690.137(2)	
$\lambda_{\text{magic}}^{b}$	690.15(1)	
$\lambda_{\text{magic}}(\text{avg})$	690.137(2)	-
$lpha(\lambda_{ m magic})$	-1272	-1243 -1331
λ_{magic}	693.7752(1)	692.31(2) $696.582(1)$
$\lambda_{\text{magic}}^{b}$	-	692.32(2) -
$\lambda_{ m magic}(m avg)$	693.7752(1)	694(4)
$lpha(\lambda_{ ext{magic}})$	21290	-27566 -356
λ_{magic}	768.4126(6)	769.4320(3) $768.9800(7)$
$\lambda_{\text{magic}}^{b}$	768.413(4)	769.432(2) $768.980(3)$
$\lambda_{ m magic}(m avg)$	768.413(1)	768.6(5)
$\alpha(\lambda_{magic})$	479	479 -

 $np_{1/2,3/2}$ transitions of Li, Na, and K in the wavelength range $500-1500 \ nm$. Below, we discuss the results only for the $ns - np_{3/2}$ transitions as they are of more experimental relevance. First we discuss the results for the $2s - 2p_{3/2}$ transition of Li atom. As seen in the table, the number of convenient magic wavelengths for the above transition in this atom is less compared to the linearly polarized light. Moreover, no magic wavelength was located for the $m_j = 3/2$ sub-level. Therefore, it would be appropriate to use linearly polarized light for the state insensitive trapping of this atom. Next, we list a number of $\lambda_{\rm magic}$ and the corresponding polarizabilities for the $3s-3p_{3/2}$ transition of Na in the wavelength range $500-1500 \ nm$ in the same table. The number inside the brackets for λ_{magic} depicts the sharpness of the match of polarizability curves for the two states involved in the transition, i.e. a small number inside the brackets corresponds to a very sharp match of the polarizability curves for the 3s and $3p_{3/2}$ states. The $\lambda_{\text{magic}}(\text{avg})$ values (shown in bold) in the table are the average of the magic wavelengths at different m_i sublevels. The error in the $\lambda_{\text{magic}}(\text{avg})$ is calculated as the maximum difference between the magic wavelengths from different m_j sub-levels. For cases where the magic wavelength was found for only one m_i sublevel (for example, λ_{magic} for the $4s - 4p_{3/2}$ transition at 1227.73 nm for K atom), the number in the bracket corresponds to the sharpness in the match of the polarizabilities of the nsand np states in place of representing the uncertainty. For Na atom, we get a set of four magic wavelengths in between six $3p_{3/2}$ resonances lying in the wavelength range 500-1400 nm; i.e. $3p_{3/2} - 4s$ resonance at 1140.7 $nm, 3p_{3/2} - 3d_i$ resonance at 819.7 $nm, 3p_{3/2} - 5s$ resonance at 616.3 nm, $3p_{3/2} - 3s$ resonance at 589.2 nm, $5p_{3/2}-4d_j$ resonance at 569 nm, and $5p_{3/2}-6s$ resonance at 515.5 nm. The magic wavelength expected between $3p_{3/2} - 5s$ and $3p_{3/2} - 3s$ resonances is missing for the circularly polarized traps. Half of the magic wavelengths support blue-detuned whereas the other half favour towards the red-detuned optical traps. It can be observed from Table III that $m_i = 3/2$ sub-level does not support state-insensitive trapping at any of the listed magic wavelengths. However, using a switching trapping scheme as described in [12] can allow trapping this sub-level too. The magic wavelength at $616 \ nm$ is recommended owing to the fact that it supports a strong red-detuned trap as depicted by a large positive value of polarizability at this wavelength. For the $4s - 4p_{3/2}$ transition in K atom, we get eight sets of magic wavelengths in the wavelength range 500 - 1500 nm as shown in Table III. Out of these eight magic wavelengths, the magic wavelength at $1247 \ nm$ supports red-detuned optical trap. The magic wavelengths at 510.9, 511.3, and 694 nm occur for all the m_i sub-levels at nearly same value of polarizability. However, at 511.3 and $694 \ nm$ the crossing for polarizability curves for the 4s and $4p_{3/2}$ states is very sharp. In addition to the magic wavelengths mentioned in Table III, we found five more magic wavelengths for the

TABLE III: List of magic wavelengths for the circularly polarized light in Li, Na and K atoms.	
$np_{1/2} \to ns$ $np_{3/2} \to ns$ -1/2 1/2 -3/2 -1/2 1/2 3/	` 2

	$np_{1/2}$	$\rightarrow ns$	$np_{3/2} ightarrow ns$				
$m_j \rightarrow$	-1/2	1/2	-3/2	-1/2	1/2	3/2	
Li							
$\alpha(\lambda_{\text{magic}})$	-274		-239	-316	-449		
λ_{magic}	533(1)	-	518.8(2.5)	546.1(1.3)	575.5(0.9)	-	
$\lambda_{ m magic}(m avg)$	533	(1)	010.0(2.0)	040.1(1.0)	-		
$\alpha(\lambda_{\text{magic}})$	596	-	779	432	250	_	
λ_{magic}	786.9(3)	_	754.2(3)	850.0(9)	1140(5)	_	
$\lambda_{\text{magic}}(\text{avg})$	786.	9(3)	(0)		-		
Na		-(-)					
$\alpha(\lambda_{ m magic})$	-522	-506	-530	-523	-517	-	
$\lambda_{ m magic}$	515.231(2)	513.25(6)	516.10(1)	515.28(1)	514.60(2)	-	
$\lambda_{\text{magic}}(\text{avg})$	514		515(2)				
$\alpha(\lambda_{\text{magic}})$	-1884	-	-1893	-1991	-2076	-	
$\lambda_{ m magic}$	565.864(5)	-	565.963(7)	567.076(4)	567.947(3)	-	
$\lambda_{ m magic}(m avg)$	565.8	36(1)		567	$\mathbf{V}(2)$		
$lpha(\lambda_{ ext{magic}})$	1994	1863	1974	1923	1878	-	
$\lambda_{ m magic}$	615.412(1)		615.694(1)	616.435(1)		-	
$\lambda_{ m magic}(m avg)$	616	(2)			616(1)		
$lpha(\lambda_{ ext{magic}})$	211	-	-	237	283	-	
$\lambda_{ m magic}$	1252.9(8)	-	-	1061.7(3)	909.2(4)	-	
$\lambda_{ m magic}(m avg)$	1252.	.9(8)		985(153)			
K							
$\alpha(\lambda_{ m magic})$	-	-205	-	-208	-208	-210	
$\lambda_{ m magic}$	-	501.68(5)	-	503.83(3)	503.48(5)	505.0(2)	
$\lambda_{\text{magic}}(\text{avg})$	501.				l(1)		
$lpha(\lambda_{ ext{magic}})$	-	-212	-	-218	-216	-	
λ_{magic}	-	506.17(6)	-	509.73(1)	508.71(2)	-	
$\lambda_{\text{magic}}(\text{avg})$	506.3		210.20		9(1)	010.00	
$\alpha(\lambda_{ m magic})$	-218	-217	-219.39	-219.26	-219.30	-219.26	
λ_{magic}	509.9(8)	509.57(2)	-510.90(4)	510.82(3)	510.84(2)	510.85(3))	
$\lambda_{\text{magic}}(\text{avg})$	509.	7(3)	910.9		9(1)	000 F	
$\alpha(\lambda_{ m magic})$	-	-	-219.8	-219.9	-220.0	-220.5	
λ_{magic}	-	-	511.168(1)	511.20(8)	511.298(4)	511.56(3)	
$\lambda_{\text{magic}}(\text{avg})$	- 250	-250			3(4) 257	265	
$\alpha(\lambda_{\text{magic}})$	$-259 \\ 533.5(5)$	528.74(8)	-	$-259 \\ 534(3)$	-257 532.21(3)	-265 536.66(2)	
λ_{magic}	555.5(5) 531		-		(4)	000.00(2)	
$\lambda_{ m magic}(m avg) \ lpha(\lambda_{ m magic})$	-374	-348	_	-370	-363	-382	
λ_{magic}	579(2)	572.02(7)	-	579.645(3)	577.25(2)	583.598(2)	
$\lambda_{ m magic}(m avg)$	576		-		0(6)	505.550(2)	
$\alpha(\lambda_{\text{magic}})$	-1169	-1170	_	- 500	-	_	
$\lambda_{ m magic}$	690.072(2)	690.137(2)	-	-	-	-	
$\lambda_{ m magic}(m avg)$	690.				-		
$\alpha(\lambda_{\text{magic}})$	-1205	-1069	-1292	-1228	-1179	-1294	
$\lambda_{ m magic}$	692.104(1)	683.83(2)	696.60976(1)	693.329(1)	690.63(6)	696.69199(1)	
$\lambda_{\text{magic}}(\text{avg})$	688(4) 694(6) 694(6)					(1)	
$\alpha(\lambda_{\text{magic}})$	468	-	453	475	491	-	
$\lambda_{ m magic}$	1255.37(4)	-	1292.7(2)	1241.6(1)	1209.4(9)	-	
$\lambda_{ m magic}(m avg)$	1255.	37(4)	1248(84)				
		~ /			· /		

 $m_j = 3/2$ state at 516.8(7), 543.4(5), 605.2(9), 724.5(3), and 849.7(8) nm.

In summary, we have investigated magic wavelengths in Li, Na and K atoms for the circularly polarized optical trap. To evaluate the polarizabilities, we have used the experimental values for the matrix elements of the first ns-np transitions and the calculated results for the other transitions using the relativistic all order coupled-cluster method. We found a number of magic wavelengths due to the the circularly polarized light which will be very useful in trapping the above atoms in the ac Stark shift free regime. From our observation, we do not recommend to use the circularly polarized traps for trapping Li atoms and we found a number of magic wavelengths in Na and K, which can be used to trap these atoms state-insensitively in the circularly polarized traps.

Acknowledgement: The work of B.A. was supported by

the University Grants Commission, India. Computations were carried out using 3TFLOP HPC Cluster at Physical Research Laboratory, Ahmedabad.

- A. Kazantsev, G. Surdutovich, and V. Yakovlev, Mechanical Action of Light on Atoms (World Scientific, Singapore, 1990).
- [2] R. Grimm, M. Weidemller, and Yu.B.Ovchinnikov, Adv. At. Mol. Opt. Phys. 42, 95 (2000).
- [3] V. Balykin, V. Minogin, and V. Letokhov, Rep. Prog. Phys. 63, 1429 (2000).
- [4] M. S. Safronova, C. J. Williams, and C. W. Clark, Phys. Rev. A 67, 040303(R) (2003).
- [5] M. Takamoto and H. Katori, Phys. Rev. Lett. 91, 223001 (2003).
- [6] H. Katori, T. Ido, and M. Kuwata-Gonokami, J. Phys. Soc. Jpn 68, 2479 (1999).
- [7] H. Katori, pp. 323–330 (2002), proceedings of the Sixth Symposium Frequency Standards and Metrology, Edited by P. Gill.
- [8] C. A. Sackett, D. Kielpinski, B. E. King, C. Langer, V. Meyer, C. J. Myatt, M. Rowe, Q. A. Turchette, W. M. Itano, D. J. Wineland, et al., Nature 404, 256 (2000).
- [9] A. D. Ludlow and et al., Science **319**, 1805 (2005).
- [10] J. McKeever, J. R. Buck, A. D. Boozer, A. Kuzmich, H.-C. Nagerl, D. M. Stamper-Kurn, and H. J. Kimble, Phys. Rev. Lett. **90**, 133602 (2003).
- [11] B. Arora, M. S. Safronova, and C. W. Clark, Phys. Rev. A 76, 052509 (2007).
- [12] B. Arora and B. K. Sahoo, Phys. Rev. A 86, 033416 (2012).
- [13] V. V. Flambaum, V. A. Dzuba, and A. Derevianko, Phys. Rev. Lett. **101**, 220801 (2008).
- [14] C. Y. Park, H. Noh, C. M. Lee, and D. Cho, Phys. Rev. A 63, 032512 (2001).
- [15] C. E. Moore, Atomic Energy Levels, vol. 35 of Natl. Bur. Stand. Ref. Data Ser. (U.§. Govt. Print. Off., U.S. GPO, Washington, D.C., 1971).

- [16] Y. Ralchenko, F. C. Jou, D. E. Kelleher, E. Kramida, A. Musgrove, J. Reader, W. L. Wiese, and Olsen, *Nist atomic spectra database* (2005), (version 3.1.2). [Online]. Available: http://physics.nist.gov/asd3 [2007, August 29]. National Institute of Standards and Technology, Gaithersburg, MD.
- [17] J. Sansonetti, W. Martin, and S. Young, Handbook of basic atomic spectroscopic data (2005), (version 1.1.2). [Online] Available: http://physics.nist.gov/Handbook [2007, August 29]. National Institute of Standards and Technology, Gaithersburg, MD.
- [18] A. Miffre, M. Jacquest, M. Buchner, G. Trenec, and J. Vigue, Eur. Phys. J. D 38, 353 (2006).
- [19] A. Derevianko, W. R. Johnson, M. S. Safronova, and J. F. Babb, Phys. Rev. Lett. 82, 3589 (1999).
- [20] C. R. Ekstrom, J. Schmiedmayer, M. S. Chapman, T. D. Hammond, and D. E. Pritchard, Phys. Rev. A 51, 3883 (1995).
- [21] L. Windholz and M. Musso, Phys. Rev. A 39, 2472 (1989).
- [22] W. F. Holmgren, M. C. Revelle, V. P. A. Lonij, and A. D. Cronin, Phys. Rev. A 81, 053607 (2010).
- [23] K. E. Miller, D. Krause, and L. R. Hunter, Phys. Rev. A 49, 5128 (1994).
- [24] C. Krenn, W. Scherf, O. Khait, M. Musso, and L. Windholz, Z. Phys. D:At. Mol. Clusters 41, 229 (1997).
- [25] M. S. Safronova, U. I. Safronova, and C. W. Clark, Phys. Rev. A 86, 042505 (2012).
- [26] N. L. Manakov, V. D. Ovsiannikov, and L. P. Rapoport, Physics Reports 141 141, 319 (1986).
- [27] U. Volz and H. Schmoranzer, Phys. Scr. T 65, 48 (1996).
- [28] D. K. Nandy, Y. Singh, B. P. Shah, and B. K. Sahoo, Phys. Rev. A 86, 052517 (2012).