Photon Counting as a Probe of Superfluidity in a Two-Band Bose Hubbard System Coupled to a Cavity Field

Sara Rajaram and Nandini Trivedi The Ohio State University, 191 W. Woodruff Avenue, Columbus, OH 43210, USA. (Dated: June 16, 2021)

We show that photon number measurement can be used to detect superfluidity for a two-band Bose-Hubbard model coupled to a cavity field. The atom-photon coupling induces transitions between the two internal atomic levels and results in entangled polaritonic states. In the presence of a cavity field, we find different photon numbers in the Mott-insulating versus superfluid phases, providing a method of distinguishing the atomic phases by photon counting. Furthermore, we examine the dynamics of the photon field after a rapid quench to zero atomic hopping by increasing the well depth. We find a robust correlation between the field's quench dynamics and the initial superfluid order parameter, thereby providing a novel and accurate method of determining the order parameter.

Introduction.— Optical lattices provide very clean and highly tunable testing grounds of important strongly correlated Hamiltonians and quantum phase transitions. In particular, numerous experimental groups realized the bosonic Mott-insulating (MI) to superfluid (SF) phase transition in an optical lattice [1], predicted by the Bose-Hubbard Hamiltonian [2]. However, the measurement process still stands to be an experimental challenge because current methods to probe these phases rely on destructive time-of-flight measurements. To detect superfluidity, experimentalists look for peaks in the resulting interference pattern. However, numerical simulations [3] have shown that peaks are not conclusive proof of superfluidty because they may exist even above the critical temperature.

Fortunately, experimentalists can acquire time-resolved photon statistics with high precision. Therefore one possibility is to circumvent these roadblocks by coupling the atomic system to light. One could then probe the atomic phases by the imprint they leave upon the emitted light. Recent advances in engineering strongly coupled cavity QED systems provide the opportunity to explore fundamental light-matter interactions at the quantum level [4–7] . We are encouraged by such experimental progress to consider harnessing the light-matter entanglement to probe novel quantum phases. Here we provide a robust nondestructive method to both distinguish the SF and MI phases and determine the order parameter.

To meet our ends, we extend the Bose-Hubbard model to include two species of bosons with nearest neighbor tunneling. These two species are assumed to correspond to internal levels of a single boson, and interaction with the photon field induces transitions between the two levels [8]. This model can be viewed as an extension of the Dicke model, within the rotating wave approximation, to bosons in a lattice system [9].

As in previous works [10–12], we find a rich phase diagram for this system, including two component superfluidity and Mott-insulating states. However, previous

works [10, 11] approximate the cavity field to be coherent, whereas we do not make this assumption. As a result, we find differing shapes and positions of the phase boundaries when light is present. However, if the field is truly a coherent state, the intracavity photon number would remain constant after a quench because the field and atoms are not entangled. Exact diagonalization produces oscillatory behavior, thereby suggesting the coherent field treatment misses a piece of the picture. We explore these oscillations by a theoretical analysis that allows light-matter entanglement. As we will show, these oscillations are a useful probe of the order parameters.

Our main results are as follows. 1) The average photon number is lower in the SF phase than in the MI phase. Thus, photon counting is a conclusive method to differentiate the atomic phase. 2) The entanglement leads to nontrivial photon number oscillation after a quench. The amplitudes of the oscillations increase with the initial value of the atomic tunneling parameter and correspondingly the initial order parameter. Thus, it is possible to deduce the initial order parameter by recording the photon number dynamics after the quench.

Model.— Let H_a and H_b denote the bare Hamiltonians of the atomic species. Let H_{field} denote the energy contributions from the photon field and the photonatom coupling. Then, the complete system Hamiltonian, assuming negligible cavity dissipation and spontaneous emission, is given by:

$$H = H_a + H_b + H_{field} - \mu_1 N_1 - \mu_2 N_2 \tag{1}$$

where,

$$H_a = -J \sum_{\langle ij \rangle} (a_i^{\dagger} a_j + h.c.) + \epsilon_a \sum_i \hat{n}_i^a$$
 (2)

$$H_b = -J \sum_{\langle ij \rangle} (b_i^{\dagger} b_j + h.c.) + \epsilon_b \sum_i \hat{n}_i^b$$
 (3)

$$H_{field} = \omega \psi^{\dagger} \psi + \frac{g}{\sqrt{N}} \sum_{i} (b_i^{\dagger} a_i \psi + b_i a_i^{\dagger} \psi^{\dagger}) \qquad (4)$$

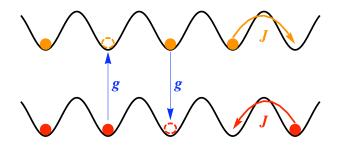


FIG. 1. Schematic of Hamiltonian, where the cavity field and walls are omitted for clarity. The system consists of bosonic atoms with two internal levels. The atoms in their upper level are depicted in orange while those in the lower level are in red. The cavity field allows transitions between the two internal levels, as shown by blue arrows; g denotes the strength of the atom-photon coupling. The arrows with parameter strength J indicate atomic tunneling to nearest neighbor sites. For simplicity, we consider only hardcore intra-species interactions and zero inter-species interaction.

Here, a_i and b_i are the respective ground state and excited state bosonic annihilation operators at site i, and ψ is the annihilation operator of the cavity field. The onsite field-atom coupling, $\frac{g}{\sqrt{N}}(b_i^{\dagger}a_i\psi+b_ia_i^{\dagger}\psi^{\dagger})$, allows for atomic transition to the excited state by absorption of a photon and the reverse process of emission. The parameter J is the atomic nearest neighbor tunneling amplitude, assumed to be the same for both species. For simplicity, we consider hardcore intra-species interactions, and zero inter-species interaction. However, our main results do not qualitatively depend sensitively upon the strength of inter-species interaction.

Finally, we work in the grand canonical ensemble with two chemical potentials corresponding to two conserved quantities: the total number of atoms and the total number of excitations. The total number of atoms is $N_1 = \sum_i n_i^a + n_i^b$, controlled by the chemical potential, μ_1 . Following reference [11], the total number of excitations is $N_2 = \sum_i \psi_i^{\dagger} \psi_i + \frac{1}{2} (n_i^b - n_i^a + 1)$, controlled by its chemical potential μ_2 .

We are primarily interested in the dependence of the system on J/g, as we want to focus on the relation between the atomic phases and the light-matter coupling. Thus, we choose g to be our unit. To keep consistency and allow comparisons with previous works [10, 11], we also fix the following parameters: $\mu_1/g = -.6$ and $\delta/g = 1$, where $\delta = \epsilon_b - \epsilon_a - \omega$.

To make the atomic tunneling terms more tractable, we employ a mean field approximation. Following known methods [13, 14], we arrive at the mean field Hamiltonian (H_{MF}) :

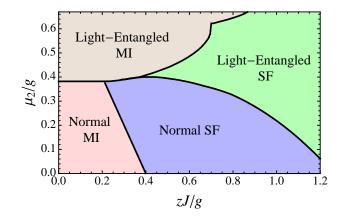


FIG. 2. The phase diagram shows four distinct phases in the $\mu_2/g - J/g$ plane. Here μ_2 controls the number of excitations, J is the inter-site tunneling rate, and g is the atom-photon coupling. The lower half of the phase diagram has no excitations, leading to a typical MI-SF transition of uni-species hardcore bosons. For larger μ_2 , we predict a field-matter entangled system. As one tunes J/g in this region, there is a MI-SF transition of both atomic species.

$$H_{MF} = \sum_{i} H_{MF}^{a} + H_{MF}^{b} + \omega \psi_{i}^{\dagger} \psi_{i} + g(b_{i}^{\dagger} a_{i} \psi_{i} + b_{i} a_{i}^{\dagger} \psi_{i}^{\dagger}) - \mu_{1} n_{i1} - \mu_{2} n_{i2}$$
(5)

with

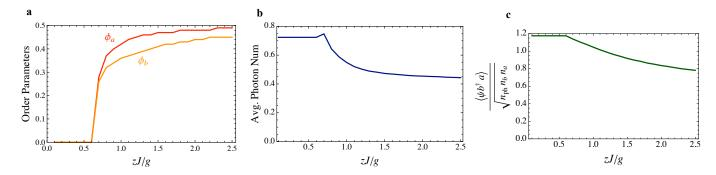
$$H_{MF}^{a} = \epsilon_{a} n_{ia} - z J \phi_{a} (a_{i}^{\dagger} + a_{i}) + z J |\phi_{a}|^{2}$$
 (6)

$$H_{MF}^b = \epsilon_b n_{ib} - zJ\phi_b(b_i^{\dagger} + b_i) + zJ|\phi_b|^2 \tag{7}$$

where we define $\phi_a = \langle a \rangle$ and $\phi_b = \langle b \rangle$, the respective superfluid order parameters for the lower and upper level atoms.

Note that we also consider ψ_i to be a local operator, rather than global. To justify this, note that $\psi_k = \frac{1}{\sqrt{N}} \sum_{\mathbf{r_i}} e^{i\mathbf{k}\cdot\mathbf{r_i}} \psi_i$. However, $|\mathbf{k}\cdot\mathbf{r_i}|$ is negligibly small, allowing the replacement $\psi_k \to \sum_{\mathbf{r_i}} \psi_i$. The following sections exhibit the results of our mean field assumptions. However, we note that the trends are in qualitative agreement with exact diagonalization results.

Equilibrium Phases. – We numerically minimize H_{MF} with respect to ϕ_a and ϕ_b to determine the equilibrium phases in the $\mu_2/g-J/g$ plane. See Figure 2 for the phase diagram. In the light-entangled regime, H_{MF} predicts a first order phase transition (Figure 3a) between a MI and a two component SF state. Within mean field, the MI state is a lower branch polariton state on each site. This is clear from setting $\phi_a = \phi_b = 0$ in H_{MF} and then noting that $H_{MF} \to \sum_i H_i^{JC}$, where H_i^{JC} is simply the Jaynes-Cummings Hamiltonian on site i. However, the superfluid phase is a delocalized state of matter, thereby necessarily a linear combination of multiple polariton states.



a) Plot shows how the mean field order parameters of the "a atoms" and "b atoms" vary with zJ/g, indicating a first order transition when the system is light entangled. b) Photon number density, $\langle n_{ph} \rangle$, as a function of hopping strength, zJ/g. c) Measure of photon absorption, $|\langle \psi_i b_i^{\dagger} a_i \rangle|/\sqrt{n_{ph}n_bn_a}$, as a function of hopping strength, zJ/g. Plots a-c indicate that the Mott insulating to superfluid phase transition is accompanied by a change in both the intracavity photon number and the photon absorption strength.

Looking at Figure 3b, we also see that the MI to SF phase transition is associated with a discontinuous drop in the photon number density, and the number decreases continuously as we raise J/g in the SF regime. This behavior results from nonlocal hopping taking precedence over the local light-atom interaction with increasing J/q. Thus, the photon number tracks the atomic phase, so photon number measurement is an easy experimental method to accurately detect superfluidity.

Quench Results— The above features as well as past works [15, 16] provide methods to distinguish the two atomic phases. However, these works do not distinguish the degree of superfluidity. To do so, we need a quantity that varies sensitively with J. Looking at Figure 3c, we see that $|\langle \psi_i b_i^{\dagger} a_i \rangle|$, a measure of the strength of photon absorption, does in fact change sensitively with J. Unfortunately, $|\langle \psi_i b_i^{\dagger} a_i \rangle|$ is not a directly measurable quantity. We therefore consider the equation of motion of the intracavity photon number. The number dynamics directly depends on $\psi_i b_i^{\dagger} a_i$ according to,

$$\frac{d(\psi_i^{\dagger}\psi_i)}{dt} = ig(\psi_i b_i^{\dagger} a_i - \psi_i^{\dagger} b_i a_i^{\dagger}) \tag{8}$$

Furthermore, the time evolution of $\psi_i b_i^{\dagger} a_i$ depends on the initial order parameters, ϕ_a and ϕ_b :

$$\frac{d(\psi_i b_i^{\dagger} a_i)}{dt} = i[H_a, \psi_i b_i^{\dagger} a_i] + i[H_b, \psi_i b_i^{\dagger} a_i] + \dots$$

$$\frac{d(\psi_i b_i^{\dagger} a_i)}{dt} = izJ\phi_a \psi_i b_i^{\dagger} + \dots + -izJ\phi_b \psi_i a_i + \dots$$
(10)

$$\frac{d(\psi_i b_i^{\dagger} a_i)}{dt} = iz J \phi_a \psi_i b_i^{\dagger} + \dots + -iz J \phi_b \psi_i a_i + \dots$$
 (10)

Therefore the absorption strength is the bridge between an observable, the photon number dynamics, and the desired quantity, the superfluid order parameters. Here we propose a way of accessing the information contained in the photon field's time evolution.

Our method exploits the quench dynamics to capture how the field-matter entanglement affects the photon number dynamics. Consider a system in the lightentangled superfluid regime. Now consider rapidly raising the well depth such that $J \approx 0$. The system retains memory of its initial state, and this state time evolves with the zero-hopping Hamiltonian, H_{final} . We phenomenologically include the dissipation through the cavity walls, parametrized by κ . Thus, the system time evolves with the following effective Hamiltonian after the quench:

$$H_{final} = \sum_{i} (\epsilon_a n_{ia} + \epsilon_b n_{ib} + \omega \psi_i^{\dagger} \psi_i +$$

$$+ g(b_i^{\dagger} a_i \psi_i + b_i a_i^{\dagger} \psi_i^{\dagger}) - \mu_1 n_{i1} - \mu_2 n_{i2} - i \frac{\kappa}{2} \psi_i^{\dagger} \psi_i)$$

$$(11)$$

where $\kappa \ll g$ because the system is assumed to be strongly coupled.

Figure 4a shows the average intracavity photon number density as a function of time after the quench. Both in the absence of dissipation (red) and in the presence of dissipation (blue) we see oscillatory photon number. We accounted for dissipation by time evolving with wave function Monte Carlo [17, 18]. The probability of detecting a photon outside the cavity is directly proportional to the mean intracavity photon number; thus these intracavity oscillations are expected to result in oscillatory photon counting outside the cavity.

To understand the oscillatory behavior, we write the initial SF state of the system as a linear combination of

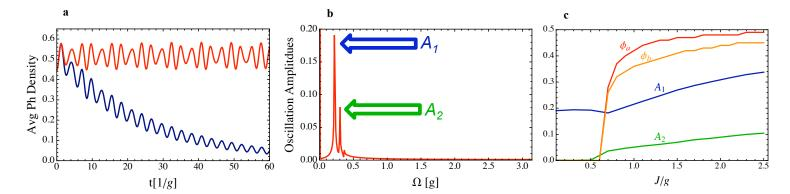


FIG. 4. a) Quench dynamics of the intracavity photon number density, found from time evolving an initial superfluid state. The red curve assumes zero dissipation. The blue curve accounts for photon leakage by averaging over 10000 wave function Monte Carlo realizations ($\frac{\kappa}{g} = .05$). The dissipation modifies the photon dynamics by causing an overall decay, but the oscillation is preserved for sufficiently small κ . b) Fourier transform of the zero-dissipation-dynamics indicates two dominant frequencies. The corresponding amplitudes of photon oscillation are denoted A_1 and A_2 . c) Figure shows the amplitudes, A_1 and A_2 , in the presence of dissipation for varying initial hopping. We see that the amplitudes closely correspond to the superfluid order parameters. This trend offers a novel experimental method to deduce the order parameters from photon number dynamics alone. Note: for the plots obtained from Monte Carlo, error bars are smaller than the plot line width.

the eigenstates of H_{final} :

$$|S_{initial}\rangle = c_{0}e^{-iE_{0}t} |0,0,0\rangle +$$

$$+c_{1}e^{-iE_{1}t} |0,0,1\rangle +$$

$$+ \sum_{k=1}^{k=k_{max}} \left[d_{k}e^{-iE_{k11}t} |k,1,1\rangle +$$

$$+c_{k1}e^{-iE_{-}^{(k)}t} |-, n_{ph} = k\rangle +$$

$$+c_{k2}e^{-iE_{+}^{(k)}t} |+, n_{ph} = k\rangle \right]$$

$$(12)$$

where $|n_{ph} = k, -\rangle$ and $|n_{ph} = k, +\rangle$ are the lower and upper branch polariton states with k excitations. $E_{-}^{(k)}$ and $E_{+}^{(k)}$ are their respective energies, and k_{max} is the maximum photon number. Furthermore, the Fock states $(|0,0,1\rangle$ and $|k,1,1\rangle)$ denote $|n_{ph},n_b,n_a\rangle$. From here, $\langle n_{ph}\rangle(t)$ is simply:

$$\langle n_{ph}\rangle(t) = A_0 - \sum_{k=1}^{k=k_{max}} A_k \cos(\Omega_k t)$$
 (13)

with $\Omega_k = E_+^{(k)} - E_-^{(k)}$. Therefore each frequency is the energy difference between the upper and lower polariton states with k excitations. Further, we can see that oscillation occurs only when the initial state has nonzero weight in both of these polariton states; more precisely, both c_{k1} and c_{k2} must be nonzero in order for the number to oscillate at frequency Ω_k . For the particular parameters of Figure 4, the initial (mean field) state of the system has weight in the following states: $|n_{ph} = 1, -\rangle$, $|n_{ph} = 1, +\rangle$, $|n_{ph} = 2, -\rangle$, and $|n_{ph} = 2, +\rangle$. Therefore, two frequencies are present in the quench dynamics (Figure 4b). The dominant frequency corresponds to the

k=1 polariton, and the subtler frequency corresponds to the k=2 polariton.

Next we explore how the dynamics change as the initial order parameters change. Consider a system with low initial J such that the initial system is Mott insulating. As noted in the previous section, the initial state here is simply a polariton on each site, $|S_0\rangle = \prod_{i=1}^N |n_{ph}, -\rangle_i$. If there is zero dissipation, this state is just an eigenstate of H_{final} , so all amplitudes are zero. In the presence of dissipation, there is a small offset from zero.

Now consider starting in the superfluid regime. At smaller initial J, the initial state has more weight concentrated in one particular polariton state over the others. That is, from the set of $\{c_{k1}, c_{k2}\}$ one particular mode dominates over the others. For larger initial J, the initial state has its weight diffused over multiple polariton states, so all the modes from the set $\{c_{k1}, c_{k2}\}$ contribute. The validity of these statements is reflected in Figure 3c, where $|\langle \psi_i b_i^{\dagger} a_i \rangle|$ decreases with $\frac{zJ}{g}$ as the nonlocal kinetic term increasingly dominates over the local atom-photon interaction. Thus, if we start in the superfluid regime, the amplitudes, $A_k \propto c_{k1} c_{k2}$, scale with J.

Figure 4c exactly exhibits this correspondence between the order parameter and the amplitudes of oscillation. The amplitudes, A_1 and A_2 , are extracted by fitting the Monte Carlo curves to the following:

$$\langle n_{nh}\rangle(t) = A_0 - (A_1\cos(\Omega_1 t) + A_2\cos(\Omega_2 t))e^{-ct} \quad (14)$$

We emphasize that Figure 4c relates to the dynamics of the intracavity photon number density. The total number within the cavity scales with the number of lattice sites. As a result, the amplitude trends in Figure 4c would be far more pronounced in actual experiment.

Thus, we come to the central conclusion of this section; the correspondence between the initial order parameters and the photon number quench dynamics allows elucidation of the initial quantum phase from photon statistics alone.

Experimental Method to Determine Superfluid Order Parameters.—Our theoretical analysis indicates that photon number measurement allows detection of superfluidity in a two band Bose Hubbard system coupled to light. Furthermore, the light-matter interaction bridges the photon number dynamics and the superfluid order parameters. As a result, measuring the photon number amplitudes of oscillation after a quench provides an easy experimental measure of the order parameter. Here we note that we expect realization of our calculations to be possible within the near future. In particular, the group of Thompson and collaborators [7] succeeded in placing an optical lattice in a cavity, albeit a thermal system.

Future directions for this work can treat dissipative effects more carefully. For our calculations we assumed $\frac{g}{\kappa}=20$ and negligible decay of the upper state, γ . Experiments may benefit from knowing how γ and κ affect the above trends.

Acknowledgements.—This work was supported by grant NSF DMR 0907275. SR acknowledges support from the NSF Graduate Research Fellowship Program.

- [2] D. Jaksch, C. Bruder, J. I. Cirac, C. W. Gardiner, and P. Zoller, Phys. Rev. Lett. 81, 3108 (1998).
- [3] Y. Kato, Q. Zhou, N. Kawashima, and N. Trivedi, Nat Phys 4, 617 (2008).
- [4] M. Brune, F. Schmidt-Kaler, A. Maali, J. Dreyer, E. Hagley, J. M. Raimond, and S. Haroche, Phys. Rev. Lett. 76, 1800 (1996).
- [5] Y. Colombe, T. Steinmetz, G. Dubois, F. Linke, D. Hunger, and J. Reichel, Nature 450, 272 (2007).
- [6] K. Baumann, C. Guerlin, F. Brennecke, and T. Esslinger, Nature 464, 1301 (2010).
- [7] J. G. Bohnet, Z. Chen, J. M. Weiner, D. Meiser, M. J. Holland, and J. K. Thompson, Nature 484, 78 (2012).
- [8] E. Jaynes and F. Cummings, Proceedings of the IEEE **51**, 89 (1963).
- [9] R. H. Dicke, Phys. Rev. 93, 99 (1954).
- [10] M. J. Bhaseen, M. Hohenadler, A. O. Silver, and B. D. Simons, Phys. Rev. Lett. 102, 135301 (2009).
- [11] A. O. Silver, M. Hohenadler, M. J. Bhaseen, and B. D. Simons, Phys. Rev. A 81, 023617 (2010).
- [12] H. Zoubi and H. Ritsch, Phys. Rev. A 80, 053608 (2009).
- [13] K. Sheshadri, H. R. Krishnamurthy, R. Pandit, and T. V. Ramakrishnan, EPL (Europhysics Letters) 22, 257 (1993).
- [14] E. Altman, W. Hofstetter, E. Demler, and M. D. Lukin, New Journal of Physics 5, 113 (2003).
- [15] I. B. Mekhov, C. Maschler, and H. Ritsch, Phys. Rev. A 76, 053618 (2007).
- [16] I. B. Mekhov, C. Maschler, and H. Ritsch, Nat Phys ${\bf 3}$, 319 (2007).
- [17] J. Dalibard, Y. Castin, and K. Mølmer, Phys. Rev. Lett. 68, 580 (1992).
- [18] M. B. Plenio and P. L. Knight, Rev. Mod. Phys. 70, 101 (1998).

M. Greiner, O. Mandel, T. Esslinger, T. W. Hansch, and I. Bloch, Nature 415, 39 (2002).