The Space of Geometric Limits of Abelian Subgroups of $PSL_2(\mathbb{C})$

Hyungryul Baik & Lucien Clavier * Department of Mathematics 310 Malott Hall, Cornell University Ithaca, New York 14853-4201 USA

September 15, 2018

Abstract

We describe the topology of the space of all geometric limits of closed abelian subgroups of $PSL_2(\mathbb{C})$. Main tools and ideas will come from the previous paper [BC12].

Contents

1	Intr	roduction	2
	1.1	Chabauty topology	2
	1.2	Transformations of $PSL_2(\mathbb{C})$	3
	1.3	Closed abelian subgroups of $PSL_2(\mathbb{C})$	4
	1.4	Gaining a generator	4
2	Mat	trix representations	6
	2.1	\mathbb{CP}^1 as a quotient	6
	2.2	Matrix representations of elliptic and hyperbolic isometries	7
	2.3	Θ as a subspace of \mathbb{CP}^2	9
	2.4	Matrix representations of parabolic isometries	10
	2.5	The spaces \mathbf{P}_1 and \mathbf{P}_2	10
3	Red	luction lemma	13
	3.1	The two reducing arguments	13
	3.2	· ·	16
	3.3	Geometric limits seen with cylinders	17

^{*}We really appreciate that John H. Hubbard let us know about this problem and explained how we could approach at the beginning. He also has provided us a lot of advices through enlightening discussions. We also thank to Bill Thurston for the helpful discussions.

4	Case $R_{\infty} < \infty$: the Chabauty space of \mathbb{C}^* 4.1 $\mathbf{W}(l)$ 4.2Pictures for the Chabauty space of \mathbb{C}^*	20 20 22
5	Case $R_{\infty} < \infty$: how the non-parabolic subgroups accumulate onto \mathbf{P}_2	25
	5.1 Some easy cases \ldots	25
	5.2 Remaining case	26
	5.2.1 Continued fractions	27
	5.2.2 Applications	28
6	Local models for C_2	32
	6.1 Dichotomy of accumulation behavior	32
	6.2 The spiraling case	33
	6.3 Non-spiraling cases	34
7	Summary statement	40

List of Figures

1	Three models for \mathbb{CP}^1 with a point removed: the plane $\mathbb{C} \times \{1\}$	6
2	$-\omega$ as an angle in $\mathbb{C} \times \{1\}$	7
3	Cylinder C_n associated to G_n	8
4	D-bouquet in the Chabauty space of \mathbb{C}^*	3
5	Pinching in the <i>D</i> -bouquet	4
6	The Chabauty space of \mathbb{C}^*	4
7	One interesting deformation of \mathbb{Z}^2	2
8	A 2-dimensional example of the dichotomy	3
9	How one can see the neighborhood of Γ of type \mathbb{Z}^2 (1) 33	5
10	How one can see the neighborhood of Γ of type \mathbb{Z}^2 (2) 33	5
11	How one can see the neighborhood of Γ of type \mathbb{Z}	6
12	How one can see the neighborhood of Γ of type $\mathbb{Z} \times \mathbb{R}$	7
13	How one can see the neighborhood of Γ of type $\mathbb{Z} \times \mathbb{R}$	8
14	How one can see the neighborhood of Γ of type \mathbb{R}	9

1 Introduction

1.1 Chabauty topology

Recall that the Chabauty topology of a locally compact group G is the topology on the space $\overline{F}(G)$ of all its closed subgroups induced by the Hausdorff distance one the one-point compactification \overline{G} of G (see [BC12] for instance, or [Cha50]). Equipped with this topology, $\overline{F}(G)$ becomes a compact metric space; $\overline{F}(G)$, together with the Hausdorff distance d_H , will be usually referred to as the *Chabauty space* of G. We write it $\mathcal{C}(G)$.

In the context of Kleinian groups, the limit of a convergent sequence in the Chabauty topology is called the *geometric limit* of the sequence.

In the previous paper [BC12] of the authors, we obtained the following theorem, where **C** (resp. **E**, **H**, **P**) is the closure of the space of discrete cyclic subgroups of $PSL_2(\mathbb{R})$ (resp. discrete subgroups generated by an elliptic, hyperbolic, parabolic element of $PSL_2(\mathbb{R})$).

Theorem 1.1. The space of all geometric limits of closed subgroups of $PSL_2(\mathbb{R})$ with one generator is $\mathbf{C} = \mathbf{E} \cup \mathbf{H} / \sim$, where

- (1) **E** is a wedge sum of countably many 2-spheres $D_n/\partial D_n$, which accumulate on a disk D_{∞} and to the cone **P** on the circle ∂D_{∞} . (see Figure 7 in [BC12])
- (2) **H** is the cone on a closed Möbius band, the inside of which is foliated by "bent" open Möbius bands, which accumulate to an open Möbius band M_0 and the cone **P** on the circle ∂M_0 (see Figure 8 in [BC12]).
- (3) ~ represents the gluing of \mathbf{E} and \mathbf{H} along \mathbf{P} .

The geometric convergence of Kleinian groups is not so easy to understand in general; we developed the following proposition to reduce the problem of the convergence for the Hausdorff topology in some complicated space (e.g. $\mathbf{C} \subset \mathrm{PSL}_2(\mathbb{R})$) to the convergence for the Hausdorff topology in a better-known space (e.g. some particular family of closed subsets of \mathbb{C}). This will play a fundamental role in the present paper.

Proposition 1.2 (Reduction Lemma). Let (X, d_X) , (Y, d_Y) be two second countable, locally compact metric spaces. Let (φ_n) be a sequence of maps from X to Y, converging to a continuous proper map φ , uniformly on every compact subset. Assume that for every compact subset $K \subset Y$, the closed subset

$$\bigcup_{n\geq N}\varphi_n^{-1}(K)$$

is compact for N large enough.

Then whenever a sequence of closed subsets $F_n \subset X$ converges to a closed subset F in the Hausdorff topology of X, the subsets $\overline{\varphi_n(F_n)}$ converge to $\overline{\varphi(F)}$ in the Hausdorff topology of Y.

1.2 Transformations of $PSL_2(\mathbb{C})$

Note, after identification of $PSL_2(\mathbb{C})$ and $Aut(\mathbb{H}^3)$, that each element of $PSL_2(\mathbb{C})$ acts on $\widehat{\mathbb{C}} = \partial \mathbb{H}^3$. Let us recall that the isometries of \mathbb{H}^3 are of three types:

- parabolic if they have one fixed point in $\widehat{\mathbb{C}} = \partial \mathbb{H}^3$.
- elliptic if they have two fixed point in C
 ^ˆ, and act on H³ as a rotation along the axis defined by these fixed points.

More precisely, elliptic (resp. hyperbolic) elements of $PSL_2(\mathbb{C})$ are conjugated to a map $[z \mapsto az]$, by sending one of the fixed point at 0, and the other at ∞ ; we have $a \in S^1$ (resp. $a \in \mathbb{C}^* \setminus S^1$), and we call a the rotation (resp. translation) quantity of the element.

1.3 Closed abelian subgroups of $PSL_2(\mathbb{C})$

In this paper, we are mainly interested in subgroups of $PSL_2(\mathbb{C})$ that are cyclic or abelian.

For every isometry $g \in \operatorname{Aut}(\mathbb{H}^3)$, let $\operatorname{Fix}(g)$ be the set of fixed points of g on the sphere at infinity $\widehat{\mathbb{C}}$. Recall that abelian subgroups of $\operatorname{PSL}_2(\mathbb{C})$ are exactly the subgroups $G \subset \operatorname{PSL}_2(\mathbb{C})$ such that every elements have the same fixed points at infinity, i.e.

$$\forall g_1, g_2 \in G, \operatorname{Fix}(g_1) = \operatorname{Fix}(g_2)$$

Now, let us define \mathbf{C}_1 (resp. \mathbf{C}_2) to be the boundary of the space of cyclic (resp. abelian) subgroups of $\mathrm{PSL}_2(\mathbb{C})$. Of course, $\mathbf{C}_1 \subset \mathbf{C}_2$, but \mathbf{C}_1 is an interesting object in itself.

Note that a non-trivial abelian subgroup G of $PSL_2(\mathbb{C})$ can be of two rather different kinds, namely:

- *G* is a parabolic subgroup, i.e. each of its non-trivial element is parabolic and fixes the same point $z \in \widehat{\mathbb{C}}$. Then *G* is conjugated to a subgroup Γ of translations of $\widehat{\mathbb{C}}$, under a map sending z to ∞ ; if this map is chosen once and for all, *G* is entirely described by z and Γ (see Section 2.4)
- G is a non-parabolic subgroup, i.e. each of its non-trivial element is non-parabolic and fixes the same points $z_1, z_2 \in \widehat{\mathbb{C}}$. Then the space of all rotation/translation quantities of its elements is a subgroup Ξ of \mathbb{C}^* , and G is entirely described by the unordered pair $\{z_1, z_2\}$ and by Ξ .

Moreover, \mathbf{C}_1 is constituted of three main "chunks", namely \mathbf{P}_1 (resp. \mathbf{E}, \mathbf{H}) the boundary of the space of cyclic subgroups generated by one parabolic (resp. elliptic, hyperbolic) element. Other special "chunks" of \mathbf{C}_2 are \mathbf{P}_2 the boundary of the space of abelian parabolic subgroups, and for each $m \geq 1$ the spaces \mathbf{EH}_m , respectively the boundaries of the spaces of non-parabolic subgroups of $\mathrm{PSL}_2(\mathbb{C})$ which have exactly m elliptic elements (counting the identity of $\mathrm{PSL}_2(\mathbb{C})$ as an elliptic element here). In particular, $\mathbf{EH}_1 = \mathbf{H}$.

Exactly how these "chunks" fit together is the purpose of the paper.

See Section 7 for a summary statement.

1.4 Gaining a generator

To finish this introductory part, let us expose the following example of a sequence of cyclic hyperbolic subgroups converging to a non-cyclic parabolic subgroup. The existence of such a behaviour is well-known (see for instance [Bro07]); the following explicit example is due to John H Hubbard, and can be found in the (unpublished) book [Hub12].

Consider a sequence of elements α_n of $PSL_2(\mathbb{C})$ of the form

$$\alpha_n: z \mapsto \rho_n^2 e^{\frac{2\pi i}{n}} (z - a_n) + a_n.$$

Each α_n is a hyperbolic isometry which fixes both a_n and ∞ . We will choose both ρ_n and a_n so that α_n converges to $[z \mapsto z+1]$ and α_n^n converges to the parabolic element $[z \mapsto z+\gamma]$ with $\gamma \notin \mathbb{R}$.

For that purpose, set

$$a_n = \frac{1}{1 - \rho_n^2 e^{\frac{2\pi i}{n}}}$$

so that $\alpha_n(0) \equiv 1$. In particular, this forces $\rho_n \to 1$.

When $\rho_n \equiv 1$, $\alpha_n^n = \text{id for all } n$, so it obviously converges to the identity. When $\alpha_n^n = 1 + \frac{\alpha}{n}$ for some constant α , it is not convergent. We leave to the reader to check that if $\rho_n \in o(\frac{1}{n^2})$, then α_n^n converges to a parabolic element, and that if ρ_n is defined by

$$\rho_n = 1 + \frac{\alpha}{n^2}$$

then α_n^n converges to the map $[z \mapsto z - i\frac{\alpha}{\pi}]$.

There is a nice geometric view of this enrichment, due to Jorgersen, using an invariant cone becoming wider and wider (see [Bro07]). In Section 3.3, we will give another way of seeing this phenomenon, which is similar but more intimately connected to the present work.

2 Matrix representations

2.1 \mathbb{CP}^1 as a quotient

For technical reasons that will appear clearly in the next two sections, we would like to find a particular subspace of $\mathbb{C}^2 \setminus \{0\}$ mapped homeomorphically to \mathbb{C} via $(\zeta, \xi) \mapsto \zeta/\xi$, and which stays away from both 0 and ∞ (i.e. has a compact closure that does not contains 0). The first classical choice of such a homeomorphism is the plane $\mathbb{C} \times \{1\}$, but it is not compact; the second is the sphere in $\mathbb{C} \times \mathbb{R} \subset \mathbb{C}^2$ of radius 1/2 and centered at (0,1/2), with the south pole removed:

$$S^2 \setminus S = \{(\zeta, \xi) \in \mathbb{C}^2 \setminus \{0\}; \ \xi \in (0, 1], \ |\zeta|^2 + (\xi - 1/2)^2 = 1/4\}$$

but its closure S^2 contains the south pole S = (0, 0).

Let us then define \mathbb{D}^+ to be the unit upper hemisphere in $\mathbb{C} \times \mathbb{R} \subset \mathbb{C}^2$:

$$\mathbb{D}^+ = \{ (\zeta, \xi) \in \mathbb{C}^2 \setminus \{0\}; \ \xi \in (0, 1], \ |\zeta|^2 + \xi^2 = 1 \}$$

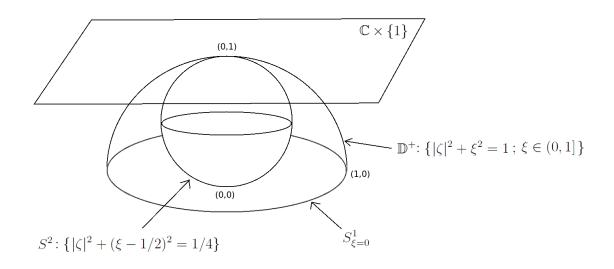


Figure 1: Three models for \mathbb{CP}^1 with a point removed: the plane $\mathbb{C} \times \{1\}$, the sphere S^2 minus its south pole (0,0), and the upper unit hemisphere \mathbb{D}^+ .

Note that $(\zeta, \xi) \mapsto [\zeta : \xi]$ induces an homeomorphism

$$\overline{\mathbb{D}^+}/S^1_{\xi=0} \cong \mathbb{CP}^1$$

Remark 2.1. It is straightforward to see that the stereographic projection from $\overline{\mathbb{D}^+}$ to S^2 is given by

$$(\zeta,\xi) \mapsto (\zeta\xi,\xi^2)$$

Let us define

$$\mathbb{D}^{-} = (\overline{\mathbb{D}^{+}}/S^{1}_{\xi=0}) \setminus \{(0,1)\}$$

and

$$S_{\rm eq}^1 = \{(\zeta, \xi) \in \mathbb{D}^+; \ \xi = \frac{\sqrt{2}}{2}\}$$

Under the stereographic projection, \mathbb{D}^+ , \mathbb{D}^- and S^1_{eq} are respectively mapped to $S^2 \setminus S$, $S^2 \setminus N$ (where S and N are the south and north poles (0,0) and (0,1)) and to the equator of S^2 for which ξ is constantly 1/2.

2.2 Matrix representations of elliptic and hyperbolic isometries

In this section, we show how to represent every elliptic and hyperbolic element of $PSL_2(\mathbb{C})$ as a 2×2 matrix.

Recall that an elliptic (resp. hyperbolic) element of $PSL_2(\mathbb{C})$ fixes an unique axis joining two distinct fixed points of $\widehat{\mathbb{C}}$, and that it then acts like a rotation (resp. a complex translation) around this axis. Moreover, an elliptic (resp. hyperbolic) element is entirely determined by its two fixed points and its rotational angle (resp. complex translation number).

Let H be either elliptic or hyperbolic, with rotation/translation quantity $a \in \mathbb{C}^*$; suppose first that the two distinct fixed points z_1 and z_2 of H are in \mathbb{C} . Then it is straightforward to check that the matrix of $PSL_2(\mathbb{C})$ representing H is

$$\frac{1}{\sqrt{a(z_2-z_1)}} \begin{pmatrix} az_2-z_1 & z_1z_2(a-1) \\ 1-a & z_2-az_1 \end{pmatrix}$$

Indeed, $\phi = [z \mapsto \frac{z-z_1}{z-z_2}]$ is an automorphism of $\widehat{\mathbb{C}}$ mapping z_1 to 0 and z_2 to ∞ ; moreover, the element with rotation/translation quantity a and fixed points 0 and ∞ is simply $[z \mapsto az]$.

This description using $z_i \in \mathbb{C}$ has the drawback of blowing off when one of these fixed points approaches $\infty \in \widehat{\mathbb{C}}$. To circumvent this, let us replace z_1 and z_2 by projectivized quantities ζ_1/ξ_1 and ζ_2/ξ_2 , with $(\zeta_i, \xi_i) \in \mathbb{D}^+$. Then the matrix becomes

$$\frac{1}{\sqrt{a}} \begin{pmatrix} 1+\mu\,\zeta_2\xi_1 & \mu\,\zeta_1\zeta_2\\ -\mu\,\xi_1\xi_2 & 1-\mu\,\zeta_1\xi_2 \end{pmatrix}$$

with $\mu = \frac{a-1}{\zeta_2 \xi_1 - \zeta_1 \xi_2}$.

Definition 2.2. For every pair of distinct points $(\zeta_1, \xi_1), (\zeta_2, \xi_2) \in \mathbb{D}^+$, and for every $a \in \mathbb{C}$ verifying |a| = 1 (resp. $|a| \notin \{0, 1\}$), the elliptic (resp. hyperbolic) element of $PSL_2(\mathbb{C})$ fixing both $[\zeta_i : \xi_i] \in \mathbb{CP}^1$ and with rotation (resp. translation) quantity a is written

$$H_{(\zeta_1,\xi_1),(\zeta_2,\xi_2),a} = \frac{1}{\sqrt{a}} \begin{pmatrix} 1+\mu\,\zeta_2\xi_1 & \mu\,\zeta_1\zeta_2\\ -\mu\,\xi_1\xi_2 & 1-\mu\,\zeta_1\xi_2 \end{pmatrix}$$

with $\mu = \frac{a-1}{\zeta_2 \xi_1 - \zeta_1 \xi_2}$.

Write Θ for the space of pairs of distinct points in S^2 :

$$\Theta = \left(\left(\mathbb{CP}^1 \times \mathbb{CP}^1 \right) \setminus \Delta \right) \middle/ \left((x, y) \sim (y, x) \right)$$

where Δ is the diagonal $\{(x, x); x \in \mathbb{CP}^1\}$; we definitely think of \mathbb{CP}^1 here as being $\overline{\mathbb{D}^+}/S^1_{a=0}$.

Lemma 2.3. The space \mathcal{E} (resp. \mathcal{H}) of non-trivial elliptic (resp. hyperbolic) elements of $PSL_2(\mathbb{C})$ is homeomorphic to $\Theta \times (S^1 \setminus 1)$ (resp. $\Theta \times (\mathbb{C}^* \setminus S^1)$).

Proof. With the choice of \mathbb{D}^+ for representing $\mathbb{CP}^1 \setminus \{[1:0]\}, H_{(\zeta_1,\xi_1),(\zeta_2,\xi_2),a}$ can be extended continuously when either one of the (ζ_i, ξ_i) approaches the boundary of \mathbb{D}^+ . We write this continuation in the obvious way, e.g. if $\xi_1 = 0$ (thus $|\zeta_1| = 1$):

$$H_{(\zeta_1,0),(\zeta_2,\xi_2),a} = \frac{1}{\sqrt{a}} \begin{pmatrix} 1 & \mu \,\zeta_1 \zeta_2 \\ 0 & 1 - \mu \,\zeta_1 \xi_2 \end{pmatrix}$$

Note that, because of the definition of $\mu = \frac{a-1}{-\zeta_1 \xi_2}$, this matrix does not depend on ζ_1 . Therefore, the desired homeomorphism for the elliptic case is

$$\Theta \times (S^1 \setminus 1) \to \mathrm{PSL}_2(\mathbb{C})$$
$$(\zeta_1, \xi_1), (\zeta_2, \xi_2), e^{i\phi} \mapsto H_{(\zeta_1, \xi_1), (\zeta_2, \xi_2), e^{i\phi}}$$

Similarly, the desired homeomorphism for the hyperbolic case is

$$\Theta \times (\mathbb{C}^* \setminus S^1) \to \mathrm{PSL}_2(\mathbb{C})$$
$$(\zeta_1, \xi_1), (\zeta_2, \xi_2), a \mapsto H_{(\zeta_1, \xi_1), (\zeta_2, \xi_2), a}$$

This description have the following two propositions as a consequence.

Proposition 2.4. The space of all non-trivial non-parabolic closed abelian subgroups of $PSL_2(\mathbb{C})$ is homeomorphic to

$$\Theta \times (\mathcal{C}(\mathbb{C}^*) \setminus \{1\})$$

Proof. It is immediate to see that the desired homeomorphism is induced by

$$\Theta \times (\mathcal{C}(\mathbb{C}^*) \setminus \{1\}) \to \mathcal{C}(\mathrm{PSL}_2(\mathbb{C}))$$
$$(\zeta_1, \xi_1), (\zeta_2, \xi_2), \Xi \mapsto \{H_{(\zeta_1, \xi_1), (\zeta_2, \xi_2), a}; a \in \Xi\}$$

where by convention $H_{(\zeta_1,\xi_1),(\zeta_2,\xi_2),1}$ is always the identity of $PSL_2(\mathbb{C})$. More precisely, the map above is a homeomorphism from $\Theta \times (\mathcal{C}(\mathbb{C}^*) \setminus \{1\})$ onto its image, which is the space of all non-trivial non-parabolic closed abelian subgroups of $PSL_2(\mathbb{C})$, and we are done. \Box

Proposition 2.5. The space of all non-trivial discrete subgroups of $PSL_2(\mathbb{C})$ generated by one elliptic generator is homeomorphic to

 $\Theta\times\mathbb{N}_{>2}$

The space of non-trivial discrete subgroups of $PSL_2(\mathbb{C})$ generated by one hyperbolic generator is homeomorphic to

 $\Theta \times (\mathbb{C} \setminus \overline{\mathbb{D}})$

Proof. It is immediate to see that the desired homeomorphism for the elliptic case is induced by

$$\Theta \times \mathbb{N}_{\geq 2} \to \mathcal{C}(\mathrm{PSL}_2(\mathbb{C}))$$
$$(\zeta_1, \xi_1), (\zeta_2, \xi_2), n \mapsto \langle H_{(\zeta_1, \xi_1), (\zeta_2, \xi_2), e^{2\pi i/n}} \rangle$$

where as usual the chevrons indicate "subgroup generated by".

Similarly, the desired homeomorphism for the hyperbolic case is induced by

$$\Theta \times (\mathbb{C} \setminus \overline{\mathbb{D}}) \to \mathcal{C}(\mathrm{PSL}_2(\mathbb{C}))$$
$$(\zeta_1, \xi_1), (\zeta_2, \xi_2), a \mapsto \langle H_{(\zeta_1, \xi_1), (\zeta_2, \xi_2), a} \rangle$$

Before going any further with parabolic subgroups, let us give a more recognizable form to Θ .

2.3 Θ as a subspace of \mathbb{CP}^2

This subsection is due to John Hamal Hubbard, and we thank him to explain it to us.

For each pair $([\zeta_1 : \xi_1], [\zeta_2 : \xi_2]) \in (\mathbb{CP}^1)^2$, consider the polynomial

$$P_{[\zeta_1:\xi_1],[\zeta_2:\xi_2]}(x) = (\xi_1 x - \zeta_1)(\xi_2 x - \zeta_2)$$

defined up to a multiplicative constant.

Note that $P_{[\zeta_1:\xi_1],[\zeta_2:\xi_2]}$ and $P_{[\zeta_3:\xi_3],[\zeta_4:\xi_4]}$ differ by a multiplicative constant if and only if $\{[\zeta_1:\xi_1], [\zeta_2:\xi_2]\} = \{[\zeta_3:\xi_3], [\zeta_4:\xi_4]\}$ as sets. Also, $[\zeta_1:\xi_1] = [\zeta_2:\xi_2]$ if and only if the square-rooted discriminant of $P_{[\zeta_1:\xi_1],[\zeta_2:\xi_2]}$

$$\sqrt{\Delta_P} = \pm (\zeta_2 \xi_1 - \zeta_1 \xi_2)$$

is zero (remark that this number is, up to sign, the denominator of the quantity μ defined in the matrix representations above, Definition 2.2).

Therefore, the map

$$\mathbb{CP}^1 \times \mathbb{CP}^1 \to \mathbb{CP}^2$$
$$[\zeta_1 : \xi_1], [\zeta_2 : \xi_2] \mapsto [\xi_1 \xi_2 : -\zeta_2 \xi_1 - \zeta_1 \xi_2 : \zeta_1 \zeta_2$$

descends to a homeomorphism between Θ and \mathbb{CP}^2 minus the curve (actually a sphere) of homogeneous equation

$$Y^2 - 4XZ = 0$$

2.4 Matrix representations of parabolic isometries

In this section, we show how to represent every parabolic element of $PSL_2(\mathbb{C})$ as a 2×2 matrix. This will lead to a complete description of \mathbf{P}_1 and \mathbf{P}_2 .

It is well-known that every two parabolic elements of $PSL_2(\mathbb{C})$ that fix the same point of S^2 are conjugate. We saw in [BC12] that we could find a way of normalizing parabolic elements, by asking them to be conjugated to a particular parabolic element by a chosen matrix. This led to a homeomorphism between the space of non-trivial parabolic elements of $PSL_2(\mathbb{R})$ and $S^1 \times \mathbb{R}^*$, the upshot being a description of the space of parabolic cyclic subgroups of $PSL_2(\mathbb{R})$.

We cannot immediately extend this method to the case of $PSL_2(\mathbb{C})$; we will actually see in a while that the space of non-trivial parabolic elements of $PSL_2(\mathbb{C})$ is a non-trivial bundle (see Proposition 2.6).

Write \mathcal{P} for the space of all non-trivial parabolic elements of $PSL_2(\mathbb{C})$. Since for each point $z \in S^2$ the space of parabolic elements of $PSL_2(\mathbb{C})$ fixing z is homeomorphic to \mathbb{C}^* , we see that \mathcal{P} is a SO₂-bundle, with base space S^2 and fiber \mathbb{C}^* .

Now we have two local trivializations

$$\mathbb{D}^+ \times \mathbb{C}^* \to \mathcal{P} \subset \mathrm{PSL}_2(\mathbb{C}) (\zeta, \xi), \rho \mapsto \begin{pmatrix} 1 - \rho \, \zeta \xi & \rho \, \zeta^2 \\ -\rho \, \xi^2 & 1 + \rho \, \zeta \xi \end{pmatrix}$$

and

$$\mathbb{D}^{-} \times \mathbb{C}^{*} \to \mathcal{P} \subset \mathrm{PSL}_{2}(\mathbb{C})$$
$$(\zeta, \xi), \rho \mapsto \begin{pmatrix} 1 - \rho \overline{\zeta} \xi & \rho |\zeta|^{2} \\ -\rho \overline{\zeta} \xi^{2} & 1 + \rho \overline{\zeta} \xi \end{pmatrix}$$

The clutching map associated with these two trivializations is

$$S_{\rm eq}^1 \to {\rm SO}_2$$
$$e^{i\phi} \mapsto [\rho \mapsto e^{2i\phi}\rho]$$

which represents the number 2 in $H_1(SO_2) \cong \mathbb{Z}$. Thus we have proven the following:

Proposition 2.6. The space \mathcal{P} of non-trivial parabolic elements of $PSL_2(\mathbb{C})$ is a 2-twist fiber bundle of \mathbb{C}^* above S^2 .

2.5 The spaces P_1 and P_2

Define \mathbf{P}'_1 (resp. \mathbf{P}'_2) to be the space of all non-trivial discrete cyclic (resp. abelian) parabolic subgroups of $\mathrm{PSL}_2(\mathbb{C})$; of course $\mathbf{P}'_i \subset \mathbf{P}_i$. As above, we see that \mathbf{P}'_i is a fiber-bundle over S^2 of the space of all non-trivial discrete cyclic subgroups (resp. non-trivial discrete subgroups) of \mathbb{C} . The former fiber is easily seen to be simply $\mathbb{C}^*/(z \sim -z) \cong \mathbb{C}^*$, hence SO_2 is the structure group of the bundle P'_1 ; the latter is known from [HP79] to be homeomorphic to $(\mathbb{C}^2)^*$, hence SO_4 is the structure group of P'_2 , where SO_4 acts on $(\mathbb{C}^2)^*$ in the usual way (namely, as a 4×4 real-matrix group acts on $(\mathbb{C}^2)^* = \mathbb{R}^4 \setminus 0$).

Proposition 2.7. \mathbf{P}'_1 is a 4-twist fiber bundle of \mathbb{C}^* above S^2

Proof. As above we have two trivializations

$$\mathbb{D}^{+} \times \mathbb{C}^{*} / (z \sim -z) \to \mathbf{P}'_{1}$$
$$(\zeta, \xi), u \mapsto \left\{ \begin{pmatrix} 1 - \rho \zeta \xi & \rho \zeta^{2} \\ -\rho \xi^{2} & 1 + \rho \zeta \xi \end{pmatrix}; \ \rho \in \langle u \rangle \right\}$$

and

$$\mathbb{D}^{-} \times \mathbb{C}^{*} / (z \sim -z) \to \mathbf{P}_{1}'$$

$$(\zeta, \xi), u \mapsto \left\{ \begin{pmatrix} 1 - \rho \,\overline{\zeta} \xi & \rho \, |\zeta|^{2} \\ -\rho \,\overline{\zeta} \xi^{2} & 1 + \rho \,\overline{\zeta} \xi \end{pmatrix}; \ \rho \in \langle u \rangle \right\}$$

where $\langle u \rangle$ is here the additive subgroup of \mathbb{C} generated by $\pm u \in \mathbb{C}^*$.

The clutching map associated with these two trivializations is now

$$e^{i\phi} \mapsto [\langle u \rangle \mapsto e^{2i\phi} \langle u \rangle]$$

which becomes, after identifying $\mathbb{C}^*/(z \sim -z)$ and \mathbb{C}^* :

$$S^{1}_{\text{eq}} \to \text{SO}_{2} \cong S^{1}$$
$$e^{i\phi} \mapsto e^{4i\phi}$$

and we are done.

Corollary 2.8. \mathbf{P}_1 is the one-point compactification of a 4-twist SO_2 -bundle of $\overline{\mathbb{D}}^*$ over S^2 .

Proof. The closure of the space of discrete subgroups of \mathbb{C} for the Chabauty topology of \mathbb{C} is just a closed disc (see for instance [HP79]). Thus this corollary follows from 2.7.

Proposition 2.9. \mathbf{P}'_2 is homeomorphic to $S^2 \times (\mathbb{C}^2)^*$.

Proof. The space $\mathcal{C}_d(\mathbb{C})$ of all discrete subgroups of \mathbb{C} is homeomorphic to \mathbb{C}^2 via a map F explicited in Section 3 of [HP79]. This map F is the inverse of

$$\Gamma \mapsto \left(\frac{1}{60} \sum_{z \in \Gamma \setminus 0} \frac{1}{z^4}, \frac{1}{140} \sum_{z \in \Gamma \setminus 0} \frac{1}{z^6}\right)$$

One recognizes at once the use of the functions G_2 and G_3 , classical in the theory of elliptic functions.

Now as above we have two trivializations

$$\mathbb{D}^{+} \times \mathcal{C}_{d}(\mathbb{C}) \to \mathbf{P}_{2}'$$

$$(\zeta, \xi), \Gamma \mapsto \left\{ \begin{pmatrix} 1 - \rho \zeta \xi & \rho \zeta^{2} \\ -\rho \xi^{2} & 1 + \rho \zeta \xi \end{pmatrix}; \rho \in \Gamma \right\}$$

and

$$\mathbb{D}^{-} \times \mathcal{C}_{d}(\mathbb{C}) \to \mathbf{P}_{2}'$$
$$(\zeta, \xi), \Gamma \mapsto \left\{ \begin{pmatrix} 1 - \rho \overline{\zeta} \xi & \rho |\zeta|^{2} \\ -\rho \overline{\zeta} \xi^{2} & 1 + \rho \overline{\zeta} \xi \end{pmatrix}; \ \rho \in \Gamma \right\}$$

The clutching map associated with these two trivializations is now

$$e^{i\phi} \mapsto [\Gamma \mapsto e^{2i\phi}\Gamma]$$

which becomes, using F:

$$S_{eq}^{1} \to SO_{4}$$
$$e^{i\phi} \mapsto [(a,b) \mapsto (e^{8i\phi}a, e^{12i\phi}b)]$$

(see Lemma 2 in [HP79]). Since SO₄ admits $S^3 \times S^3$ (which is simply connected) as double cover, and since the clutching map above is the double of some loop in SO₄, we see that it can be homotoped to the trivial loop

$$e^{i\phi} \mapsto [(a,b) \mapsto (a,b)] = \mathrm{Id}_{\mathrm{SO}_4}$$

therefore \mathbf{P}'_2 is homeomorphic to $S^2 \times \mathcal{C}_d(\mathbb{C})$.

Corollary 2.10. \mathbf{P}_2 is homeomorphic to the one-point compactification of $S^2 \times \mathbb{R}^4$.

Proof. We can conclude, simply by considering the possible limits of elements of $\mathbf{P}_2 \setminus \{\mathrm{Id}\}$, that the homeomorphism described at the end of the proof of Proposition 2.9 extends to a homeomorphism between $\mathbf{P}_2 \setminus \{\mathrm{Id}\}$ and $S^2 \times (\mathcal{C}(\mathbb{C}) \setminus \{0\})$; thus, since $\mathcal{C}(\mathbb{C})$ is homeomorphic to S^4 (see [HP79]), we are done.

3 Reduction lemma

3.1 The two reducing arguments

From Proposition 2.4, we know that any non-trivial non-parabolic closed abelian subgroup of $PSL_2(\mathbb{C})$ is well defined by two fixed point and a closed subgroup of \mathbb{C}^* . Thus, let us consider a sequence (G_n) of non-trivial non-parabolic closed abelian subgroups of $PSL_2(\mathbb{C})$. For all n, let us define $((\zeta_1)_n, (\xi_1)_n), ((\zeta_2)_n, (\xi_2)_n) \in \overline{\mathbb{D}^+}$ such that $[(\zeta_1)_n : (\xi_1)_n], [(\zeta_2)_n : (\xi_2)_n] \in \mathbb{CP}^1$ are the distinct fixed points of one of the generators of G_n (the order does not matter); let us also define Ξ_n to be the subgroup of \mathbb{C}^* consisting of the rotation/translation quantities of the elements of G_n (see Proposition 2.4). For notational purposes, let us finally define $R_n \geq 1, \omega_n \in [0, 2\pi]$ such that

$$R_n e^{i\omega_n} = \frac{1}{(\zeta_2)_n (\xi_1)_n - (\zeta_1)_n (\xi_2)_n}$$

Taking extractions if necessary, we can always assume that $((\zeta_1)_n, (\xi_1)_n)$ and $((\zeta_2)_n, (\xi_2)_n)$ converge in $\overline{\mathbb{D}^+}$, that (R_n) converges in $[1, \infty]$ and $(e^{i\omega_n})$ converges in S^1 . We denote the limits of these quantities with the subscript ∞ .

Let us now recall the Reduction Lemma, a key tool in the reducing arguments below.

Proposition 3.1 (Reduction Lemma). Let (X, d_X) , (Y, d_Y) be two second countable, locally compact metric spaces. Let (φ_n) be a sequence of maps from X to Y, converging to a continuous proper map φ , uniformly on every compact subset. Assume that for every compact subset $K \subset Y$, the closed subset

$$\overline{\bigcup_{n\geq N}\varphi_n^{-1}(K)}$$

is compact for N large enough.

Then whenever a sequence of closed subsets $F_n \subset X$ converges to a closed subset F in the Hausdorff topology of X, the subsets $\overline{\varphi_n(F_n)}$ converge to $\overline{\varphi(F)}$ in the Hausdorff topology of Y.

Proof. See Section 5 in [BC12].

Remark 3.2. If the functions φ_n are only defined on some domains $\Omega_n \subset X$ verifying that for any compact subset $K \subset X$, we can find an integer N such that for all $n \geq N$, $K \subset \Omega_n$ (or, equivalently, if for every neighborhood \mathcal{N} of the infinity-point $\infty \in \overline{X}$ and for all n large enough, $\Omega_n^c \subset \mathcal{N}$), then the conclusion of Proposition 3.1 still holds if $F_n \subset \Omega_n$ for every n, simply by declaring that $\widetilde{\varphi_n}$ sends every point of Ω_n to $\infty \in \widetilde{Y}$.

Theorems 3.3 and 3.8 below are the reducing arguments needed to reduce the problem of the convergence of non-parabolic groups in C_2 to problems about convergence in $\mathcal{C}(CC)$. The former deals with the case where the geometric limit is parabolic, the latter deals with the easier case where the geometric limit is non-parabolic.

Theorem 3.3. Let G_n as above.

Suppose that $R_{\infty} = \infty$. For all n, define Γ_n to be the closed subgroup of \mathbb{C} defined by $\Gamma_n = R_n \operatorname{Log}(\Xi_n)$. Then assuming that Γ_n converges to some closed subgroup Γ_{∞} of \mathbb{C} for the Chabauty topology of \mathbb{C} (this can always be performed by extracting subsequences), the geometric limit of G_n is the subgroup

$$G_{\infty} = \left\{ \begin{pmatrix} 1 + \rho e^{i\omega_{\infty}} \zeta_{\infty} \xi_{\infty} & \rho e^{i\omega_{\infty}} \zeta_{\infty}^{2} \\ -\rho e^{i\omega_{\infty}} \xi_{\infty}^{2} & 1 - \rho e^{i\omega_{\infty}} \zeta_{\infty} \xi_{\infty} \end{pmatrix}; \ \rho \in \Gamma_{\infty} \right\}$$

where we defined ζ_{∞} to be $(\zeta_1)_{\infty} = (\zeta_2)_{\infty}$ and ξ_{∞} to be $(\xi_1)_{\infty} = (\xi_2)_{\infty}$. Note that non-trivial elements of G_{∞} (if any) are parabolic elements of $\text{PSL}_2(\mathbb{C})$ fixing $[\zeta_{\infty} : \xi_{\infty}] \in \mathbb{CP}^1$.

Proof. This proposition will be proved by applying the Reduction Lemma twice.

First, let us define for all n a map $\psi_n : \mathbb{C} \to \mathrm{PSL}_2(\mathbb{C})$ by

$$z \mapsto (1+z/R_n)^{-1/2} \begin{pmatrix} 1+ze^{i\omega_n}(\zeta_2)_n(\xi_1)_n & ze^{i\omega_n}(\zeta_1)_n(\zeta_2)_n \\ -ze^{i\omega_n}(\xi_1)_n(\xi_2)_n & 1-ze^{i\omega_n}(\zeta_1)_n(\xi_2)_n \end{pmatrix}$$

Let us also define $\psi : \mathbb{C} \to \mathrm{PSL}_2(\mathbb{C})$ by

$$z \mapsto \begin{pmatrix} 1 + z e^{i\omega_{\infty}} \zeta_{\infty} \xi_{\infty} & z e^{i\omega_{\infty}} \zeta_{\infty}^{2} \\ -z e^{i\omega_{\infty}} \xi_{\infty}^{2} & 1 - z e^{i\omega_{\infty}} \zeta_{\infty} \xi_{\infty} \end{pmatrix}$$

We need to verify that this family satisfies the condition of the Reduction Lemma. This will be done through the following lemmas.

Lemma 3.4. ψ is proper and continuous.

Proof. This is clear, since whenever $z \to \infty$, at least one of the four entries in the matrix $\psi(z)$ blows off to infinity.

Lemma 3.5. ψ_n converges uniformly to ψ on every compact set.

Proof. It is sufficient to prove it for every compact $K_M = \{z \in \mathbb{C}; |z| \leq M\}$. Fix some $\epsilon > 0$. Since $R_n \to \infty$, we can find for every M > 0 some integer N such that, for all $n \geq N$ and all $z \in K_M$,

$$1 - \epsilon \le (1 + z/R_n)^{-1/2} \le 1 + \epsilon$$

Therefore, we can also find an integer such that for every n larger than this N,

$$\|\psi_n(z) - \psi(z)\| \le \epsilon$$

holds for every $z \in K_M$, thus we are done.

Lemma 3.6. For any compact subset K of $PSL_2(\mathbb{C})$, the closed subset of \mathbb{C}

$$\overline{\bigcup_{n \ge N} \psi^{-n}(K)}$$

is compact for N large enough.

Proof. It is sufficient to prove that for every M > 0 and for every z with |z| > M, one of the entries of $\psi_n(z)$ has a modulus greater that some quantity A(M) depending only on M, with $A(M) \to \infty$ as $M \to \infty$. Recall that $(\zeta_2)_{\infty}(\xi_1)_{\infty}, (\zeta_1)_{\infty}(\zeta_2)_{\infty}, (\xi_1)_{\infty}(\xi_2)_{\infty}$ and $(\zeta_1)_{\infty}(\xi_2)_{\infty}$ cannot vanish at the same time. Suppose for instance that the first entry does not vanish (other cases are similar). Then there is a constant c > 0 for which we have $|(\zeta_2)_n(\xi_1)_n| \ge c$ for every n larger than some integer N. Also by taking a larger N if necessary, we may assume that $R_n \ge M$. Thus we have

$$|(1+z/R_n)|^{-1/2}|1+ze^{i\omega_n}(p_2)_n(q_1)_n| \ge \frac{|z|c-1}{\sqrt{|z|}\sqrt{1/|z|+1/R_n}}$$
$$\ge \frac{|z|c-1}{\sqrt{2|z|/M}} \ge \sqrt{M}\frac{|z|c-1}{\sqrt{2|z|}} \ge (c/\sqrt{2})M - \frac{1}{\sqrt{2}}$$

Thus we are done.

Define for all n the subset $\mathcal{F}_n \subset \mathbb{C}$ by

$$\mathcal{F}_n = \left\{ \frac{a-1}{|(\zeta_2)_n(\xi_1)_n - (\zeta_1)_n(\xi_2)_n|}; \ a \in \Xi_n \right\} \\ = \{R_n(a-1); \ a \in \Xi_n\}$$

Putting together Lemmas 3.4, 3.5, 3.6 and Proposition 3.1, we now see that if \mathcal{F}_n converges to some closed subset $\mathcal{F}_{\infty} \subset \mathbb{C}$ for the Hausdorff topology, then $G_n = \psi_n(\mathcal{F}_n)$ converges to $\psi(\mathcal{F}_{\infty})$ for the Chabauty topology, hence $G_{\infty} = \psi(\mathcal{F}_{\infty})$. We are done for the first step of the proof.

The second step consists of applying the Reduction Lemma again. For all n, define $\varphi_n : \mathbb{C} \to \mathbb{C}$ by

$$\varphi_n(z) = R_n(e^{z/R_n} - 1)$$

By the series expansion of exp, we see that the sequence (φ_n) converges to the identity map of \mathbb{C} , uniformly on every compact subset, which is obviously continuous and proper. Since φ_n is periodic of period $2i\pi R_n$, there is no chance for

$$\overline{\bigcup_{n\geq N}\varphi_n^{-1}(K)}$$

to be ever compact. Thus, let us use Remark 3.2, by defining for all $n \Omega_n$ to be the band

$$\Omega_n = \{ z \in \mathbb{C}; \ |\operatorname{Im}(z)| \le \pi R_n \}$$

which verifies the required conditions of Remark 3.2, because $R_n \to \infty$.

Then, we have the following:

Lemma 3.7. For every M > 0, for every $z \in \Omega_n$, $||z||_{\infty} \ge M$ implies $|\varphi_n(z)| \ge M/2$ provided n is large enough.

L	
L	

Proof. Let us suppose n is large enough so that $R_n \ge M$. If $|\operatorname{Re}(z)| \ge M$, then $|\varphi_n(z)| \ge R_n(|e^{z/R_n}|-1) \ge R_n(e^{M/R_n}-1) \ge M$. Thus, let us suppose z is in the closed subset

$$U_n = \{ z \in \mathbb{C}; |\operatorname{Re}(z)| \le M, M \le |\operatorname{Im}(z)| \le \pi R_n \}$$

Now U_n is mapped homeomorphically by $[z \mapsto e^{z/R_n}]$ onto a horseshoe

$$\{z \in \mathbb{C}; \ e^{-M/R_n} \le |z| \le e^{M/R_n}, \ M/R_n \le \operatorname{Arg} z \le 2\pi - M/R_n\}$$

that avoids an open ball of radius $\sin(M/R_n)$ around 1. Thus $\varphi_n(U_n)$ avoids a ball of radius $R_n \sin(M/R_n)$ around 0. In view of the series expansion of sin, and since $R_n \to \infty$, we must have $R_n \sin(M/R_n) \ge M/2$ for n large enough, and we are done.

Thus, applying Proposition 3.1 again, we see that if $\Gamma_n \to \Gamma_\infty$, then $\mathcal{F}_n = \varphi(\Gamma_n) \to \Gamma_\infty$, hence $\mathcal{F}_\infty = \Gamma_\infty$.

All in all, we have $G_{\infty} = \psi(\Gamma_{\infty})$, and this completes the proof of Theorem 3.3.

Theorem 3.8. Let G_n as above.

Suppose that $R_{\infty} < \infty$. Then the geometric limit of G_n is the subgroup

$$G_{\infty} = \left\{ H_{((\zeta_1)_{\infty}, (\xi_1)_{\infty}), ((\zeta_2)_{\infty}, (\xi_2)_{\infty}), a}; \ a \in \Xi_{\infty} \right\}$$

Proof. We leave to the reader to check that we can apply the Reduction Lemma as before, with $\psi_n : \mathbb{C}^* \to \mathrm{PSL}_2(\mathbb{C})$ defined by

$$z \mapsto z^{-1/2} \begin{pmatrix} 1 + (z-1)R_n e^{i\omega_n}(\zeta_2)_n(\xi_1)_n & (z-1)R_n e^{i\omega_n}(\zeta_1)_n(\zeta_2)_n \\ -(z-1)R_n e^{i\omega_n}(\xi_1)_n(\xi_2)_n & 1 - (z-1)R_n e^{i\omega_n}(\zeta_1)_n(\xi_2)_n \end{pmatrix}$$

and $\psi_{\infty} : \mathbb{C}^* \to \mathrm{PSL}_2(\mathbb{C})$ by

$$z \mapsto z^{-1/2} \begin{pmatrix} 1 + (z-1)R_n e^{i\omega_{\infty}}(\zeta_2)_{\infty}(\xi_1)_{\infty} & (z-1)R_n e^{i\omega_{\infty}}(\zeta_1)_{\infty}(\zeta_2)_{\infty} \\ -(z-1)R_n e^{i\omega_{\infty}}(\xi_1)_{\infty}(\xi_2)_{\infty} & 1 - (z-1)R_n e^{i\omega_{\infty}}(\zeta_1)_{\infty}(\xi_2)_{\infty} \end{pmatrix}$$

We can therefore conclude that since Ξ_n converges to Ξ_∞ , $G_n = \psi_n(\Xi_n)$ converges to $\psi(\Xi_\infty)$; thus $G_\infty = \psi(\Xi_\infty)$, and we are done.

3.2 Geometric view of R_n and ω_n

Let us give geometric interpretations for R and ω , defined as above by

$$Re^{i\omega} = \frac{1}{\zeta_2\xi_1 - \zeta_1\xi_2}$$

where $(\zeta_1, \xi_1), (\zeta_2, \xi_2) \in \mathbb{D}^+$. We already saw in Subsection 2.3 that $\zeta_2 \xi_1 - \zeta_1 \xi_2$ can be interpreted as a square rooted discriminant in a model of \mathbb{CP}^2 .

Lemma 3.9. *R* is the inverse of the spherical distance between $[\zeta_1 : \xi_1]$ and $[\zeta_2 : \xi_2] \in \mathbb{CP}^1$. More precisely, $1/R = |\zeta_2\xi_1 - \zeta_1\xi_2|$ is equal to the distance, in $\mathbb{R}^3 = \mathbb{C} \times \mathbb{R}$, between the respective stereographic projections of (ζ_1, ξ_1) and $(\zeta_2, \xi_2) \in \mathbb{D}^+$ on the sphere S^2 of center (0, 1/2) and radius 1/2. *Proof.* Recall from Remark 2.1 that the stereographic projection of \mathbb{D}^+ onto $S^2 \setminus S$ is given by

$$(\zeta,\xi) \mapsto (\zeta\xi,\xi^2)$$

Now, using that $|\zeta_i|^2 = 1 - \xi_i^2$, it is a straightforward computation to show that

$$|\zeta_2\xi_1 - \zeta_1\xi_2|^2 = |\zeta_2\xi_2 - \zeta_1\xi_1|^2 + (\xi_1^2 - \xi_2^2)^2.$$

Lemma 3.10. ω is the opposite of the angle between $[\zeta_1 : \xi_1]$ and $[\zeta_2 : \xi_2] \in \mathbb{CP}^1$. More precisely, $-\omega = \operatorname{Arg}(\zeta_2\xi_1 - \zeta_1\xi_2)$ is equal to the argument, in $\mathbb{C} \times \{1\} \equiv \mathbb{C}$, between the respective stereographic projections of (ζ_1, ξ_1) and $(\zeta_2, \xi_2) \in \mathbb{D}^+$ on the horizontal plane passing through N = (0, 1).

Proof. Since multiplying a number by a positive real does not change the argument,

$$-\omega = \operatorname{Arg}(\zeta_2 \xi_1 - \zeta_1 \xi_2) = \operatorname{Arg}(\zeta_2 / \xi_2 - \zeta_1 / \xi_1).$$

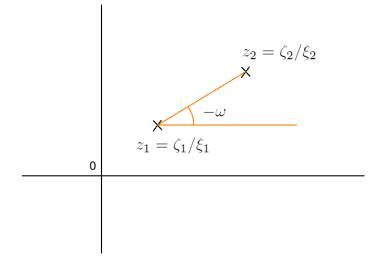


Figure 2: $-\omega$ as an angle in $\mathbb{C} \times \{1\}$.

3.3 Geometric limits seen with cylinders

We would like now to give a geometric interpretation of Theorem 3.3. Let (G_n) be a sequence of non-trivial non-parabolic closed abelian subgroups of $PSL_2(\mathbb{C})$ as above. Recall notations for $((\zeta_1)_n, (\xi_1)_n), ((\zeta_2)_n, (\xi_2)_n) \in \overline{\mathbb{D}^+}, R_n \ge 1, \omega_n \in [0, 2\pi]$. Assuming here that $R_n \to \infty$, i.e. that the distance between the fixed points $[(\zeta_1)_n : (\xi_1)_n], [(\zeta_2)_n : (\xi_2)_n] \in \mathbb{CP}^1$ of G_n tends to 0, recall the notation $\Gamma_n = R_n \operatorname{Log}(\Xi_n)$ with Ξ_n the multiplicative group of rotation/complex translation quantities of elements of G_n (see beginning of Section 3).

For all n, Γ_n is a subgroup of \mathbb{C} containing $2i\pi R_n$. Equivalently, $\Gamma_n/2i\pi R_n\mathbb{Z}$ is a subgroup of $\mathbb{C}/2i\pi R_n\mathbb{Z}$, which is a cylinder. Let us view this cylinder in $\mathbb{R}^3 = \mathbb{C} \times \mathbb{R}$ as being the cylinder with circumference $2i\pi R_n$ (i.e. radius R_n) and with center line of equation

$$\{(z,t) \in \mathbb{C} \times \mathbb{R}; \operatorname{Im}(z) = 0 \text{ and } t = R_n\}$$

This cyclinder intersects the plane $\mathbb{C} \times \{0\}$ in the line $\{\operatorname{Im}(z) = 0 \text{ and } t = 0\}$.

Otherwise put, this cyclinder is the image of \mathbb{C} under the map

$$\mathbb{C} \to \mathbb{C} \times \mathbb{R}$$
$$x + iy \mapsto (x + iR_n \sin y, R_n(1 - \cos y))$$

Better yet, imagine this cylinder as being rotated by an angle ω_n , as in the following drawing, Figure 3. For notational convenience, let us note this cylinder C_n .

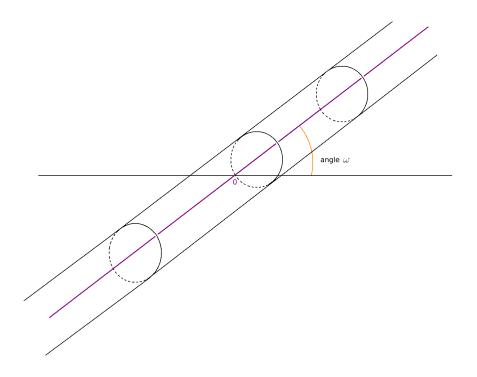


Figure 3: Cylinder C_n associated to G_n , with in purple the line corresponding to the intersection of C_n with the plane $\mathbb{C} \times \{0\}$.

Now when $n \to \infty$, $R_n \to \infty$ also, i.e. the cylinders C_n become wider and wider; therefore (C_n) converges, for the Hausdorff topology of \mathbb{R}^3 , to the plane $\mathbb{C} \times \{0\}$.

The last step of the description is to draw for all n the subgroup $\Gamma_n/2i\pi R_n\mathbb{Z}$ on C_n , simply as the image of Γ_n under the map

$$\mathbb{C} \to \mathbb{C} \times \mathbb{R}$$
$$x + iy \mapsto (e^{i\omega_n}(x + iR_n \sin y), R_n(1 - \cos y))$$

As $n \to \infty$ and the cylinders C_n become wider and wider, these images look more and

more like a closed subgroup of $\mathbb{C} \times \{0\}$, that we recognize to be $e^{i\omega_{\infty}}\Gamma_{\infty}$. Finally, plug the values of this subgroup $e^{i\omega_{\infty}}\Gamma_{\infty} \subset \mathbb{C}$ in the matrix representation so that we obtain

$$\left\{ \begin{pmatrix} 1+\rho\,\zeta_{\infty}\xi_{\infty} & \rho\,\zeta_{\infty}^{2} \\ -\rho\xi_{\infty}^{2} & 1-\rho\,\zeta_{\infty}\xi_{\infty} \end{pmatrix}; \ \rho \in e^{i\omega_{\infty}}\Gamma_{\infty} \right\}$$

which is the geometric limit G_{∞} of G_n .

4 Case $R_{\infty} < \infty$: the Chabauty space of \mathbb{C}^*

In this section, we study the space $\mathcal{C}(\mathbb{C}^*)$ of all closed subgroups of the multiplicative group \mathbb{C}^* in the Chabauty topology. This is justified by the reducing argument Theorem 3.8.

Note that \mathbb{C}^* is a conformal annulus with infinite modulus, hence there is a conformal isomorphism (namely the logarithm function) between \mathbb{C}^* and $\mathbb{C}/2i\pi\mathbb{Z}$. It induces a homeomorphism between $\mathcal{C}(\mathbb{C}^*)$ and $\mathcal{C}(\mathbb{C}/2i\pi\mathbb{Z})$. Considering the natural covering map $\pi : \mathbb{C} \to \mathbb{C}/2i\pi\mathbb{Z}$, we can identify $\mathcal{C}(\mathbb{C}/2i\pi\mathbb{Z})$ and the space $\mathbf{W}(2\pi) \subset \mathcal{C}(\mathbb{C})$ of closed subgroups of \mathbb{C} that contain $2i\pi$, so that studying $\mathcal{C}(\mathbb{C}^*)$ is equivalent to studying $\mathbf{W}(2\pi)$ in the geometric topology.

The reason why we prefer to work with $\mathbf{W}(2\pi)$ instead of $\mathcal{C}(\mathbb{C}^*)$ is twofold. First, powers of an element $z \in \mathbb{C}^*$ all lie in some logarithmic spiral; as a contrast, multiples of an element $z \in \mathbb{C}$ lie in a line; thus it is in general easier to visualize geometric behaviors in the latter space than in the former. Second, and more importantly, some of the result in this section can be directly transposed in the context of Theorem 3.3. Thus, let us introduce the following definition, where we think of l to be $2\pi R_n$, with R_n the inverse of the spherical distance between to points of \mathbb{CP}^1 (see Subsection 3.3).

Definition 4.1. For every l > 0, define $\mathbf{W}(l)$ to be the space of all closed subgroups of \mathbb{C} that contain li. $\mathbf{W}(l)$ is equipped with the Chabauty topology.

Using this notation, and in view of Theorems 3.3 and 3.8, let us spell out what questions we wish to answer.

Question 4.2. For a fixed l (for instance $l = 2\pi$), what is the space of geometric limits of sequences of elements of $\mathbf{W}(l)$? Equivalently, what is the Chabauty space $\mathcal{C}(\mathbb{C}^*)$ of \mathbb{C}^* ?

Question 4.3. What is the space of geometric limits of sequences (Γ_n) , with $\Gamma_n \in \mathbf{W}(l_n) \subset \mathcal{C}(\mathbb{C})$ for all n, and with $l_n \to \infty$?

Question 4.2 will be answered shortly. We would like to point out that the description in Subsection 4.1 is already known, and can be found in [Bac11]. We include a proof performed in our "linearized" context, both for making the present paper self-contained, and because we believe it is enlightenning for answering Question 4.3. Pictures in Subsection 4.2 are new.

4.1 W(l)

Recall that any closed subgroup of \mathbb{C} is isomorphic to exactly one of the following groups: {0}, \mathbb{Z} , \mathbb{Z}^2 , \mathbb{R} , $\mathbb{Z} \times \mathbb{R}$, \mathbb{C} .

Lemma 4.4. Let l > 0. The followings are all the closed subgroups of \mathbb{C} containing l.

- $A^{l/m} := (l/m)i\mathbb{Z}$ for some $m \in \mathbb{N}$,
- $B_z^{l/m} := z\mathbb{Z} + (l/m)i\mathbb{Z}$ for some $m \in \mathbb{N}$ and for $z \in \mathbb{C}$ with $\operatorname{Re}(z) > 0$ and $\operatorname{Im}(z) \in [0, l/m]$,
- $C_x := x\mathbb{Z} + i\mathbb{R}$ for x > 0,

- $D_t^{l/m} := (l/m)i\mathbb{Z} + (1+it)\mathbb{R}$ with $t \in \mathbb{R}$ and $m \in \mathbb{N}$.
- $A^0 = C_\infty := i\mathbb{R},$
- $C_0 := \mathbb{C}$,

Proof. Let Γ be a closed subgroup of \mathbb{C} containing il, i.e. $\Gamma \in \mathbf{W}(l)$. Then Γ contains A^l . Therefore if Γ is discrete, it must contain $A^{l/m}$ for some maximal m; if Γ is isomorphic to \mathbb{R} , it must be $C_{\infty} = i\mathbb{R}$.

Also, if Γ is a lattice containing $A^{l/m}$ for a maximal m, it must be of the form $B_z^{l/m}$ for z verifying $\operatorname{Re}(z) > 0$ and $\operatorname{Im}(z) \in [0, l/m]$.

Thus, suppose Γ is isomorphic to $\mathbb{R} \times \mathbb{Z}$. There are two cases.

Case 1: $A^{l/m}$ is the \mathbb{Z} part. Then Γ , as a set, is the union of parallel lines of finite slope t passing through the points of $A^{l/m}$. Thus Γ is $D_t^{l/m}$.

Case 2: $A^{l/m}$ is contained in the \mathbb{R} part. Then Γ contains C_{∞} and is the union of vertical lines equally spaced in the horizontal direction. Hence $\Gamma = C_x$ for some x > 0.

Otherwise, $\Gamma = \mathbb{C}$.

Remark 4.5. Let G be a non-trivial non-parabolic closed abelian subgroup of $PSL_2(\mathbb{C})$; let Ξ_n be the multiplicative group of rotation/complex translation quantities of elements of G, and let $\Gamma = R \log \Xi$ (see beginning of Section 3 for notations). Exactly one of the following holds, with $l = 2\pi R$ throughout:

- $\Gamma = A^{l/m}$ if G is generated by an elliptic element of order m,
- Γ is some B^{l/m}_z if G is generated by an elliptic element of order m and a non-trivial hyperbolic element; these two generators need to have the same fixed points in CP¹ in order for G to be abelian.
- Γ is some C_x if G contains every elliptic element fixing the same two points in \mathbb{CP}^1 , and G contains a non-trivial hyperbolic element fixing these same two points.
- Γ is some $D_t^{l/m}$ if G contains exactly m elliptic elements, and has exactly m connected components homeomorphic to \mathbb{R} . Otherwise put, Ξ is a m-branched logarithmic spiral.
- $\Gamma = i\mathbb{R}$ if G consists of every elliptic elements fixing the same fixed points,
- $\Gamma = \mathbb{C}$ if G contains every elliptic and hyperbolic elements fixing the same fixed points.

Lemmas 4.6 and 4.7 below answer Question 4.2, with $l = 2\pi$.

Lemma 4.6. In the Chabauty topology, we have the following convergence results.

•
$$A^{2\pi/m_n} \rightarrow \begin{cases} A^0 = i\mathbb{R} \text{ if } m_n \rightarrow \infty \\ A^{2\pi/m} \text{ if } m_n \rightarrow m \in \mathbb{N} \end{cases}$$

• $B^{2\pi/m_n}_{z_n} \rightarrow \begin{cases} C_x \text{ if } m_n \rightarrow \infty \text{ and } \operatorname{Re}(z_n) \rightarrow x \\ A^{2\pi/m} \text{ if } m_n \rightarrow m \in \mathbb{N} \text{ and } \operatorname{Re}(z_n) \rightarrow \infty \\ B^{2\pi/m}_z \text{ if } m_n \rightarrow m \in \mathbb{N} \text{ and } z_n \rightarrow z \text{ with } \operatorname{Re}(z) \in (0, \infty) \end{cases}$

•
$$C_{x_n} \rightarrow \begin{cases} C_0 = \mathbb{C} & \text{if } x_n \to 0 \\ C_{\infty} = i\mathbb{R} & \text{if } x_n \to \infty \\ C_x & \text{if } x_n \to x \in (0, \infty) \end{cases}$$

• $D_{t_n}^{2\pi/m_n} \rightarrow \begin{cases} \mathbb{C} & \text{if } m_n \to \infty \text{ or } t_n \to \pm \infty \\ D_t^{2\pi/m} & \text{if } t_n \to t \in \mathbb{R} \text{ and } m_n \to m \in \mathbb{N} \end{cases}$

Proof. The proofs of these assertions are either easier than or similar to the proof of Lemma 4.7 below; they are therefore left to the reader to check. \square

Lemma 4.7. Let $(z_n = x_n + 2i\pi\theta_n)$ be a converging sequence of complex numbers, with $x_n > 0, x_n \to 0, \theta_n \in [0,1], \theta_n \to \theta$. If θ is rationnal, say $\theta = p/q$ with p, q coprime positive integers, define for all n t_n to be the slope of the line passing through 0 and $qz_n - 2i\pi p$, i.e.

$$t_n = \frac{2\pi}{x_n}(\theta_n - \theta)$$

Then the limit in the Chabauty topology of the sequence $B_{z_n}^{2\pi/m}$ is

$$\begin{cases} D_t^{2\pi/\operatorname{lcm}(m,q)} & \text{if } t_n \to t \in \mathbb{R} \\ \mathbb{C} & \text{if } t_n \to \pm \infty \end{cases}$$

If θ is irrationnal then $B_{z_n}^{2\pi/m} \to \mathbb{C}$.

Proof. The case where θ is irrationnal is immediate; let us suppose that $\theta \in \mathbb{Q}$. Note, just by drawing all lines of slope t_n passing through points of $B_{z_n}^{2\pi/m}$, that $B_{z_n}^{2\pi/m} \subset D_{t_n}^{2\pi/\operatorname{lcm}(m,q)}$. Moreover, a closer look on the intersection between all those lines and the imaginary axis $i\mathbb{R}$ shows that on every line of $D_{t_n}^{2\pi/\frac{mq}{\operatorname{gcd}(pm,q)}}$ there is actually at least one point of $B_{z_n}^{2\pi/m}$, as soon as θ_n is close enough to θ . Since p and q are coprime, $\frac{mq}{\gcd(pm,q)} = \operatorname{lcm}(m,q)$, thus there is at least one point of $B_{z_n}^{2\pi/m}$ on each line of $D_{t_n}^{2\pi/\operatorname{lcm}(m,q)}$.

Finally, since $x_n \to 0$, we can find for every $\epsilon > 0$ an integer N large enough so that for all $n \ge N$, $B_{z_n}^{2\pi/m} \epsilon$ -fills $D_{t_n}^{2\pi/\text{lcm}(m,q)}$ (i.e. every point of $D_{t_n}^{2\pi/\text{lcm}(m,q)}$ is at distance at most ϵ of a point of $B_{z_n}^{2\pi/m}$). Therefore the Hausdorff distance between $B_{z_n}^{2\pi/m}$ and $D_{t_n}^{2\pi/lcm(m,q)}$ tends to zero, and we are done.

Pictures for the Chabauty space of \mathbb{C}^* 4.2

Let us interpret the results of Subsection 4.1 geometrically.

First, let us describe the space of subgroups $D_t^{2\pi/m}$, for $m \in \mathbb{N}$ and $t \in [-\infty, \infty]$. By Lemma 4.6, $D_t^{2\pi/m} \to \mathbb{C}$ for any *m* if $t \to \pm \infty$. Thus we get a bouquet of circles; one circle for each $m \in \mathbb{N}$, the wedge point corresponding to the total subgroup \mathbb{C} . We also know that when $m \to \infty$, $D_t^{2\pi/m} \to \mathbb{C}$ for any t. Thus when we increase m, the corresponding circle in the bouquet shrinks down to the wedge point. We call this space the D-bouquet. See Figure 4 below.

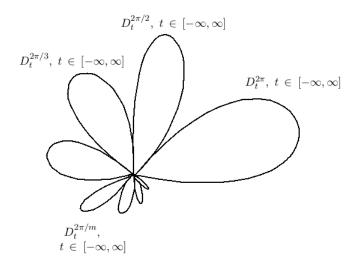


Figure 4: The *D*-bouquet, a bouquet of circles; the wedge point represents the total subgroup $\mathbb{C}.$

Now set $m \in \mathbb{N}$ to be fixed. We would like to see how the closure of the space of subgroups $B_z^{2\pi/m}$ looks like, for z verifying $\operatorname{Re}(z) > 0$ and $\operatorname{Im}(z) \in [0, 2\pi/m]$.

But since two subgroups $B_z^{2\pi/m}$, $B_{z'}^{2\pi/m}$ for z, z' as above, are the same if and only if $z = z' \mod 2i\pi/m$, the space of $B_z^{2\pi/m}$, s is the cylinder

$$\{z = x + iy; \ x > 0, \ y \in [0, 2\pi/m]\} / (x \sim x + 2i\pi/m).$$

By Lemma 4.6, if $x \to \infty$, then $B_z^{2\pi/m} \to A_m$ in the Chabauty topology. Therefore the space becomes a cone in the right direction. The identification of the other end is more complicated. Say $x \to 0$ and $y \to 2\pi\theta$ with $\theta \in [0, 2\pi/m]$. By Lemma 4.7, there are two cases to consider.

Case 1: θ is irrational. Then $B_z^{2\pi/m}$ converges to \mathbb{C} . Case 2: θ is rational, say $\theta = p/q$. Then $B_z^{2\pi/m} \to D_t^{2\pi/\text{lcm}(m,q)}$ where $t = \lim \frac{2\pi}{x_n} (\theta_n - \theta)$. For p and q fixed, every possible limit for t is possible; hence we have to blow up the point $0 + 2i\pi p/q$ at the left of the cylinder to a segment corresponding to $D_t^{2\pi/\operatorname{lcm}(m,q)}$ with $t \in [-\infty,\infty]$. Now since $D_{\pm\infty}^{2\pi/\operatorname{lcm}(m,q)} = \mathbb{C}$, we still have to pinch the endpoints of that segment to a point, as in Figure 5 below.

Therefore the left end of the cylinder, where x = 0, is glued to D-bouquet, in such a way that all points $2i\pi\theta$ with θ irrational are collapsed to the wedge point of the bouquet, and the other points are blown up to some circles of the bouquet.

Note that $\theta_1 = p_1/q_1$ and $\theta_2 = p_2/q_2$ are blown up to the same circle, as long as $lcm(m,q_1) = lcm(m,q_2)$. Thus if m = 1, then this end is exactly the D-bouquet; but whenever m > 1, the end is glued to a proper subbouquet, containing only petals of index in $m\mathbb{N}$.

We call the resulting space the *m*th layer, noted L_m .

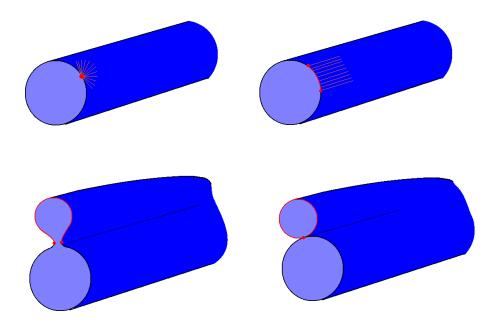


Figure 5: At the left of the cylinder, each point $2i\pi\theta$ with θ rational is blown-up to a circle, resulting from a pinching. First step: $2i\pi\theta$ (in red in the first picture) is blown-up to a segment (in red in the second picture). In orange, each ray represents a locus of constant slope t_n (see Lemma 4.7 for notations). Second step: force the end-points of this segment to get closer and closer together (third picture) until the pinching (last picture).

We can now collect every result of Lemmas 4.6 and 4.7 into a global picture for the Chabauty space of \mathbb{C}^* , $\mathbf{W}(2\pi) = \mathcal{C}(\mathbb{C}^*)$ (see Figure 6).

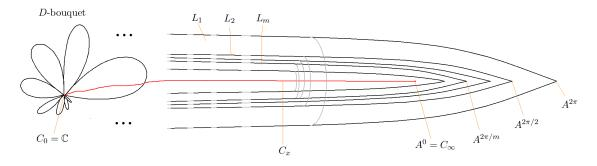


Figure 6: The Chabauty space of \mathbb{C}^*

5 Case $R_{\infty} < \infty$: how the non-parabolic subgroups accumulate onto \mathbf{P}_2

In the previous section, we studied the Chabauty space of \mathbb{C}^* , $\mathcal{C}(\mathbb{C}^*) = \mathbf{W}(2\pi)$ (see Definition 4.1); along with Theorem 3.8, this describes the geometric limits of non-trivial non-parabolic closed abelian subgroups of $\mathrm{PSL}_2(\mathbb{C})$, in the case where the limit is non-parabolic; using the notation developed in Section 3.1, this means $R_{\infty} < \infty$.

Let us now study the case where the limit is parabolic, i.e. $R_{\infty} = \infty$. In view of Theorem 3.3, we only need to describe the limits of sequences of closed subgroups Γ_n of \mathbb{C} such that $\Gamma_n \in \mathbf{W}(2\pi R_n)$ for all n, with $R_n \to \infty$. This was the content of Question 4.3.

Geometrically, $R_n \to \infty$ is classically viewed with an invariant cone getting wider and wider. This view is due to Jorgensen, and is very well-explained in the lecture note of Jeff Brock (p.2 of [Bro07]). Alternatively, we explained in Subsection 3.3 how to see it with cylinders $\mathbb{C}/2i\pi R_n\mathbb{Z}$ accumulating onto a plane.

5.1 Some easy cases

Let Γ_n be a sequence of closed subgroups of \mathbb{C} as above, i.e. such that $\Gamma_n \in \mathbf{W}(2\pi R_n)$ for all n. If $i\mathbb{R} \subset \Gamma_n$, define $l_n = 1/n$. Else, let m_n to be the maximal integer such that $2i\pi R_n/m_n \in \Gamma_n$, and define $l_n = 2i\pi R_n/m_n$. Note that $\Gamma_n \in \mathbf{W}(l_n)$ for all n; we will always assume that the sequence (l_n) converges in $[0, \infty]$, by extracting a subsequence if necessary.

Let us first deal with the case $l_n \to 0$. For all n, define $p(\Gamma_n) \subset \mathbb{R}$ to be the projection of Γ_n to \mathbb{R} by $[z \mapsto \operatorname{Re}(z)]$. It is a closed subgroup of \mathbb{R} , with

- $p(\Gamma_n) = \{0\}$ if $\Gamma_n = A^{l_n}$ or $\Gamma = i\mathbb{R}$,
- $p(\Gamma_n) = x\mathbb{Z}$ if $\Gamma_n = B_z^{l_n}$ with $\operatorname{Re}(z) = x$ or $\Gamma = C_x$,
- $p(\Gamma_n) = \mathbb{R}$ if $\Gamma_n = D_t^{l_n}$ for some $t \in \mathbb{R}$ or $\Gamma = \mathbb{C}$.

See Lemma 4.4 for notations.

Lemma 5.1. Let Γ_n as above; suppose $l_n \to 0$. Then if $p(\Gamma_n)$ converge in $\mathcal{C}(\mathbb{R})$ to a closed subgroup K, then Γ_n converges in $\mathcal{C}(\mathbb{C})$ to $H + i\mathbb{R}$.

Proof. This is easy and straightforward.

Let us now see the case $l_n \to l$ with $l \in (0, \infty)$.

Lemma 5.2. Let Γ_n as above; suppose $l_n \to l$ with $l \in (0, \infty)$. Define $\widetilde{\Gamma}_n = \frac{l}{l_n} \Gamma_n$. Then Γ_n and $\widetilde{\Gamma}_n$ have the same limit, (Γ_n) converges.

Proof. This is an easy application of Proposition 3.1.

Thus by Lemmas 4.6 and 4.7, where the results are shown for $l = 2\pi$, we are done in the case $l_n \rightarrow l$.

The following lemma deals with the easy convergence results in the case $l_n \to \infty$.

Lemma 5.3. In the Chabauty topology, we have the following convergence results, for $l_n \rightarrow \infty$ throughout.

•
$$A^{l_n} \to \{0\}$$

• $B^{l_n}_{z_n} \to \begin{cases} \{0\} \text{ if } \operatorname{Re}(z_n) \to \infty \\ (x+iy)\mathbb{Z} \text{ if } \mathbb{R}(z_n) \to x \text{ with } x > 0, \text{ and } \widetilde{y_n} \to y \\ where \ \widetilde{y_n} \text{ is the representative of } \operatorname{Im}(z_n) \mod il_n \text{ in } (-l_n/2, l_n/2] \\ \{0\} \text{ if } \operatorname{Re}(z_n) \to x \text{ with } x > 0 \text{ and } \widetilde{y_n} \to \pm \infty \end{cases}$

• $C_{x_n} \to C_x$ if $x_n \to x \in [0,\infty]$

•
$$D_{t_n}^{l_n} \to \begin{cases} (1+it)\mathbb{R} \ if \ t_n \to t \in \mathbb{R} \\ C_x \ if \ t_n \to \pm \infty \ and \ \frac{|l_n|}{|t_n|} \to x \in [0,\infty] \end{cases}$$

Proof. The proofs of these assertions are elementary, and left to the reader to check. \Box

The last remaining case, namely the case $\Gamma_n = B_{z_n}^{l_n}$ with $l_n \to \infty$ and $\operatorname{Re}(z_n) \to 0$, will be studied separately in Subsection 5.2 below. Note that, in view of Proposition 3.1 and Remark 4.5, understanding the convergence of Γ_n in this special case is the same as understanding the convergence of sequences of closed abelian subgroups G_n generated by an elliptic element of order m_n (this condition being vacuous for $m_n = 1$) and a non-trivial hyperbolic element, and such that $R_n/m_n \to \infty$. In particular, Subsection 5.2 describes all possible geometric limits of sequences of cyclic groups of $\operatorname{PSL}_2(\mathbb{C})$ generated by one hyperbolic element, and converging to a parabolic group.

5.2 Remaining case

We will now study the convergence of lattices $\Gamma_n \subset \mathbb{C}$ of the form

$$\Gamma_n = \langle il_n, x_n + i\theta l_n \rangle$$

with $l_n > 0$, $x_n > 0$ and $\theta \in [0, 1]$, in the case where $l_n \to \infty$ and $x_n \to 0$.

Taking extractions if necessary, we can assume that $\theta_n \to \theta_\infty \in [0, 1]$.

The strategy to describe the explicit limit of a sequence (Γ_n) as above will be to replace the generators $(il_n, x_n + i\theta l_n)$ by a "better" pair of generators, "better" here meaning roughly "closer to the origin". The intuition is that while il_n and $x_n + i\theta l_n$ converge/diverge possibly in very different speeds, linear combinations of these generators may very well end up close to the origin. Better generators will prevent this enrichment behavior to happen.

This is where the continued fractions enter to the picture. Continued fractions appear in various parts of Mathematics in very interesting ways. The note [Hat] by Allen Hatcher, cited as reference, will not be used directly; nevertheless, we recommand it, and we believe that much insight can be gained through this geometry-flavoured exposition of continued fraction, using the Farey diagram. Anything we need in the following is presented now.

5.2.1 Continued fractions

Recall that any number $\theta \in \mathbb{R}$ can be written as

$$\theta = \alpha_0 + \frac{1}{\alpha_1 + \frac{1}{\alpha_2 + \frac{1}{\alpha_3 + \dots}}}$$

with $\alpha_0 \in \mathbb{Z}$ and $\alpha_i \geq 1$ for $i \geq 1$.

Such expansions are finite for rational numbers, and infinite for irrational numbers. We use the following more compact notation:

$$\theta = [\alpha_0; \alpha_1, \alpha_2, \alpha_3, \ldots]$$

Recall that for j less than the length of the expansion in continued fraction of θ (this condition being vacuous for θ irrational), the jth convergent

$$\frac{p_j}{q_j} = [\alpha_0; \alpha_1, \alpha_2, \dots, \alpha_j]$$

with p_j , q_j coprime, verify the following properties.

Lemma 5.4. By convention, $p_{-1} = 1$, $p_0 = \alpha_0$, $q_{-1} = 0$, $q_0 = 1$. For all $j \ge 1$,

- $p_j = \alpha_j p_{j-1} + p_{j-2}, \ q_j = \alpha_j q_{j-1} + q_{j-2},$
- $q_{j+1}p_j q_jp_{j+1} = (-1)^j$,
- p_i/q_i alternates around θ . More precisely, $sign(\theta p_n/q_n) = (-1)^n$.

•
$$|\theta - p_j/q_j| < 1/q_j q_{j+1} < 1/q_j^2$$

The following proposition is folklore, but it is usually stated in a weaker version; thus we reproved it here.

Proposition 5.5. Let $\theta \in \mathbb{R}$. The denominators q_j of the convergents of θ are those integers minimizing

$$a\mapsto \inf_{p\in\mathbb{Z}}|a\theta-p|$$

amongst smaller positive integers. More precisely, if we define a non-increasing non-negative map f by

$$f: a \mapsto \inf_{1 \le i \le a} \inf_{p \in \mathbb{Z}} |i\theta - p|$$

and by $f(0) = \infty$, then the set $\{a \ge 1; f(a) < f(a-1)\}$ is precisely $\{q_j; j \in \mathbb{N}\}$.

Proof. Define an extraction (b_j) such that $\{a \ge 1; f(a) < f(a-1)\} = \{b_j; j \in \mathbb{N}\}$. The purpose is here to prove that $(b_j) = (q_j)$ as a sequence. Let us begin by an easy lemma.

Lemma 5.6. If two coprime positive integers p and q verify $|\theta - p/q| < 1/q^2$, then the two lowest values of

$$a\mapsto \inf_{p\in\mathbb{Z}}|a\theta-p|$$

for $a \in \{1, \ldots, q\}$ are obtained for a = q and for $a = a_0 \in \{1, \ldots, q-1\}$ defined by

$$a_0 p = -\operatorname{sign}(\theta - p/q) \mod q$$

Proof. This lemma should be clear, when thinking about the forward orbit of θ in $S^1 = \mathbb{R}/\mathbb{Z}$.

Now combining Lemmas 5.4 and 5.6, we conclude that each q_j is in $\{b_j; j \in \mathbb{N}\}$; moreover, the definition of a_0 in Lemma 5.6 implies that for all j the largest b_k such that $b_k < q_j$ must be q_{j-1} . Since $q_0 = 1$, we are done.

5.2.2 Applications

Recall the previous notations $\Gamma_n = \langle il_n, x_n + i\theta l_n \rangle$ with $l_n > 0, x_n > 0, \theta \in [0, 1], l_n \to \infty, x_n \to 0$ and $\theta_n \to \theta_\infty \in [0, 1]$. Let

$$\theta_n = [0; \alpha_{n,1}, \ldots, \alpha_{n,j}, \ldots]$$

be the continued fraction expansion of θ_n .

Define for all integers n and j

$$u_{n,j} = q_{n,j}x_n + il_n(q_{n,j}\theta_n - p_{n,j})$$

Note that we always have $\Gamma_n = \langle u_{n,j}, u_{n,j+1} \rangle$, since the imaginary part of $u_{n,j}$ and $u_{n,j+1}$ are of opposite sign, and since the interior of the non-degenerate triangle constituted by these two points and 0 has no element of Γ_n .

As a first easy consequence of Subsection 5.2.1, we have the following:

Lemma 5.7. If for some sequence $(n \mapsto j_n)$, we have $u_{n,j_n} \to u_\infty$ and $u_{n,j_n+1} \to v_\infty$, with

$$0 < \operatorname{Re}(u_{\infty}) < \operatorname{Re}(v_{\infty}) < \infty,$$

$$0 < |\operatorname{Im}(v_{\infty})| < |\operatorname{Im}(u_{\infty})| < \infty$$

then Γ_n converges for the Chabauty topology to $\Gamma_{\infty} = \langle u_{\infty}, v_{\infty} \rangle$.

Proof. This is immediate, since u_{n,j_n} and u_{n,j_n+1} always generate Γ_n , and converge to \mathbb{R} -linearly independent vectors u_{∞}, v_{∞} .

At this point, it does not seem that the way we expressed Γ_n using the continued fraction expansion of θ_n is by any mean more concrete that the use of the Weierstrass elliptic function in [HP79].

Contrary to this appearence, the two following lemmas show that a lot of the properties of the pair $(u_{n,j}, u_{n,j+1})$ can be "read" in the continued fraction expansion of θ_n .

Lemma 5.8. As above, let

$$\theta_n = [0; \alpha_{n,1}, \dots, \alpha_{n,j}, \dots]$$

be the continued fraction expansion of θ_n . Also, choose a sequence $(n \mapsto j_n)$.

Then, $\rho_n = \frac{\mathring{\operatorname{Re}}(u_{n,j_n+1})}{\operatorname{Re}(u_{n,j_n})}$ has continued fraction expansion

$$\rho_n = [\alpha_{n,j_n+1}; \alpha_{n,j_n}, \alpha_{n,j_n-1}, \dots, \alpha_{n,1}]$$

and $\eta_n = \left| \frac{\operatorname{Im}(u_{n,j_n+1})}{\operatorname{Im}(u_{n,j_n})} \right|$ has continued fraction expansion $\eta_n = [0; \alpha_{n,j_n+2}; \alpha_{n,j_n+3}, \ldots].$

In other words, ρ_n is obtained by reading the continued fraction of θ_n backwards, starting at the index $j_n + 1$, and η_n is obtained by reading the continued fraction of θ_n forwards, starting at the index $j_n + 2$.

Proof. The first assertion is proven by a simple induction on k for $\rho_{n,k+1} = q_{n,k+1}/q_{n,k}$, since $\rho_{n,1} = q_{n,1}/q_{n,0} = \alpha_{n,1}$ and

$$\rho_{n,k+1} = \frac{q_{n,k+1}}{q_{n,k}} = \frac{\alpha_{n,k+1}q_{n,k} + q_{n,k-1}}{q_{n,k}} = \alpha_{n,k+1} + \frac{1}{\rho_{n,k}}$$

Similarly for the second assertion, define for all k, $\eta_{n,k+1} = \left| \frac{q_{n,k+1}\theta_n - p_{n,k+1}}{q_{n,k}\theta_n - p_{n,k}} \right|$. Then $\eta_{n,0} = \theta_n$ and

$$\eta_{n,k+1} = -\frac{q_{n,k+1}\theta_n - p_{n,k+1}}{q_{n,k}\theta_n - p_{n,k}} = -\alpha_{n,k+1} + \frac{1}{\eta_{n,k}}$$

and we are done.

Lemma 5.9. The set of lattices of \mathbb{C} generated by a pair of vectors $u, v \in \mathbb{C}$ verifying

$$\begin{cases} 0 < \operatorname{Re}(u) < \operatorname{Re}(v), \\ 0 < |\operatorname{Im}(v)| < |\operatorname{Im}(u)|, \\ \operatorname{Im}(u) \cdot \operatorname{Im}(v) < 0, \\ \operatorname{Re}(v) / \operatorname{Re}(u) \in \mathbb{R} \setminus \mathbb{Q} \end{cases}$$

is dense in the space of closed subgroups of \mathbb{C} , for the Chabauty topology.

Proof. This follows from a standard argument, left to the reader.

The following proposition translates in the world of $PSL_2(\mathbb{C})$ as saying that we can obtain any parabolic group P as a sequence of cyclic groups H_n with hyperbolic generators. Additionally, this remains true if we ask the fixed points of H_n to converge radially. More precisely, suppose for instance that the fixed point of P is $0 \in \widehat{\mathbb{C}} \cong \mathbb{CP}^1$ and choose some preferred angle ω . Then we can find a sequence H_n converging to P with $Fix(H_n) = \{0, f_n\}$ and $\operatorname{Arg} f_n = -\omega$ for all n.

Proposition 5.10. Let Γ be any closed subgroup of \mathbb{C} , and $\theta \in [0,1)$. Then there exist sequences $l_n \to \infty$, $x_n \to 0$ and $\theta_n \to \theta \in [0,1]/(0 \sim 1)$ such that the sequence of lattices

$$\Gamma_n = \langle il_n, x_n + i\theta_n l_n \rangle$$

converges to Γ in the Chabauty topology

Proof. First assume that $\theta \in [0, 1] \setminus \mathbb{Q}$ and that Γ is generated by a pair of vectors $u, v \in \mathbb{C}$ verifying

$$\begin{cases} 0 < \operatorname{Re}(u) < \operatorname{Re}(v), \\ 0 < |\operatorname{Im}(v)| < |\operatorname{Im}(u)|, \\ \operatorname{Im}(u) \cdot \operatorname{Im}(v) < 0, \\ \operatorname{Re}(v) / \operatorname{Re}(u) \in \mathbb{R} \setminus \mathbb{Q} \end{cases}$$

Define $\rho = \operatorname{Re}(v) / \operatorname{Re}(u)$ and $\eta = |\operatorname{Im}(v) / \operatorname{Im}(u)|$

Suppose for instance that Im(u) > 0, the case Im(u) < 0 being similar. Also, define the following continued fraction expansions:

$$\begin{cases} \theta = [0; \alpha_1, \alpha_2, \ldots] \\ \rho = [\beta_0; \beta_1, \beta_2, \ldots] \\ \eta = [0; \gamma_1, \gamma_2, \ldots] \end{cases}$$

Here by assumption, the first two expansions are infinite, $\beta_0 > 0$, and the last expansion is either finite or infinite.

For all n, let us define θ_n by its continued fraction expansion:

$$\theta_n = [0; \alpha_1, \alpha_2, \dots, \alpha_n, \beta_n, \beta_{n-1}, \dots, \beta_0, \gamma_1, \gamma_2, \dots]$$

Also, this defines some ρ_n and η_n by

$$\begin{cases} \rho_n = [\beta_0; \beta_1, \dots, \beta_n, \alpha_n, \dots, \alpha_1] \\ \eta_n = [0; \gamma_1, \gamma_2, \dots] \end{cases}$$

Define the coprime positive integers p_n and q_n such that p_n/q_n has the expansion

$$\theta_n = [0; \alpha_1, \alpha_2, \dots, \alpha_n, \beta_n, \beta_{n-1}, \dots, \beta_0]$$

Now, define x_n and l_n so that $x_nq_n = \operatorname{Re}(u)$ and $l_n(q_n\theta_n - p_n) = \operatorname{Im}(u)$. Then by Lemma 5.7, $\Gamma_n = \langle il_n, x_n + i\theta_n l_n \rangle$ converges to $\Gamma = \langle u, v \rangle$, and we are done for this case.

But now, by Lemma 5.9 and by a standard density and diagonal argument, we are done in all the remaining cases. $\hfill \Box$

Remark 5.11. We actually gave explicit generators for Γ_n only in the generic case where $\Gamma = \lim \Gamma_n$ is as in Lemma 5.7 and $\theta \notin \mathbb{Q}$. This can also be achieved for the other choices of Γ and θ by some minor changes, left to the reader.

Finally, let us describe explicitly the limit of a converging sequence Γ_n as above, using only the sequences (l_n) , (x_n) and the coefficients α_i of the expansion in continued fraction θ . Let us start with an easy lemma.

Lemma 5.12. For any n, the two minimal values of

 $j \mapsto q_{n,j}x_n + il_n(q_{n,j}\theta_n - p_{n,j})$

for the max norm

$$||x + iy||_{\infty} = \operatorname{Max}(|x|, |y|)$$

are obtained for two consecutive integers.

Proof. Since $(j \mapsto q_{n,j}x_n)$ is increasingly converging to ∞ and $(j \mapsto l_n |q_{n,j}\theta_n - p_{n,j}|)$ is decreasingly converging to 0,

$$j \mapsto \|q_{n,j}x_n + il_n(q_{n,j}\theta_n - p_{n,j})\|_{\infty}$$

is first decreasing and then increasing.

Proposition 5.13. For all n, let j_n be such that the two minimal values of

$$j \mapsto q_{n,j}x_n + il_n(q_{n,j}\theta_n - p_{n,j})$$

for the max norm are obtained for j_n and j_n+1 . Define $u_n = u_{n,j_n}$ and $v_n = u_{n,j_n+1}$; suppose for instance $\operatorname{Im}(u_n) > 0$ for all n (the case $\operatorname{Im}(u_n) > 0$ for all n is similar, and we can assume either one of the two by taking an extraction if necessary). Define $t_u = \lim \operatorname{Arg} u_n \in [0, \infty]$, $t_v = \lim \operatorname{Arg} v_n \in [-\infty, 0]$, assuming these limits exist by taking an extraction if necessary.

If t_u and t_v are neither both 0 nor both $\pm \infty$, then the limit subgroup $\Gamma_{\infty} = \lim \langle u_n, v_n \rangle$ is the one we expect, namely

$$\Gamma_{\infty} = \Gamma_u + \Gamma_v$$

with

$$\Gamma_u = \lim \langle u_n \rangle = \begin{cases} (1 + it_u) \mathbb{R} & \text{if } u_n \to 0\\ u_\infty \mathbb{Z} & \text{if } u_n \to u_\infty \in \mathbb{C}\\ \{0\} & \text{if } u_n \to \infty \end{cases}$$

and similarly for v.

If t_u and t_v are either both 0 or both $\pm \infty$, then:

- $\Gamma_{\infty} = iy\mathbb{Z} + \mathbb{R}$ if $t_u = t_v = 0$, $u_n \to 0$ and $\frac{\operatorname{Im}(u_n)}{\operatorname{Re}(u_n)}\operatorname{Re}(v_n) + |\operatorname{Im}(v_n)| \to y$,
- $\Gamma_{\infty} = x\mathbb{Z}$ if $t_u = t_v = 0$ and $u_n \to x \in \mathbb{R}, x > 0$,

•
$$\Gamma_{\infty} = x\mathbb{Z} + i\mathbb{R}$$
 if $t_u = +\infty$, $t_v = -\infty$, $v_n \to 0$ and $\operatorname{Im}(u_n) \frac{\operatorname{Re}(v_n)}{|\operatorname{Im}(v_n)|} + \operatorname{Re}(u_n) \to x$,

• $\Gamma_{\infty} = iy\mathbb{Z}$ if $t_u = +\infty$, $t_v = -\infty$ and $v_n \to -iy$, y > 0.

Proof. The first part follows easily from the minimality of the generators (u_n, v_n) . The two cases $t_u = t_v = 0$ and $t_u = +\infty$, $t_v = -\infty$ are similar; let us prove only the result for the former case.

If $t_u = t_v = 0$ and $u_n \to 0$, draw the line passing through 0 and u_n , and consider its intersection iy_n with the vertical axis. It is easy to see that $y_n = \frac{\operatorname{Im}(u_n)}{\operatorname{Re}(u_n)} \operatorname{Re}(v_n) + |\operatorname{Im}(v_n)|$, and since $u_n \to 0$ and $t_u = 0$, we conclude that $\Gamma_{\infty} = iy\mathbb{Z} + \mathbb{R}$.

If $t_u = t_v = 0$ and $u_n \to x$ with x > 0, then consider Figure 7. By the minimality of the generators (u_n, v_n) for the max norm, there can not be any element of $\Gamma_n = \langle u_n, v_n \rangle$ in the two left yellow squares. As a consequence, there can not be any element of Γ_n in any of the yellow-shaded region. Now $|\operatorname{Im}(v_n)| < \operatorname{Im}(u_n)$, so $\operatorname{Re}(v_n)$ must be bigger than the real part of the purple point, which is easily seen to be $\frac{\operatorname{Re}(u_n)}{\operatorname{Im}(u_n)}(\operatorname{Re}(u_n) - \operatorname{Im}(u_n))$. Since $u_n \to x > 0$ we conclude that $\Gamma_{\infty} = x\mathbb{Z}$, and we are done for all cases.

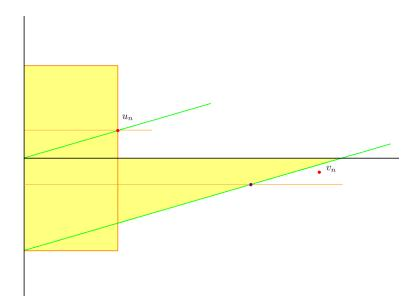


Figure 7: If $u_n \to x$ with $x \in \mathbb{R}$, x > 0, then $\operatorname{Re}(v_n) \to \infty$.

6 Local models for C_2

We would like now to provide local models for neighborhoods of elements in C_2 . Recall that the space of non-trivial non-parabolic elements of \mathbf{C}_2 is homeomorphic to $\Theta \times (\mathcal{C}(\mathbb{C}^*) \setminus 1)$ (see Proposition 2.4). Since we described geometrically $\mathcal{C}(\mathbb{C}^*)$ in Subsection 4.2, we have a clear enough picture of what a neighborhood of a non-trivial non-parabolic element of \mathbf{C}_2 looks like.

Note that as this space accumulates to \mathbf{P}_2 , we face the situation of a 6-dimensional space accumulating on another 6-dimensional space. We expect spiraling behaviors of some sort; next subsection is an attempt to make this precise.

6.1 Dichotomy of accumulation behavior

Even though it might be hard to classify all the detailed cases of accumulation behaviors in general, there is one simple nice dichotomy for the case when an *n*-dimensional space Xaccumulates to another *n*-dimensional space Y (say X, Y metric spaces). Let $p \in Y$ be a limit point of X. Then either there is a continuous path $\gamma : [0,1] \to X \cup Y$ such that $\gamma([0,1)) \subset X$ and $\gamma(1) = p \in Y$, or there is no such a path. Otherwise put, either for every neighborhood U of p in $X \cup Y$ the arcwise-connected component of U containing p contains an element of X, or for every neighborhood U of p in $X \cup Y$ the arcwise-connected component of U containing p contains no element of X. We would like to reserve the term "spiraling of X toward Y" for the latter behavior, since it is similar to $[1, \infty) \subset \mathbb{R}$ accumulating onto S^1 via $x \mapsto (1 - \frac{1}{x})e^{ix} \in \mathbb{C}$. We do not think that this terminology is standard.

Let us see an example in dimension 2 showing the two different situations. See Figure 8.

In fact, a mixture of the two behaviors shown in Figure 8 could arise. Still, the dichotomy

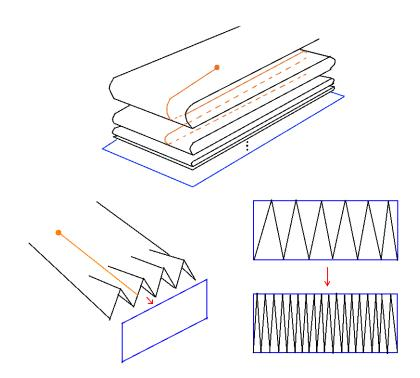


Figure 8: In both pictures, a 2-dimensional space X, in black, is accumulating onto a 2dimensional space Y, in blue. In the picture below, we only show the approximation of a pleating of one end of X. It looks like an accordion with more and more pleating. As a limit of this process, X finally accumulates onto a the square Y. The fundamental difference between these two cases is captured by the orange paths. In the first case, if you pick a point in X, represented as an orange dot in the picture, there is no finite path starting at this point and reaching Y. But such a path exists in the second case.

holds: whenever these two behaviours appear at the same time, we can find a continuous path starting at a point of X and reaching Y.

For notational convenience, define X to be the space of all non-trivial non-parabolic closed abelian subgroups of $PSL_2(\mathbb{C})$. In the following subsections, we will prove in particular the following theorem.

Theorem 6.1. Let G be a group in \mathbf{P}_2 . Then

- 1. if G is isomorphic to \mathbb{Z}^2 , then X accumulates towards G in a spiraling way.
- 2. if G is not, X accumulates toward G in a non-spiraling way.

With this is mind, let us now describe some models for neighborhoods G, depending of its isomorphy type.

6.2 The spiraling case

In this subsection, we prove the first case in Theorem 6.1. The intuition in this proof and the ones in Subsection 6.3 come from the following remark: non-parabolic groups in C_2 are

specified by two fixed points and by a closed subgroup containing some element $2i\pi R_n e^{i\omega_n}$ with $R_n \geq 1$ (see Subsection 3.3); alternatively, they can be specified by the giving of one fixed point, and by a marked closed subgroup of \mathbb{C} , the marking being of norm $\geq 2\pi$.

Thanks to the reducing argument Theorem 3.3, we can just work in $\mathcal{C}(\mathbb{C})$. Let G be a parabolic group in \mathbb{C}_2 isomorphic to \mathbb{Z}^2 . By symmetry, we can assume without loss of generality that its fixed point is $(0,1) \in \mathbb{D}^+$ (see Subsection 2.1). Assume there is a path $t \in [0,1] \mapsto G_t \in \mathcal{C}(\mathbb{C})$ such that $G_t \in X$ for every $t \in [0,t)$, and with $G_1 = G$. We would like to find a contradiction.

For all t, we have a pair of fixed points $(\zeta_1(t), \xi_1(t)), (\zeta_2(t), \xi_2(t)) \in \mathbb{D}^+$, converging each to (0, 1). Set $\delta(t) = 2i\pi R(t)e^{i\omega(t)} = \frac{1}{\zeta_2(t)\xi_1(t) - \zeta_1(t)\xi_2(t)}$, and $\Gamma_t = R(t)e^{i\omega(t)} \text{Log } \Xi(t) \subset \mathbb{C}$, Ξ_t being the subgroup of rotation/complex translation quantities of elements of G_t .

Then by definition, each Γ_t contains the point $\delta(t)$; since $G_1 = G$ is parabolic and all the maps defined insofar are continuous on the parameter $t, \delta(t) \to \infty$ as $t \to 1$. Also, the continuous path $t \mapsto \Gamma_t$ verifies that $\Gamma_1 = \Gamma$ is the subgroup of translation quantities of G, for the normalization defined for elements in \mathbf{P}_2 with fixed point inside \mathbb{D}^+ (see Subsection 2.5). The space of lattices being an open subset of $\mathcal{C}(\mathbb{C})$, we may assume that Γ_t is a lattice for any $t \in [0, 1]$.

Let g_1, g_2 be generators of G. Then we can define generators $g_1(t), g_2(t)$ of Γ_t so that $g_1(t) \to g_1$ and $g_2(t) \to g_2$ as $t \to 1$. For small $\epsilon > 0$, let N_{ϵ} be a neighborhood of Γ in $\mathcal{C}(\mathbb{C})$ such that the following holds: Γ_t lies in N_{ϵ} if and only if $|g_1 - g_1(t)| < \epsilon$ and $|g_2 - g_2(t)| < \epsilon$. For each t, there are some integers $k_1(t), k_2(t)$ such that $k_1(t)g_1(t) + k_2(t)g_2(t) = \delta(t)$. But since $t \mapsto k_i(t)$ is continuous and [0,1] is connected, k_1, k_2 are constant maps. This contradicts the fact that δ blows up to ∞ when approaching 1.

Hence such a continuous path $t \mapsto G_t$ cannot exist, and we are done for the proof of Theorem 6.1 in the first case.

Moreover, the present proof shows that each choice of k_1 , k_2 corresponds to a choice of connected component in a neighborhood of the lattice Γ . Such a choice also sums up to a choice of δ . In the view of geometric interpretations of R and ω given in Subsection 3.2, we would like to visualize the possible choices of $1/\delta$ instead. Figures 9 and 10 below describe the situation.

In Figure 9, one should imagine that around each dot, there is a little ball of dimension 6 corresponding to a choice for a first fixed point f_1 close to 0, and choices for two generators g'_1, g'_2 ϵ -close to g_1 and g_2 respectively. The second fixed point f_2 is not arbitrarily, since $\delta/2i\pi$ gives the position of f_2 relative to f_1 .

These quantities describe every non-parabolic group in \mathbf{C}_2 that is close to G exactly twice, because $f_1, g'_1, g'_2, k_1, k_2$ and $f_2, g'_1, g'_2, -k_1, -k_2$ represent the same group. Therefore, to get a correct picture of a neighborhood of G, we have to forget about the circles on one side of the second picture in Figure 9, and to glue the remaining line with itself, as in Figure 10.

6.3 Non-spiraling cases

There are several subcases that we would like to investigate now.

(1) G is parabolic, isomorphic to \mathbb{Z} ,

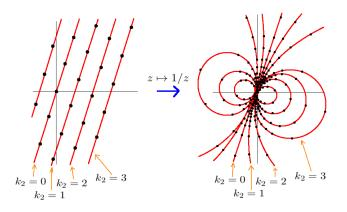


Figure 9: Each dot corresponds to a choice of k_1, k_2 , or equivallently to a possible location of δ . In the left picture, the red lines represent different choices for k_2 and on each line, there are dots corresponding to choices for k_1 . On the right, we can see the possible locations of $1/\delta$.




Figure 10: To get a correct model for a neighborhood of P, take the pictures of Figure 9 and perform the gluing indicated. Also, replace the black dots by 6-dimensionnal balls.

- (2) G is parabolic, isomorphic to $\mathbb{R} \times \mathbb{Z}$,
- (3) G is parabolic, isomorphic to \mathbb{R} ,
- (4) G is parabolic, isomorphic to \mathbb{C} ,
- (5) G is the trivial subgroup $\{1\}$.

(1) Let G be a parabolic group in \mathbb{C}_2 isomorphic to \mathbb{Z} . We can assume without loss of generality that its fixed point is $(0,1) \in \mathbb{D}^+$ and that its associated subgroup Γ is $\mathbb{Z} \subset \mathbb{C}$. For small $\epsilon > 0$, let N_{ϵ} be the neighborhood of Γ in $\mathcal{C}(\mathbb{C})$ consisting of the subgroups $g_1\mathbb{Z}$ and of the lattices $\langle g_1, g_2 \rangle$ with $|1 - g_1| < \epsilon$ and $g_2 \in \{|\operatorname{Re}(z)| < 1 \text{ and } \operatorname{Im}(z) > 1/\epsilon\}$. Take G_0 in a little neighborhood U around G in \mathbb{C}_2 for which every element has associated subgroup in N_{ϵ} . Write Γ_0 for the associated subgroup of G_0 ; it equals either $g_1(0)\mathbb{Z}$ or $\langle g_1(0), g_2(0) \rangle$. An argument as above would show easily that if $\delta(0) = k_1g_1$ then there are no continuous paths $t \mapsto G_t \in U$ such that $G_1 = G$. Moreover, each different choice for $k_1 > 0$ corresponds to a different connected component for U.

Now if $\delta(0) = k_1 g_1 + k_2 g_2$ with $k_2 > 0$, then the two paths

$$t \mapsto \langle (1-t)g_1 + t, (1-t)g_2 + 2it/\epsilon \rangle$$

and

$$t \mapsto \langle (1-t)g_1 + t, g_2 + \frac{i}{1-t} \rangle$$

show that each different choice for $k_2 > 0$ (no matter what k_1 is) corresponds to at least one connected component for U, that intersects \mathbf{P}_2 non-trivially. Since $k_2(t)$ is easily seen to be locally constant, it must be constant.

Therefore the whole picture in that case is similar to the right one in Figure 10, but with each circle bounding a disk (corresponding to the region where k_2g_2 can be), and with the interiors of these disks disjoint. Hence we obtain something looking like a lollipop with infinitely many layers! See Figure 11 below.

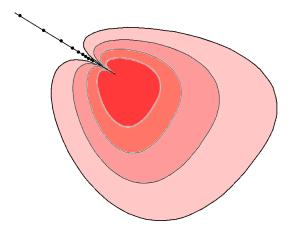


Figure 11: Here each colored region is a disk with one cusp point on the boundary which points inward. Those cusped disks have disjoint interiors and are attached to each other at the cusp point. As in Figure 9, this should be thickenned into a 6-dimensionnal object. In particular, the cusp point should actually represent a whole neighborhood of G in \mathbf{P}_2 .

Remark 6.2. Note that each layer corresponding to a chosen $k_2 > 0$ is of dimension 6, and accumulates onto $U \cap \mathbf{P}_2$, which is of dimension 6 also. This accumulation looks much like the accordion example provided above, where here the flat direction is the vertical one for $g_2 \to \infty$ (used in the proof), and the pleated one is the horizontal one, as we see by considering

$$t \mapsto \langle (1-t)g_1 + t, g_2 + \frac{1}{1-t}, \rangle$$

which leads to a path δ with $\delta(t) \to \infty$ but approaching every parabolic point having associated subgroup $\langle 1, \operatorname{Im}(g_2) + u \rangle$, u in \mathbb{R} .

(2) Let G be a parabolic group in \mathbb{C}_2 isomorphic to $\mathbb{Z} \times \mathbb{R}$. We can assume without loss of generality that its fixed point is $(0, 1) \in \mathbb{D}^+$ and that its associated subgroup Γ is $i\mathbb{Z} + \mathbb{R}$. For small $\epsilon > 0$, let N_{ϵ} be a neighborhood of Γ in $\mathcal{C}(\mathbb{C})$ consisting of the subgroups $\langle g_1, g_2 \rangle$ with $|g_1| < \epsilon$, $|\operatorname{Arg}(g_1)| < \epsilon$ and $|i - g_2| < \epsilon$, and of subgroups of \mathbb{C} isomorphic to $\mathbb{Z} \times \mathbb{R}$ and close enough to Γ . Now, as above, let U be a neighborhood of G for which every element has associated subgroup in N_{ϵ} .

Discussions as before show that lattice subgroups in N_{ϵ} with a choice $\delta(0) = k_1 g_1 + k_2 g_2$, $k_2 > 0$ each correspond to one connected component of U that contains all $U \cap \mathbf{P}_2$. The novelty in the case $k_2 = 0$ is that g_1 can be made to converge to 0. In the process, $\delta(t) = k_1 g_1(t)$ has to get close to 0 also, thus G_t needs to exit U at some point. Thus a local model should look like in Figures 12 and 13.

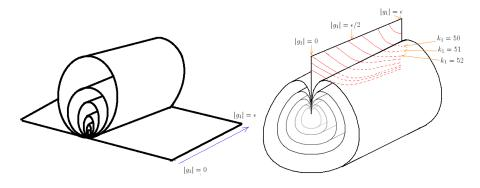


Figure 12: Left: local model around a parabolic group isomorphic to $\mathbb{Z} \times \mathbb{R}$, viewed as the drawing from Figure 9 cross a short interval representing the possible values of $|g_1|$. The flat part where the cylinders are attached is not filled: it is laminated; this lamination is described in more details in Figure 13. Right: same drawing, with the identification explained in Figure 10.

(3) The case where G is isomorphic to \mathbb{R} is similar to the case (2) but slightly more complicated, since now it is possible to approach Γ by groups of type Z. The difference between this case and the previous case is similar to the one between Figure 10 and Figure 11. Namely, one should fill in the cylinders to make them into solid cylinders (but disjoint). See Figure 14. The repartition of the groups on the flat part is similar.

The cases (4) is somewhat wilder. Indeed, it concerns subgroups of \mathbb{C}_2 isomorphic to \mathbb{R} ; these include in particular copies of the neighborhood of the wedge point of the *D*-bouquet in the Chabauty space of \mathbb{C}^* We will only attempt to show that this case possesses arbitrary small neighborhoods U such that both U and $X \cap U$ are arcwise connected; this statement somewhat represent an ultimate non-spiraling behavior.

(4) Any parabolic group isomorphic to \mathbb{C} possesses arbitrary small neighborhoods U such that both U and $X \cap U$ are arcwise connected. To show that, notice that it is sufficient to prove that given any subgroup Γ_0 , with marked point $\delta \neq 0$, close enough to the total subgroup $\Gamma_1 = \mathbb{C}$ (with marked point δ), we can find a path $t \mapsto \Gamma_t$ such that $t \mapsto d(\Gamma_t, \Gamma_1)$ is decreasing (with d the Chabauty metric on $\mathcal{C}(\mathbb{C})$), and verifying $\delta \in \Gamma_t$ for all t.

First, consider Γ_0 to be a subgroup of \mathbb{C} of type $\mathbb{R} \times \mathbb{Z}$. Define the spacing φ to be the distance between two consecutive copies of \mathbb{R} in Γ_0 .

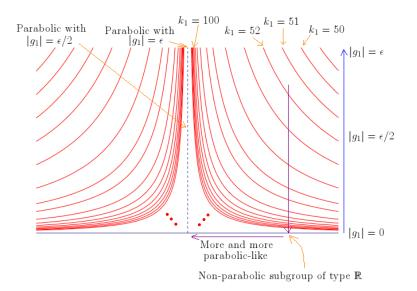


Figure 13: Here we see the flat part of Figure 12.

If δ is on the copy L_1 of \mathbb{R} in Γ_0 passing through 0 then we can choose $t \mapsto \Gamma_t$ with G_t the subgroup of \mathbb{C} isomorphic to $\mathbb{R} \times \mathbb{Z}$, containing L_1 and with spacing $(1-t)\varphi$.

Else, let L be the line passing though 0 and δ ; in this case, performing a continuous rotation of Γ_0 around 0 such that the angle between L and the line through 0 in Γ_t continuously decreases to 0, we again obtain that Γ_t converges to \mathbb{C} without changing δ . In both cases, we do not have to move the fixed points, and the subgroups G_t verify that $t \mapsto d(\Gamma_t, \mathbb{C})$ is decreasing.

Now consider Γ_0 to be a lattice. Let $g_1 \in \Gamma_0$ be a primitive element so that $\delta = kg_1$ for some $k \in \mathbb{N}$. Choose $g_2 \in \Gamma_0$ so that g_1, g_2 generate Γ_0 . We define a map $f : \mathbb{C} \times [0, 1] \to \mathbb{C}$ by

$$f: (xg_1 + yg_2, t) \mapsto xg_1 + (1 - t)yg_2.$$

Then obviously $t \mapsto \Gamma_t = f(\Gamma_0 \times \{t\})$ continuously changes G_0 into a subgroup of type $\mathbb{R} \times \mathbb{Z}$, without changing δ and with the required property on $d(\Gamma_t, \mathbb{C})$. Thus we can now apply the previous argument to continuously deform Γ_1 into \mathbb{C} in the required way. This completes the proof.

(5) $\{Id\}$ has arbitrary small neighborhoods U such that U is arcwise connected, but $X \cap U$ in not arcwise connected.

Let's prove the first part of the claim. Take G_0 to be a subgroup of \mathbb{C}_2 which is of type either \mathbb{Z} or a lattice. Move the fixed point(s) of G_0 continuously until one of the two (resp. the only fixed point, in the case where G_0 is parabolic) is 0; note, in the non-parabolic case, that we can make δ to remain unchanged.

Now, if G_0 is of type \mathbb{Z} , notice that we can always choose a convex path as above from G_0 to $G_0 + i/\epsilon G_0$ (without moving δ in the non-parabolic case); thus, let us suppose that G_0 is isomorphic to Z^2 .

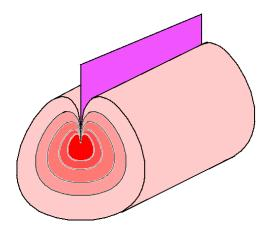


Figure 14: Solid lollipop: a local model around a parabolic group isomorphic to \mathbb{R} .

Let $g_1 \in \Gamma_0$ be a primitive element so that $\delta = kg_1$ for some $k \in \mathbb{N}$. Choose $g_2 \in \Gamma$ so that g_1, g_2 generate Γ_0 . We define a map $f : \mathbb{C} \times [0, 1] \to \mathbb{C}$ by

$$f: (xg_1 + yg_2, t) \mapsto \frac{1}{1-t}xg_1 + yg_2.$$

Then obviously $t \mapsto \Gamma_t = f(\Gamma_0 \times \{t\})$ continuously changes G_0 into a *parabolic* subgroup of type \mathbb{Z} , since $\delta \to \infty$ in the case where G_0 was not already parabolic.

Finally, the family of elements in \mathbf{P}_1 fixing 0 and staying close enough to {Id} in \mathbf{C}_2 is obviously connected and touches {Id}. This completes the proof of the first claim.

For the second part of the claim, consider points Γ_1 , Γ_2 in $X \cap U$. Inside each Γ_i , we have $\delta_i = k_i b_i$ with integers k_i and primitive elements b_i . Call this k_i the multiplicity of δ_i in Γ_i . Then one can find a continuous path connecting Γ_1 and Γ_2 and contained inside $X \cap U$ if and only if $k_1 = k_2$. One can show this easily by modifying the argument given above slightly, the only difference here being that δ_i can not be let to go to ∞ . Hence we have one connected component of $X \cap U$ for each choice of the multiplicity of δ .

7 Summary statement

The following theorem collects and summarizes all previous results in this paper.

Theorem 7.1. The space X of non-trivial non-parabolic closed abelian subgroups of $PSL_2(\mathbb{C})$ is homeomorphic to

$$\Theta \times (\mathcal{C}(\mathbb{C}^*) \setminus \{1\})$$

where $\Theta \cong \mathbb{CP}^2 \setminus \mathbb{CP}^1$ is the space of pairs of points of a 2-sphere (see Subsection 2.3) and $\mathcal{C}(\mathbb{C}^*)$ is the Chabauty space of $\mathcal{C}(\mathbb{C}^*)$ described in Section 4. See Proposition 2.4.

Moreover, the space of non-trivial discrete cyclic subgroups of $PSL_2(\mathbb{C})$ generated by an elliptic generator is homeomorphic to

$$\Theta \times \mathbb{N}_{>2}$$

and the space of non-trivial discrete cyclic subgroups of $PSL_2(\mathbb{C})$ generated by a hyperbolic generator is homeomorphic to

$$\Theta \times (\mathbb{C} \setminus \overline{\mathbb{D}})$$

See Proposition 2.5.

The boundary \mathbf{P}_1 of the space of cyclic parabolic elements in $\mathbf{C}_1 \subset \mathbf{C}_2$ is the one-point compactification of a 4-twist SO₂-bundle of $\overline{\mathbb{D}}^*$ over S^2 (see Corollary 2.8). It lies inside the space \mathbf{P}_2 of parabolic closed abelian subgroups of $\mathrm{PSL}_2(\mathbb{C})$; \mathbf{P}_2 is homeomorphic to the one-point compactification of $S^2 \times \mathbb{R}^4$ (see Corollary 2.10).

The way X is attached to \mathbf{P}_2 is explained in Section 3, in particular Theorem 3.3. See also Subsection 3.3 for a geometric interpretation. How this attachment is performed is similar to the bending described in [BC12], see Theorem 1.1.

The geometric limit of a sequence of cyclic subgroups H_n of $PSL_2(\mathbb{C})$ with translation quantities a_n , converging to a parabolic subgroup, is intimately connected to the expansions in continued fractions of $\theta_n = Arg(a_n)$; see Section 5, in particular Subsection 5.2.

Moreover, local models for neighborhoods in \mathbb{C}_2 of parabolic groups $G \in \mathbb{C}_2$ depend only on the isomorphy type of G, as a group. In the generic case where G is a isomorphic to \mathbb{Z}^2 , X accumulates towards G in a spiraling way. When G is not, X accumulates toward G in a non-spiraling way (see Section 6).

An interesting direction in generalizing this work would be to study the case of elementary subgroups of $PSL_2(\mathbb{C})$. Since those are precisely the subgroups of $PSL_2(\mathbb{C})$ with finite index abelian groups, it seems reasonable to expect that the Chabauty space of elementary groups is not too much more complicated.

Also, along the way of Subsection 5.2 we discovered that it was possible to relate some aspects of geometric limits to the continued fraction of some quantity (namely θ_n) by reading its expansion, first backwards starting from some index j + 1, then forwards starting at the index j + 2. We would be really interested in finding other occurences of these relations in other parts of Mathematics.

References

- [Bac11] Ismaël Bachy. Enrichissements de Siegel. PhD thesis, Université de Provence, 2011.
- [BC12] Hyungryul Baik and Lucien Clavier. The space of geometric limits of one-generator closed subgroups of $PSL(2, \mathbb{R})$. arXiv:0906.3491v2 [math.GT], 2012.
- [Bro07] Jeff Brock. Some examples of limits of kleinian groups. http://www.math.cornell.edu/ vogtmann/MSRI/, 2007.
- [Cha50] Claude Chabauty. Limite d'ensembles et géométrie des nombres. Bull. Soc. Math. France, 78:143–151, 1950.
- [Hat] Allen Hatcher. Topology of numbers. http://www.math.cornell.edu/ hatcher/#TN.
- [HP79] John Hamal Hubbard and Ibrahim Pourezza. The space of closed subgroups of ℝ. Topology, 18(2):143–146, 1979.
- [Hub12] J.H. Hubbard. Teichmüller Theory and Applications to Geometry, Topology, and Dynamics, volume 2: Four Theorems by William Thurston. Matrix Edition, 2012. (unpublished).