On connectedness of chaotic sections of some 3-periodic surfaces

Alexandra Skripchenko^{*} Moscow State University

May 16, 2022

Abstract

In the present paper we construct a triply periodic surface whose almost all plane sections of a certain direction consist of exactly one connected component. This question originates from a problem of Novikov on the semiclassical motion of an electron in strong magnetic field. Our main tool is the Rips machine algorighm for band complexes.

1 Introduction

A surface in \mathbb{R}^3 is called *triply periodic* if it is invariant under translations by vectors from the lattice \mathbb{Z}^3 . Regular plane sections of a triply periodic surface \widehat{M} usually split into an infinite number of connected components some of which may be unbounded. The study of asymptotic behavior of the latter was initiated by S.P.Novikov ([3]) in 1982 motivated by an application to the conductivity theory of monocrystals in magnetic field (see [5] for details). By the physical nature of the problem the surface \widehat{M} has to be a level surface of some smooth 3-periodic function.

It was shown by A.V.Zorich ([6]) and I.A.Dynnikov([7]) that typically a regular plane section of a triply periodic surface either consists of compact components only or has unbounded components that have the form of finitely deformed periodic family of parallel straight lines. S.P.Tsarev constructed the first non-typical example, in which the unbounded components had an asymptotic direction but didn't fit in a finite width strip (see [7] for details). In Tsarev's case the plane direction is not "totally irrational" meaning that is parallel to non-zero vector from \mathbb{Z}^3 .

The presence of an asymptotic direction of the discussed curves is explained by the fact that the image of such a curve under the natural projection $\pi : \mathbb{R}^3 \to \mathbb{T}^3 = \mathbb{R}^3/\mathbb{T}^3$ densily fills not the whole surface $M = \pi(\widehat{M})$ but only a part that has genus one.

^{*}This work is supported in part by RFBR (grant no. 10-01-91056)




Figure 1: Section of a 3-periodic surface by a plane

Definition 1. A plane section of the surface \widehat{M} by a plane α is called *chaotic* if the image of the connected component of $\alpha \cap \widehat{M}$ under projection π fills a surface of genus more than one.

The first example of a chaotic section was constructed by I.A.Dynnikov in [7]. The section $\alpha \cap \widehat{M}$ in Dynnikov's example is in a sense self-similar, which suggests that it may consist of a single connected component wandering over the whole plane. In the present paper we prove this conjecture for two examples of the chaotic sections. More precisely, we prove the following result:

Theorem 1. There exist a triply periodic surface \widehat{M} and a vector H such that almost any section of \widehat{M} by any plane orthogonal to H consists of exactly one connected component.

Remark 1. We construct piecewise smooth surface which can be smoothed after a finite deformation of the whole picture. See Figure 1, where such intersections are drawn by bold lines.

Remark 2. We consider two examples of chaotic sections, in one of which the surface is a level surface of an even function.

It was conjectured by I.A.Dynnikov in [1] that in the case of genus three almost any chaotic section $\alpha \cap \widehat{M}$ consists of exactly one connected curve.

The paper is organized as follows. In the first section we introduce our main tool - interval identification systems of thin type. In the next section we construct an example of chaotic section using interval identification system. In the last section we prove our main result.

2 Interval Identification Systems

In [1] I.A. Dynnikov reduced the question about chaotic sections in genus three to study of interval identification systems. The notion of interval identification system was introduced by I. A. Dynnikov and B. Wiest in [8] and studied then by I. A. Dynnikov in [1]. It is a generalization of interval exchange transformations and interval translation mappings.

Definition 2. An *oriented interval identification system* is an object that consists of:

- 1. An interval [A, B] (we call this interval the support interval);
- 2. A natural number n (we call this number the order of the system);
- 3. A collection of *n* unordered pairs $\{[a_i, b_i], [c_i, d_i]\}$ of subintervals of [A, B] in each of which the intervals have equal lengths: $b_i a_i = d_i c_i$.

For every pair of intervals $\{[a_i, b_i], [c_i, d_i]\}$ from an interval identification system we consider the orientation preserving affine isometry between them and we will say that x is identified to y (and write $x \leftrightarrow_i y$) if x is mapped to y or y is mapped to x under this isometry. So we write $x \leftrightarrow_i y$ if there exists $t \in [0, 1]$ such that $\{x, y\} = \{a_i + t (b_i - a_i), c_i + t (d_i - c_i)\}$. A more general object, interval identification system, in which some pairs of intervals are identified by orientation reversing maps, is not considered in this paper. All interval identification systems in this paper are assumed to be oriented.

Objects similar to interval identification systems have appeared in the theory of \mathbb{R} -trees (sometimes without giving them specific name) as an instrument for describing the leaf space of a band complex (see section 4 for details).

Definition 3. An interval identification system is called *balanced*, if $A = \min_i(a_i), B = \max_i(b_i)$ and $\sum_{i=1}^n (b_i - a_i) = B - A$.

Definition 4. An interval identification system is called *symmetric* if $a_i - A = B - d_i$ for each of i = 1, ..., n.

With each interval identification system

 $S = ([A, B]; [a_1, b_1] \leftrightarrow [c_1, d_1]; [a_2, b_2] \leftrightarrow [c_2, d_2]; [a_3, b_3] \leftrightarrow [c_3, d_3])$

we associate a graph $\Gamma(S)$ whose vertices are all points of the support interval, and two vertices of the graph are connected by an edge if and only if these two points are identified by our system in the sense that is described above. The system S determines an equivalence relation \sim on the support interval [A, B]: the points lying on the same connected component of the graph $\Gamma(S)$ are said to be *equivalent*. The set of points equivalent in this sense to x is called *the* orbit of x in S. The connected component of our graph that contains a vertex $x \in [A, B]$ will be denoted by $\Gamma_x(S)$.

We are interested in the properties of orbits of an interval identification systems such as finiteness and being everywhere dense. For studying them a special Euclid type algorithm is used. The analog of this process that appears in the theory of interval exchange transformation is called the Rauzy induction. The main idea is that from any interval identification system one constructs a sequense of interval identification systems equivalent in a certain sense to the original one (see the precise definition below) but with a smaller support. Combinatorial properties of this sequence are responsible for "ergodic" properties of the original interval identification system.

Definition 5. Two interval identification systems S_1 and S_2 with supports $[A_1, B_1]$ and $[A_2, B_2]$, respectively, are called *equivalent*, if there is a real number $t \in \mathbb{R}$ and an interval $[A, B] \subset [A_1, B_1] \cap [A_2 + t, B_2 + t]$ such that

- 1. every orbit of each of the systems S_1 and $S_2 + t$ contains a point lying in [A, B]
- 2. for each point $x \in [A, B]$ the graphs $\Gamma_x(S_1)$ and $\Gamma_x(S_2 + t)$ are homotopy equivalent through mappings that are identical on [A, B] and such that the full preimage of each vertex contains only finitely many vertices of the other graph.

It is easy to see that it is an equivalence relation.

The Rauzy induction for an interval identification system is a recursive application of admissible transmissions followed by reductions as described below.

Definition 6. Let

$$S = ([A, B]; [a_1, b_1] \leftrightarrow [c_1, d_1]; [a_2, b_2] \leftrightarrow [c_2, d_2]; [a_3, b_3] \leftrightarrow [c_3, d_3])$$

be an interval identification system and let one of the subintervals, $[c_1, d_1]$, say, be contained in another one $[c_2, d_2]$, say. Let S' be the interval identification system obtained from S by replacing the pair $[a_1, b_1] \leftrightarrow [c_1, d_1]$ with $[a_1, b_1] \leftrightarrow [c'_1, d'_1]$ where $[c'_1, d'_1] = [c_1, d_1] - c_2 + a_2 \subset [a_2, b_2]$. We say that S' is obtained from S by a transmission (of $[c_1, d_1]$ along $[a_2, b_2] \leftrightarrow [c_2, d_2]$).

If, in addition, we have $c_2 = A$, then this operation is called an *admissible* transmission on the left, and if $d_2 = B$, an *admissible transmission on the right*.

Definition 7. Let

$$S = ([A, B]; [a_1, b_1] \leftrightarrow [c_1, d_1]; [a_2, b_2] \leftrightarrow [c_2, d_2]; [a_3, b_3] \leftrightarrow [c_3, d_3])$$

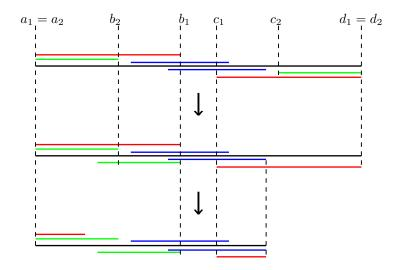


Figure 2: An iteration of the Rauzy induction: transmission of $[c_2, d_2]$ on the right + reduction of $[c_1, d_1]$ on the right

be an interval identification system and let $d_1 = B$. We call all endpoints of our subintervals *critical points*. Assume that the point B is not covered by any point of intervals from S except d_1 and that the interior of the interval $[c_1, d_1]$ contains a critical point. Let u the rughtmost such point. Then the interval [u, B] is covered by only one interval from our system. Replacing the pair $[a_1, b_1] \leftrightarrow [c_1, d_1]$ with $[a_1, b_1 - d_1 + u] \leftrightarrow [c_1, u]$ in S with simultaneous cutting off the part [u, B] from the support interval will be called a *reduction on the right* (of the pair $[a_1, b_1] \leftrightarrow [c_1, d_1]$). A reduction on the left is defined in the symmetric way.

An example of an iteration (transmission on the right plus reduction on the right) of the Rauzy induction to a symmetric interval identification system is shown in Figure 2.

In [2] the Rauzy induction was used for the construction of symmetric interval identification system of a *thin type*. By the latter we mean an interval identification system for which an equivalent system may have arbitrarily small support. In [9] such interval translation mappings are called ITM of infinite type. Thin case in the theory of \mathbb{R} -trees was discovered by G. Levitt in [10]. Let us recall the constructions of interval identification systems of thin type from [2] and [1]. We denote the following matrices:

 $\begin{pmatrix} 3 & 1 & -1 & -4 \\ -1 & 2 & 0 & 0 \\ -2 & -2 & 1 & 4 \\ 3 & 2 & -1 & -5 \end{pmatrix}$ and $\begin{pmatrix} -2 & 2 & 1 & 0 & 1 \\ 2 & -5 & -2 & 3 & -2 \\ 1 & 0 & 0 & -1 & 0 \\ 1 & -2 & -1 & 1 & 0 \\ 0 & -2 & -2 & 3 & -2 \end{pmatrix}$ by N_1 and N_2 respectively.

It is easy to see that each matrix has exactly one real positive eigenvalue $\lambda_1 < 1$ and $\lambda_2 < 1$. Their approximate values are $\lambda_1 \approx 0.254$ and $\lambda_2 \approx 0.0797$, respectively.

In [2] the following result was proved:

Proposition 1. Let (a, b, c, u) be an eigenvector of the matrix N_1 with the eigenvalue λ_1 and positive coordinates. Then the corresponding symmetric interval identification system

$$S_{1} = ([0, a + b + c]; [0, a] \leftrightarrow [b + c, a + b + c],$$

$$[0, b] \leftrightarrow [a + c, a + b + c],$$

$$[u, u + c] \leftrightarrow [a + b - u, a + b + c - u])$$

is of thin type. Approximate values of (a, b, c, u) normalized by a + b + c = 1 are equal to (0.444, 0.254, 0.302, 0.292).

The main idea of proof is that an interval identification system, obtained after 6 iterations of the Rauzy induction from S_1 , is a scaled down version of the original one.

Similar proposition was proved in [1].

Proposition 2. Let (a, b, c, d, e) be an eigenvector of the matrix N_2 with the eigenvalue λ_2 and positive coordinates. Then the corresponding symmetric interval identification system

$$S_2 = ([0, a + b + c]; [0, a] \leftrightarrow [b + c, a + b + c],$$
$$[0, b] \leftrightarrow [a + c, a + b + c],$$
$$[d, d + c] \leftrightarrow [e, e + c])$$

is of thin type. Approximate values of (a, b, c, d, e) normalized by a + b + c = 1 are equal to (0.4495, 0.2943, 0.2562, 0.429, 0.0898).

In order to check it, one can prove that that ten admissible transmissions on the right with subsequent reductions on the right result in the same system but λ_2 -fold contracted.

3 Plane Sections of Triply Periodic Surfaces

Now we explain how to construct a chaotic section using interval identification system of thin type. This construction for the IIS S_2 was described in [1]. Here we deal with the interval identification system S_1 .

We construct a piesewise smooth surface in the 3-torus \mathbb{T}^3 and consider asymptotic behavior of sections of \mathbb{Z}^3 -covering of this surface in \mathbb{R}^3 by a family of parallel planes α : $H_1x_1 + H_2x_2 + H_3x_3 = const$, where H is some fixed covector.

For technical reasons we will vary not the covector H but the coordinate system and the basis vectors of the lattice \mathbb{Z}^3 under shifts by which the surface \widehat{M} is invariant, so as to have the coordinates of H constant and equal to (0, 1, 0). We start with our four parameters (a, b, c, u) which were specified previously in definition of S_1 . Let us introduce the following notation for rectangles in the plane \mathbb{R}^2 : $T_1 = [0, 1] \times [0, a + b + 2c], T_2 = [1/5, 2/5] \times [u, u + c], T_3 = [3/5, 4/5] \times [a, a + c]$ and $T_4 = [1/5, 2/5] \times [a + b - u, a + b + c - u]$.

One can check that $T_2, T_3, T_4 \subset [0, 1] \times [0, 1]$. As a fundamental domain M_0 of the surface \widehat{M} , we take the following piecewise linear surface (see Figure 3):

$$(T_1 \setminus (T_2 \cup T_3)) \times 1/4 \cup (T_1 \setminus (T_3 \cup T_4)) \times 3/4 \cup \partial T_2 \times [0, 1/4] \cup \partial T_3 \times [1/4, 3/4] \cup \partial T_4 \times [3/4, 1]$$

As a fundamental domain of the torus \mathbb{T}^3 , we take the parallelepiped $[0,1] \times [0, a+b+2c] \times [0,1]$. As the translation group G we take the lattice spanned by the following three vectors:

$$e_1 = (1, -b - c, 0), e_2 = (1, a + c, 0), e_3 = (0, a + b - 2u, 1).$$

The covering surface \widehat{M} is equal to $M_0 + G$. As far as for covector H, we always take H = (0, 1, 0).

Let us consider a band complex X associated with our interval idenfication system. This band complex consists of three bands, each band is glued up to our support interval, and orientation preserving affine isometries from the definition of our system determine generalized leaves of the lamination associated with band complex (see [4] for precise definitions). Bases of each band coincide with corresponding intervals (with *a*-intervals for the first band, *b*-intervals for the second band and *c* for the third one). For each band vertical lengths will be taken as one. See a picture in Figure 4, where *a*-intervals are represented by red arcs, *b*-intervals are represented by green arcs and *c*-intervals by blue arcs. Now we can prove the following proposition.

Proposition 3. Let (a, b, c, u) be an eigenvector of the matrix N_1 with the eigenvalue λ_1 and positive coordinates. Then all sections of the surface \widehat{M} , constructed as above with these values of the parameters, by any plane orthogonal to H = (0, 1, 0) are chaotic.

Proof. Let us denote by M the image of the projection of \widehat{M} in torus: $M = \pi(\widehat{M})$. For studying the sections $\alpha \cap \widehat{M}$ we consider the foliation F on M

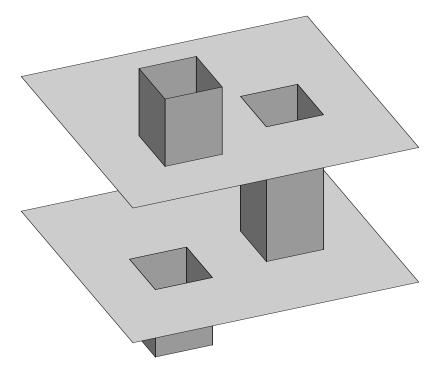


Figure 3: Fundamental domain of surface M

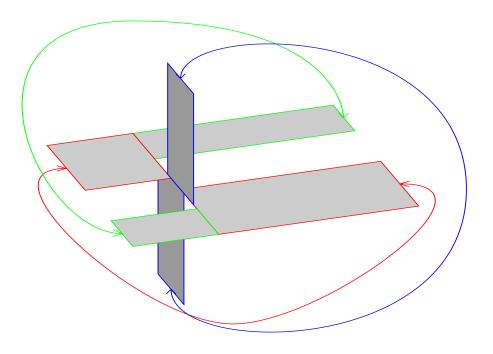


Figure 4: Band complex

defined by a restriction of the 1-form $H_1 dx^1 + H_2 dx^2 + H_3 dx^3$ with the constant coefficients to M. Foliation F has a minimal component of genus three. The leaves of this foliation are the images of the sections under consideration under the projection π . We need to check that the resulting foliation F does not have close leaves and saddle connection cycles. One can show that, provided that there are no closed leaves, any saddle connection cycle must contain more than one saddle. Therefore, it is enough to ensure that there are no closed leaves or saddle connections between distinct saddles. It can be directly checked that all saddles lie in different planes of the form $x^2 = const$; hence saddle connections between them are impossible.

In order to show that F does not have closed leaves, we consider not the surface M itself but one of the two parts into which it cuts the torus \mathbb{T}^3 . Both parts are filled handlebodies of genus 3. We denote one of them (which contains a point $\pi(0, 0, 1/2)$) by M_1 and \mathbb{Z}^3 -covering of M_1 by \widehat{M}_1 . One can check directly that for any plane II defined by an equation of the form $x^2 = const$ the section $\Pi \cap M_1$ has $X \cap M_1$ as a deformation retract and the restriction of the form $\omega = dx^2$ to X defines a lamination associated to the band complex X (see Figure 5).

The foliation F has closed leaves if and only if the sections of the manifold with boundary \widehat{M}_1 by planes $x^2 = const$ have either compact or non-simplyconnected regular components. Hence the same have to be true after replacing \widehat{M}_1 on \widehat{X} . Furthermore, the latter can be reformulated in terms of the system S_1 by saying that it must have an essential set of finite orbits and an essential set of non-simply-connected ones, but we know that S_1 doesn't have finite orbits. \Box

4 Main Result

Now we prove our main theorem. Interval identification systems S_1 and S_2 are of thin type, then almost all graphs Γ_x for both systems are infinite trees. We are interested in question: how many topological ends each of them have? The similar question was discussed in [4] in terms of leaves of the lamination associated to the band complex and in [11] in terms of Cayley graphs.

We use the terminology from [4]: a *1-ended tree* is a locally compact graph obtained from a ray by attaching to it infinitely many finite trees without a uniform bound on their diameter. Similarly, a *2-ended tree* is obtained from the above definition by replacing the word "ray" by the word "line".

Taking into account that in our case the number of vertices of valence one is equal to number of vertices of valence three one can check that for almost all graphs Γ_x number of topological ends can be equal only one or two. Our main result follows directly from the following proposition.

Proposition 4. Let (a, b, c, u) be an eigenvector of the matrix N_1 with the eigenvalue λ_1 and positive coordinates. Then for the corresponding symmetric inter-




Figure 5: Section of the submanifold $\widehat{M_1}$ and universal cover of band complex

val identification system

$$S_{1} = ([0, a + b + c]; [0, a] \leftrightarrow [b + c, a + b + c],$$

[0, b] \leftarrow [a + c, a + b + c],
[u, u + c] \leftarrow [a + b - u, a + b + c - u])

almost all graphs Γ_x have only one topological end. Therefore, for the triply periodic surface \widehat{M} and vector H constructed in previous part almost any section of \widehat{M} by any plane orthogonal to H consists of exactly one connected curve.

Proof. Informally, the number of topological ends of an infinite tree is the number of connected components on infinity. So let us consider the following process: on each step we find vertices of valence one of our graph and remove them with corresponding edges (including ends which are points of the support segment) from the graph. In order to prove our statement it is enough to check that after infinite number of iterations of such process we remove almost all points of our support segment. For proof of that we use the Rips machine algorithm for band complexes.

In general case application of the Rips machine to a band complex cosists in consecutive application of six moves which are geometric version of moves of Razborov and Makanin. These moves produce from X another band complex X' which is equivalent to X (or, more precisely, if X and X' are related by moves, then the leaf spaces of their universal covers equipped with pseudometric are isomorphic). The complete list of moves is provided in [4], but for band complexes of thin type only one type of such moves is eventually applied. This move (M5 in terms of [4]) is called *collapse from a free subarc*.

An subarc J of a base is said to be *free* if J has positive measure and the interior of J meets no other base. Assume that J is maximal free subarc of some base (say, $[x, y] \times 0$) of a band (say, $[0, a] \times [0, 1]$). The move consists of collapsing $J \times [0, 1]$ to $J \times 1 \cup FrJ \times [0, 1]$. Typically, the band is replaced by two new bands (see Figure 6).

In a band complex it might happen that several bands are glued together in such way that they form a long band. More precisely, we say that a sequence $B_1, B_2, ..., B_n$ forms a long band provided that:

- the top of B_j is identified with the bottom of B_{j+1} and meets no other bands for j = 1, 2, ..., n 1, and
- the sequence of bands is maximal with respect to these properties.

In the output of one iteration of the Rips machine algorithm long bands are treated as units and we can replace any long band by a singl band with bases of bottom B_1 and top B_n and length which is equal to sum of lengths of all n bands.

After 4 first iteration of the Rips machine we have the band complex with three bands. Bases of these bands are denoted by a', b', c', u' and can be expressed in terms of bases of the original complex in the following way:

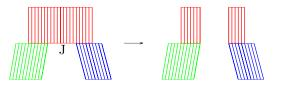


Figure 6: Collapse from a free subarc

$$\begin{pmatrix} a'\\b'\\c'\\u' \end{pmatrix} = \begin{pmatrix} -4 & 4 & 1 & 2\\-1 & 2 & 0 & 0\\2 & 0 & -1 & -2\\-1 & 3 & 0 & -1 \end{pmatrix} \begin{pmatrix} a\\b\\c\\u \end{pmatrix}$$

After 5 first iterations of the Rips machine from our band complex X we obtain the band complex that consists of two support intervals with four bands attached to them. Let us denote width of bases of such bands by r_1 and r_2 for two red bands (from left to right), g for the green band and n for the blue band. The length of the subinterval of support interval between two red intervals will be denoted by h. Vertical lengths of corresponding bands will be denoted by l_1 and l_2 for two red bands, l_3 for the green band and l_4 for the blue band. One can check that $l_1 = 1, l_2 = 1, l_3 = 5, l_4 = 5$ and

$$\begin{pmatrix} r_1 \\ r_2 \\ h \\ g \\ n \end{pmatrix} = \begin{pmatrix} 1 & -1 & -1 & 0 \\ -1 & 0 & 2 & 2 \\ 0 & 1 & 0 & -1 \\ 0 & 1 & 0 & 0 \\ 0 & 0 & 1 & 0 \end{pmatrix} \begin{pmatrix} a' \\ b' \\ c' \\ u' \end{pmatrix}$$

This band complex will be denoted by Y. The scheme of these 5 steps of the Rips machine is shown in Fugure 7 and band complex Y is shown in the top of Figure 8.

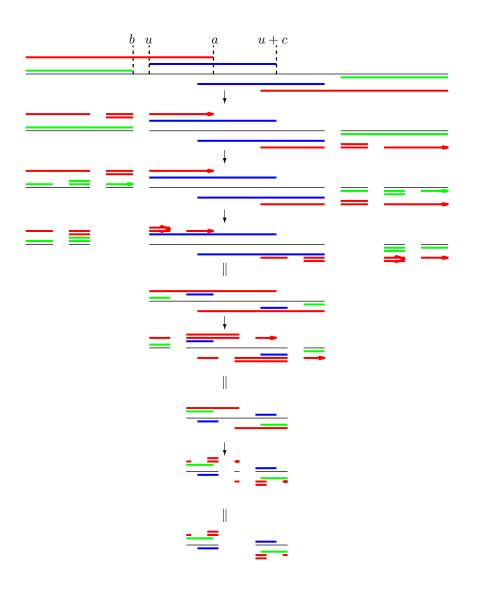


Figure 7: First Steps of the Rips Machine: Example 1

After next 6 iteration of the Rips machine the measure (width) of each band is multiplied by λ_1^2 . Indeed, one can check that after these 6 iterations we obtain a band complex with the same configuration of bands as for complex Y, and bases of a resulting complex can be expressed in terms of bases of complex Y in the following way:

$$\begin{pmatrix} r_1'\\r_2'\\h'\\g'\\n' \end{pmatrix} = R_1 \begin{pmatrix} r_1\\r_2\\h\\g\\n \end{pmatrix},$$

where

$$R_1 = \begin{pmatrix} 8 & 2 & 4 & -5 & 0 \\ -2 & 5 & 0 & 2 & -4 \\ -2 & -2 & -1 & 1 & 1 \\ 4 & 2 & 2 & -2 & -1 \\ -3 & 0 & -2 & 2 & 0 \end{pmatrix}.$$

The lengths of bands of the resulting complex (let us denote them by l'_1, l'_2, l'_3, l'_4 , respectively) can be expressed in terms of the lengths of bands of Y in the following way:

$$\begin{pmatrix} l_1'\\ l_2'\\ l_3'\\ l_4' \end{pmatrix} = L_1 \begin{pmatrix} l_1\\ l_2\\ l_3\\ l_4 \end{pmatrix},$$

where

$$L_1 = \begin{pmatrix} 0 & 2 & 1 & 2 \\ 0 & 1 & 0 & 0 \\ 2 & 0 & 4 & 1 \\ 1 & 2 & 4 & 2 \end{pmatrix}.$$

The cycle is represented in the Figure 8.

Lemma 1. The only one positive eigenvalue of R which is smaller than 1 (which will be denoted by μ) is an exact square of λ_1 - the smallest eigenvalue of N_1 that determines our interval identification system.

Proof. In order to do that, let us introduce new coordinates which we call *barycentric* because four our coordinates correspond to lengths of four smallest subintervals of the support interval. Indeed, for the original interval identification system we have:

$$\begin{pmatrix} x_1 \\ x_2 \\ x_3 \\ x_4 \end{pmatrix} = \begin{pmatrix} 0 & 1 & 0 & 0 \\ 0 & -1 & 0 & 1 \\ 1 & 1 & 0 & -2 \\ -1 & 1 & 1 & 0 \end{pmatrix} \begin{pmatrix} a \\ b \\ c \\ u \end{pmatrix}.$$




Figure 8: The Cycle of the Rips Machine: Example 1

Two cycles (12 iterations) of the Rauzy induction process that are described in details in [2] can be expressed in terms of such barycentric coordinated in the following way:

$$\begin{pmatrix} x_1' \\ x_2' \\ x_3' \\ x_4' \end{pmatrix} = N_1' \begin{pmatrix} x_1 \\ x_2 \\ x_3 \\ x_4 \end{pmatrix},$$

where

$$N_1' = \begin{pmatrix} 2 & -4 & -4 & 1\\ 0 & 3 & -1 & 0\\ -1 & -2 & 4 & -1\\ -1 & -2 & 3 & 0 \end{pmatrix}.$$

The characteristic polynomial of N_1^\prime is equal to

$$x^4 - 9x^3 + 24x^2 - 17x + 1.$$

Using the same logic, we can introduce barycentric coordinates for the band complex Y:

$$\begin{pmatrix} x_1 \\ x_2 \\ x_3 \\ x_4 \end{pmatrix} = \begin{pmatrix} 1 & 0 & 0 & 0 & 0 \\ 0 & 1 & 1 & 0 & -1 \\ 0 & -1 & 0 & 0 & 1 \\ 1 & 1 & 1 & 0 & 0 \end{pmatrix} \begin{pmatrix} r_1 \\ r_2 \\ h \\ g \\ n \end{pmatrix}.$$

After one cycle (6 iterations) of the Rips algorithm we have the following relation between old and new barycentric coordinates:

$$\begin{pmatrix} x_1' \\ x_2' \\ x_3' \\ x_4' \end{pmatrix} = R_1' \begin{pmatrix} x_1 \\ x_2 \\ x_3 \\ x_4 \end{pmatrix},$$

where

$$R_1' = \begin{pmatrix} 3 & -4 & -1 & 2\\ 0 & 3 & -1 & 0\\ -1 & -3 & 2 & -1\\ 0 & -2 & -1 & 1 \end{pmatrix}$$

The characteristic polynomial of R' is equal to

$$x^4 - 9x^3 + 24x^2 - 17x + 1.$$

Now we only need to compare the smallest eigenvalue of R (which is equal to λ_1^2) with the biggest eigenvalue of L_1 (let us denote it by μ_1). One can check that $\lambda_1^2 \approx 0.0647$ and $\mu_1 \approx 6.1329$ and their product is strictly less than one. Therefore, almost all graphs Γ_x have only one topological end.

Taking into account that the piecewise linear surface M constructed in the previous section is always central symmetric which implies that the foliation is the same in both parts into which M cuts the torus \mathbb{T}^3 . We prove that graphs Γ_x have one topological end, then almost any H-section consists of exactly one connected curve.

Analogically, we can prove the similar result for Dynnikov's example of chaotic section. Referring to the same argument about symmetry of the surface, we only need to prove the following.

Proposition 5. Let (a, b, c, d, e) be an eigenvector of the matrix N_2 with the eigenvalue λ_2 and positive coordinates. Then for the corresponding symmetric interval identification system

$$S_2 = ([0, a+b+c]; [0, a] \leftrightarrow [b+c, a+b+c],$$
$$[0, b] \leftrightarrow [a+c, a+b+c],$$
$$[d, d+c] \leftrightarrow [e, e+c])$$

almost all graphs Γ_x have only one topological end.

Proof. As in the previous theorem, we start with a band complex, associated with the interval identification system S_2 and apply the Rips machine algorithm to this complex (let us denote it by Z). Note that *a*-intervals are represented by red band, *b*-intervals are represented by green band and *c*-intervals are represented by blue bands.First 7 iterations of the Rips machine result in a new band complex which consists of one support interval and three bands attached. Let us denote widths of bands of this complex by a' for the red band, b' for the green band and c' for the blue band. Lengths of the parts of the support interval between the first points of a'-interval and c'-interval will be denoted by d' and e', respectively (see Figure for the details). Vertical lengths of three bands will be denoted by l_1 for the red band, l_2 for the green band and l_3 for the blue band. One can check that $l_1 = 15, l_2 = 14, l_3 = 15$ and

$$\begin{pmatrix} a'\\b'\\c'\\d'\\e' \end{pmatrix} = \begin{pmatrix} 5 & -9 & -5 & 5 & -5\\-1 & 3 & 1 & -2 & 2\\-3 & 4 & 2 & -1 & 1\\5 & -9 & -4 & 4 & -3\\0 & -2 & -2 & 3 & -2 \end{pmatrix} \begin{pmatrix} a\\b\\c\\d\\e \end{pmatrix}.$$

Resulting band complex will be denoted by Z'. First 5 iterations of the Rips machine are shown in Figure 9. After next 5 iterations of the Rips machine the measure (width) of each band is multiplied by λ_2 (see Figure 10). Indeed, one can check that these 5 iterations result in a band complex with a same configuration of bands as for complex Z', and parameters of a resulting complex

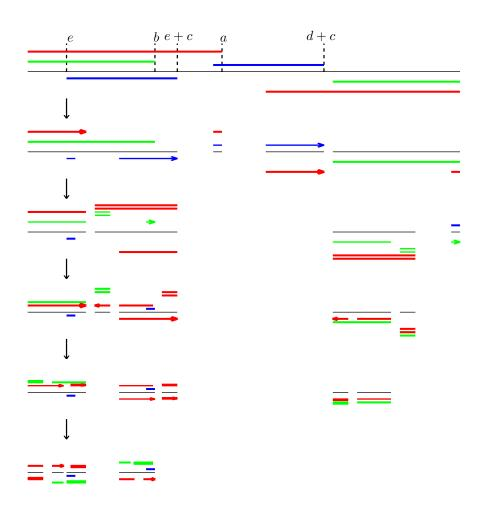


Figure 9: First Steps of the Rips Machine: Example 2

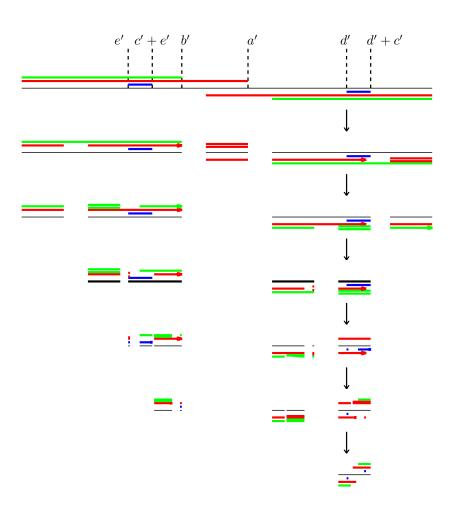


Figure 10: The Cycle of the Rips Machine: Example 2

can be expressed in terms of parameters of complex Z' in the following way:

$$\begin{pmatrix} a^{\prime\prime}\\ b^{\prime\prime}\\ c^{\prime\prime}\\ d^{\prime\prime}\\ e^{\prime\prime} \end{pmatrix} = R_2 \begin{pmatrix} a^\prime\\ b^\prime\\ c^\prime\\ d^\prime\\ e^\prime \end{pmatrix},$$

where

$$R_2 = \begin{pmatrix} -5 & 5 & 1 & 1 & 0\\ 1 & -2 & 0 & 0 & 1\\ 2 & -2 & -1 & 0 & -1\\ -4 & 5 & 1 & 0 & 1\\ -2 & 1 & -1 & 1 & 0 \end{pmatrix}$$

It is easy to see that characteristic polynomial of R_2 is equal to $x^5 + 8x^4 + 11x^3 - 9x^2 - 12x + 1$ and so coincides with characteristic polynomial of N_2 . The lengths of bands of the resulting complex (let us denote them by l''_1, l''_2, l''_3) are expressed in terms of the lengths of bands of Z' in the following way:

$$\begin{pmatrix} l_1''\\ l_2''\\ l_3'' \end{pmatrix} = L_2 \begin{pmatrix} l_1\\ l_2\\ l_3 \end{pmatrix}$$

where

$$L_2 = \begin{pmatrix} 5 & 3 & 0\\ 4 & 3 & 1\\ 4 & 2 & 1 \end{pmatrix}.$$

Now we only need to compare the smallest eigenvalue of R (which is equal to λ_2) with the biggest eigenvalue of L_2 (let us denote it by μ_2). One can check that $\lambda_2 \approx 0.0798$ and $\mu_1 \approx 7.95$ and their product is strictly less than one. Therefore, almost all graphs Γ_x have only one topological end.

Acknowledgements. I wish to thank I. Dynnikov for posing the problem and for constant attention to this work and T. Coulbois for explaining some of the details of the Rips theory to me.

References

- Ivan Dynnikov, Interval Identification Systems and Plane Sections of 3-Periodic Surface, Proceedings of the Steklov Institute of Mathematics, 2008, Vol. 263, 65-77
- [2] Alexandra Skripchenko, Interval Identification Systems of order three, Discrete Contin. Dyn. Sys., Vol. 32, no. 2, 2012, 643-656
- [3] S.P. Novikov, The Hamiltonian Formalism and Many-Valued Analogue of Morse Theory, Usp. Mat. Nauk 37, no 5, 1982, 3-49

- [4] Mladen Bestvina, Mark Feighn, Stable Actions of Groups On Real Trees, Invent. math. 121, 1995, 287-321
- [5] A. Ya. Maltsev and S. P. Novikov, Dynamical Systems, Topology, and Conductivity in Normal Metals, J. Stat. Phys. 115, 2003, 31–46
- [6] Anton Zorich, A Problem of Novikov on the Semiclassical Motion of an Electron in a Uniform Almost Rational Magnetic Field, Russ. Math. Surv., 1984, 39 (5), 287–288
- [7] Ivan Dynnikov, Semiclassical Motion of the Electron. A Proof of the Novikov Conjecture in General Position and Counterexamples, Solitons, Geometry and Topology: on the Crossroad (AMS Transl., Ser. 2 179, 1997, 45-73)
- [8] Ivan Dynnikov and Bert Wiest, On the Complexity of Braids, J. Eur. Math. Soc., 2007, 801-840
- Michael Boshernitzan and Isaac Kornfeld, Interval Translation Mappings, Ergodic Theory and Dynamical Systems, 15, 1995, 821-832
- [10] Gilbert Levitt, La Dynamique des Pseudogroupes de Rotations, Invent. Math., 113, 1993, 633-670
- [11] Damien Gaboriau, Dynamique des Systèmes D'isométries: Sur Les Bouts des Orbits, Invent. Math., 126, 1996, 297-318