NMR implementation of Quantum Delayed-Choice Experiment

Soumya Singha Roy, Abhishek Shukla, and T. S. Mahesh*

Department of Physics and NMR Research Center,

Indian Institute of Science Education and Research, Pune 411008, India

(Dated: April 9, 2018)

We report the first experimental demonstration of quantum delayed-choice experiment via nuclear magnetic resonance techniques. Two spin-1/2 nuclei from each molecule of a liquid ensemble are used as target and ancilla qubits. The circuit corresponding to the recently proposed quantum delayed-choice setup has been implemented with different states of ancilla qubit. As expected in theory, our experiments clearly demonstrate continuous morphing of the target qubit between particle-like and wave-like behaviors. The experimental visibility of the interference patterns shows good agreement with the theory.

PACS numbers: 03.65.Ta, 03.65.Ud, 03.67.-a

Keywords: wave-particle duality, delayed-choice experiment, complementarity principle

I. INTRODUCTION

"Is light made up of waves or particles?" has been an intriguing question over past many centuries, and the answer remains a mystery even today. The first comprehensive wave theory of light was advanced by Huygens [1]. He demonstrated how waves might interfere to form a wavefront propagating in a straight line, and he could also explain reflection and refraction of light. Soon Newton could explain these properties of light using corpuscular theory, in which light was made up of discrete particles [2]. The corpuscular theory held over a century till the much celebrated Young's double slit experiment clearly established the wave theory of light [3]. In the Young's experiment a monochromatic beam of light passing through an obstacle with two closely separated narrow slits produced an interference pattern with troughs and crests just like one would expect if waves from two different sources would interfere. Other properties of light like diffraction and polarization could also be explained easily using the wave theory. The 20th century developments such as Plank's theory of black-body radiation and Einstein's theory of photoelectric effects required quantization of light into photons [4, 5]. But the question remained whether individual photons are waves or particles. Subsequent development of quantum mechanics was based on the notion of wave-particle duality [6], which was essential to explain the behavior not only of the light quanta, but also of atomic and sub-atomic entities [7].

The wave-particle duality of quantum systems is nicely illustrated by a Mach-Zehnder interferometer (MZI) (see Fig. 1) [8, 9]. The intensity of the incident light is kept sufficiently week so that photons enter the interferometer one by one. In the open-setup (Fig. 1a), it consists of a beam-splitter BS1, providing each incoming photon with two possible paths, named 0 and 1. A phase-shifter

in path-1 introduces a relative phase ϕ between the two paths. The two detectors D0 and D1 help to identify the path traveled by the incident photon. Experimental results show that only one of the detectors clicks at a time [10]. Each click can then be correlated with one of the two possible paths by attributing particle nature to the photons. Here the phase-shifter has no effect on the intensity of the photons measured by either detector, and therefore no interference is observed in this setup.

In the closed-setup (Fig. 1b), the interferometer consists of a second beam-splitter BS2, which allows the two paths to meet before the detection. Experimental results again show that only one detector clicks at a time. But much to the astonishment of common intuition, the results after many clicks do show an interference pattern, i.e., the intensities recorded by each detector oscillates with ϕ [10]. Since only one photon is present inside the interferometer at a time, each photon must have taken both paths in the interferometer and therefore this setup clearly establishes the wave property of photons.

The naive question by the classical mindset is "whether the photon entering the interferometer decides to take one of the paths or both the paths depending on the experimental setup?". Scientists who believed in a deterministic nature had proposed that, unknown to the current experimentalist, there exists some extra information about state of the quantum system, which in principle dictates whether the photon should take either path, or both the paths [11]. In other words, they assumed some hidden information availed by the photon coming out of BS1 about the existence or non-existence of BS2.

In order to break this causal link between the two beam-splitters, Wheeler proposed a modification in the MZI setup (Fig. 1c), in which the decision to introduce or not to introduce BS2 is to be made after the photon has already passed through BS1 [12–14]. This way, there is no causal connection between the selection of the paths by the photon and the presence of BS2. Although initially considered as a 'thought-experiment', this proposal

^{*}Electronic address: mahesh.ts@iiserpune.ac.in

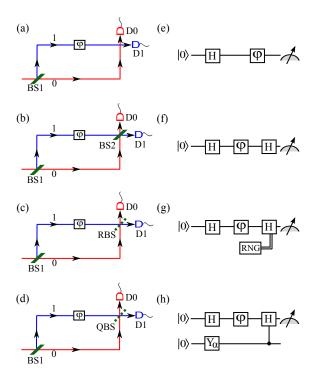


FIG. 1: Different types of Mach-Zehnder interferometer setups (a-d) and equivalent quantum circuits (e-h). BS1 and BS2 are beam splitters, ϕ is phase shifter, D0 and D1 are detectors. RBS is a beam-splitter switched ON or OFF by a random number generator (RNG) and QBS is a beam-splitter which is controlled by a quantum system in superposition. In the quantum circuits, H is the Hadamard gate and $Y_{\alpha} = e^{-i\alpha\sigma_y}$ is used to prepare the state of ancilla qubit.

has recently been demonstrated by Jacques et al [15]. In their experimental setup, the second beam-splitter (RBS) was controlled by a random number generator (RNG), that choose to switch the beam-splitter ON or OFF after the photon has already passed through BS1. The results of this delayed-choice experiment was in agreement with Bohr's complementarity principle [7]. That is, the behavior of the photon in the interferometer depends on the choice of the observable that is measured, even when that choice is made at a position and a time such that it is separated from the entrance of the photon into the interferometer by a space-like interval. Breaking the causal link had no effect on the results of the wave-particle duality, thus ruling out the existence of hidden information [15].

More recently, Ionicioiu and Terno have proposed a modified version (Fig. 1d) of the Wheeler's experiment which not only demonstrates the intrinsic duality, but also shows that a photon can have a morphing behavior between particle and wave [16]. In their setup, BS2 is replaced with a beam splitter which is switched OFF or ON depending on $|0\rangle$ or $|1\rangle$ state of a two-level quantum system. Using this modification, Ionicioiu and Terno have been able to discard hidden variable theories which attempt to assign intrinsic wave or particle nature to indi-

vidual photons even before the final measurement. This proposed experiment is named as 'Quantum Delayed-Choice Experiment' [16].

In this article we report the first experimental demonstration of quantum delayed-choice experiment. Using nuclear magnetic resonance (NMR) techniques we study the behavior of a target spin-1/2 nucleus going through a similar situation as that of a photon going through an interferometer. Another spin-1/2 nucleus acts as an ancilla controlling the second beam-splitter. In section II we briefly explain the theory and in section III we describe the experimental results.

II. THEORY

In the following we shall use the terminology of quantum information. The two possible paths of the interferometer are assigned with the orthogonal states $|0\rangle$ and $|1\rangle$ of a quantum bit. The equivalent quantum circuits for the different setups of MZI are shown in Figs. 1(e-h). In these circuits the Hadamard operator H has the function of the beam splitter BS1. It transforms the initial state $|0\rangle$ to the superposition $(|0\rangle + |1\rangle)/\sqrt{2}$ such that both the states are now equally probable. The detection operators for the two detectors are $D_0 = |0\rangle\langle 0|$ and $D_1 = |1\rangle\langle 1|$.

In the open setup (Fig. 1e), the state after the phase shift becomes, $|\psi_p\rangle = (|0\rangle + e^{i\phi}|1\rangle)/\sqrt{2}$. The intensities recorded by the two detectors are given by the expectation values,

$$S_{p,0} = \langle \psi_p | D_0 | \psi_p \rangle = \frac{1}{2}$$
 and
 $S_{p,1} = \langle \psi_p | D_1 | \psi_p \rangle = \frac{1}{2},$ (1)

independent of the phase introduced. Therefore no interference can be observed and accordingly this setup demonstrates the particle nature of the quantum system. The visibility of the interference

$$\nu = \frac{\max(S) - \min(S)}{\max(S) + \min(S)},\tag{2}$$

is zero in this case.

The equivalent quantum circuit for the closed interferometer is shown in Fig. 1f. After the second Hadamard one obtains the state, $|\psi_{\rm w}\rangle = \cos\frac{\phi}{2}|0\rangle - i\sin\frac{\phi}{2}|1\rangle$, up to a global phase. The intensities recorded by the two detectors are now,

$$S_{\text{w},0} = \langle \psi_{\text{w}} | D_0 | \psi_{\text{w}} \rangle = \cos^2 \frac{\phi}{2} \text{ and}$$

 $S_{\text{w},1} = \langle \psi_{\text{w}} | D_1 | \psi_{\text{w}} \rangle = \sin^2 \frac{\phi}{2}.$ (3)

Thus as a function of ϕ , each detector obtains an interference pattern with visibility $\nu = 1$. This setup clearly demonstrates the wave nature of the target qubit.

In the circuit corresponding to the Wheeler's experiment (Fig. 1g), the decision to insert or not to insert the second Hadamard gate is to be made after the first Hadamard gate has been applied.

In this article we focus on the next modification, that is the quantum delayed-choice experiment [16]. In the equivalent quantum circuit (Fig. 1h), the second Hadamard gate is to be decided in a quantum way. This involves an ancilla spin prepared in a superposition state $\cos \alpha |0\rangle + \sin \alpha |1\rangle$. This state can be prepared by rotating the initial $|0\rangle$ state of ancilla by an angle α about y-axis (using operator $Y_{\alpha} = e^{-i\alpha\sigma_{y}}$). The second Hadamard gate is set to be controlled by the ancilla qubit. If the ancilla is in state $|0\rangle$, no Hadamard gate is applied, else if the ancilla is in state of the two-qubit system after the control-Hadamard gate is

$$|\psi_{\text{WD},\alpha}\rangle = \cos\alpha |\psi_{\text{D}}\rangle |0\rangle + \sin\alpha |\psi_{\text{W}}\rangle |1\rangle, \tag{4}$$

wherein the second ket denotes the state of ancilla. After tracing out the ancilla, the reduced density operator for the system becomes,

$$\rho_{\rm wp} = \cos^2 \alpha |\psi_{\rm p}\rangle \langle \psi_{\rm p}| + \sin^2 \alpha |\psi_{\rm w}\rangle \langle \psi_{\rm w}|. \tag{5}$$

Again, the intensity recorded by each detector can be obtained by calculating the expectation values. For example, the intensity at the detector D0 is,

$$S_{\text{wp,0}}(\alpha, \phi) = \text{tr}[D_0 \rho_{\text{wp}}]$$

$$= \text{tr}[D_0 |\psi_{\text{p}}\rangle \langle \psi_{\text{p}}|] \cos^2 \alpha + \text{tr}[D_0 |\psi_{\text{w}}\rangle \langle \psi_{\text{w}}|] \sin^2 \alpha$$

$$= S_{\text{p,0}} \cos^2 \alpha + S_{\text{w,0}} \sin^2 \alpha$$

$$= \frac{1}{2} \cos^2 \alpha + \cos^2 \frac{\phi}{2} \sin^2 \alpha. \tag{6}$$

It can be immediately seen that the visibility ν for the above interference varies as $\sin^2 \alpha$. When $\alpha=0$, the quantum system has a particle nature and when $\alpha=\pi/2$ it has a wave nature. In the intermediate values of α , the quantum system is morphed in between the particle and the wave nature. In the following section we describe the experimental demonstration of morphing of a quantum system between wave and particle behaviors.

III. EXPERIMENT

The sample consisted of $^{13}\text{CHCl}_3$ (Fig. 2a) dissolved in CDCl₃. Here ^{1}H and ^{13}C spins are used as the target and the ancilla qubits respectively. The two spins are coupled by indirect spin-spin interaction with a coupling constant of J=209 Hz. All the experiments were carried out at an ambient temperature of 300 K in a 500 MHz Bruker NMR spectrometer.

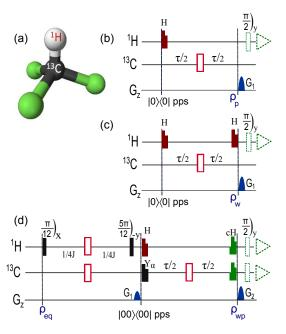


FIG. 2: Molecular structure of chloroform (a) and pulse-sequences (b-d) for different setups of MZI. Figs. (b) and (c) correspond to the open and closed setups respectively, and (d) corresponds to the quantum delayed-choice experiment. The unfilled rectangles are π pulses. Shaped pulses are strongly modulated pulses corresponding to Hadamard gate (H), Y_{α} gate, and control-Hadamard (cH) gate. $\pi/2$ detection pulses are shown in dotted rectangles. J is the coupling constant and τ is the phase-shifting delay. G_1 and G_2 are two pulsed-field-gradients for destroying coherences. In (d) two separate experiments for 1 H and 13 C are recorded after applying respective $\pi/2$ detection pulses. $\rho_{\rm eq}$, $\rho_{\rm p} = |\psi_{\rm p}\rangle\langle\psi_{\rm p}|$, $\rho_{\rm w} = |\psi_{\rm w}\rangle\langle\psi_{\rm w}|$, and $\rho_{\rm wp} = |\psi_{\rm wp}\rangle\langle\psi_{\rm wp}|$ represent the states at different time instants.

A. Open and closed interferometers

The pulse-sequences corresponding to open and closed setups of MZI are shown in Fig. 2(b-c). In these cases, the circuits (Fig. 1(e-f)) need only a single target qubit and no ancilla qubit. Here $^1\mathrm{H}$ spin is used as the target qubit, and its interaction with $^{13}\mathrm{C}$ spin is refocused during the MZI experiments. Ideally both of these setups need initializing the target qubit to $|0\rangle$ state. In thermal equilibrium at temperature T and magnetic field B_0 , an ensemble of isolated spin-1/2 nuclei exists in a Boltzman mixture,

$$\rho_{\rm eq} = \frac{1}{2} e^{\epsilon/2} |0\rangle\langle 0| + \frac{1}{2} e^{-\epsilon/2} |1\rangle\langle 1|, \tag{7}$$

 $\epsilon = \gamma \hbar B_0/kT$ is a dimensionless constant which depends on the magnetogyric ratio γ of the spin. At ordinary NMR conditions $\epsilon \sim 10^{-5}$ and therefore $\rho_{\rm eq}$ is a highly mixed state. Since preparing a pure $|0\rangle$ state requires extreme conditions, one can alleviate this problem by rewriting the equilibrium state as the pseudopure state

$$\rho_{\rm eq} = |0\rangle\langle 0|_{\rm pps} \approx \frac{1}{2} \left(1 - \frac{\epsilon}{2}\right) \mathbb{1} + \frac{\epsilon}{2} |0\rangle\langle 0|.$$
(8)

The identity part does neither evolve under the Hamiltonians, nor does it give raise to NMR signals, and is therefore ignored. Thus the single qubit equilibrium state effectively mimics the state $|0\rangle$.

In all the cases (Fig. 2(b-d)), the first Hadamard gate on the target qubit is followed by the phase shift. A 100 Hz resonance off-set of $^1{\rm H}$ spin was used to introduce the desired phase shift $\phi(\tau)=200\pi\tau$, with the net free-precession delay τ . Experiments were carried out at 21 linearly spaced values of ϕ in the range $[0,2\pi]$. The $^{13}{\rm C}$ spin was set on-resonance and the J-evolution during τ was refocused with a π pulse on $^{13}{\rm C}$.

Unlike the open interferometer (Fig. 2b), the closed interferometer (Fig. 2c) has a second Hadamard gate. In both of these cases, the intensity recorded by D1 detector corresponds to the expectation value of $D_0 = |0\rangle\langle 0|$ operator, which is a diagonal element of the density operator. To measure this element, we destroy all the offdiagonal elements (coherences) using a pulsed field gradient (PFG) G_1 , followed by a $(\pi/2)_u$ detection pulse. The most general diagonal density operator for a single qubit is $\rho = \frac{1}{2}\mathbb{1} + c\sigma_z$, where c is the unknown constant to be determined. After applying the $(\pi/2)_y$ detection pulse, we obtain $\frac{1}{2}\mathbb{1} + c\sigma_x$. The corresponding NMR signal is proportional to c. The experimental NMR spectra for the open and closed setups are shown in Fig. 3. These spectra are normalized w.r.t. equilibrium detection. Since both the pathways created by BS1 are equally probable in the open MZI, c=0 and therefore spectrum vanishes. On the other hand, because of the second beam-splitter (BS2) in closed MZI, c becomes ϕ dependent, and hence the interference pattern.

The corresponding intensities $S_{p(w),0} = c + 1/2$ are shown in Fig. 4. The theoretical values from expressions (1) and (3) are also shown in solid lines. The experimental visibility of interference in the particle case is 0.02 and that in the wave case is 0.97. As explained in the previous section, the open setup demonstrates the particle nature and the closed setup demonstrates the wave nature.

B. Quantum delayed-choice experiment

The circuit for quantum delayed-choice experiment is shown in Fig. 1h and the corresponding NMR pulse-sequence is shown in Fig. 2d. This circuit requires one target qubit (¹H) and one ancilla qubit (¹³C). The equilibrium state of the two-qubit system does not correspond



FIG. 3: The experimental spectra obtained after the open (top trace) and closed (bottom trace) setups of MZI. Each spectrum (pair of lines) corresponds to one of the 21 linearly spaced values of ϕ in the range $[0, 2\pi]$.

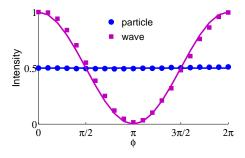


FIG. 4: The experimental intensities $S_{\rm p,0}$ (particle) and $S_{\rm w,0}$ (wave) at various values of ϕ .

to a pseudopure state and therefore it is necessary to redistribute the populations to achieve the desired pseudopure state. We used spatial averaging technique to prepare the pseudopure state [17]

$$\rho_{\rm pps} = \frac{1 - \epsilon'}{4} \mathbb{1} + \epsilon' |00\rangle \langle 00|, \tag{9}$$

where ϵ' is the residual purity.

All the gates on the target and the ancilla were realized using strongly modulated pulses (SMPs) [18, 19]. The SMPs were constructed to be robust against radio-frequency inhomogeneities with an average Hilbert-Schmidt fidelity of over 0.995 over $\pm 10\%$ distribution of radio-frequency amplitudes. After the control-Hadamard gate, the state of the two-qubit system is expressed by the density operator $\rho_{\rm wp}$ (eqn. 5) up to the unit background.

The interference $S_{\rm wp,0}$ (in eqn. 6) due to the detection operator $D_0 = |00\rangle\langle00|$ can be obtained by measuring the first diagonal element of the density matrix, and hence complete density matrix tomography is not necessary [20]. As in the single qubit case, we apply a PFG G_2 which averages out all the coherences and retains only

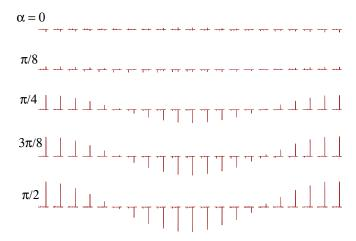


FIG. 5: The experimental spectra obtained after the quantum delayed choice experiment with $(\pi/2)_y$ detection pulse on target (¹H) qubit. These spectra are recorded with 21 equally spaced values of $\phi \in [0, 2\pi]$ and at different α values (as indicated). In each spectrum, only one line is expected due to the preparation of pseduopure state.

the diagonal part of the density matrix. The most general diagonal density matrix of a two-qubit system is of the form

$$\rho = \frac{1}{4} \mathbb{1} \otimes \mathbb{1} + c_1 \sigma_z \otimes \mathbb{1} + c_2 \mathbb{1} \otimes \sigma_z + c_3 \sigma_z \otimes \sigma_z, \quad (10)$$

with the unknown constants c_1 , c_2 , and c_3 .

Recording the target spectrum after a $(\pi/2)_y$ pulse on the above state gives two signals proportional to c_1+c_3 and c_1-c_3 . The spectra of the target qubit at various values of ϕ and α are shown in Fig. 5. The signals obtained after applying a $(\pi/2)_y$ pulse on either qubit after preparing the $|00\rangle$ pseudopure state are used to normalize these intensities. In each spectrum, the left transition (corresponding to the $|0\rangle$ state of ancilla), vanishes because of the particle nature (similar to the top trace of Fig. 3) and the right transition (corresponding to the $|1\rangle$ state of ancilla) displays the interference pattern because of the wave nature (similar to the bottom trace of Fig. 3).

Similarly, recording the ancilla spectrum after a $(\pi/2)_y$ pulse gives two signals proportional to c_2+c_3 and c_2-c_3 . From these four transitions one can precisely determine all the three unknowns c_1 , c_2 , and c_3 , and obtain the population $S_{\text{wp},0} = 1/4 + c_1 + c_2 + c_3$. Calculated experimental intensities $S_{\text{wp},0}$ are shown in Fig. 6a. The intensities were measured for five values of α in the range $[0,\pi/2]$, and for 21 values of ϕ in the range $[0,2\pi]$. The theoretical values from expression (6) are also shown in solid lines. The experimental values were found to have small random errors with a standard deviation less than 0.01. The significant systematic errors are due to experimental limitations such as radio-frequency inhomogeneity and spectrometer non-linearities.

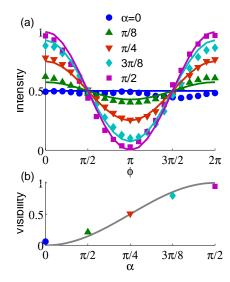


FIG. 6: The intensities $S_{\text{wp},0}(\alpha,\phi)$ versus phase ϕ for different values of α (a) and the visibility ν versus α (b). The theoretical values are shown in solid lines and the experimental results are shown by symbols.

The visibility ν calculated at different values of α are plotted in Fig. 6b. The theoretical visibility varies as $\sin^2 \alpha$ as explained in the section II. There appears a general agreement between the quantum mechanical predication (solid-line) and the experiments (symbols).

IV. CONCLUSIONS

We have studied the open and closed setups of Mach-Zehnder interferometer using nuclear spin qubits, and demonstrated the particle-like and wave-like behaviors of the target qubit. Previously NMR interferometer has been used to study dipolar oscillations in solid state NMR [21] and to measure geometric phases in multi-level systems [22–24]. We have reported the first experimental demonstration of the quantum delayed-choice experiment using NMR interferometry.

Bohr's complementarity principle is based on mutually exclusive experimental arrangements. However, the quantum delayed-choice experiment proposed by Ionicioiu and Terno [16], suggests that we can study the complementary properties like particle and wave behavior of a quantum system in a single experimental setup if the ancilla is prepared in a quantum superposition. This experiment is the quantum version of the Wheeler's delayed-choice experiment. The quantum delayed-choice experiment suggests a reinterpretation of complementarity principle: instead of complementary experimental setups, the new proposal suggests complementarity in the experimental data.

The NMR systems provide perfect platforms for studying such phenomena. In our experiments we found a general agreement between the intensities and the visi-

bilities of the interference with the theoretically expected values. These experiments not-only confirm the intrinsic wave-particle duality of quantum systems, but also demonstrates continuous morphing of quantum systems between wave and particle behavior of the target qubit depending on the quantum state of the ancilla qubit.

ported by DST project SR/S2/LOP-0017/2009. S.S.Roy acknowledges CSIR for research fellowship.

Acknowledgment

Authors gratefully acknowledge Prof. Anil Kumar and Dr. Vikram Athalye for discussions. This work was sup-

- [1] C. Huygens, *Treatise on Light*, e-text University of Chicago Press.
- [2] Nicholas Humez, Opticks or, a treatise of the reflexions, refractions, inflexions and colours of light Octavo edition. Palo Alto, California.
- [3] T. Young, Phil. Trans. R. Soc. Lond. 94, 1-16 (1804).
- [4] M. Planck, Annalen der Physik, 4 553 (1901).
- [5] A. Einstein, Annalen der Physik 17 132 (1905).
- [6] W. Greiner, Quantum Mechanics: An Introduction, Springer (2001).
- [7] N. Bohr, Quantum Theory and Measurement, edited by J. A. Wheeler and W. H. Zurek, Princeton University Press, Princeton, NJ (1984).
- [8] L. Zehnder, Z. Instrumentenkunde, 11, 275 (1891).
- [9] L. Mach, Z. Instrumentenkunde, **12**, 89 (1892).
- [10] P. Grangier, G. Roger and A. Aspect, Europhys. Lett., 1, 173 (1986).
- [11] D.Bohm and B.J.Hiley, *The Undivided Universe*, Routledge (1993).
- [12] J. A. Wheeler, Mathematical Foundations of Quantum Mechanics, edited by A. R. Marlow, Academic, New York (1978).
- [13] J. A. Wheeler, Quantum Theory and Measurement,

- edited by J. A. Wheeler and W. H. Zurek, Princeton University Press, Princeton, NJ (1984).
- [14] A. J. Leggett, Compendium of Quantum Physics, edited by D. Greenberger, K. Hentschel, and F. Weinert, Springer, Berlin (2009).
- [15] V. Jacques, Science, **315**, 966 (2007).
- [16] R. Ionicioiu and D. R. Terno, Phys. Rev. Lett. 107, 230406 (2011).
- [17] D. G. Cory, M. D. Price, and T. F. Havel, Physica D, 120, 82 (1998).
- [18] E. M. Fortunato, M. A. Pravia, N. Boulant, G. Teklemariam, T. F. Havel, and D. G. Cory, J. Chem. Phys. 116, 7599 (2002).
- [19] T. S. Mahesh and Dieter Suter, Phys. Rev. A 74, 062312 (2006).
- [20] S. S. Roy and T. S. Mahesh, J. Magn. Reson. 206, 127 (2010).
- [21] M. E. Stoll, Phil. Trans. R. Soc. London, 299, 565 (1981).
- [22] D. Suter, K. T. Mueller, and A. Pines, Phys. Rev. Lett. 60, 1218 (1988).
- [23] A. Ghosh and A. Kumar, Phys. Lett. A **349**, 27 (2006).
- [24] H. Chen, M. Hu, J. Chen, and J. Du, Phys. Rev. A, 80, 054101 (2009).