## arXiv:1110.0743v1 [cond-mat.str-el] 4 Oct 2011

## **Detecting Quantum Critical Points using Bipartite Fluctuations**

Stephan Rachel,<sup>1</sup> Nicolas Laflorencie,<sup>2</sup> H. Francis Song,<sup>1</sup> and Karyn Le Hur<sup>1</sup>

<sup>1</sup>Department of Physics, Yale University, New Haven, CT 06520, USA

<sup>2</sup>Laboratoire de Physique Théorique, Université de Toulouse, UPS, (IRSAMC), F-31062 Toulouse, France

We show that the concept of *bipartite fluctuations*  $\mathcal{F}$  provides a very efficient tool to detect quantum phase transitions in strongly correlated systems. Using state of the art numerical techniques complemented with analytical arguments, we investigate paradigmatic examples for both quantum spins and bosons. As compared to the von Neumann entanglement entropy, we observe that  $\mathcal{F}$ allows to find quantum critical points with a much better accuracy in one dimension. We further demonstrate that  $\mathcal{F}$  can be successfully applied to the detection of quantum criticality in higher dimensions with no prior knowledge of the universality class of the transition. Promising approaches to experimentally access fluctuations are discussed for quantum antiferromagnets and cold gases.

PACS numbers: 71.10.Pm, 03.67.Mn, 05.30.-d, 05.70.Jk

Quantum phase transitions [1] occur at zero temperature and are solely driven by quantum fluctuations. Hence it is expected that a quantum phase transition should be manifested through the system's entanglement properties [2]. Identifying appropriate measures of entanglement is, however, a non-trivial task. An important tool to access and quantify the amount of entanglement between two sub-sets  $\mathcal{A}$  and  $\mathcal{B}$  of an interacting quantum system is the von Neumann entanglement entropy (EE). In one dimension (1D), conformal field theory and exact calculations have established the logarithmic scaling of the von Neumann entropy [3] for critical systems. For gapped systems the EE saturates to a constant and thus obeys a strict area law (assuming a local Hamiltonian) [4]. Despite these different scaling laws, it was demonstrated recently that the EE could not precisely locate the quantum critical point (QCP) of the frustrated  $J_1 - J_2$  chain [5]. In higher dimensions, it was established that the gapless Heisenberg antiferromagnet (AF) on a square lattice obeys a strict are law [6, 7], as also expected for a gapped phase. In such a situation, it is therefore unlikely that von Neumann EE will be a useful and practical tool to detect QCPs. Conversely, the valence bond entropy has been shown to be a powerful quantity to locate QCPs in any dimension, based on different scaling regimes, but it is restricted to SU(2)-invariant spin systems [5, 8].

The aim of this Letter is to promote a general and more practical quantity to precisely locate QCPs for a larger variety of strongly correlated systems in any dimension d. Using the concept of *bipartite fluctuations* [9– 11]  $\mathcal{F}$  of particle number or magnetization in many-body quantum systems, we focus on systems where such U(1) charges  $\mathcal{O}$  are globally conserved while they locally fluctuate within each subsystems. We define

$$\mathcal{F}_{\mathcal{A}} = \left\langle \left(\sum_{i \in \mathcal{A}} \mathcal{O}_i\right)^2 \right\rangle - \left\langle \sum_{i \in \mathcal{A}} \mathcal{O}_i \right\rangle^2, \tag{1}$$

where the (globally) conserved quantity  $\mathcal{O}$  can be the particle number n or the magnetization  $S^z$ . We show

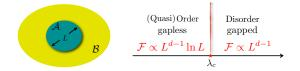


FIG. 1: (color online). For a *d*-dimensional system, the fluctuations  $\mathcal{F}$  within subsystem  $\mathcal{A}$  (of linear size *L*) with respect to  $\mathcal{B}$  provide a precise estimate to locate a QCP at  $\lambda_c$  between gapless (quasi) ordered and gapped disordered phases with disctinct scalings with *L*.

for various models, such as the spin- $\frac{1}{2}$  frustrated  $J_1 - J_2$ AF in 1D, the Bose-Hubbard chain at unit filling, 2D coupled Heisenberg ladders, and Bose-condensed hardcore bosons on a square lattice, that  $\mathcal{F}_{\mathcal{A}}$  provides a very efficient tool to accurately detect quantum criticality in the framework of quantum Monte Carlo (QMC) and Density Matrix Renormalization Group (DMRG) simulations on finite size systems. The key feature of the bipartite fluctuations is the distinct scaling behavior for gapless and gapfull phases in any dimension d [9, 10], as summarized in Fig. 1: within a sub-system of linear size L,  $\mathcal{F}$  exhibits a strict area law for a disordered (gapped) ground-state,  $\mathcal{F}_{\text{gapped}} \propto L^{d-1}$ , whereas for a (quasi) ordered gapless state multiplicative logarithmic corrections appear,  $\mathcal{F}_{gapless} \propto L^{d-1} \ln L$ , thus allowing to precisely locate a QCP between two such regimes. The bipartite fluctuations give an alternative view of the correlation functions since they are dominated by short-range fluctuations [10]. Experimentally, the concept of fluctuations has a very strong potential [11].

One dimensional systems— We now address 1D models, governed by Kosterlitz-Thouless (KT) type quantum phase transitions usually difficult to precisely locate numerically. The first model we study is the frustrated spin- $\frac{1}{2}$   $J_1$ – $J_2$  chain, governed by the Hamiltonian

$$\mathcal{H}(\lambda) = \sum_{i} \left( \mathbf{S}_{i} \cdot \mathbf{S}_{i+1} + \lambda \mathbf{S}_{i} \cdot \mathbf{S}_{i+2} \right) , \qquad (2)$$

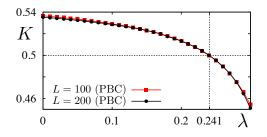


FIG. 2: (color online). Luttinger parameter K of the  $J_1 - J_2$  chain extracted via (3) vs.  $\lambda \equiv J_2/J_1$ . Shown is DMRG data for L = 100 (red squares) and 200 (black dots) for PBC.

where  $J_2/J_1 \equiv \lambda \geq 0$ . For  $\lambda \leq \lambda_c$ , this system has power-law critical correlations. At  $\lambda_c \simeq 0.2412$ , a KT transition into a dimerized phase occurs [12, 13]. As mentioned above, the estimated value for the QCP using EE is not very precise compared to the established methods [12] because the prefactor of the leading term in the EE (*i.e.*, the central charge c) is more or less insensitive to a change of  $\lambda$  close to the QCP [5]. Instead, we detect the transition by observing the behavior of  $\mathcal{F}$  under variation of the control parameter  $\lambda$  which triggers the quantum phase transition. The low-energy theory describing such a quasi-ordered state is the Tomonaga-Luttinger liquid [13], for which [10, 11]

$$\mathcal{F}(L) = \frac{K}{\pi^2} \ln L + \text{cst}, \qquad (3)$$

where K = 1/2 is the Luttinger liquid parameter of this SU(2) point. However, marginally irrelevant operators lead to sizeable logarithmic corrections for K [14], when computed on finite size systems. Interestingly, such corrections vanish precisely at  $\lambda_c$  where K quickly reaches its asymptotic value of 1/2. Thus we have a systematic method at hand to detect this phase transition. In Fig. 2 we have plotted the Luttinger parameter K extracted from finite size DMRG calculations of Eq. (3) versus  $\lambda$ . For PBC and L = 100, 150, 200, and 250, and afterperforming finite-size scaling, we obtain  $\lambda_c = 0.2412(3)$ which agrees very well with the best estimates [12]. While there are a few other techniques available to find the QCP of the  $J_1$ - $J_2$  chain [5, 12, 15, 16], our approach stands out through efficiency and simplicity.

Another interesting model is the Bose-Hubbard chain:

$$\mathcal{H} = -t \sum_{\langle ij \rangle} b_i^{\dagger} b_j + \frac{U}{2} \sum_i n_i (n_i - 1) - \sum_i \mu n_i , \quad (4)$$

where t is the hopping amplitude, U the on-site repulsion, and  $\mu$  the chemical potential. Away from half filling, we expect a superfluid-Mott transition triggered by  $\lambda \equiv t/U$ . The superfluid phase is a Luttinger liquid [17] with Luttinger parameter  $K \geq 1$ . For unit filling, the QPT from a superfluid to a Mott insulator is of KT type

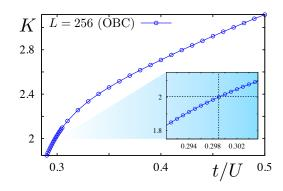


FIG. 3: (color online). Luttinger parameter K of Bose-Hubbard chain extracted via (3) vs.  $\lambda \equiv t/U$  for L = 256 (unit filling) and OBC. We restricted the local boson occupation number to 4 [18, 19]. Inset: zoom close to the transition.

(like in the  $J_1 - J_2$  chain discussed above). The complete  $(\mu, t/U)$  phase diagram was carefully investigated within DMRG in Refs. 18, 19. Here we revisit the problem (restricted to unit filling) and show that we locate the transition with a better accuracy by virtue of the fluctuations. In the superfluid phase, the Green's function  $G(r) = \langle b_r^{\dagger} b_0 \rangle \propto r^{-1/2K}$  decays as a power-law. From Luttinger liquid theory we know that the transition occurs for  $K_c = 2$ , see Ref. 20. In Refs. 18, 19 the Luttinger parameter K was extracted directly from G(r), thus giving an estimate of the critical point  $\lambda_c = 0.297 \pm 0.01$  [19]. The major advantages of our approach is that (i) we have a finite size formula for the fluctuations (*i.e.*, applicability of conformal mappings) contrary to G(r), and (ii) the computational cost of  $\mathcal{F}$  using DMRG (see App. C of Ref. 11) is much lower as compared to the Green's function at large distances. We extract K from  $\mathcal{F}$  for OBC with L = 64, 128, and 256 (the latter is shown in Fig.3). By performing finite size scaling we obtain a much more precise estimate  $\lambda_c = 0.2989(2)$ .

Two dimensions— Let us now move to 2D with a system of coupled spin- $\frac{1}{2}$  AF ladders, depicted in the inset of Fig. 4 (a), and governed by the Hamiltonian

$$\mathcal{H} = \sum_{\text{ladd.}} \mathbf{S}_i \cdot \mathbf{S}_j + \sum_{\text{inter-ladd.}} \lambda \, \mathbf{S}_i \cdot \mathbf{S}_j. \tag{5}$$

This model [21, 22] displays a gapped valence bond solid (VBS) phase for small inter-ladder coupling  $\lambda < \lambda_c$  with  $\lambda_c = 0.31407(5)$  [21], and a gapless Néel ordered phase for  $\lambda > \lambda_c$ . Here we investigate the T = 0 fluctuations of the total magnetization in a region  $\mathcal{A}$  of size  $x \times y$ embedded in a periodic square lattice  $L \times L$ . We choose a sub-system  $\mathcal{A}$  with x = L/2 and y = L which contains an even number of sites. QMC results for the T = 0 [23] expectation of  $\mathcal{F}(L/2)$  are shown in Fig. 4, with square lattices size up to  $L \times L = 10^4$ , for the isotropic square lattice  $\lambda = 1$  (Néel) and for weakly coupled ladders with  $\lambda = 0.1$  (VBS). In contrast with the entanglement (or

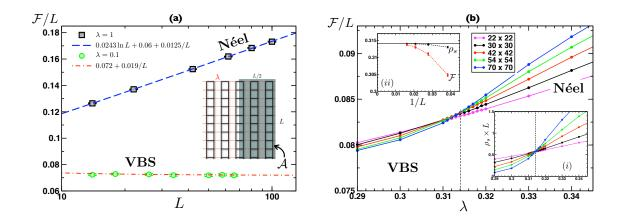


FIG. 4: (color online). Quantum Monte Carlo results for T = 0 fluctuations  $\mathcal{F}$  of the total magnetization in a region  $\mathcal{A}$  for 2D coupled spin- $\frac{1}{2}$  ladders [Eq. (5)], depicted in the inset of (a). Left (a):  $\mathcal{F}/L$  increases logarithmically with L in the Néel regime (black squares  $\lambda = 1$ ) whereas it saturates to a constant in the valence bond state (green circles  $\lambda = 0.1$ ). Right (b):  $\mathcal{F}/L$ , plotted vs.  $\lambda$  for various system sizes, displays a crossing point at  $\lambda_c$ . Insets: (i) crossing of the stiffness  $\rho_s \times L$  at  $\lambda_c$  for the same sizes; (ii) 1/L convergence of the crossing point for  $\mathcal{F}$  (red squares) and  $\rho_s$  (black circles) to the critical value (horizontal black line)  $\lambda_c = 0.31407$  [21].

Rényi) entropy which displays a strict area law in the Néel phase [6, 7] (and presumably also in the VBS phase), the fluctuations follow a rather different scaling [7]:

$$\mathcal{F}(\ell) \sim \begin{cases} \alpha \ell \ln \ell + \beta \ell + \gamma & \text{(Gapless NEEL)} \\ \beta' \ell + \gamma' & \text{(Gapped VBS).} \end{cases}$$
(6)

Therefore,  $\mathcal{F}/\ell$  plotted for different sizes will display a crossing point at  $\lambda_c$ , as we indeed observe in the panel (b) of Fig. 4 where the curves  $\mathcal{F}(L/2)/L$  are plotted for various system sizes. The spin stiffness  $\rho_s$ , also known to be a useful quantity to locate a QCP, is shown in the right inset (ii) of Fig. 4 (b) where one sees a similar crossing for  $\rho_s \times L^{d+z-2}$ , with z = 1 and d = 2. As usual for such a technique, a drift of the crossing point is observed with L, as visible in the left inset (i) of Fig. 4 (b). Already known for a few other models [22, 24], the crossing points obtained from the stiffness converge very rapidly with 1/Lto the bulk value  $\lambda_c$ , whereas we found a slower convergence for the estimates obtained from  $\mathcal{F}/L$ . Despite such effect (which may not be generic but model dependent), we demonstrate here with this simple example that  $\mathcal{F}$  is a very useful quantity to locate a QCP between ordered and disordered phases for d > 1.

One can get even more insight from the behavior of the coefficients  $\alpha$  and  $\beta$  in Eq. (6) as a function of the inter-ladder coupling  $\lambda$  (see Fig. 5). The prefactor  $\alpha$ of the leading term  $\sim L \ln L$  in the Néel phase vanishes at the critical point  $\alpha \sim (\lambda - \lambda_c)^x$ , with  $x \simeq 0.7$  and  $\lambda_c \simeq 0.315$  which agrees within 0.3% with the exact value 0.31407(5) [21]. The area law term  $\beta L$ , displayed in Fig. 5 (b), although certainly non-universal, exhibits a very interesting  $\lambda$ -shape and passes through a maximum  $\beta_c \simeq 0.0835$  at the critical coupling  $\lambda_c$ .

It is important to emphasize that, contrary to the stiff-

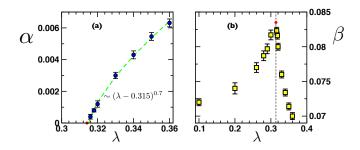


FIG. 5: Prefactors  $\alpha$  and  $\beta$  from Eq. (6) for coupled Heisenberg ladders, extracted from QMC data of Fig. 4, and plotted against  $\lambda$ . (a) The critical point is shown by a red circle, and the green curve is the power-law fit indicated on the plot. (b) The vertical dashed line signals the critical coupling  $\lambda_c$  and the crossing point (red circle) is at  $\beta_c \simeq 0.0835$ .

ness, a prior knowledge of any critical exponent, such as the dynamical exponent z, is not necessary to precisely locate the QCP. Note also that we expect the valence bond entropy [8] to display similar crossing properties for such a SU(2) symmetric Hamiltonian Eq. (5). In order to illustrate further the general character of this method, we focus now on a non-SU(2) model: hard-core bosons on the square lattice. Governed by the Hamiltonian

$$\mathcal{H} = -t \sum_{\langle ij \rangle} \left( b_i^{\dagger} b_j + \text{h.c.} \right) - \mu \sum_i b_i^{\dagger} b_i, \qquad (7)$$

where b are hard-core bosons operators, t the hopping integral and  $\mu$  the chemical potential, hard-core bosons on the square lattice [25] exhibit a particle-hole symmetric phase diagram at T = 0 with a Bose-condensed superfluid state for  $|\mu/t| < 4$ , and trivial Mott insulating phases for  $|\mu/t| > 4$ , the transition between them being in

the universality class of the diluted Bose gas with z = 2. The Bose-condensed (U(1)-broken-symmetry) state is expected to display for  $\mathcal{F}$  (fluctuations of the particle number) a similar scaling as the one observed for SU(2)broken Néel-ordered spins, whereas for the trivial Mott insulators we simply have  $\mathcal{F}_{Mott} = 0$ . In Fig. 6 (a) T = 0QMC results obtained for  $\mathcal{F}$  are shown for 4 representative values of the chemical potential. The prefactor  $\alpha$  of the  $L \ln L$  term is plotted versus the chemical potential  $\mu$ in the right panel of Fig. 6 where we observe a very interesting dome-like shape in the superfluid regime. One can use an interesting analogy with quasi-one dimensional systems where the Josephson type interchain tunneling term will lock the superfluid phase difference between all chains. The low-energy (quasi-ordered) superfluid phase is described in terms of a single macroscopic 1D gapless mode. For a number of chains N = L then we predict  $\mathcal{F} = (KL/\pi^2) \ln L$ . The logarithmic scaling of  $\mathcal{F}$  is controlled by the Luttinger parameter K of the effective theory. In the hydrodynamic description of a Luttinger liquid  $K = \pi \sqrt{\kappa \Upsilon_{\rm sf}}$ , where  $\kappa$  is the compressibility and  $\Upsilon_{\rm sf}$  is the stiffness. This gives  $\alpha = \sqrt{\kappa \Upsilon_{\rm sf}} / \pi$ . A similar quantum-hydrodynamic theory for interacting bosons is obtained in two dimensions using the Gross-Pitaevskii approach. Comparing the prefactor  $\alpha$  with  $\sqrt{\kappa \Upsilon_{\rm sf}}$  (obtained in the same QMC simulation), as shown in Fig. 6(b), gives a very good agreement. We find the following result for the entire superfluid regime:  $\alpha(\mu) = \sqrt{\kappa \Upsilon_{\rm sf}}/p$ with a coefficient  $p \simeq 3.2(1)$ . Scaling relations close to a QCP at  $\lambda_c$  predict  $\Upsilon_{\rm sf} \sim \xi^{2-d-z}$  and  $\kappa \sim \xi^{z-d}$ , thus leading to  $\alpha \sim (\lambda - \lambda_c)^{\nu}$ , which can be compared to Fig. 5 (a) where the exponent  $x \simeq 0.7$  is very close to  $\nu = 0.709(6)$  of the 3D Heisenberg universality class [22].

Conclusion— The concept of bipartite fluctuations of a (strongly correlated) quantum system has been shown for various paradigmatic condensed matter models to be an efficient, accurate, and rather general tool to detect quantum critical points using state of the art numerical techniques. In contrast to the von Neumann entropy, the fluctuations can be successfully used even in two spatial dimensions to find the critical point. Promising paths to directly measure the fluctuations have been proposed recently [11]; particularly interesting proposals are quantum magnets in an external magnetic field with Meissner screens (covering region  $\mathcal{B}$ ) as well as direct measurement of  $\mathcal{F}$  using single atom microscopes [26]. A next step will be to test the usefulness of this tool for unconventional quantum criticality [27].

SR acknowledges support from DFG under Grant No. RA 1949/1-1 and partially from NSF DMR 0803200, and thanks P. Schmitteckert for use of his DMRG code. HFS and KLH acknowledges support from NSF DMR 0803200 and from the Yale center for Quantum Information Physics through NSFR DMR-0653377.

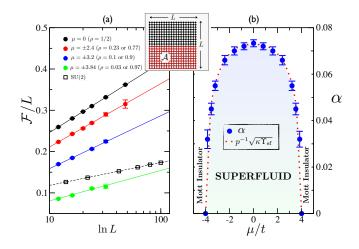


FIG. 6: (color online). QMC results for the fluctuations  $\mathcal{F}$  of the particle number for hard-core bosons on square lattices of size  $L \times L$ , the subsystem  $\mathcal{A}$  being half the lattice (see inset). (a)  $\mathcal{F}/L$  plotted against  $\ln L$  for 4 representative fillings indicated on the plot, and compared to the SU(2) Heisenberg model. (b) Prefactor  $\alpha$ , obtained from fits to the form Eq. (6), shown over the entire regime versus  $\mu/t$  together with  $\sqrt{\kappa \Upsilon_{\rm sf}}/p$  from QMC, with p = 3.2(1).

- [1] M. Vojta, Rep. Prog. Phys. 66, 2069 (2003).
- [2] A. Osterloh, L. Amico, G. Falci, and R. Fazio, Nature 416, 608 (2002); L. Amico, R. Fazio, A. Osterloh, and V. Vedral, Rev. Mod. Phys. 80, 517 (2008).
- [3] C. Holzhey, F. Larsen, and F. Wilczek, Nuclear Physics B 424, 443 (1994); G. Vidal, J. I. Latorre, E. Rico, and A. Kitaev, Phys. Rev. Lett. 90, 227902 (2003); P. Calabrese and J. Cardy, J. Stat. Mech. P06002 (2004).
- M. B. Hastings, J. Stat. Mech. P08024 (2007); J. Eisert, M. Cramer, and M. B. Plenio, Rev. Mod. Phys. 82, 277 (2010).
- [5] F. Alet, I. P. McCulloch, S. Capponi, and M. Mambrini, Phys. Rev. B 82, 094452 (2010).
- [6] A. B. Kallin, I. Gonzales, M. B. Hastings, and R. G. Melko, Phys. Rev. Lett. **103**, 117203 (2009); M. B. Hastings, I. Gonzalez, A. B. Kallin, and R. G. Melko, *ibid* **104**, 157201 (2010).
- [7] H. F. Song, N. Laflorencie, S. Rachel, and K. Le Hur, Phys. Rev. B 83, 224410 (2011).
- [8] F. Alet, S. Capponi, N. Laflorencie and M. Mambrini, Phys. Rev. Lett. 99, 117204 (2007).
- [9] D. Gioev and I. Klich, Phys. Rev. Lett. 96, 100503 (2006).
- [10] H. F. Song, S. Rachel, and K. Le Hur, Phys. Rev. B 82, 012405 (2010).
- [11] H. F. Song, S. Rachel, C. Flindt, I. Klich, N. Laflorencie, and K. Le Hur, arXiv:1109.1001
- [12] K. Okamoto and K. Nomura, Phys. Lett. A 169, 433 (1992); S. Eggert, Phys. Rev. B 54, R9612 (1996).
- [13] F. D. M. Haldane, Phys. Rev. B 25, 4925 (1982).
- [14] N. Laflorencie, S. Capponi, and E. S. Sørensen, Eur. Phys. J. B 24, 77 (2001).
- [15] R. Thomale, D. P. Arovas, and B. A. Bernevig, Phys.

Rev. Lett. 105, 116805 (2010).

- [16] M. Thesberg and E. S. Sørensen, arXiv:1110.0353
- [17] T. Giamarchi, Quantum Physics in One Dimension (Oxford University Press, Oxford, 2004).
- [18] T. D. Kühner and H. Monien, Phys. Rev. B 58, R14741 (1998).
- [19] T. D. Kühner, S. R. White, and H. Monien, Phys. Rev. B 61, 12474 (2000).
- [20] T. Giamarchi and A. J. Millis, Phys. Rev. B 46, 9325 (1992).
- [21] M. Matsumoto, C. Yasuda, S. Todo, and H. Takayama, Phys. Rev. B 65, 014407 (2002).
- [22] S. Wenzel, L. Bogacz, and W. Janke, Phys. Rev. Lett.

101, 127202 (2008).

- [23] To overcome finite-T effects and get ground-state estimates, QMC simulations were performed at  $\beta/L = 10J$ .
- [24] L. Wang, K. Beach, and A. Sandvik, Phys. Rev. B 73, 014431 (2006).
- [25] K. Bernardet, G. G. Batrouni, J.-L. Meunier, G. Schmid, M. Troyer, and A. Dorneich, Phys. Rev. B 65, 104519 (2002).
- [26] W. S. Bakr et al., Science **329**, 547 (2010); J. F. Sherson et al., Nature **467**, 68 (2010).
- [27] A. W. Sandvik, Phys. Rev. Lett. 98, 227202 (2007).