On the Minimum Attention and the Anytime Attention Control Problems for Linear Systems: A Linear Programming Approach

M.C.F. Donkers P. Tabuada W.P.M.H. Heemels*

Abstract

In this paper, we present two control laws that are tailored for control applications in which computational and/or communication resources are scarce. Namely, we consider minimum attention control, where the 'attention' that a control task requires is minimised given certain performance requirements, and anytime attention control, where the performance under the 'attention' given by a scheduler is maximised. Here, we interpret 'attention' as the inverse of the time elapsed between two consecutive executions of a control task. By focussing on linear plants, by allowing for only a finite number of possible intervals between two subsequent executions of the control task, by making a novel extension to the notion of control Lyapunov functions and taking these novel extended control Lyapunov function to be ∞-norm-based, we can formulate the aforementioned control problems as online linear programs, which can be solved efficiently. Furthermore, we provide techniques to construct suitable ∞-normbased extended control Lyapunov functions for our purposes. Finally, we illustrate the resulting control laws using numerical examples. In particular, we show that minimum attention control outperforms an alternative implementation-aware control law available in the literature.

1. Introduction

A current trend in control engineering is to no longer implement controllers on dedicated platforms having dedicated communication channels, but in embedded microprocessors and using (shared) communication networks. Since in such an environment the control task has to share computational and communication resources with other tasks, the availability of these resources is limited and might even be time-varying. Despite the fact that resources are scarce, controllers are typically still implemented in a time-triggered fashion, in which the control task is executed periodically. This design choice is motivated by the fact that it enables the use of the well-developed theory on sampled-data systems, e.g., [1, 2], to design controllers and analyse the resulting closed-loop systems. This design choice, however, leads to over-utilisation of the available resources and requires over-provisioned hardware, as it might not be necessary to execute the control task every period. For this reason, several alternative control strategies have been developed to reduce the required computation and communication resources needed to execute the control task.

Two of such approaches are event-triggered control, see, e.g., [3–6], and self-triggered control, see, e.g., [7–9]. In event-triggered control and self-triggered control, the control law consists of two elements: namely, a feedback controller that computes the control input, and a triggering mechanism that determines when the control task should be executed. The difference between event-triggered control and self-triggered control is that in the former the triggering mechanism uses current measurements, while in the latter it uses predictions using previously sampled and transmitted data and knowledge on the plant dynamics, meaning that it is the controller itself that triggers the execution of the control task. Current design methods for event-triggered control and self-triggered control are emulation-based approaches, by which we mean that

^{*}This work is partially supported by the Dutch Science Foundation (STW) and the Dutch Organization for Scientific Research (NWO) under the VICI grant "Wireless controls systems: A new frontier in automation", by the European 7th Framework Network of Excellence by the project "Highly-complex and networked control systems (HYCON2-257462)", and by the project "Decentralised and Wireless Control of Large-Scale Systems (WIDE-224168)", and by the National Science Foundation (NSF) award 0834771.

Tijs Donkers and Maurice Heemels are with the Hybrid and Networked Systems group of the Department of Mechanical Engineering of Eindhoven University of Technology, Eindhoven, the Netherlands, {m.c.f.donkers, m.heemels}@tue.nl. Paulo Tabuada is with the Cyber-Physical Systems Laboratory of the Department of Electrical Engineering at the University of California, Los Angeles, CA. USA, tabuada@ee.ucla.edu.

the feedback controller is designed for an ideal implementation, while subsequently the triggering mechanism is designed (based on the given controller). Since the feedback controller is designed before the triggering mechanism, it is difficult, if not impossible, to obtain an optimal design of the combined feedback controller and triggering mechanism in the sense that the minimum number of controller executions is achieved while guaranteeing a certain level of closed-loop performance. Hence, no solution to the codesign problem currently exists.

An alternative way to handle limited computation and communication resources is by using so-called *anytime control* methods, see, e.g., [10–12]. These are control laws that are able to compute a control input, given a certain minimum amount of computation resources allotted by a scheduler, while providing a 'better' control input whenever more computation resources are available. What is meant by 'better', varies from computing more control inputs [12], computing more future control inputs [10], or computing the control input using a higher-order dynamical controller [11].

In this paper, we consider two methodologies that are able to handle scarcity in computation and communication resources. The first methodology adopts minimum attention control (MAC), see [13], in which the objective is to minimise the attention the control loop requires, i.e., MAC maximises the next execution instant, while guaranteeing a certain level of closed-loop performance. Note that this control strategy is similar to self-triggered control, where also the objective is to have as few control task executions as possible given a certain closed-loop performance requirement. However, contrary to self-triggered control, MAC is typically not designed using emulation-based approaches in the sense that it does not require a separate feedback controller to be available before the triggering mechanism can be designed. Clearly, this joint design procedure is more likely to yield a (close to) optimal design than the sequential design procedure would. The second methodology, proposed in this paper, is more in line with anytime control, as discussed above. Namely, by assuming that after each execution of the control task, the control input cannot be recomputed for a certain amount of time as specified by a scheduler, anytime attention control (AAC) finds a control input that maximises the performance of the closed-loop system, given this time-varying computation constraint. This setting is realistic in many embedded and networked systems, where a real-time scheduler distributes the available resources among all tasks, and hence, determines online, the execution instants of the control task.

The control problems studied in this paper are sim-

ilar to the ones studied in [14]. However, we focus on linear systems, which allows us propose a novel computational procedure to solve the control problems at hand. As was already observed in [14], the MAC and AAC problem are related and the same solution strategy can be used to solve both problems. This will also be the case in this paper. In the solution strategy we propose, we focus on linear plants, as already mentioned, consider only a finite number of possible interexecution times, and employ a novel form of control Lyapunov functions (CLFs) that are based on ∞-norms. This allows us to formulate both the MAC and the AAC problem as linear programs (LPs), which can be efficiently solved online, thereby alleviating the computational burden as experienced in [14]. The CLFs we propose can be seen as an extension of the CLFs for sampled-data systems and will enable to guarantee a certain level of performance. These extended CLFs will be formulated for general sampled-data systems, but to arrive at LP-based MAC and AAC strategies, we particularise to ∞-norm-based functions, see, e.g., [15, 16]. In order to set up the online LPs properly, we will propose a method to construct a suitable extended CLF, i.e., that guarantees the LPs to be feasible and, for the MAC problem, yields an upper bound on the attention needed to realise a certain closed-loop performance and, for the AAC problem, yields a lower bound on the performance, given a certain attention. We will illustrate the theory using two numerical examples. In particular, we will show that MAC outperforms the self-triggered control strategy of [9].

1.1. Nomenclature

The following notational conventions will be used. For a vector $x \in \mathbb{R}^n$, we denote by $[x]_i$ its i-th element and by $\|x\|_p := \sqrt[p]{\sum_{i=1}^n |x_i|^p}$ its p-norm, $p \in \mathbb{N}$, and by $\|x\|_{\infty} = \max_{i=\{1,\dots,N\}} |x_i|$, its ∞ -norm. For a matrix $A \in \mathbb{R}^{n \times m}$, we denote by $A^{\top} \in \mathbb{R}^{m \times n}$ the transposed of matrix $A \in \mathbb{R}^{n \times m}$, $\|A\|_p := \max_{x \neq 0} \frac{\|Ax\|_p}{\|x\|_p}$, denotes its induced p-norm, $p \in \mathbb{N} \cup \{\infty\}$. We denote the set of nonnegative real numbers by $\mathbb{R}_+ := [0,\infty)$, and for a function $f : \mathbb{R}_+ \to \mathbb{R}^n$, we denote the limit from above for time $t \in \mathbb{R}_+$ by $\lim_{s\downarrow t} f(s)$, provided that it exists. Finally, to denote a set-valued function F from \mathbb{R}^n to \mathbb{R}^m , we write $F : \mathbb{R}^n \hookrightarrow \mathbb{R}^m$, meaning that $F(x) \subseteq \mathbb{R}^m$ for each $x \in \mathbb{R}^n$.

2. Problem Formulation

In this section, we formulate the minimum attention and the anytime attention control problems. To do so, let us consider a linear time-invariant (LTI) plant

given by

$$\frac{\mathrm{d}}{\mathrm{d}t}x = Ax + Bu,\tag{1}$$

where $x \in \mathbb{R}^{n_x}$ denotes the state of the plant and $u \in \mathbb{R}^{n_u}$ the input applied to the plant. The plant is controlled in a sampled-data fashion, based on the zero-order hold (ZOH):

$$u(t) = \hat{u}_k$$
, for all $t \in [t_k, t_{k+1})$, (2)

where the discrete-time control inputs \hat{u}_k , $k \in \mathbb{N}$, and the strictly increasing sequence of execution instants $\{t_k\}_{k\in\mathbb{N}}$ are given by either one of the solutions to the following two control problems:

• The minimum attention control (MAC) Problem: Find the set-valued function $F_{\text{MAC}}: \mathbb{R}^{n_x} \hookrightarrow \mathbb{R}^{n_u}$ and the function $h: \mathbb{R}^{n_x} \to \mathbb{R}_+$ such that

$$\begin{cases} \hat{u}_k \in F_{\text{MAC}}(x(t_k)) \\ t_{k+1} = t_k + h(x(t_k)), \end{cases}$$
 (3)

for all $k \in \mathbb{N}$, renders the plant (1) with ZOH (2) stable and guarantees a certain level of performance, both defined in an appropriate sense, while, for each $x \in \mathbb{R}^{n_x}$, h(x) is as large as possible.

• The anytime attention control (AAC) Problem: Find the set-valued function $F_{AAC}: \mathbb{R}^{n_x} \times \mathbb{R}_+ \hookrightarrow \mathbb{R}^{n_u}$ such that

$$\begin{cases} \hat{u}_k \in F_{\text{AAC}}(x(t_k), h_k) \\ t_{k+1} = t_k + h_k, \end{cases}$$
 (4)

for all $k \in \mathbb{N}$, renders the plant (1) with ZOH (2) stable and maximises performance in an appropriate sense, assuming that h_k , $k \in \mathbb{N}$, is given at time t_k by the real-time scheduler.

Note that the mappings F_{MAC} and F_{AAC} in the problems above are set-valued functions, i.e., $F_{\text{MAC}}(x) \subseteq \mathbb{R}^{n_u}$, for all $x \in \mathbb{R}^{n_x}$, and $F_{\text{AAC}}(x,h) \subseteq \mathbb{R}^{n_u}$, for all $x \in \mathbb{R}^{n_x}$ and $h \in \mathbb{R}_+$. This means that \hat{u}_k , $k \in \mathbb{N}$, can be chosen from a subset F_{MAC} or F_{AAC} of \mathbb{R}^{n_u} , at time t_k , while still guaranteeing the required properties of the MAC and AAC problems.

To make the preceding problems well defined we need to give a precise meaning to the words stability and performance qualifying the solutions of the closed-loop system given by (1), (2), with (3) or (4).

Definition 2.1 The system (1), (2), with (3) or (4), is said to be globally exponentially stable (GES) with a

convergence rate $\alpha > 0$ and a gain $c \ge 0$, if for any initial condition x(0), the corresponding solutions satisfy

$$||x(t)|| \le ce^{-\alpha t} ||x(0)||,$$
 (5)

for all $t \in \mathbb{R}_+$.

The notion of performance used in this paper is explicitly expressed in terms of the convergence rate α as well as the gain c. Only requiring a desired convergence rate α (in the MAC problem), or maximising it (in the AAC problem), could yield a very large gain c and, thus, could yield unacceptable closed-loop behaviour. As we will show below (see Lemma 3.2), the gain c typically becomes large when the time between two controller executions, i.e., $t_{k+1} - t_k$, is large, and, therefore, special measures have to be taken to prevent the gain c from becoming unacceptably large.

3. Formulating the Control Problems using Control Lyapunov Functions

In this section, we will propose a solution to the two considered control problems by formulating them as optimisation problems. In these optimisation problems, we will use a extension to the notion of control Lyapunov functions (CLFs). Before doing so, we will briefly revisit some existing results on CLFs, see, e.g., [17,18], and how they can be used to design control laws that render the plant (1) with ZOH (2) GES.

3.1. Preliminary Results on CLFs

Let us now briefly revisit CLFs, see, e.g., [17, 18], for periodic sampled-data systems, i.e., for the plant (1) with ZOH (2), in which $t_{k+1} = t_k + h$, $k \in \mathbb{N}$, for some fixed h > 0.

Definition 3.1 Consider the plant (1) with ZOH (2) and $t_{k+1} = t_k + h$, $k \in \mathbb{N}$. The function $V : \mathbb{R}^{n_x} \to \mathbb{R}$ is said to be a control Lyapunov function (CLF) for (1) and (2), a convergence rate $\alpha > 0$ and a control gain bound $\beta > 0$, if there exist constants $\underline{a}, \overline{a} \in \mathbb{R}_+$ and $q \in \mathbb{N}$, such that for all $x \in \mathbb{R}^{n_x}$

$$\underline{a}\|x\|^q \leqslant V(x) \leqslant \overline{a}\|x\|^q,\tag{6}$$

and, for all $x \in \mathbb{R}^{n_x}$, there exists a control input $\hat{u} \in \mathbb{R}^{n_u}$, satisfying $\|\hat{u}\| \leq \beta \|x\|$ and

$$V(e^{Ah}x + \int_0^h e^{As} ds B\hat{u}) \leqslant e^{-\alpha qh}V(x). \tag{7}$$

Based on a CLF for a convergence rate $\alpha > 0$ and a control gain bound $\beta > 0$ as in Definition 3.1, the con-

trol law

$$\begin{cases} \hat{u}_{k} \in F(x) := \{ u \in \mathbb{R}^{n_{u}} | \|u\| \leqslant \beta \|x\|, \text{ and} \\ f(x, u, h, \alpha) \leqslant 0 \}, \\ t_{k+1} = t_{k} + h, \end{cases}$$
(8)

in which

$$f(x, u, h, \alpha) := V(e^{Ah}x + \int_0^h e^{As}B ds u) - e^{-\alpha qh}V(x),$$
 (9)

renders the plant (1) with ZOH (2) GES with a convergence rate $\alpha > 0$ and a gain $c \ge 0$, as we will show in the following lemma.

Lemma 3.2 Assume there exist a CLF for a convergence rate $\alpha > 0$ and a control gain bound $\beta > 0$, in the sense of Definition 3.1 for (1) with (2). Then, the control law (8) renders the plant (1) with ZOH (2) GES with the convergence rate α and the gain

$$c := \sqrt[q]{\frac{\overline{a}}{\underline{a}}} \Big(\|e^{Ah}\| + \beta \int_0^h \|e^{As}B\| \mathrm{d}s \Big) e^{\alpha h}. \tag{10}$$

Proof: This lemma is a special case of Lemma 3.4 that we will present and prove below. \Box

Lemma 3.2 states that the existence of a CLF for a convergence rate α and a control gain bound $\beta > 0$ yields that the solutions of the closed-loop system given by (1), (2), (8), (9) and $t_{k+1} = t_k + h$ are upper bounded as in (5) with convergence rate α and gain c as in (10). The result of Lemma 3.2 also illustrates why it is important to express the notion of performance both in terms of the convergence rate α as well as the gain c, as was mentioned at the end of Section 2. Namely, even though a CLF could guarantee GES with a certain convergence rate α , for some control gain bound β and for any arbitrarily large h, by using the CLF in the control law (8), the consequence is that the guaranteed gain c becomes extremely large, see (10). In particular, c grows exponentially as h becomes larger, which (potentially) yields undesirably large responses for large interexecution times $h = t_{k+1} - t_k$, $k \in \mathbb{N}$. To avoid having such unacceptable behaviour, we propose an alternative control design methodology in this paper that is able to guarantee a desired convergence rate α , as well as a desired gain c. This requires an extension of the CLF defined above.

3.2. Extended Control Lyapunov Functions

The observation that the interexecution time h influences the gain c is important to allow the MAC and AAC problems to be formalised using CLFs. Namely, in order to achieve sufficiently high performance, (10)

indicates that the interexecution time h has to be selected sufficiently small. This, however, contradicts the MAC and the AAC problems, where in the former the interexecution time is to be maximised and in the latter it is time varying and specified by a scheduler. We therefore propose an extended control Lyapunov function (eCLF), which we will subsequently use to solve the MAC and the AAC problems. Roughly speaking, the eCLF is such that it does not only decrease from t_k to t_{k+1} , but also from t_k to intermediate time instants $t_k + \hbar_l$, where $\hbar_l \in \mathcal{H} := \{\hbar_1, \dots, \hbar_L\}$ satisfying $h_{l+1} > h_l > 0$, for all $l \in \{1, \dots, L-1\}$, and $\hbar_L := t_{k+1} - t_k, L \in \mathbb{N}$. The existence of such an eCLF guarantees high performance, even though the interexecution time $t_{k+1} - t_k$, $k \in \mathbb{N}$, can be large, as we will formally show after giving the formal definition of the eCLF.

Definition 3.3 Consider the plant (1), with ZOH (2) and $t_{k+1} = t_k + \hbar_L$, $k \in \mathbb{N}$, and the set $\mathcal{H} := \{\hbar_1, \dots, \hbar_L\}$. The function $V : \mathbb{R}^{n_x} \to \mathbb{R}$ is said to be an extended control Lyapunov function (eCLF) for (1) and (2), a convergence rate $\alpha > 0$ and a control gain bound $\beta > 0$ and the set \mathcal{H} , if there exist constants $\underline{a}, \overline{a} \in \mathbb{R}_+$ and $q \in \mathbb{N}$, such that for all $x \in \mathbb{R}^{n_x}$

$$\underline{a}\|x\|^q \leqslant V(x) \leqslant \overline{a}\|x\|^q \tag{11}$$

and, for all $x \in \mathbb{R}^{n_x}$, there exists a control input $\hat{u} \in \mathbb{R}^{n_u}$, satisfying $\|\hat{u}\| \leq \beta \|x\|$ and

$$V(e^{A\hbar_l}x + \int_0^{\hbar_l} e^{As} ds B\hat{u}) \leqslant e^{-\alpha q \hbar_l} V(x)$$
 (12)

for all $h_l \in \mathcal{H}$, $l \in \{1, ..., L\}$.

As before, based on an eCLF for a convergence rate $\alpha>0$, a control gain bound $\beta>0$ and a set $\mathscr H$ as in Definition 3.3, the control law

$$\begin{cases} \hat{u}_{k} \in F(x) := \left\{ u \in \mathbb{R}^{n_{u}} | \|u\| < \beta \|x\| \\ & \text{and } f(x, u, \hbar_{l}, \alpha) \leq 0 \\ & \text{for all } l \in \{1, \dots, L\} \right\}, \end{cases}$$

$$t_{k+1} = t_{k} + \hbar_{L}, \tag{13}$$

with $f(x, u, h_l, \alpha)$ as defined in (9), renders the plant (1) with ZOH (2) GES with a convergence rate $\alpha > 0$ and a gain $c \ge 0$, as we will show in the following lemma.

Lemma 3.4 Assume there exist an eCLF for a convergence rate $\alpha > 0$, a control gain bound $\beta > 0$ and a set $\mathcal{H} := \{\hbar_1, \dots, \hbar_L\}$, in the sense of Definition 3.3 for (1) with (2). Then, the control law (13) renders the plant (1) with ZOH (2) GES with the convergence rate α and

the gain

$$c := \sqrt[q]{\frac{\overline{a}}{a}} \Big(\|e^{A\Delta_{\hbar}}\| + \beta e^{\alpha(L-1)\Delta_{\hbar}} \int_{0}^{\Delta_{\hbar}} \|e^{As}B\| ds \Big) e^{\alpha\Delta_{\hbar}}.$$

$$with \ \Delta_{\hbar} := \max_{l \in \{1, \dots, L\}} (\hbar_{l} - \hbar_{l-1}), \ in \ which \ \hbar_{0} := 0.$$

Proof: The proof can be found in the Appendix. \square The existence of an eCLF for a well-chosen set \mathcal{H} (i.e., a sufficiently small Δ_{\hbar}) guarantees high performance in terms of the convergence rate α and the gain c, while still having a large interexecution time $\hbar_L = t_{k+1} - t_k, k \in \mathbb{N}$. Indeed, by using the intermediate time instants $t_k + \hbar_l$, the gain c in (14) is generally much smaller than the gain c in (10). However, making Δ_h too small might lead to infeasibility of the control law, as decreasing Δ_{\hbar} for a fixed interexecution time $t_{k+1} - t_k$ means taking more intermediate times h_l and, thus, that more inequality constraints are added to the set-valued function F in (13), which can cause $F(x) = \emptyset$ for some $x \in \mathbb{R}^{n_x}$. Hence, a tradeoff can be made between the magnitude of the gain c and the number of constraints in F(x) and we will exactly exploit this fact in the solution to the MAC and AAC problems, as we will show below.

3.3. Solving the MAC Problem using eCLFs

We will now propose a solution to the MAC problem. As a starting point, we consider the control law (13), which is based on an eCLF. Indeed, the existence of an eCLF for a convergence rate $\alpha > 0$, a control gain bound $\beta > 0$ and a set \mathcal{H} imply GES with convergence rate α and gain c of the plant (1) with ZOH (2), according to Lemma 3.4. However, given the function V, a convergence rate α , a control gain bound β and the set \mathcal{H} , it might not always be possible to ensure that $F(x) \neq \emptyset$ for all $x \in \mathbb{R}^{n_x}$. We therefore define sets $\mathcal{H}_{\bar{L}} := \{h_1, \dots, h_{\bar{L}}\}$, for $\bar{L} \leq L$, that satisfy $\mathscr{H}_1 \subseteq \mathscr{H}_2 \subseteq \ldots \subseteq \mathscr{H}_L$ and the objective of MAC is to maximise $\bar{L} \in \{1, ..., L\}$ for each given $x \in \mathbb{R}^{n_x}$, such that the hypothesis of Lemma 3.4 are true with \mathcal{H} replaced by $\mathcal{H}_{\bar{I}}$. In other words, for each given $x \in \mathbb{R}^{n_x}$, \bar{L} is maximised such that

$$F_{\bar{L}}(x) := \left\{ u \in \mathbb{R}^{n_u} | \|u\| \leqslant \beta \|x\| \text{ and } f(x, u, \hbar_l, \alpha) \leqslant 0 \right.$$
for all $l \in \{1, \dots, \bar{L}\} \neq \emptyset$,
$$(15)$$

with $f(x, u, h_l, \alpha)$ as defined in (9). We maximise \bar{L} to make the interexecution times $h_{\bar{L}} = t_{k+1} - t_k$ maximal, yielding that the control law requires minimum attention. The resulting control law renders the plant (1) with ZOH (2) GES with convergence rate α and gain c, as in

Lemma 3.4. Note that for $\mathscr{H}_{\bar{L}}$, with $\bar{L} < L$, the gain c is bounded by the gain c resulting from \mathscr{H}_L , because for all $\bar{L} < L$, it holds that $\mathscr{H}_{\bar{L}} \in \mathscr{H}_L$, which guarantees that $\Delta_{\bar{h}}$ does not increase for $\bar{L} < L$. Hence, we only have to select the set \mathscr{H}_L , such that $\Delta_{\bar{h}}$ is as small as desired, to guarantee the desired gain c for the closed-loop system.

The solution to the MAC problem can now be formalised as follows. Given a function V satisfying (11), a convergence rate $\alpha > 0$, a control gain bound $\beta > 0$ and a set $\mathcal{H} := \{\hbar_1, \dots, \hbar_L\}$, the MAC law is given by (3), in which

$$\begin{cases}
F_{\text{MAC}}(x) := F_{\bar{L}^{\star}(x)}(x) \\
h(x) := \hbar_{\bar{L}^{\star}(x)}
\end{cases}$$
(16)

and

$$\bar{L}^{\star}(x) := \max\{l \in \{1, \dots, L\} \mid F_l(x) \neq \emptyset\}.$$
 (17)

Indeed, the control law (3), with (16) and (17) is a solution to the MAC problem, as every control input \hat{u}_k is chosen such that the interexecution time $t_{k+1} + t_k =$ $\hbar_{ar{L}^{\star}(x(t_k))}$ is the largest one in the set \mathscr{H} that still guarantees the performance requirements in terms of convergence rate α and gain c. Note that this control law is well defined if $F_{\text{MAC}}(x) \neq \emptyset$, for all $x \in \mathbb{R}^{n_x}$, which is equivalent to requiring that $F_1(x) \neq \emptyset$ for all $x \in \mathbb{R}^{n_x}$. Namely, for each $x \in \mathbb{R}^{n_x}$, it holds that $F_1(x) \supset$ $F_2(x) \supseteq \ldots \supseteq F_L(x)$, which means that, for each $x \in \mathbb{R}^{n_x}$, $F_{\text{MAC}}(x) \neq \emptyset$ implies $F_1(x) \neq \emptyset$, while the fact that $F_1(x) \neq \emptyset$ implies $F_{\text{MAC}}(x) \neq \emptyset$ follows directly from (16) and (17). Hence, (16) is well defined if $F_1(x) \neq \emptyset$ for all $x \in \mathbb{R}^{n_x}$, which is guaranteed if the function Vis an ordinary CLF for the plant (1) and ZOH (2), with $t_{k+1} := t_k + h$, with $h = h_1$, for all $k \in \mathbb{N}$, a convergence rate $\alpha > 0$ and a control gain bound $\beta > 0$ in the sense of Definition 3.2. How to obtain a suitable CLF will be discussed in the Section 4.

3.4. Solving the AAC Problem using eCLFs

We will now propose a solution to the AAC problem, in which the objective is to 'maximise performance' for an interexecution time h_k given by the realtime scheduler at time t_k , $k \in \mathbb{N}$. The solution is again based on allowing only a finite number of possible interexecution times, i.e., $h_k \in \mathcal{H} := \{\hbar_1, \dots, \hbar_L\}$. Of course, $h_k \in \mathcal{H}$, $k \in \mathbb{N}$, constrains the interexecution times, and thus also the maximum interexecution times $\hbar_{\bar{L}}$, the scheduler is allowed to give to the control task. Moreover, we consider only a finite number of possible convergence rates, i.e., $\alpha_k \in \mathcal{A} := \{\bar{\alpha}_1, \dots, \bar{\alpha}_J\}$, $k \in \mathbb{N}$, where each $\bar{\alpha}_j \in \mathcal{A}$, satisfies $\bar{\alpha}_{j+1} > \bar{\alpha}_j > 0$, $j \in \{1, \dots, J-1\}$. A consequence of these choices is

that the notion of 'maximising performance' is actually relaxed to (approximately) maximising the local convergence rate $\alpha_k \in \mathscr{A}$ of the solutions of the system (1), (2) with (4), in the sense that $||x(t_{k+1})|| \leq$ $ce^{-\alpha_k h_k} || x(t_k) ||$ for all $k \in \mathbb{N}$, while guaranteeing an upper bound on the gain c. As in the solution to the MAC problem, the existence of an eCLF for the local convergence rate $\alpha_k \in \mathcal{A}$, $k \in \mathbb{N}$, a control gain bound $\beta > 0$ and a set $\mathcal{H}_{\bar{L}} := \{h_1, \dots, h_{\bar{L}}\}$, in which $h_k = \hbar_{\bar{L}}$, yield that the plant (1) with ZOH (2) can be rendered GES with a lower bound on the local convergence rate $\alpha_k \in \mathcal{A}$, $k \in \mathbb{N}$, and an upper bound on the gain c, given by (14) with α replaced by $\bar{\alpha}_I$, according to Lemma 3.4. Hence, AAC maximises the local convergence rate α_k , $k \in \mathbb{N}$, by maximising $\bar{J} \in \{1, ..., J\}$, (so that $\bar{\alpha}_{\bar{I}} \in \mathscr{A}$ is maximised) for each given $x_k \in \mathbb{R}^{n_x}$ and for each given $h_k \in \mathcal{H}$, such that the hypothesis of Lemma 3.4 is true for convergence rate $\bar{\alpha}_{\bar{l}}$ and the set $\mathscr{H}_{\bar{L}(h)} := \{\hbar_1, \dots, \hbar_{\bar{L}(h)}\}$, where $\bar{L}(h)$ is a function that satisfies $\bar{L}(h) = l$ if $h = h_l$ for all $h \in \mathcal{H}$. In other words, for each given $x \in \mathbb{R}^{n_x}$ and each given $h \in \mathcal{H}, \bar{J}$ is maximised such that

$$F_{\bar{L}(h),\bar{J}}(x):=\{u\in\mathbb{R}^{n_u}\,|\,\|u\|\leqslant\beta\,\|x\|\text{ and}$$

$$f(x,u,\hbar_l,\bar{\alpha}_{\bar{J}})\leqslant0\text{ for all}$$

$$l\in\{1,\ldots,\bar{L}(h)\}\}\neq\emptyset.\quad(18)$$

where $\bar{L}(h)$ is a function that, for all $h \in \mathcal{H}$, satisfies $\bar{L}(h) = l$ if $h = \hbar_l$. The resulting control law renders the plant (1) with ZOH (2) GES with at least the convergence rate $\bar{\alpha}_1$, and possibly a better convergence rate, and the gain c, given by (14) with α replaced by $\bar{\alpha}_J$.

The solution to the AAC problem can now be formalised as follows. Given a function V, satisfying (11), a set of possible convergence rates $\mathscr{A} := \{\bar{\alpha}_1, \ldots, \bar{\alpha}_J\}$, a control gain bound $\beta > 0$ and a set $\mathscr{H} := \{\hbar_1, \ldots, \hbar_L\}$, the AAC law is given by (4), for a given value of $h \in \mathscr{H}$ by the scheduler, with

$$F_{\text{AAC}}(x,h) := F_{\bar{L}(h),\bar{J}^{\star}(x,h)}(x), \tag{19}$$

with

$$\bar{J}^*(x,h) = \max\{\hat{J} \in \{1,\dots,J\} \mid F_{\bar{L}(h),\hat{J}}(x) \neq \emptyset\}.$$
 (20)

The control law (4), with (19) and (20) is an AAC law, as for a given interexecution time, $t_{k+1} - t_k = h_k \in \mathcal{H}$, a control control input \hat{u}_k is chosen such the local convergence rate α_k is maximal and a bound on the gain c is guaranteed. Note that, similar to the solution to the MAC problem, this control law is well defined if $F_{\text{AAC}}(x,h) \neq \emptyset$ for all $x \in \mathbb{R}^{n_x}$ and all $h \in \mathcal{H}$, which is equivalent to requiring that $F_{L,1}(x) \neq \emptyset$ for all $x \in \mathbb{R}^{n_x}$. This is due to the fact that for each $x \in \mathbb{R}^{n_x}$, for

all $l_1, l_2 \in \{1, \dots, L\}$ and for all $j_1, j_2 \in \{1, \dots, J\}$, it holds that $F_{l_1, j_1}(x) \supseteq F_{l_2, j_2}(x)$, if $l_1 \geqslant l_2$ and $j_1 \leqslant j_2$, which means that, for each $x \in \mathbb{R}^{n_x}$, $F_{\text{AAC}}(x) \neq \emptyset$ implies $F_{L,1}(x) \neq \emptyset$, while the fact that $F_{L,1}(x) \neq \emptyset$ implies $F_{\text{MAC}}(x) \neq \emptyset$ follows from that the fact that $F_{L,1}(x) \neq \emptyset$ implies $F_{l,1}(x) \neq \emptyset$ for all $l \in \{1, \dots, L\}$ and from (19) and (20). Hence, (19) is well defined if $F_{L,1}(x) \neq \emptyset$ for all $x \in \mathbb{R}^{n_x}$, which is guaranteed if the function V is an eCLF for the plant (1) and ZOH (2), a convergence rate $\bar{\alpha}_1$, a control gain bound β and the set $\mathscr{H} := \{\hbar_1, \dots, \hbar_L\}$.

4. Obtaining Well-Defined Solutions

In this section, we will address the issue of how to guarantee that the solutions to the MAC and AAC problems are well defined, i.e., that $F_{\text{MAC}}(x) \neq \emptyset$ for all $x \in \mathbb{R}^{n_x}$ and that $F_{\text{AAC}}(x,h) \neq \emptyset$ for all $x \in \mathbb{R}^{n_x}$ and all $h \in \mathcal{H}$. As was observed in the previous section, the existence of a CLF or a eCLF for a convergence rate α , a control gain bound β and, for the eCLF, the set \mathcal{H} for the plant (1) with ZOH (2) ensures that the MAC law and the AAC law, respectively, are well-defined. To obtain such a CLF or an eCLF, and to guarantee that the two control problems can be solved efficiently (as we will show in the next section), we focus in this paper on ∞ -norm-based (e)CLFs of the form

$$V(x) = ||Px||_{\infty},\tag{21}$$

with $P \in \mathbb{R}^{m \times n_x}$ satisfying rank $(P) = n_x$. Note that (21) is a suitable candidate CLF, in the sense of Definition 3.3, with q = 1, since (11) is satisfied with

$$\bar{a} = ||P||_{\infty},\tag{22a}$$

$$a = \min\{a > 0 | a || x || \le ||Px|| \text{ for all } x \in \mathbb{R}^{n_x}\}, (22b)$$

as $rank(P) = n_x$ ensures satisfaction of the leftmost inequality in (11), while the rightmost inequality is trivially satisfied.

We will now provide a two-step procedure to obtain a suitable (e)CLF. The first step is to consider an auxiliary control law of the form

$$u(t) = Kx(t) \tag{23}$$

that renders the plant (1) GES. To avoid any misunderstanding, (23) is not the control law being used; it is just an auxiliary control law that is useful to construct a candidate (e)CLF. The actual MAC law will be given by (3), with (16) and (17), and the AAC law will be given by (4), (19) and (20) based on (21), and neither one of these uses a matrix K.

Using the auxiliary control law, we can find a Lyapunov function for the plant (1) and (23) by employing

the following intermediate result. This intermediate result can be seen as a slight extension of the results presented in [15,16] to allow GES to be guaranteed, instead of only global asymptotic stability.

Lemma 4.1 Assume that there exist a matrix $P \in \mathbb{R}^{m \times n_x}$, with rank $(P) = n_x$, a matrix $Q = \{q_{ij}\} \in \mathbb{R}^{m \times m}$ and a scalar $\hat{\alpha} > 0$ satisfying

$$P(A+BK) - QP = 0 (24a)$$

$$q_{ii} + \sum_{j \in \{1, \dots, m\} \setminus \{i\}} |q_{ij}| \leqslant -\hat{\alpha}, \tag{24b}$$

for all $i \in \{1,...,m\}$. Then, control law (23) renders the plant (1) GES with convergence rate $\hat{\alpha}$ and gain $c = \overline{a}/a$, with \overline{a} and a as in (22).

Proof: The proof can be found in the Appendix. \square Note that it is always possible, given stabilisability of the pair (A,B), to find a matrix P satisfying the hypothesis of Lemma 4.1, and constructive methods to obtain a matrix P are given in [15,16]. The second step in the procedure is to show that a matrix P satisfying the conditions of Lemma 4.1, renders the plant (1) with ZOH (2) GES in case the auxiliary control law is given, for all $k \in \mathbb{N}$, by

$$\begin{cases} \hat{u}_k = Kx(t_k) \\ t_{k+1} = t_k + h \end{cases}$$
 (25)

provided that h > 0 is well chosen.

Lemma 4.2 Suppose the conditions of Lemma 4.1 are satisfied. Then, for each $\alpha \ge 0$ satisfying $\alpha < \hat{\alpha}$, the system given by (1), (2) and (25) is GES with convergence rate α and gain c as in (10), for all $h < h_{max}$ with

$$h_{\max} = \min \left\{ \hat{h} > 0 \, \middle| \, || P e^{A\hat{h}} (P^{\top} P)^{-1} P^{\top} + P \int_{0}^{\hat{h}} e^{As} \mathrm{d}s B K (P^{\top} P)^{-1} P^{\top} ||_{\infty} \geqslant e^{-\alpha \hat{h}} \right\}.$$
(26)

Proof: The proof can be found in the Appendix. \square Using the matrix P and the scalar h_{\max} obtained from Lemmas 4.1 and 4.2, we can now formally state the conditions under which the proposed solutions to the MAC and AAC problems are well defined and how to achieve a desired convergence rate α and a desired gain c.

Theorem 4.3 Assume there exist matrices $P \in \mathbb{R}^{m \times n_x}$, $K \in \mathbb{R}^{n_u \times n_x}$, and a scalar $\hat{\alpha} > 0$ satisfying the conditions of Lemma 4.1. Then, the MAC law (3), with (9), (15), (16), (17) and (21), is well defined and renders the plant (1) with ZOH (2) GES with a convergence rate α and a

gain c as in (14), by choosing the desired convergence rate $0 < \alpha < \hat{\alpha}$, the desired gain $c > \overline{a}/\underline{a}$, with \overline{a} and \underline{a} as in (22), the control gain bound $\beta \ge \|K\|_{\infty}$, and the set $\mathcal{H} := \{\hbar_1, \dots, \hbar_L\}$, $L \in \mathbb{N}$, such that $\hbar_1 < h_{\max}$, with h_{\max} as in (26), and with $\hbar_l - \hbar_{l-1}$ sufficiently small for all $l \in \{1, \dots, L\}$, with $\hbar_0 := 0$, so that c satisfies (14).

Proof: As a result of Lemma 4.2, we have that the control input given by (2) with (25) renders the plant (1) with ZOH (2) GES with convergence rate α and gain c as given in (10), for any interexecution time $h < h_{\text{max}}$, with h_{max} as in (26). To obtain a well-defined control law, we need that $F_{\text{MAC}}(x) \neq \emptyset$, for all $x \in \mathbb{R}^{n_x}$, which is guaranteed if and only if (15) satisfies $F_1(x) \neq \emptyset$ for all $x \in \mathbb{R}^{n_x}$, as argued in Section 3.3. This can be achieved by choosing $\beta \geqslant ||K||_{\infty}$ and choosing the set $\mathcal{H} := \{\hbar_1, \dots, \hbar_L\}, L \in \mathbb{N}, \text{ such that } \hbar_1 < h_{\text{max}}, \text{ as this }$ yields that $F_1(x) \supseteq \{Kx\} \neq \emptyset$, if V is chosen as in (21), thereby making the control law well defined. Finally, GES is guaranteed with a convergence rate α and any desired gain c, as in (14), by making Δ_h sufficiently small, which can be done by choosing each $h_l - h_{l-1}$, $l \in \{1, \dots, L\}$, sufficiently small.

Theorem 4.4 Assume there exist matrices $P \in \mathbb{R}^{m \times n_x}$, $K \in \mathbb{R}^{n_u \times n_x}$, and a scalar $\hat{\alpha} > 0$ satisfying the conditions of Lemma 4.1. Then, the AAC law (4), with (9), (18), (19), (20) and (21), is well defined and renders the plant (1) with ZOH (2) GES with a convergence rate α and a gain c as in (14), by choosing the set $\mathscr{A} := \{\bar{\alpha}_1, \ldots, \bar{\alpha}_J\}$, $j \in \mathbb{N}$, such that $\alpha \leq \bar{\alpha}_1 < \hat{\alpha}$, the gain $c > \bar{\alpha}/\underline{a}$ as in (14) in which $\alpha = \bar{\alpha}_J$, and \bar{a} and \underline{a} as in (22), the control gain bound $\beta \geqslant ||K||_{\infty}$, and the set $\mathscr{H} := \{\bar{h}_1, \ldots, \bar{h}_L\}$ such that $\bar{h}_L < h_{\max}$ with h_{\max} as in (26), and with $\bar{h}_l - \bar{h}_{l-1}$ sufficiently small for all $l \in \{1, \ldots, L\}$, with $\bar{h}_0 := 0$, so that c satisfies (14) with α replaced by $\bar{\alpha}_J$.

Proof: As a result of Lemma 4.2, we have that the control input given by (2), with (25), renders the plant (1) with ZOH (2) GES with a convergence rate α , a gain c as given in (10), and any execution interval smaller than h_{max} , as in (26). To obtain a welldefined control law, we need that $F_{AAC}(x) \neq \emptyset$, for all $x \in \mathbb{R}^{n_x}$, which is guaranteed if and only if (15) satisfies $F_{L,1}(x) \neq \emptyset$ for all $x \in \mathbb{R}^{n_x}$, as argued in Section 3.4. This can be achieved by choosing $\alpha \leq \bar{\alpha}_1 < \hat{\alpha}$, the control gain bound $\beta \ge ||K||_{\infty}$ and choosing the set $\mathcal{H} := \{h_1, \dots, h_L\}, L \in \mathbb{N}$, such that $h_L < h_{\text{max}}$, as this yields that $F_{L,1}(x) \supseteq \{Kx\} \neq \emptyset$, if V is chosen as in (21), thereby making the control law well defined. Finally, GES is guaranteed with convergence rate $\bar{\alpha}_1$, and a gain c as in (14) with α replaced by $\bar{\alpha}_I$, by making Δ_h sufficiently small, which can be done by choosing each $h_l - h_{l-1}, l \in \{1, \dots, L\}$, sufficiently small.

These theorems formally show how to choose the scalars α , β , and the sets $\mathscr A$ and $\mathscr H$ to make each of the proposed solutions to the two control problems well defined and how to achieve a desired convergence rate α and a desired gain c.

5. Making the Solutions to the MAC & AAC Problems Computationally Tractable

As a final step in providing a complete solution to the MAC and AAC problems, we will now provide computationally efficient algorithms to compute the control inputs generated by the MAC and AAC laws using online optimisation. To do so, note that the ∞norm-based (e)CLFs as in (21) allow us to rewrite (9)

$$f(x,u,h,\alpha) = \left\| Pe^{Ah}x + \int_0^h Pe^{As}B ds \, u \right\|_{\infty} - e^{-\alpha h} \|Px\|_{\infty}. \tag{27}$$

We can now observe that the constraint $f(x, u, h, \alpha) \le 0$ that appears in (16) and (19), is equivalent to

$$|[Pe^{Ah_l}x + \int_0^h Pe^{As}Bds u]_i| - e^{-\alpha h}||Px||_{\infty} \le 0,$$
 (28)

for all $i \in \{1,...,m\}$, which is equivalent to $\bar{f}(x,u,h,\alpha) \leq 0$, where the inequality is assumed to be taken element-wise with

$$\bar{f}(x,u,h,\alpha) := \begin{bmatrix}
Pe^{Ah}x + P\int_0^h e^{As} dsBu \\
-Pe^{Ah}x - P\int_0^h e^{As} dsBu
\end{bmatrix} - e^{-\alpha h} ||Px||_{\infty} \begin{bmatrix} 1 \\ 1 \end{bmatrix}$$
(29)

and results in 2m linear scalar constraints in u.

Equation (29) reveals that ∞ -norm-based Lyapunov functions convert the two considered problems into feasibility problems with linear constraints, we propose an algorithmic solution to the MAC and AAC problems. The algorithms are based on solving the maximisation that appears in (17) and (20) by incrementally increasing \bar{L} and \bar{J} , respectively, until we have that $F_{\bar{L}}(x) = \emptyset$ in (16), and $F_{\bar{L},\bar{J}}(x) = \emptyset$ in (19), respectively.

Algorithm 5.1 (Minimum Attention Control) Let the matrix $P \in \mathbb{R}^{m \times n_x}$, the scalars $\alpha, \beta > 0$, and the set $\mathcal{H} := \{\hbar_1, \dots, \hbar_L\}$, satisfying the conditions of Theorem 4.3, be given. At each t_k , $k \in \mathbb{N}$, given state $x(t_k)$:

$$1 l = 0$$

2.
$$\mathscr{U}_0^{\text{MAC}} := \{ u \in \mathbb{R}^{n_u} \mid \begin{bmatrix} u \\ -u \end{bmatrix} - \boldsymbol{\beta} \| x(t_k) \|_{\infty} \begin{bmatrix} 1 \\ \vdots \\ 1 \end{bmatrix} \leq 0 \}$$

3. While $\mathcal{U}_l^{\text{MAC}} \neq \emptyset$, and $l \leq L$

•
$$\mathscr{U}_{l+1}^{\text{MAC}} := \mathscr{U}_{l}^{\text{MAC}} \cap \{ u \in \mathbb{R}^{n_u} | \\ \bar{f}(x(t_k), u, \hbar_{l+1}, \alpha) \leq 0 \}$$

• l := l + 1

4. If
$$l = L$$
 and $\mathscr{U}_L^{\text{MAC}} \neq \emptyset$, take $\hat{u}_k \in \mathscr{U}_L^{\text{MAC}}$, and $t_{k+1} = t_k + \hbar_L$

5. Or else, if
$$\mathcal{U}_l^{\text{MAC}} = \emptyset$$
, take $\hat{u}_k \in \mathcal{U}_{l-1}^{\text{MAC}}$, and $t_{k+1} = t_k + \hbar_{l-1}$.

Algorithm 5.2 (Anytime Attention Control) Let the matrix $P \in \mathbb{R}^{m \times n_x}$, the scalar $\beta > 0$ and the set $\mathscr{H} := \{\hbar_1, \dots, \hbar_L\}$, satisfying the conditions of Theorem 4.4, be given. At each t_k , $k \in \mathbb{N}$, given state $x(t_k)$ and given $h_k \in \mathscr{H}$, let $\bar{L} \in \{1, \dots, L\}$ be such that $h_k = \hbar_{\bar{L}}$, and:

1. i := 0

2.
$$\mathscr{U}_0^{\text{AAC}} := \left\{ u \in \mathbb{R}^{n_u} \left| \begin{bmatrix} u \\ -u \end{bmatrix} - \beta \|x(t_k)\|_{\infty} \right| \right\}$$

3. While $\mathcal{U}_i^{\text{AAC}} \neq \emptyset$, and $j \leq J$,

$$\bullet \ \mathscr{U}_{j+1}^{\mathrm{AAC}} := \mathscr{U}_{0}^{\mathrm{AAC}} \cap \{u \in \mathbb{R}^{n_{u}} | \\ \bar{f}(x(t_{k}), u, \hbar_{l}, \alpha_{j+1}) \leqslant 0 \\ \forall \qquad l \in \{1, \dots, \bar{L}\}\}$$

$$\bullet \ j := j+1$$

4. If j = J and $\mathcal{U}_I^{AAC} \neq \emptyset$, take $\hat{u}_k \in \mathcal{U}_I^{AAC}$

5. Or else, if
$$\mathcal{U}_j^{\text{AAC}} = \emptyset$$
, take $\hat{u}_k \in \mathcal{U}_{j-1}^{\text{AAC}}$.

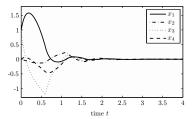
Remark 5.3 Since verifying that $\mathcal{U}_l^{\text{MAC}} \neq \emptyset$, for some $l \in \{1, ..., L\}$, is a feasibility test for linear constraints, the algorithm can be efficiently implemented online using existing solvers for linear programs.

6. Illustrative Examples

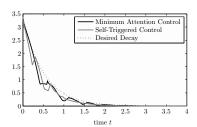
In this section, we illustrate the presented theory using a well-known example in the NCS literature, see, e.g., [19], consisting of a linearised model of a batch reactor. For this example, we solve both the MAC and the AAC problem. The details of the linearised model of the batch-reactor model and the controller can be found in the aforementioned reference.

In order to solve the two control problems discussed in this paper, we need a suitable CLF. To obtain such a CLF, we use the results from Section 4 and use a control law (23), with

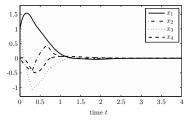
$$K = \begin{bmatrix} 0.0360 & -0.5373 & -0.3344 & -0.0147 \\ 1.6301 & 0.5716 & 0.8285 & -0.2821 \end{bmatrix}$$
 (30)



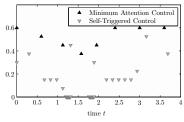
(a) Evolution of the states of the plant using MAC.



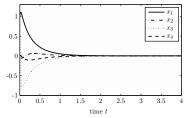
(d) The decay of the Lyapunov function using MAC and self-triggered control.



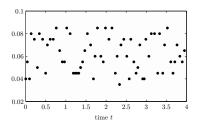
(b) Evolution of the states of the plant using self-triggered control.



(e) The interexecution times using MAC and self-triggered control.



(c) Evolution of the states of the plant using AAC.



(f) A realisation of the interexecution times for AAC.

Figure 1: Figures corresponding to the illustrative examples.

yielding that the eigenvalues A + BK are all real valued and smaller than or equal to -2. This allows us to find a Lyapunov function of the form (21) using Lemma 4.1, with P being the inverse of the matrix consisting of the eigenvectors of A + BK, and $\hat{\alpha} = 2$. This Lyapunov function will serve as an eCLF used in the two control problems.

6.1. The Minimum Attention Control Problem

Given the eCLF as obtained above, we can solve the MAC problem using Algorithm 5.1. Before doing so, we use the result of Theorem 4.3 to guarantee that Algorithm 5.1 has feasible solutions for $\alpha = 0.98\hat{\alpha} = 1.96$, $\beta = 2\|K\|_{\infty} \approx 3.3$ and $\hbar_1 = 1.5 \cdot 10^{-3}$, and choose 10 possible interexecution times, i.e., L = 10, and choose the set

$$\{\hbar_1, \dots, \hbar_{10}\} = \{\frac{1.5}{1000}, \frac{7.5}{100}, \frac{15}{100}, \frac{22.5}{100}, \frac{30}{100}, \frac{37.5}{100}, \frac{45}{100}, \frac{52.5}{100}, \frac{60}{100}, \frac{67.5}{100}\}.$$
(31)

To implement Algorithm 5.1 in MATLAB, we use the routine polytope of the MPT-toolbox [20], to create the sets $\mathscr{U}_l^{\text{MAC}}$, to remove redundant constraints and to check if the set $\mathscr{U}_l^{\text{MAC}}$, $l \in \{1, \dots, L\}$, $L \in \mathbb{N}$, is nonempty.

When we simulate the response of the plant with the MAC law to the initial condition $x(0) = \begin{bmatrix} 1 & 0 & 1 & 0 \end{bmatrix}^T$, we can observe that the closed-loop system is indeed

GES, see Figure 1a, and satisfies the required convergence rate α , see Figure 1c. To show the effectiveness of the theory, we compare our results with the self-triggered control strategy in the spirit of [9], however tailored to work with ∞ -norm-based Lyapunov functions, resulting in a control law (2) with $\hat{u}_k = Kx(t_k)$, and $t_{k+1} = t_k + \hbar_{\bar{L}(x(t_k))}$, where

$$\bar{L}(x(t_k)) = \max\{\hat{L} \in \{1, \dots, L\} \mid f(x(t_k), Kx(t_k), \hbar_l, \alpha) \leq 0 \,\forall \, l \in \{1, \dots, \hat{L}\}\}.$$
(32)

To show that also this control strategy renders the plant (1) GES, we show the response of the plant to the initial condition $x(0) = [1 \ 0 \ 1 \ 0]^{\top}$ in Figure 1b, and the decay rate of the Lyapunov function in Figure 1c. Note that the decay of the Lyapunov function for MAC is comparable to the decay of the Lyapunov function for self-triggered control. However, when we compare the resulting interexecution times as depicted in Figure 1d. we can observe that that MAC yields much larger interexecution times. Hence, from a resource utilisation point of view, the proposed MAC outperforms self-triggered control.

6.2. The Anytime Attention Control Problem

Let us now illustrate the AAC problem, which can be solved using Algorithm 5.2. In this case, Theorem 4.4 provides conditions under which this algorithm yields feasible solutions. We can verify that by choosing the set $\mathscr{A} = \{\bar{\alpha}_1, \dots, \bar{\alpha}_{10}\}$, with $\bar{\alpha}_j = \frac{4(j-1)}{9}$ for $j \in \{1, \dots, 10\}$, choosing $\beta = 2\|K\|_{\infty} \approx 3,3$ and choosing the set $\mathscr{H} = \{\hbar_1, \dots, \hbar_{11}\} = \{0.035, 0.040, \dots, 0.085\}$, all the conditions in Theorem 4.4 are satisfied.

When we simulate the response of the plant with the AAC law to the initial condition $x(0) = [1 \ 0 \ 1 \ 0]^{\top}$, and we take $h_k \in \mathcal{H}$, where h_k , $k \in \mathbb{N}$, is given by an independent and identically distributed random process satisfying a discrete uniform probability distribution, we can observe that the closed-loop system is indeed GES, see Figure ??a. We also depict the corresponding realisation of h_k for the interval $t \in [0,4]$ in Figure ??b. Note that even though we only required $\alpha = 0$, meaning that only Lyapunov stability, instead of GES, is guaranteed, AAC enforces the state to go to zero rapidly. This shows that AAC is able to yield high performance, even though the execution times are time-varying and given by a scheduler.

7. Conclusion

In this paper, we proposed a novel way to solve the minimum attention and anytime attention control problem. We solved the two control problems by focusing on linear plants, by considering only a finite number of possible intervals between two subsequent executions of the control task, and by considering the newly introduced notion of an extended control Lyapunov function (eCLF). Choosing this eCLF as an ∞-norm-based eCLF allowed us to reformulate the two control problems as linear programs. We provided a way to obtain suitable eCLFs, in the sense that it renders the control problems to be solvable with a guaranteed upper bound on the attention, (i.e., an lower bound on the inter-execution times) in the case of minimum attention control, or an lower bound on the performance (in terms of the convergence rate), in the case of anytime attention control. We illustrated the theory using two numerical examples. In particular, the first example showed that the proposed methodology outperforms a self-triggered control strategy that currently exists in the literature.

Proof of Lemma 3.4 Since (12) holds, and since the solutions to (1) with (2) satisfy

$$x(t_k + \hbar_l) = e^{A\hbar_l} x(t_k) + \int_0^{\hbar_l} e^{As} B ds \,\hat{u}_k, \qquad (33)$$

we have that

$$V(x(t_k + \hbar_l)) \leqslant e^{-\alpha q(t_k + \hbar_l)} V(x(0)). \tag{34}$$

for all $l \in \{0, ..., L\}$ and for all $t_k, k \in \mathbb{N}$, with $\hbar_0 := 0$. Now using (11), we have that (34) implies

$$||x(t_k + \hbar_l)|| \le \sqrt[q]{\frac{\overline{a}}{\underline{a}}} e^{-\alpha(t_k + \hbar_l)} ||x(0)||,$$
 (35)

for all $l \in \{0,...,L\}$ and for all $t_k, k \in \mathbb{N}$, with $\hbar_0 := 0$. Moreover, because it holds that $\|\hat{u}_k\| \leq \beta \|x(t_k)\|$, the solutions to (1) with (2) also satisfy

$$||x(t)|| \leq ||e^{A(t-t_k-\hbar_l)}|| ||x(t_k+\hbar_l)|| + \int_{t_k+\hbar_l}^t ||e^{A(t-s)}B|| ds ||\hat{u}_k|| \leq ||e^{A\Delta_\hbar}|| ||x(t_k+\hbar_l)|| + \beta \int_0^{\Delta_\hbar} ||e^{As}B|| ds ||x(t_k)||, \quad (36)$$

for all $t \in [t_k + h_l, t_k + h_{l+1})$, $k \in \mathbb{N}$, $l \in \{0, ..., L\}$, with $h_0 := 0$ and Δ_h as defined in the hypothesis of the lemma. Substituting (35) into this expression (twice) yields

$$||x(t)|| \leq \sqrt[q]{\frac{\overline{a}}{a}} \Big(||e^{A\Delta_{\hbar}}|| e^{-\alpha(t_k + \hbar_l)} + \beta \int_0^{\Delta_{\hbar}} ||e^{As}B|| ds \ e^{-\alpha t_k} \Big) ||x(0)||, \quad (37)$$

for all $t \in [t_k + \hbar_l, t_k + \hbar_{l+1})$, $k \in \mathbb{N}$, $l \in \{0, \dots, L\}$, with $\hbar_0 := 0$. Now realising that for all $t \in [t_k + \hbar_l, t_k + \hbar_{l+1})$, $k \in \mathbb{N}$, $l \in \{0, \dots, L\}$, it holds that $e^{-\alpha(t_k + \hbar_l)} \leqslant e^{-\alpha t + \alpha \Delta \hbar_l}$ and that $e^{-\alpha t_k} \leqslant e^{-\alpha t + \alpha L \Delta_\hbar}$ yields (5) with (14).

Proof of Lemma 4.1 The proof follows the same line of reasoning as in [15, 16]. GES of (1) with (23) with convergence rate $\hat{\alpha}$ and gain $\hat{c} = \overline{a}/\underline{a}$, with $\overline{a},\underline{a}$ as in (11) and given as in the hypothesis of the theorem, is implied by the existence of a positive definite function, satisfying (11) and

$$\lim_{s\downarrow 0} \frac{1}{s} \left(V(x(t+s)) - V(x(t)) \right) \leqslant -\hat{\alpha} V(x(t)), \quad (38)$$

for all $t \in \mathbb{R}_+$, which follows from the Comparison Lemma, see, e.g., [21]. Now using the fact that the solutions to (1) with (23) satisfy $\frac{d}{dt}x = (A+BK)x$, and using (21), we obtain that (38) is implied by

$$\lim_{s\downarrow 0} \frac{1}{s} (\|P(I+s(A+BK))x(t)\|_{\infty} - \|Px(t)\|_{\infty})$$

$$\leqslant -\hat{\alpha} \|Px(t)\|_{\infty}, \quad (39)$$

for all $t \in \mathbb{R}_+$, which is, using (24a), implied by

$$\lim_{s\downarrow 0} \frac{1}{s} (\|(I+sQ)\|_{\infty} - 1)\|Px(t)\|_{\infty} \leqslant -\hat{\alpha}\|Px(t)\|_{\infty},$$
(40)

which requires, due to positivity of $||Px||_{\infty}$ for all $x \neq 0$, that $\lim_{s\downarrow 0} \frac{1}{s} (||(I+sQ)||_{\infty}-1) \leq -\hat{\alpha}$, which is implied by (24b). This completes the proof.

Proof of Lemma 4.2 The proof is based on showing that the Lyapunov function obtained using Lemma 4.1 also guarantees (1) and (2), with $\hat{u}_k = Kx(t_k)$ and $t_{k+1} = t_k + h$, $k \in \mathbb{N}$, to be GES if $h < h_{\text{max}}$, with h_{max} as in (26). To do so, observe that because of boundedness of the intersample behaviour, see, e.g., Theorem 4 of [?], standard Lyapunov-based stability arguments can be used to state that GES with convergence rate α of the (1) and (2), with (25), is implied by requiring that

$$||Px(t_k+h)||_{\infty} - e^{-\alpha h} ||Px(t_k)||_{\infty} \le 0,$$
 (41)

for all t_k , $k \in \mathbb{N}$, and some well-chosen h > 0. Since the solutions of (1) and (2), with (25), satisfy

$$x(t) = (e^{A(t-t_k)} + \int_0^{t-t_k} e^{As} BK ds) x(t_k),$$
 (42)

for all $t \in [t_k, t_k + h)$, $k \in \mathbb{N}$, and by defining $\hat{x} := Px$, yielding $x = (P^\top P)^{-1} P^\top \hat{x}$, we have that (41) is implied by

$$(\|P(e^{Ah} + \int_0^h e^{As} BK ds)(P^\top P)^{-1} P^\top\|_{\infty} - e^{-\alpha h}) \times \|\hat{x}(t_k)\|_{\infty} \le 0, \quad (43)$$

for all $\hat{x}(t_k) \in \mathbb{R}^m$. Hence, the h > 0 resulting from (26), guarantees (1) and (2), with (25), to be GES with convergence rate α . The gain c can be obtained by following the same reasoning as used in the proof of Lemma 3.4, which yields that $c > \overline{a}/a$.

References

- [1] T. Chen and B. A. Francis, *Optimal Sampled-Data Control Systems*. Springer-Verlag, 1995.
- [2] K. J. Åström and B. Wittenmark, Computer Controlled Systems. Prentice Hall, 1997.
- [3] P. Tabuada, "Event-triggered real-time scheduling of stabilizing control tasks," *IEEE Trans. Autom. Control*, vol. 52, pp. 1680–1685, 2007.
- [4] W. P. M. H. Heemels, J. H. Sandee, and P. P. J. van den Bosch, "Analysis of event-driven controllers for linear systems," *Int. J. Control*, vol. 81, pp. 571–590, 2008.
- [5] T. Henningsson, E. Johannesson, and A. Cervin, "Sporadic event-based control of first-order linear stochastic systems," *Automatica*, vol. 44, pp. 2890–2895, 2008.
- [6] J. Lunze and D. Lehmann, "A state-feedback approach to event-based control," *Automatica*, vol. 46, pp. 211– 215, 2010.
- [7] M. Velasco, J. M. Fuertes, and P. Marti, "The self triggered task model for real-time control systems," in *Proc. IEEE Real-Time Systems Symposium*, 2003, pp. 67–70.
- [8] X. Wang and M. Lemmon, "Self-triggered feedback control systems with finite-gain \mathcal{L}_2 stability," *IEEE Trans. Autom. Control*, vol. 45, pp. 452–467, 2009.
- [9] M. Mazo Jr., A. Anta, and P. Tabuada, "An ISS self-triggered implementation of linear controllers," *Automatica*, vol. 46, pp. 1310–1314, 2010.

- [10] V. Gupta and D. E. Quevedo, "On anytime control of nonlinear processes though calculation of control sequences," in *Proc. Conf. Decision & Control*, 2010, pp. 7564–7569.
- [11] L. Greco, D. Fontanelli, and A. Bicchi, "Design and stability analysis for anytime control via stochastic scheduling," *IEEE Trans. Autom. Control*, 2011.
- [12] V. Gupta, "On an anytime algorithm for control," in *Proc. Conf. Decision & Control*, 2009, pp. 6218–6223.
- [13] R. W. Brockett, "Minimum attention control," in *Proc. Conf. Decision & Control*, 1997, pp. 2628–2632.
- [14] A. Anta and P. Tabuada, "On the minimum attention and anytime attention problems for nonlinear systems," in *Proc. Conf. Decision & Control*, 2010, pp. 3234–3239.
- [15] H. Kiendl, J. Adamy, and P. Stelzner, "Vector norms as Lyapunov function for linear systems," *IEEE Trans. Au*tom. Control, vol. 37, no. 6, pp. 839–842, 1992.
- [16] A. Polański, "On infinity norms as Lyapunov functions for linear systems," *IEEE Trans. Autom. Control*, vol. 40, no. 7, pp. 1270–1274, 1995.
- [17] E. Sontag, "A Lyapunov-like characterization of asymptotic controllability," *SIAM J. Control Optim.*, vol. 21, no. 3, pp. 462–471, 1983.
- [18] R. Sepulchre, M. Jankovic, and P. V. Kokotovic, Constructive Nonlinear Control. Springer-Verlag, 1997.
- [19] G. Walsh and H. Ye, "Scheduling of networked control systems," *IEEE Control Syst. Mag.*, vol. 21, no. 1, pp. 57–65, 2001.
- [20] M. Kvasnica, P. Grieder, and M. Baotić, "Multi-Parametric Toolbox (MPT)," 2004. [Online]. Available: http://control.ee.ethz.ch/~mpt/
- [21] H. K. Khalil, Nonlinear Systems. Prentice Hall, 1996.