Wheels within wheels: Hamiltonian dynamics as a hierarchy of action variables

Rory J. Perkins and Paul M. Bellan

Applied Physics, Caltech, Pasadena, CA 91125

(Date textdate)

In systems where one coordinate undergoes periodic oscillation, the net displacement in any other coordinate over a single period is shown to be given by differentiation of the action integral associated with the oscillating coordinate. This result is then used to demonstrate that the action integral acts as a Hamiltonian for slow coordinates providing time is scaled to the "tick-time" of the oscillating coordinate. Numerous examples, including charged particle drifts and relativistic motion, are supplied to illustrate the varied application of these results. Hamiltonian dynamics is almost ubiquitous in physics and describes such varied phenomena as celestial mechanics, optics, fluid dynamics, quantum mechanics, and charged particle motion in electromagnetic fields. Guiding center theory, an approximation of Hamiltonian dynamics for charged particle motion in magnetic fields, describes the motion of the particle's cyclotron-orbit averaged position, or guiding center [1]. The guiding center can be thought of as a "quasi-particle" subject to new types of forces and manifesting various drifts. We develop a general model, not restricted to charged particle motion, of multi-dimensional systems with a periodic variable and find drifts that cannot be calculated using guiding center theory which becomes a limited example of the more general model. The model shows that the action integral associated with the oscillatory coordinate acts as an effective Hamiltonian for the remaining, slow coordinates providing time is measured in clock cycles of the oscillations. We note that Hamiltonian-type aspects of action integrals have been previously discussed in specific situations [2] but without developing a general demonstration and relying on the detailed equations of motion in their proofs. The model presented here generates a hierarchy of "wheels-within-wheels" Hamiltonian for the next slower periodic motion.

Consider a 2D time-independent Hamiltonian system $H(\xi, P_{\xi}, P_{\eta})$ with an ignorable coordinate η and where the ξ -motion is periodic, i.e., $\xi(t + \Delta t) = \xi(t)$, with no limit on the amplitude of ξ . P_{η} evolves trivially: $\dot{P}_{\eta} = 0$, but the η evolution is in general nontrivial. The period Δt can be imagined as a clock tick over which η undergoes a net change $\Delta \eta$. We claim that

$$\Delta \eta = -\partial J / \partial P_{\eta},\tag{1}$$

where

$$J(H, P_{\eta}) = \oint P_{\xi}(H, \xi, P_{\eta}) d\xi$$
⁽²⁾

is the action integral [3] associated with ξ . Equation (1) means that if $J(H, P_{\eta})$ is known, the net change of η during one period of ξ can be calculated without having to consider the potentially complicated form of $\dot{\eta}$.

To prove Eq. (1), first note that there is no contribution from differentiating the integral's bounds, so

$$\frac{\partial J}{\partial P_{\eta}} = \oint \frac{\partial P_{\xi}}{\partial P_{\eta}} d\xi.$$
(3)

The differential of H is

$$dH = \frac{\partial H}{\partial \xi} d\xi + \frac{\partial H}{\partial P_{\xi}} dP_{\xi} + \frac{\partial H}{\partial P_{\eta}} dP_{\eta} , \qquad (4)$$

 \mathbf{SO}

$$\frac{\partial P_{\xi}}{\partial P_{\eta}} = -\frac{\partial H/\partial P_{\eta}}{\partial H/\partial P_{\xi}}.$$
(5)

Using Eq. (5) and Hamilton's equations in Eq. (3) gives

$$\frac{\partial J}{\partial P_{\eta}} = -\oint \frac{\partial H/\partial P_{\eta}}{\partial H/\partial P_{\xi}} d\xi$$
$$= -\oint \frac{d\eta/dt}{d\xi/dt} d\xi = -\Delta\eta. \tag{6}$$

If there are other ignorable coordinates in the system, then suitably adjusted versions of Eq. (6) apply to each of them. Equation (1) generalizes the well-known theorem [3] that the period of motion is given by a partial derivative of J with respect to H, namely

$$\Delta t = \partial J / \partial H. \tag{7}$$

Equation (7) resembles Eq. (1) because (t, -H) form a pair of canonical coordinates in extended phase space, so Eq. (7) is a special case of the theorem presented here. The drift, or net time evolution, of η is clearly

$$\frac{\Delta\eta}{\Delta t} = -\frac{\partial J/\partial P_{\eta}}{\partial J/\partial H},\tag{8}$$

which generalizes the particle drifts associated with guiding center theory.

We now relax the requirement that η is ignorable and allow the oscillations to evolve adiabatically. We do so by coupling the original Hamiltonian, now denoted as H_{loc} , to an external system H_{ext} that is otherwise isolated. This gives a total Hamiltonian

$$H(\xi, P_{\xi}, \eta, P_{\eta}) = H_{\text{loc}}(\xi, P_{\xi}, \eta, P_{\eta}) + H_{\text{ext}}(\eta, P_{\eta}).$$

$$\tag{9}$$

We presume the system behaves as follows. First, the ξ -oscillation is described by the *local* Hamiltonian $H_{\rm loc}$ in which η and P_{η} play the role of slowly varying parameters: $d\xi/dt = \partial H_{\rm loc}/\partial F_{\xi}$ and $dP_{\xi}/dt = -\partial H_{\rm loc}/\partial \xi$. Second, the "parametric" coordinates η and P_{η} are described by the *total* Hamiltonian H, so $d\eta/dt = \partial H/\partial P_{\eta}$ and $dP_{\eta}/dt = -\partial H/\partial \eta$. The local and external systems exchange energy, but the total energy $E = E_{\rm loc}(t) + E_{\rm ext}(t)$ is conserved since the entire system is isolated. J is defined as in Eq. (2) but is now also a function of η . As in Ref. [4], we assume it is a good approximation to hold the parametric coordinates η and P_{η} fixed while evaluating the ξ action integral. J is an adibatic invariant and is thus conserved. Furthermore, J depends only on $H_{\rm loc}$, i.e. $J = J(H_{\rm loc}, \eta, P_{\eta}) = J(H - H_{\rm ext}(\eta, P_{\eta}), \eta, P_{\eta})$, because $H_{\rm loc}$ is sufficient to prescribe the ξ dynamics. A proof analogous to that of Eq. (1) shows

$$\frac{\partial J}{\partial \eta} = \Delta P_{\eta}, \qquad \frac{\partial J}{\partial P_{\eta}} = -\Delta \eta.$$
 (10)

Note that $J = J(H - H_{\text{ext}}(\eta, P_{\eta}), \eta, P_{\eta})$ depends on η and P_{η} both implicitly through H_{ext} and also explicitly. Accordingly, $\Delta \eta$ and ΔP_{η} have two terms: one term comes from the explicit dependence and is the drift of the system; the second term comes from the implicit dependence and is the slow change of H_{ext} .

Equations (10) have the makings of a Hamiltonian system with -J serving as the Hamiltonian. They are precisely Hamiltonian as follows. We define discretized derivatives $d\eta/dt = \Delta \eta/\Delta t$ and $dP_{\eta}/dt = \Delta P_{\eta}/\Delta t$ that capture the net rates of change of η and P_{η} . Upon invocation of a rescaled time τ normalized by the ξ -period:

$$d\tau = dt/\Delta t,\tag{11}$$

Eqs. (10) become

$$\frac{d\eta}{d\tau} = \frac{\partial}{\partial P_{\eta}} \left(-J\right), \qquad \frac{dP_{\eta}}{d\tau} = -\frac{\partial}{\partial \eta} \left(-J\right). \tag{12}$$

Thus, -J is the Hamiltonian for the averaged system provided time is measured in units of Δt . It should be noted that τ is the angle variable conjugate to J.

Alternatively, we can obtain a Hamiltonian for the ξ -averaged system by solving $J = J(H_{loc}, \eta, P_{\eta})$ for $H_{loc} = H_{loc}(J, \eta, P_{\eta})$ which upon inserting in Eq. (9) gives

$$H = H_{loc}(J,\eta,P_{\eta}) + H_{ext}(\eta,P_{\eta}).$$
⁽¹³⁾

Solution of Eq. (13) for J gives $J = J(H, \eta, P_{\eta})$. The differential of J using this latter form is

$$dJ = \frac{\partial J}{\partial H} dH + \frac{\partial J}{\partial \eta} d\eta + \frac{\partial J}{\partial P_{\eta}} dP_{\eta}.$$
 (14)

Equation (14) determines $\partial H/\partial P_{\eta} = -\left(\partial J/\partial P_{\eta}\right)/\left(\partial J/\partial H\right)$ etc., so using Eqs. (10)

$$\frac{\partial H}{\partial P_{\eta}} = -\frac{\partial J/\partial P_{\eta}}{\partial J/\partial H} = -\frac{-\Delta\eta}{\Delta t} = \frac{d\eta}{dt}$$
(15)

$$\frac{\partial H}{\partial \eta} = -\frac{\partial J/\partial \eta}{\partial J/\partial H} = -\frac{\Delta P_{\eta}}{\Delta t} = -\frac{dP_{\eta}}{dt}.$$
(16)

Thus, H, written as Eq. (13), generates the discretized derivatives. The term $H_{\text{loc}}(J, \eta, P_{\eta})$ is an adiabatic potential [5], the residue of averaging the periodic ξ -motion. For systems approximating a harmonic oscillator, $J = 2\pi H_{\text{loc}}/\omega(\eta, P_{\eta})$, so the adiabatic potential is $H_{\text{loc}} = J\omega/2\pi$, showing that J acts like an electrostatic charge and $\omega(\eta, P_{\eta})$ acts like an electrostatic potential. The magnitude of this "J-charge" depends on the amplitude of the ξ -oscillation. The use of $-J(H, \eta, P_{\eta})$ as a Hamiltonian with normalized time τ and the use of $H(J, \eta, P_{\eta})$ with regular time are entirely equivalent. Practically, though, there are techniques to evaluate J directly [6], so using -J as the Hamiltonian spares one from inverting J for H, which might not be analytically feasible.

We now provide examples illustrating applications. Fig. 1 shows an electron moving in the rz-plane and subjected to the magnetic field of a current-carrying wire aligned along the z-axis. The z coordinate corresponds to η and is

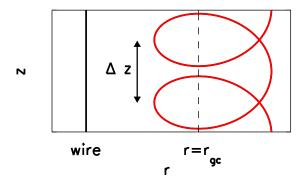


FIG. 1. For planar electron motion outside a current-carrying wire, the axial displacement Δz can be derived from the radial action variable.

ignorable; the radial motion is periodic and not ignorable because of the magnetic field gradient. The electron displaces itself an axial distance Δz with every gyration as shown in Fig. 1. Using the characteristic velocity $\beta = \mu_0 I e/2\pi m$ [7], the Hamiltonian is

$$H = \frac{1}{2}mv^2 = \frac{P_r^2}{2m} + \frac{(P_z - m\beta\ln(r/R))^2}{2m},$$
(17)

where R is an arbitrary constant of integration. J can be evaluated exactly [8] using the substitution $\cos \theta = (P_z - m\beta \ln (r/R))/mv$ and the integral representation of the modified Bessel function $I_n(x) = \pi^{-1} \int_0^{\pi} e^{x \cos \theta} \cos(n\theta) d\theta$ [9] so that

$$J = \oint P_r dr = 2\pi m v r_{\rm gc} I_1\left(\frac{v}{\beta}\right),\tag{18}$$

where $r_{\rm gc} = R \exp(P_z/m\beta)$. $r_{\rm gc}$, plotted as a dashed line in Fig. 1, is the radial position at which the z-velocity vanishes, as can be checked from $P_z = mv_z + m\beta \ln r/R$. J generalizes the first adiabatic invariant $\mu = mv_{\perp}^2/2B$ [1] and reduces to $2\pi(m/e)\mu$ when $v \ll \beta$, which for this system is the condition for the guiding center approximation to hold [7]. Δz and Δt can be computed using Eqs. (1) and (7) and noting that $v = \sqrt{2H/m}$. The exact drift velocity, computed without appealing to the guiding center approximation, is

$$\mathbf{v}_d = \frac{\Delta z}{\Delta t} \hat{z} = -v \frac{I_1(v/\beta)}{I_0(v/\beta)} \hat{z}.$$
(19)

Equation (19) holds for orbits of all energies even when the guiding center approximation fails. The $v \ll \beta$ limit of Eq. (19) reduces to the grad B drift [10] of the guiding center approximation.

Next we show how J can be used as a Hamiltonian to give the magnetic mirror force [10]. For a magnetic field mainly in the z direction, the cyclotron motion is essentially harmonic oscillation at the gyrofrequency $\omega = qB/m$ in the perpendicular direction, so we identify η with z and H_{ext} with $P_z^2/2m$. Then

$$J = 2\pi \frac{H_{\rm loc}}{\omega} = 2\pi \frac{H - P_z^2/2m}{qB/m} = 2\pi \frac{mv_{\perp}^2/2}{qB/m},$$
(20)

which equals μ except for the factor $2\pi m/q$. If B depends on z then Eqs. (15) and (16) become

$$\frac{dz}{dt} = -\frac{\partial J/\partial P_z}{\partial J/\partial H} = \frac{P_z/m}{qB/m} \frac{qB}{m} = \frac{P_z}{m}$$
(21)

$$\frac{dP_z}{dt} = \frac{\partial J/\partial z}{\partial J/\partial H} = -\frac{qJ}{2\pi m} \frac{\partial B}{\partial z} = -\mu \frac{\partial B}{\partial z},\tag{22}$$

establishing the magnetic mirror force without considering the microscopic motion.

A slightly different approach retrieves the grad B drift. Suppose $\mathbf{B} = B_z(x)\hat{z}$, so $\mathbf{A} = A_y(x)\hat{y}$ with $B_z = \partial A_y/\partial x$. We define the x component of the guiding center as the position x_{gc} where v_y vanishes: $P_y = qA_y(x_{gc})$. Setting $\eta = y$, Eq. (15) applied to Eq. (20) gives

$$\frac{dy}{dt} = -\frac{\partial J/\partial P_y}{\partial J/\partial H} = \mu \left(\frac{\partial B_z}{\partial x}\right)_{x_{gc}} \frac{\partial x_{gc}}{\partial P_y}.$$
(23)

We then use $\partial x_{gc}/\partial P_y = (qB(x_{gc}))^{-1}$, obtained by differentiating $P_y = qA_y(x_{gc})$ with respect to P_y . Equation (23) thus becomes

$$\frac{dy}{dt} = \frac{\mu}{qB_z} \left(\frac{\partial B_z}{\partial x}\right)_{x_{\rm gc}} \tag{24}$$

which is the grad B drift.

A surprising application arises in relativistic mechanics, where it is found that in crossed electric and magnetic fields $\mathbf{E} = E\hat{x}$ and $\mathbf{B} = B\hat{z}$ with E < Bc a particle's z-velocity is modulated by the cyclotron motion, in contrast to the non-relativistic situation where v_z is constant and independent of the cyclotron motion. The modulation arises from the periodic addition and subtraction of the $\mathbf{E} \times \mathbf{B}$ drift to the cyclotron velocity, which modulates $\gamma = (1 - v^2/c^2)^{-1/2}$ and hence the particle's effective mass; v_z then varies because $v_z = P_z/\gamma m$ and P_z is invariant as z is ignorable. Using the relativistic canonical momenta $\mathbf{P} = m\gamma \mathbf{v} + q\mathbf{A}$ with $\mathbf{A} = Bx\hat{y}$, the electrostatic potential $\phi = -Ex$, and the relativistic Hamiltonian $H = c\sqrt{(\mathbf{P} - q\mathbf{A})^2 + m^2c^2} + q\phi$, it is found that the relativistic x-action $J = \oint P_x dx$ evaluates to

$$\frac{J}{2\pi} = \frac{(BP_y + HE/c^2)^2}{2q(B^2 - E^2/c^2)^{3/2}} + \frac{(H^2/c^2 - P_z^2 - P_y^2 - m^2c^2)}{2q(B^2 - E^2/c^2)^{1/2}}.$$
(25)

Calculating Δz and Δt using Eqs. (1) and (7) gives the E-dependent z-drift velocity

$$v_d = \frac{\Delta z}{\Delta t} = \frac{B^2 - E^2/c^2}{BEP_y/c^2 + B^2H/c^2} P_z.$$
 (26)

As shown in Fig. (2), this v_z drift has been verified by direct numerical integration of the relativistic equation of motion $d(\gamma m \mathbf{v})/dt = q (\mathbf{E} + \mathbf{v} \times \mathbf{B})$ which shows that the modulation of v_z is typically spiky as $\gamma \approx 1$ for a short interval during each cyclotron period and then $\gamma \gg 1$ for the remaining fraction of the cyclotron period. Clearly, this analysis generalizes to force-drifts by replacing \mathbf{E} with \mathbf{F}/q .

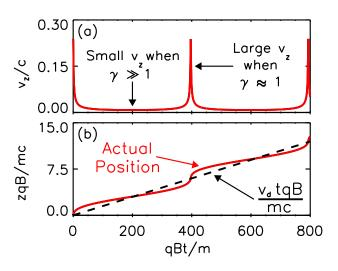


FIG. 2. A particle undergoing relativistic $E \times B$ motion in the xy-plane with E = 0.95Bc and initial momentum $P_x = 0$, $P_y = 0.7mc$, and $P_z = 0.3mc$. (a) The z-velocity (from numerical integration of the relativistic equation of motion) is nonconstant, spiking when the particle's xy-motion slows down so that $\gamma \approx 1$. (b) Solid line is the numerically integrated z-position; dashed line, calculated using Eq. (26), captures the z-drift motion.

Kepler motion provides a non-relativistic and non-electromagnetic example. The radial action is [3]

$$J_r = -2\pi |P_{\phi}| + 2\pi \sqrt{m} m M G / \sqrt{2 |H|}, \qquad (27)$$

where P_{ϕ} is the conserved angular momentum. Equation (1) gives $\Delta \phi = \pm 2\pi$ depending on the sign of P_{ϕ} , immediately proving that bounded Kepler orbits are always closed.

We now present a purely mechanical system which exhibits the equivalent of "magnetic" mirroring. Consider a non-relativistic particle in a long groove where the width of the groove varies with position. The Hamiltonian is

$$H = \frac{P_x^2}{2m} + \frac{P_y^2}{2m} + \frac{1}{2}\kappa x^2 \left(1 + \alpha y^2\right) + \frac{\lambda}{2}y^2;$$
(28)

where y is the distance along the groove and x is the distance across the groove. Presuming that the y-position changes slowly relative to the oscillations across the groove (i.e., $|\alpha|$ and $|\lambda|$ are small compared to κ) the y-dependent frequency of x-oscillation is

$$\omega(y) = \sqrt{\frac{\kappa}{m}} \sqrt{1 + \alpha y^2}.$$
(29)

We identify $H_{\rm loc} = P_x^2/2m + m\omega(y)^2 x^2/2$, so the x-action is $J = 2\pi H_{\rm loc}/\omega(y)$, and Eq. (13) becomes

$$H = \frac{P_y^2}{2m} + \frac{\lambda}{2}y^2 + \frac{\omega(y)}{2\pi}J.$$
 (30)

Equation (16) gives an average force $-(J/2\pi)\partial\omega/\partial y = -yJ\kappa\alpha/2\pi m\omega$ in the y-direction due to the increase in x-oscillation energy where the groove narrows. This is a restoring force and, if sufficiently strong, can overwhelm the contribution from λ . A negative λ corresponds to a potential hill, and if J = 0 the particle falls down the hill. However, if J is sufficiently large and α is positive, the particle does not fall down but instead oscillates about the top of the hill! This mechanical analog of a magnetic mirror has been verified by direct numerical integration as shown in Fig. 3.

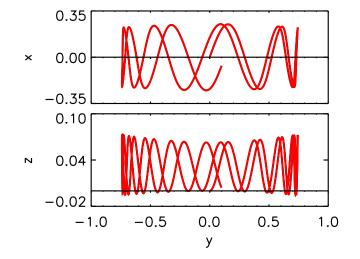


FIG. 3. A particle in a thin saddle-like groove can undergo oscillatory motion due to narrowing of the groove. x is the direction across the groove, y along the groove, and z the vertical. H is given by Eq. (28) with $m = \kappa = \alpha = 1$ and $\lambda = -.01$, and the particle starts at x = y = 0 with $v_x = .25$ and $v_y = 1$.

For oscillatory y-motion, Eq. (30) admits an action integral in the y-direction, which we denote by K, that acts as a Hamiltonian for the x-averaged system. This is a two-tier heirachy of action variables, or a wheel within a wheel. For the reduced system, J is a conserved quantity, so we develop an analog of Eq. (1):

$$\frac{\partial K}{\partial J} = \oint \frac{\partial P_y(H, J, y)}{\partial J} dy = \oint \frac{1}{\partial J / \partial P_y} dy \tag{31}$$

$$=\oint \frac{-1}{dy/d\tau}dy = -\Delta\tau,\tag{32}$$

where we use Eq. (14) to evaluate $\partial P_y/\partial J$ and Eq. (12) to evaluate $\partial J/\partial P_y$. Since τ counts x-cycles, $-\partial K/\partial J$ gives the number of x-cycles per y-cycle. If this quantity is a rational number, the trajectory is closed. This is of interest when quantizing the system, as there is sometimes a one-to-one correspondence between periodic classical trajectories and quantum energy levels [11].

Acknowledgments: Supported by USDOE and NSF.

- [1] H. Alfvèn, Cosmical Electrodynamics (Oxford, 1963).
- B. B. Kadomtsev, Plasma Physics and the Problem of Controlled Thermonuclear Reactions (Pergamon Press, 1959); T. G. Northrop and E. Teller, Physical Review, 117, 215 (1960); R. B. White and M. S. Chance, Physics of Fluids, 27, 2455 (1984).
- [3] H. Goldstein, C. P. Poole, and J. L. Safko, *Classical Mechanics*, 3rd ed. (Addison Wesley, San Francisco, 2002), pg. 454, 455, 469
- [4] L. D. Landau and E. M. Lifshitz, *Mechanics* (Pergamon Press, 1969) p. 154.
- [5] K. Stefanski and H. S. Taylor, Physical Review A, **31**, 2810 (1985).
- [6] M. Born, The Mechanics of the Atom (F. Ungar Pub. Co., New York, 1960) appendix II.
- [7] J. Neuberger and J. Gruenebaum, Eur. J. Phys., 3 (1982).
- [8] M. J. Wouters, J. Phys. D, 28, 1547 (1995).
- [9] M. Abramowitz and I. Stegun, Handbook of Mathematical Functions (Dover, 1970) Eq. 9.6.19.
- [10] P. M. Bellan, Fundamentals of Plasma Physics (Cambridge University Press, Cambridge, UK; New York, 2006) pg. 96, 101.
- [11] M. Gutzwiller, Journal of Mathematical Physics, 11, 1791 (1970).