arXiv:1007.0829v2 [hep-ex] 7 Jul 2010

Simulation Study of W Boson + Dark Matter Signatures for Identification of New Physics

T. Suehara^{1,*}, M. Asano², K. Fujii³, R. S. Hundi⁴, H. Itoh^{3,5}, S. Matsumoto⁶, N. Okada⁷, T. Saito², Y. Takubo⁸, and H. Yamamoto²

1- The University of Tokyo - International Center for Elementary Particle Physics

7-3-1 Hongo, Bunkyo-ku, Tokyo, 113-0033 - Japan

2- Tohoku University - Department of Physics

6-3 Aoba, Aramaki, Aoba-ku, Sendai, Miyagi, 980-8578 - Japan

3- High Energy Accelerator Research Organization - Institute of Particle and Nuclear Studies

1-1 Oho, Tsukuba, Ibaraki, 305-0801 - Japan

4- University of Hawaii - Department of Physics & Astronomy 2505 Correa Rd. Honolulu, HI, 96822 - United States

5- The University of Tokyo - Institute of Cosmic Ray Research 5-1-5 Kashiwa-no-ha, Kashiwa, Chiba, 277-8582 - Japan

6- University of Toyama - Department of Physics, Graduate School of Science and Engineering 3190 Gofuku, Toyama, Toyama, 930-8555 - Japan

> 7- The University of Alabama - Department of Physics & Astronomy Tuscaloosa, AL, 35487-0324 - United States

8- Tohoku University - Center for the Advancement of Higher Education 41 Kawauchi, Aoba-ku, Sendai, Miyagi, 980-8576 - Japan

Identification of beyond-standard-models including WIMP dark matter is studied in four particle final state with a W boson pair and a WIMP pair at the International Linear Collider. Models with different spin structures give distinguishable production angle distributions. After the mass determination in each model, the production angle is reconstructed using the four momentum of W bosons with a back-to-back constraint. Three models of Inert Higgs, Supersymmetry and Little Higgs are considered. Discrimination power at 200 fb and 40 fb signal cross section with 500 fb⁻¹ luminosity at $\sqrt{s} = 500$ GeV is obtained.

1 Introduction

A weakly interacting massive particle (WIMP) is a leading candidate for dark matter. Many models including particles of various spin are proposed in order to explain existence of the WIMP dark matter. Using angular distribution, those models may be separated in collider experiments.

In this study, we investigate the separation possibility in the process of $e^+e^- \rightarrow \chi^+\chi^- \rightarrow \chi^0\chi^0 W^+W^-$ at the International Linear Collider (ILC) with full Monte Carlo simulation. χ^0 and χ^{\pm} denote the WIMP and the lightest charged particle (LCP) in the model, respectively. Center-of-mass energy of ILC is set to be 500 GeV. Particles in the model other than the LCP and the WIMP are assumed to be inaccessible at this energy.

We consider three WIMP model candidates as shown in Table 1. Since the three models have different spins of their particles (Inert Higgs (IH)[3]: scalar, Supersymmetry (SUSY)[4]:

^{*}e-mail: suehara@icepp.s.u-tokyo.ac.jp

Model	Particle	Name	Spin	Mass	σ at 500 GeV
Inert Higgs	LCP	η^{\pm}	0	$231.57~{\rm GeV}$	$3.51 \; {\rm fb}$
	WIMP	η_I	0	$44.03~{\rm GeV}$	
Supersymmetry	LCP	χ^{\pm}	1/2	$231.57 { m ~GeV}$	384 fb
	WIMP	χ_1^0	1/2	$44.03~{\rm GeV}$	
Little Higgs	LCP	$W_{\rm H}^{\pm}$	1	$231.57 { m ~GeV}$	364 fb
	WIMP	$A_{\rm H}$	1	$44.03~{\rm GeV}$	

Table 1: Models and cross sections used for this study. In the analysis Cross sections are normalized to 40/200 fb so the cross section listed in this table is not used.

fermion, Little Higgs (LH)[5]: vector), they are good samples for the model identification study. Mass is set to be the same as $m(\chi^{\pm}) = 231.57$ GeV and $m(\chi^0) = 44.03$ GeV for each model by tuning its model parameters. Cross section is normalized to 40 fb and 200 fb for the analysis.

2 Simulation and Reconstruction

The event generation is performed using Physsim[2] event generator for events of three sample models and Whizard[6] generator for the Standard Model (SM) background sample. The initial-state radiation and beamstrahlung are included in the event generations. The RDR[7] nominal beam parameters are used while the finite crossing angle is ignored. We assume no beam polarization.

According to the assumed cross section of 200 fb, 0.1 million signal events are generated for each model. The SM background sample is prepared for International Large Detector (ILD) Letter of Intent (LoI) [8]. Its statistics corresponds to 0.1 - 500 fb⁻¹ luminosity (depends on processes) with about 12 million events in total.

ILD full simulation code (Mokka[9] and MarlinReco[10]) is used for the full Monte-Carlo (MC) simulation and event reconstruction. ILD_00 detector geometry, which is the standard geometry for ILD LoI is used for the simulation. The geometry includes a time projection chamber with silicon devices for tracking and vertexing, and highly granular electromagnetic and hadronic calorimeters for particle flow calorimetry along with 3.5 Tesla magnetic field. The simulation code includes many realistic features, gaps in the sensitive regions and estimates of dead material due to cables, mechanical support, cooling and so on. The central part of the reconstruction is the particle flow algorithm PandoraPFA [11]. which forms charged and neutral particle candidates (particle flow objects: PFOs) from tracks and calorimeter clusters. The resulting list of PFOs for each event is forced into a 4jet configuration using the Durham algorithm[12]. Neural-net based flavor tagging algorithm LCFIVertex^[13] is applied for the jets after the clustering and vertex finding with ZVTOP^[14] algorithm. As a final step of the reconstruction, a constrained kinematic fit [15], which requires the two dijet masses of the event to be equal, is performed on each event. All three possible jet pairings are tested and the pairing with least χ^2 value for the kinematic fit is adopted.

3 Signal Selection

We use signal events with both W decaying into two quarks (qqqq events), which has about 46% branching ratio, since W energy must be fully reconstructed for the mass determination and the production angle reconstruction. The signature of the fully hadronic decay from our target processes is '4-quarks + missing'. The main SM background processes are W- and Z-pair production with fully hadronic decay, top-pair production with one leptonic decay of $W, \gamma\gamma \rightarrow WW$ processes, WWZ process with the Z decays to a ν -pair, etc. Semi-leptonic decay of the target processes is also background for our study.

The following selection is applied to all samples to reject the major part of SM and semi-leptonic decay background: (i) Number of tracks should be larger than 20 and each jet has to contain at least two tracks in order to eliminate pure leptonic events, (ii) The visible energy of the event $E_{\rm vis}$ should be between 80 and 400 GeV which can remove most of 2photon and 2/4/6 quark events, (iii) each jet should have a reconstructed energy of at least 5 GeV and a polar angle θ fulfilling $|\cos(\theta_{iet})| < 0.99$ to ensure proper jet reconstruction, (iv) Requiring the distance parameter of the Durham jet algorithm [12] for which the event changes from 4-jet to 3-jet configuration, y_{34} to be larger than 0.001 in order to reject most of 2-jet events, (v) No lepton candidate with an energy larger than 25 GeV is allowed in order to suppress semi-leptonic events, (vi) $|\cos(\theta)|$ of the missing momentum should be smaller than 0.9 and $|\cos(\theta)|$ summed up for all jets should be smaller than 2.6 in order to eliminate most of SM events which are concentrated in the forward region, (vii) B-tag probability from LCFIVertex output summed up for all jets should be smaller than 1 to remove events with b quarks. (viii) The kinematic fit constraining the two dijet masses to be equal should converge for at least one jet pairing to ensure integrity of the fit result. (ix) The di-jet mass obtained by the kinematic fit should be between 65 and 95 GeV to select two-W events.

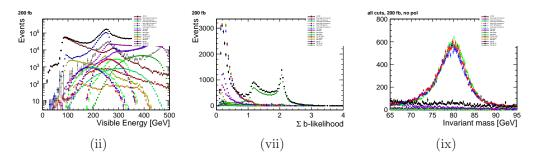


Figure 1: Cut plots in 200 fb signal cross section. The labels (ii), (vii), (ix) correspond to the cuts described in the text with the same labels.

The obtained reduction due to these cuts is shown in Table 2 and some of the cut plots are shown in Figure 1. Clear peaks at di-jet masses of 80 GeV can be seen in the signal distributions of Figure 1 (ix), which are from two W bosons. Acceptances of signal events are 59.8, 58.3 and 58.9 % for IH, SUSY and LH models, respectively. Signal purities after the cuts are 78.1, 77.3 and 77.6 % in 200 fb cross section and 42.1, 40.9 and 41.6 % in 40 fb cross section, respectively.

	Processes	No cut	before mass cut	all cuts
	Inert Higgs (hadronic decay)	46746	33422	27943
Signal	SUSY (hadronic decay)	45539	31942	26552
	Little Higgs (hadronic decay)	46466	32681	27361
	Inert Higgs (other decay)	53252	1973	185
Model bkg.	SUSY (other decay)	54462	1930	139
	Little Higgs (other decay)	53532	1770	239
	$qqqq \; (WW, ZZ)$	1.88e + 06	8360	3223
	$qq\ell\nu \ (WW)$	2.35e+06	6796	1885
	$qqqq\ell\nu$ (tt)	125204	2754	626
	$qq\ell u \ell u$	31630	103	39
SM bkg.	$\gamma\gamma \to qqqq$	26356	666	523
	$qqqq\nu\nu$ (WWZ)	4158	1843	681
	$qq\nu\nu$ (ZZ)	117808	8547	134
	qq	6.29e + 06	1518	373
	$\gamma\gamma \to qq$	7.97e + 06	914	58
	Other background	3.42e + 09	727	108

Table 2: Event number before and after selection cuts for 200 fb production cross section, normalized to 500 fb⁻¹ and no beam polarization.

4 Mass Determination

The masses of new particles can be obtained via the energy spectrum of the W boson candidates. The energy of W bosons by production of new particles have upper and lower kinematic limits from which the masses of the new particles can be derived. Figure 2(a) shows the W energy spectrum for each model with SM background. Mass edges can be seen in the distribution of every model.

The edge positions of the energy spectra are obtained by fitting. The fitting function is:

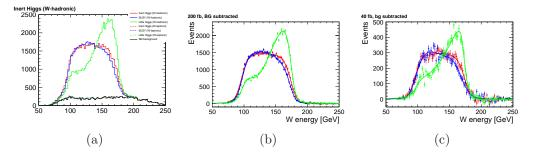


Figure 2: (a)W energy distribution of signal and background. (b),(c) Results of the mass fit for 200 fb and 40 fb signal cross section after background subtraction, respectively.

Model	σ	Fitted left edge	Fitted right edge	LCP δm	WIMP δm
True edges		$96.32~{\rm GeV}$	$174.78~{ m GeV}$		
Inert Higgs	200 fb	$97.00\pm0.13~{\rm GeV}$	$174.22\pm0.19~{\rm GeV}$	$0.12 { m GeV}$	$0.57~{ m GeV}$
	$40~{\rm fb}$	$97.86\pm0.38~{\rm GeV}$	$176.22\pm0.84~{\rm GeV}$	$0.39~{\rm GeV}$	$2.23~{\rm GeV}$
Supersymmetry	200 fb	$97.12\pm0.15~{\rm GeV}$	$173.46 \pm 0.21 \text{ GeV}$	$0.14~{\rm GeV}$	$0.64~{\rm GeV}$
	$40~{\rm fb}$	$96.10\pm0.54~{\rm GeV}$	$176.02\pm0.85~{\rm GeV}$	$0.50~{\rm GeV}$	$2.50 { m GeV}$
Little Higgs	200 fb	$96.94\pm0.16~{\rm GeV}$	$174.39 \pm 0.10 \text{ GeV}$	$0.13~{\rm GeV}$	$0.50 { m GeV}$
	$40~{\rm fb}$	$99.56\pm0.48~{\rm GeV}$	$174.67\pm0.34~{\rm GeV}$	$0.41~{\rm GeV}$	$1.56 {\rm GeV}$

Table 3: Result of the mass fit. Refer to the text for δm calculation.

$$f(x; t_{0-1}, b_{0-2}, \sigma_{0-1}, \Gamma) = \int_{t_0}^{t_1} (b_2 t^2 + b_1 t + b_0) V(t - x, \sigma_1 t + \sigma_0, \Gamma) dt$$
(1)

where $V(x, \sigma, \Gamma)$ denotes the Voigt function of Gaussian width of σ and Lorenzian width of Γ . After the fit with all parameters free (8 free parameters), we fixed all the parameters except t_0 and t_1 (which gives the edge positions) and refit to obtain shape-independent mass resolution. Figure 2(b)(c) gives the fitting result with 200 fb and 40 fb signal cross section, respectively. The fitting result is summarized in Table 3. While the center value of the fitting result deviates from the expected true edge position, it can be corrected using Monte Carlo samples in the real experiment.

The masses of LCP and WIMP can be calculated from the edge positions. Error of the edge positions can be translated to the error of the masses δm . For the calculation, true edge positions are used instead of the (deviated) center value of the fitting result. The obtained mass error is also shown in Table 3.

Since we can see clear difference among three models in the W energy distribution, the model separation may be possible with the difference. However, the difference is considered to come from the specific model and not from the general spin structure, we do not use the difference to identify the model in this study.

5 Angular Distribution for LCP Pair Production

Separation of the models is possible by comparing distributions of production angles of the LCPs. To derive the production angles, a quadratic equation is solved with the masses of new particles and the momenta of the W bosons with the assumption of back-to-back ejection of two LCPs. The equation gives either two solutions which contain one correct production angle or no solutions when the discriminant of the equation is negative. The unphysical negative discriminant comes from misreconstructing W momenta or imperfect back-to-back condition of the two LCPs mainly due to initial state radiation. 23.9% (IH), 20.8% (SUSY), 23.7% (LH) and 64.4% (SM background) of the events have negative discriminant and are cut off for the following analysis.

Figure 3 shows production angle distributions. 1-dimensional results show the visible difference between three models that IH events concentrate in the central region while SUSY events are almost flatly distributed. LH events give intermediate profile. 2-dimensional results are actually used to calculate the separation power. To quantify the difference, we

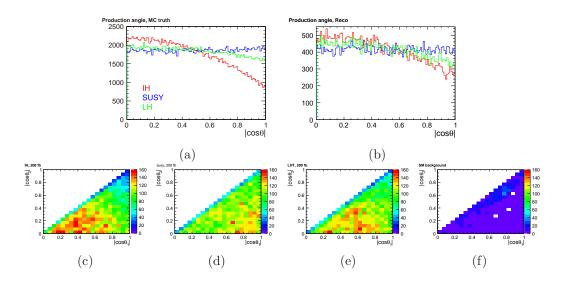


Figure 3: Production angle distributions with 200 fb cross section. (a) and (b) show MC and reconstructed 1-dimensional distribution. Both of two solutions are included. (c)-(f) give 2-dimensional distribution of IH, SUSY, LH and SM background, respectively.

Data / Template	IH	SUSY	LH	
Inert Higgs	-	86	20	
Supersymmetry	71	-	31	
Little Higgs	23	27	-	
(a) 200 fb				

D / T	IH	SUSY	LH		
IH	-	11.7	2.6		
SUSY	9.9	-	4.5		
LH	2.9	4.1	-		
(b) 40 fb					

Table 4: Separation power P among three models with the 2-dimensional production angle distribution. The numbers include uncertainty of ~ 2 for 200 fb and ~ 0.3 for 40 fb signal cross section due to limited MC statistics.

compare the production angle distribution for one model (dubbed as "data") against another model ("template"). The chi-square variable χ^2 and the separation power P is given by:

$$\chi^{2} = \sum_{i}^{\text{bins}} \frac{(D_{i} - T_{i})^{2} - \sigma_{\text{MC},i}^{2}}{|D_{i}|}, \qquad P = \frac{\chi^{2}}{\sqrt{N}}$$
(2)

where D_i and T_i are number of data and template events (including SM background) in the *i*th bin, $\sigma_{MC,i}$ is the standard deviation of MC statistics in both data and template samples, and N is the number of bins (210). The template events are normalized to the integral of the data events before calculating χ^2 .

Table 4 shows the obtained separation power P. (a) shows enough separation power $> 20\sigma$ should be obtained with 200 fb signal cross section. In 40 fb case (b), 2.6 - 2.9 σ separation power is expected between IH and LH models while $> 4\sigma$ separation is performed in other pairs.

Since the production angle reconstruction uses the masses of the new particles, deviation

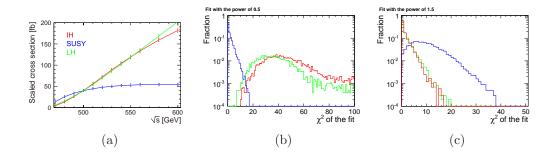


Figure 4: (a) Dependence of the cross section on the beam energy, normalized to 40 fb at $\sqrt{s} = 500$ GeV. Error bars are given assuming 50 fb⁻¹ data at each point. (b)-(c) Result of the χ^2 ft. (b) $(\sqrt{s} - \sqrt{s_0})^{1/2}$ case. (c) $(\sqrt{s} - \sqrt{s_0})^{3/2}$ case.

of mass determination can cause degradation to the production angle study. To investigate systematic effect from the mass uncertainty, we produce more template samples with shifted MC masses of LCP and WIMP. The amount of mass shift is determined as the same as the mass measurement error at 40 fb signal cross section (shown in Table 3). Both negative and positive shifts are considered (four more templates per model are produced). The separation power obtained by the shifted templates is consistent with the result of the original templates within the MC statistics. From that, we can conclude that the effect of the mass uncertainty to the model separation is no more than the uncertainty of the MC statistics (~ 2 in 200 fb and ~ 0.3 in 40 fb).

6 Threshold Scan

Another strategy to identify the models is to change center-of-mass energy and monitor difference of the cross section. Figure 4 (a) shows the cross section dependence of each model on $E_{\rm CM}$. A clear difference can be seen as the SUSY model of $E_{\rm CM}^{1/2}$ dependence and the other two of $E_{\rm CM}^{3/2}$ dependence.

To obtain separation power with the threshold scan, we perform a toy-MC study in which the measured cross section is fluctuated using signal and background statistics obtained from the full-MC study. The cut efficiency and background cross section are assumed to be identical to the 500 GeV case in all \sqrt{s} . We assume a 3-point scan of $\sqrt{s} = 470$, 500 and 530 GeV with 50 fb⁻¹ integrated luminosity each. Cross section is set to 40 fb at 500 GeV.

For the separation, we calculate the χ^2 value of the fit of,

$$\sigma(\sqrt{s}, n) = a(\sqrt{s} - \sqrt{s_0})^n, \qquad n = 1/2, 3/2$$
(3)

where a and $\sqrt{s_0}$ are the free parameters for each model. Figure 4 (b)-(c) shows the χ^2 distributions. With the power of 1/2 fit (b), clear separation is obtained between SUSY and other two models. For example, 99.4% of the SUSY events are within $\chi^2 < 12$ while 0.11 and 0.38% of the IH and LH events remain for the same χ^2 region. The power of 3/2 fit (c) has less separation power, and separation between IH and LH is almost impossible by the threshold scan.

7 Summary

We study possibility of the identification of WIMP models which have different spin structure with W + dark matter pair production at $\sqrt{s} = 500$ GeV ILC. With 200 fb cross section, separation power among three models is strong enough with the production angle distribution and ~ 3σ separation can still be obtained with 40 fb cross section. We also show that the threshold scan is a very powerful method for lower statistics, while in some cases (ex. IH and LH) behavior around the threshold is similar and separation is not practical.

Acknowledgments

The authors would like to thank all members of the ILC physics subgroup for useful discussions. This study is supported in part by the Creative Scientific Research Grant No. 18GS0202 of the Japan Society for Promotion of Science.

References

- Presentation: http://ilcagenda.linearcollider.org/contributionDisplay.py?contribId=225&sessionId=17&confId=4175
- [2] http://acfahep.kek.jp/subg/sim/softs.html
- [3] R. Barbieri, L. J. Hall and V. S. Rychkov, "Improved naturalness with a heavy Higgs: An alternative road to LHC physics," Phys. Rev. D 74 (2006) 015007 [arXiv:hep-ph/0603188].
- [4] See, for example, M. Drees, R. M. Godbole and P. Roy, *Theory and phenomenology of sparticles*, (World Scientific, 2004).
- [5] N. Arkani-Hamed, A. G. Cohen and H. Georgi, "Electroweak symmetry breaking from dimensional deconstruction," Phys. Lett. B 513 (2001) 232 [arXiv:hep-ph/0105239].
- [6] W. Kilian, T. Ohl and J. Reuter, "WHIZARD: Simulating Multi-Particle Processes at LHC and ILC," arXiv:0708.4233.
- [7] ILC Global Design Effort and World Wide Study, "International Linear Collider Reference Design Report," arXiv:0712.1950 (Vol. 1), arXiv:0709.1893 (Vol. 2), arXiv:0712.2361 (Vol. 3), arXiv:0712.2356 (Vol. 4).
- [8] ILD Concept Group, "The International Large Detector Letter of Intent," KEK Report 2009-6, http://www.ilcild.org/documents/ild-letter-of-intent
- [9] http://polzope.in2p3.fr:8081/MOKKA
- [10] O. Wendt, F. Gaede and T. Kramer, "Event reconstruction with MarlinReco at the ILC," Pramana 69 (2007) 1109 [arXiv:physics/0702171].
- [11] M. A. Thomson, "Particle flow calorimetry at the ILC," AIP Conf. Proc. 896, 215 (2007).
- [12] S. Catani, Yu. L. Dokshitzer, M. Olsson, G. Turnock and B. R. Webber, "New clustering algorithm for multijet cross sections in e⁺e⁻ annihilation," Phys. Lett. B 269 (1991) 432
- [13] LCFI Collaboration: D. Bailey et al., "The LCFIVertex package: Vertexing, flavour tagging and vertex charge reconstruction with an ILC vertex detector," Nucl. Inst. Meth. A 610 (2009) 573.
- [14] D. J. Jackson, "A topological vertex reconstruction algorithm for hadronic jets," Nucl. Inst. Meth. A 388 (1997) 247.
- B. List, J. List, "MarlinKinfit: An Object-Oriented Kinematic Fitting Package," LC-TOOL-2009-001, http://www-fic.desy.de/lcnotes/