EMISSION OF CHARGED PARTICLES FROM EXCITED COMPOUND NUCLEUS

 $Sh.A.Kalandarov^{1,2}$

¹Joint Institute for Nuclear Research, 141980 Dubna, Russia ²Institute of Nuclear Physics, 702132 Tashkent, Uzbekistan

Abstract

The formation of excited compound nucleus (CN) and its statistical decay is investigated within the dinuclear system (DNS) model. The initial DNS is formed in the entrance channel when the projectile is captured by a target, and then the evolution of DNS in mass asymmetry coordinate leads to formation of the hot CN. The emission barriers for complex fragments were calculated within the DNS model by using the double folding procedure for the interaction potential. It is shown that cross sections for complex fragment emission become larger when excited CN is more neutron deficient. This approach gives also an opportunity to calculate the new neutron deficient isotopes production cross sections and can be applied to describe the hot fission of heavy systems. The model was tested by comparison of calculated results with experimental datas for the ${}^{3}\text{He}+{}^{108}\text{Ag}, {}^{78, 86}\text{Kr}+{}^{12}\text{C}, {}^{63}\text{Cu}+{}^{12}\text{C}$ reactions.

PACS numbers:

I. INTRODUCTION

Complex fragment emission (Z > 2) in intermediate energy nuclear reactions has been a subject of both experimental and theoretical interest for many years [1, 2]. The early studies of this process identified two components: a fast, non-equilibrium component producing light fragments at forward angles, and a relaxed component producing fragments at all angles. Systematic studies of the relaxed component at low bombarding energies demonstrated the compound nucleus (CN) nature of the emission process [3]. We consider the formation of CN and its statistical decay within the dinuclear system (DNS) model [4]. The evolution of DNS in mass(charge) asymmetry coordinate is responsible for the formation of CN and its decay.

II. CN FORMATION AND ITS DECAY

Let's consider two colliding nuclei, with mass and charge numbers $A_P, Z_P(\text{projectile})$ and $A_T, Z_T(\text{target})$ with an initial kinetic energy E_{lab} of projectile. The first step in formation of CN is the capture of the projectile by the target which leads to formation of dinuclear system(DNS). The probability of capture process depends on dissipation of kinetic energy of projectile, on angular momentum J of the system and on mass(charge) asymmetry of colliding nuclei. For a given projectile-target combination, there is some critical value of J, in which the potential pocket disappears. At higher angular momentums than J_{cr} , projectile can not be captured. For the reactions which we consider here, all partial waves from J = 0 to J_{max} contribute to capture cross section. J_{max} is determined from $min[J_{cr}, J_{max}^{kin}]$, where $J_{max}^{kin} = (2\mu(E_{c.m.} - V_b))^{1/2}R_b$ with $V_b = V_N(R_b) + V_C(R_b)$, $V_N(R_b)$ -nuclear potential, $V_C(R_b)$ is a Coulomb potential, R_b is Coulomb barrier distance for the entrance channel. The partial capture cross section is $\sigma_{cap} = \pi \lambda^2 (2J+1)T(E_{c.m.}, J)$, where $\lambda^2 = \hbar^2/(2\mu E_{c.m.})$, μ is reduced mass and $T(E_{c.m.}, J)$ is a probability of crossing the Coulomb barrier. For the energies well above the Coulomb barrier $T(E_{c.m.}, J) = 1$.

From the initial DNS configuration, system can evolve in three different ways: in a direction to complete fusion, to quasifission or in a direction to the symmetric configuration. The dynamics of the system in mass(charge) asymmetry coordinate is determined by driving potential[5] and by quasifission barrier B_{qf} at each configuration. For the asymmetric reactions, at zero angular momentum, the quasifission barrier B_{qf} and barrier for going to symmetric configuration B_{η}^{sym} is very high relatively to fusion barrier B_{η} , so the system will evolve with high probability to fusion. The complex fragment emission cross section given as

$$\sigma_e(E_{ex}, J) = \sum_{J=0}^{J=J_{max}} \sigma_{cap}(E_{c.m}, J) P_{CN}(E_{c.m.}, J) P_e(E_{ex}, J),$$
(1)

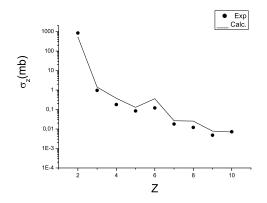
where

$$P_{CN} = \frac{\exp(-B_{\eta}/T)}{\exp(-B_{\eta}/T) + \exp(-B_{qf}/T) + \exp(-B_{\eta}^{sym}/T)}$$
(2)

is a probability of complete fusion which depends on competition between fusion and quasifission. Here we use Fermi-gas expression for the nuclear temperature T with excitation energy of compound nucleus $E_{ex} = Q + E_{c.m.} - V_{rot}$. We use rigid body moment of inertia for calculation of rotational energy V_{rot} .

$$P_e(E_{ex}, J) = \frac{W(i)\Gamma_i}{\sum_{i'} W(i')\Gamma_{i'}}$$

in equation (1) is the emission probability of a given particle from excited CN, Γ_i is a decay width of a given channel, W(i) is the normalized weight factor for given DNS configuration. Decay width is given by transition state formalism as in Ref. [2]. We use Fermi-gas model expression for level densities. The emission of complex fragments from excited CN follow two steps: first this complex fragment must be formed and then overcome the emission barrier. The formation of complex fragment we understand as transition from CN configuration to DNS configuration. Each DNS configuration has a weight factor which is of the form $\sim \exp(-U_i/T)$, where U_i is the potential energy of DNS configuration at minima in relative distance between nuclei. The CN configuration has the weight factor $\sim \exp(-U_{CN}/T)$. For the emission of light particles until alpha particles, we use binding energy+coulomb barrier as the emission barrier. The excitation energy of given DNS is $E_{ex}^{DNS} = E_{ex} - U_{min}$, where U_{min} is the potential energy of DNS(determined with respect to CN energy) of given configuration at minima. If $E_{ex} < U_{min}$, then the complex fragment can't be formed. The formation of DNS, which lies in the right side of the B.G. point in driving potential is possible only if excitation energy is larger than $U_{min}^{B.G.}$. For the generation of cascade decay process of excited CN, we use Monte-Carlo technique. After each decay process, we recalculate the excitation energies of decay products as



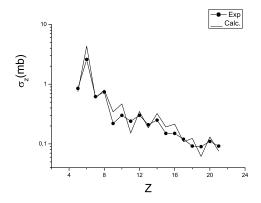


FIG. 1: Comparison of calculated emission cross sections(line) and experimental data(point) for the reaction ${}^{3}\text{He}+$ ${}^{108}\text{Ag}$ with initial bombarding energy E = ${}^{30}\text{MeV/nucleon}.$

FIG. 2: Comparison of calculated emission cross sections for the reaction 78 Kr+ 12 C with initial bombarding energy E = 8.52MeV/nucleon.

$$E_{ex}^{1} = (E_{ex}^{DNS} - (U_{b} - U_{min}))\frac{A_{1}}{A}, E_{ex}^{2} = (E_{ex}^{DNS} - (U_{b} - U_{min}))\frac{A_{2}}{A},$$

where A is the mass number of decaying CN, U_b is potential energy at the barrier for a given DNS configuration.

III. RESULTS OF CALCULATIONS

In the decay process, when CN decays into two nearly equal pieces, it produces always neutron rich nuclei, and in this cases if the neutron is unbound, then we just evaporate it from the nuclei without taking any excitation energy. First we checked the calculation results for the reaction ³He + ¹⁰⁸Ag with $E_{lab} = 90$ MeV leading to CN ¹¹¹In, for which the experiment was performed by L.G.Sobotka et. al.[6]. For asymmetric reactions the fusion barrier which is determined by driving potential is sufficiently lower than the quasifission barrier and barrier for going to symmetric configuration. In this reaction $J_{max}^{kin} = 17\hbar$ and $J_{cr} = 15\hbar$, and one should take $J_{max} = 15\hbar$. The calculated emission cross sections are in good agreement with experimental data which is shown in Fig. 1.

The next reactions which we considered here are $^{78, 86}$ Kr 63 Cu+ 12 C, which lead to CN

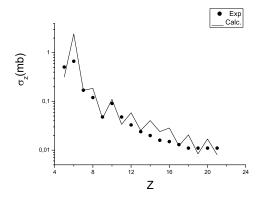


FIG. 3: Comparison of calculated emission cross sections for the reaction ${}^{86}\text{Kr}+{}^{12}\text{C}$ with initial bombarding energy E = 9.31 MeV/nucleon.

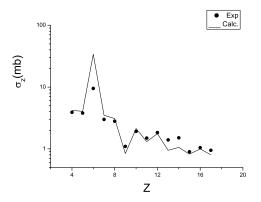


FIG. 4: Comparison of calculated emission cross sections for the reaction ${}^{63}Cu+$ ${}^{12}C$ with initial bombarding energy E =12.96MeV/nucleon.

^{90,98}Mo[7] and ⁷⁵Br[8]. For the reaction ⁷⁸ Kr + ¹²C, at initial bombarding energy 8.52 MeV/nucleon, $J_{max}^{kin} = 39\hbar$ and $J_{cr} = 42\hbar$, so one should take $J_{max} = 39\hbar$ in calculating the cross sections. The authors of this experimental work used in the fitting of data with standard statistical code $J_{max} = 43\hbar$. The results of calculations shown in Fig. 2. For the reaction ⁸⁶ Kr + ¹²C(Fig. 3) with initial bombarding energy E = 9.31 MeV/nucleon, $J_{cr} = 45\hbar$ and $J_{max}^{kin} = 42\hbar$, and for the reaction ⁶³Cu+ ¹²C(Fig. 4), $J_{cr} = 40\hbar$ and $J_{max}^{kin} = 48\hbar$. One can observe from Figs. 2 and 3 that the emission cross sections for the heavier fragments are larger in more neutron deficient reactions. This can be explained that in neutron deficient reactions the neutron evaporation is suppressed, and the emission of the complex fragments become more probable. Since we use experimental ground state binding energies in calculations, the odd-even effects are larger than in experiment.

IV. CONCLUSIONS

The emission of complex fragments from excited compound nucleus is investigated within the DNS model. Transition state formalism was used to calculate decay probabilities for all channels. Formation of complex fragments is modeled as transition from CN to DNS. The model was tested for asymmetric reactions with $A \sim 75-120$, where the angular momentums up to $\sim 45\hbar$ are involved. The results of calculations show good agreement with experimental data. And we are looking for further development of the model for heavier systems and for higher angular momentums.

V. ACKNOWLEDGMENTS

We would like to acknowledge fruitful discussions with Prof. Wieleczko. The authors thank the support of the DFG (Bonn), FBR(Tashkent), RFBR (Moscow).

- [1] W.G. Lynch, Ann. Rev. Nucl. Sci. **37**, 493 (1987).
- [2] L.G. Moretto and G.J. Wozniak, Prog. Part. Nucl. Phys. 21, 401 (1988).
- [3] L.G. Sobotka, M.A. McMahan, R.J. McDonald, C. Signarbieux, G.J. Wozniak, M.L. Padgett, J.H. Gu, Z.H. Liu, Z.Q. Yao and L.G. Moretto, Phys. Rev. Lett. 53, 2004 (1984).
- [4] V.V. Volkov, Izv. AN SSSR ser. fiz. 50,1879(1986); G.G. Adamian, N.V. Antonenko, W. Scheid, Nucl. Phys. A 618,176 (1997); G.G. Adamian, N.V. Antonenko, W. Scheid, V.V. Volkov, Nucl. Phys. A 627, 361 (1997).
- [5] G. G. Adamian *et al.*, International Journal of Modern Physics E 5, Issue 01, 191 (1996).
- [6] L.G.Sobotka *et al.*, Phys. Rev. Lett. **51**, 24 (1983);
- K.X. Jing, L.G. Moretto, A.C. Veeck, N. Colonna, I. Lhenry, K. Tso, K. Hanold, W. Skulski,
 Q. Sui, G.J. Wozniak, Nucl. Phys. A 645, 203 (1999).
- [8] H. Y. Han *et al.*, Nucl. Phys. A **492**, 138 (1989).