# A Hessenberg generalization of the Garsia-Procesi basis for the cohomology ring of Springer varieties

# Aba Mbirika University of Iowa ambirika@math.uiowa.edu

#### Abstract

The Springer variety is the set of flags stabilized by a nilpotent operator. In 1978, T.A. Springer observed this variety's cohomology carries a symmetric group action, and he offered a deep geometric construction. Fourteen years later, Garsia and Procesi made Springer's work more transparent and accessible by presenting it as a graded quotient of a polynomial ring. They combinatorially describe an explicit basis for this quotient. The goal of this paper is to generalize their work. Our main result deepens their analysis of Springer varieties and extends it to a family of varieties called Hessenbergs, a two-parameter generalization of Springer varieties. Little is known about their cohomology. For the class of regular nilpotent Hessenbergs, we conjecture a quotient presentation for this ring and exhibit an explicit basis. Tantalizing new evidence supports our conjecture for a subclass of regular nilpotent varieties called Peterson varieties.

# Contents

1	Intr	roduction	2
	1.1	Brief history of the Springer setting	3
	1.2	Definition of a Hessenberg variety	
	1.3	Using $(h, \mu)$ -fillings to compute the Betti numbers of Hessenberg varieties	4
	1.4	The map $\Phi$ from $(h,\mu)$ -fillings to monomials $\mathcal{A}_h(\mu)$	
<b>2</b>	The	Springer setting	5
	2.1	Remarks on the map $\Phi$ when $h = (1, 2,, n)$	6
	2.2	The inverse map $\Psi$ from monomials in $\mathcal{A}(\mu)$ to $(h,\mu)$ -fillings	
	2.3	$\mathcal{A}(\mu)$ coincides with the Garsia-Procesi basis $\mathcal{B}(\mu)$	
3	The	regular nilpotent Hessenberg setting	12
	3.1	Constructing an h-tableau-tree	13
	3.2	The inverse map $\Psi_h$ from monomials in $\mathcal{B}_h(\mu)$ to $(h,\mu)$ -fillings	
	3.3	$\mathcal{A}_h(\mu)$ coincides with the basis of monomials $\mathcal{B}_h(\mu)$ for $R/J$	
4	Fut	ure work, Tantalizing evidence, and Questions	19
	4.1	Constructing the ideal $J$ and ring $R/J$	20
	4.2	A Conjecture and Peterson variety evidence	
	4.3	An elaborative example	
	4.4	An open question	

# 1 Introduction

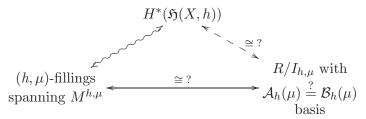
The Springer variety  $\mathfrak{S}_X$  is defined to be the set of flags stabilized by a nilpotent operator X. Each nilpotent operator corresponds to a partition  $\mu$  of n via decomposition of X into Jordan canonical blocks. In 1978, Springer [9] observed that the cohomology ring of  $\mathfrak{S}_X$  carries a symmetric group action, and he gave a deep geometric construction. In the years that followed, De Concini and Procesi [2] made this action more accessible by presenting the cohomology ring as a graded quotient of a polynomial ring. Garsia and Procesi [5] later gave an explicit basis of monomials  $\mathcal{B}(\mu)$  for this quotient. Moreover, they proved this quotient is indeed isomorphic to  $H^*(\mathfrak{S}_X)$ .

We explore the two-parameter generalization of the Springer variety called Hessenberg varieties  $\mathfrak{H}(X,h)$  introduced by De Mari, Procesi, and Shayman [3]. The cohomology of Springer's variety is well-known [9, 2, 5, 11], but little is known about the cohomology of the family of Hessenberg varieties. However in 2005, Tymoczko [12] offered a first glimpse by giving a paving by affines of these Hessenberg varieties. This allowed her to give a combinatorial manner to compute its Betti numbers. Using certain fillings of the associated Young diagram  $\mu$  that we call  $(h, \mu)$ -fillings, we calculate dimension pairs for  $\mu$ .

**Theorem.** (Tymoczko) The dimension of  $H^{2k}(\mathfrak{H}(X,h))$  equals the number of  $(h,\mu)$ -fillings T such that T has k dimension pairs.

The main result of this paper connects these graded parts to a set of meaningful monomials. We describe a map  $\Phi$  from these  $(h, \mu)$ -fillings to a set of monomials  $\mathcal{A}_h(\mu)$  in Subsection 1.4. It turns out in the Springer setting that this map extends to a graded vector space isomorphism between two different presentations of cohomology, one geometric and the other algebraic. The monomials  $\mathcal{A}_h(\mu)$  correspond exactly to the Garsia-Procesi basis (see Subsection 2.3).

For arbitrary Hessenberg varieties  $\mathfrak{H}(X,h)$ , these  $(h,\mu)$ -fillings and dimension pairs still make sense. The natural question to ask is, "Are these new corresponding monomials  $\mathcal{A}_h(\mu)$  meaningful in this setting?". For a certain subclass of Hessenberg varieties called regular nilpotent, the answer is yes. This is shown in Section 3. We easily construct a special ideal J (see Subsection 4.1) with some interesting properties. The quotient of a polynomial ring by this ideal has basis  $\mathcal{B}_h(\mu)$  which coincides exactly with our set of monomials  $\mathcal{A}_h(\mu)$ . Recent work of Harada and Tymoczko suggests that our quotient is indeed a presentation for  $H^*(\mathfrak{H}(X,h))$ . Little is known about the cohomology of arbitrary Hessenberg varieties in general. We hope to extend results to this setting in future work. We illustrate our current goal in the following figure:



The main results of this paper are the following:

• We complete the three legs of the triangle in the Springer setting. In this case, the  $(h, \mu)$ fillings are simply the row-strict tableaux. They are the generating set of tabloids for the
vector space  $M^{\mu}$  (see Subsection 2.1). The ideal  $I_{h,\mu}$  is the famed Tanisaki ideal [11]. It
turns out that our set of monomials  $\mathcal{A}_h(\mu)$  coincides with the Garsia-Procesi basis  $\mathcal{B}(\mu)$ 

of monomials for the rational cohomology of the Springer varieties for  $R := \mathbb{Q}[x_1, \dots, x_n]$ . Garsia and Procesi used a tree on Young diagrams to find  $\mathcal{B}(\mu)$ . We refine their construction and build a *tableau tree for*  $\mu$  (see Definition 2.3.3). This refinement helps us obtain more information from their tree, thus revealing our  $(h, \mu)$ -fillings in their construction of the basis.

- We construct an ideal J (see Subsection 4.1) and conjecture R/J is a presentation for the integral cohomology ring of the regular nilpotent Hessenberg varieties. Hence we may take R to be  $\mathbb{Z}[x_1,\ldots,x_n]$ .
- To show that the bottom leg of the triangle holds in the regular nilpotent case, we remodify our tableau tree for  $\mu$  and construct what we call an *h-tableau-tree* (see Definition 3.1.9). This tree plays the same role as its counterpart did in the Springer setting, and we find that our monomials  $\mathcal{A}_h(\mu)$  coincide with a natural basis  $\mathcal{B}_h(\mu)$  of monomials for R/J (see Subsection 3.3).
- Recent results of Harada and Tymoczko [6] give us tantalizing evidence that our conjectured quotient is indeed a presentation for  $H^*(\mathfrak{H}(X,h))$  for the Peterson variety subclass of regular nilpotent Hessenberg varieties.

#### Acknowledgements

The author thanks his advisor in this project Julianna Tymoczko for endless feedback at our many meetings. Thanks also to Megumi Harada for fruitful conversations. He is also grateful to Fred Goodman for very helpful comments which significantly improved this paper. Jonas Meyer and Erik Insko also gave useful input.

# 1.1 Brief history of the Springer setting

Let  $\mathfrak{N}(\mu)$  be the set of nilpotent elements in  $\mathrm{Mat}_n(\mathbb{C})$  with Jordan blocks of sizes  $\mu_1 \geq \mu_2 \ldots \geq \mu_s > 0$  so that  $\sum_{i=1}^s \mu_i = n$ . The quest began 50 years ago to find the equations of the closure  $\overline{\mathfrak{N}(\mu)}$  in  $\mathrm{Mat}_n(\mathbb{C})$  - that is, the generators of the ideal of polynomial functions on  $\mathrm{Mat}_n(\mathbb{C})$  which vanish on  $\mathfrak{N}(\mu)$ . When  $\mu = (n)$ , Kostant [7] showed in his fundamental 1963 paper that the ideal is given by the invariants of the conjugation action of  $\mathrm{GL}_n(\mathbb{C})$  on  $\mathrm{Mat}_n(\mathbb{C})$ . In 1981, De Concini and Procesi [2] proposed a set of generators for the ideals of the schematic intersections  $\overline{\mathfrak{N}(\mu)} \cap T$  where T is the set of diagonal matrices and where  $\mu$  is arbitrary. Tanisaki [11] simplified their ideal in 1982, which has since become known as the Tanisaki ideal  $I_\mu$ . In 1992, Garsia and Procesi [5] showed the ring  $R_\mu = \mathbb{Q}[x_1, \ldots, x_n]/I_\mu$  is isomorphic to the cohomology ring of a variety called the Springer variety associated to a nilpotent element  $X \in \mathfrak{N}(\mu)$ . Much work has been done to simplify the Tanisaki ideal even further, including work by Biagioli, Faridi, and Rosas [1] in 2008. Inspired by their work, we begin to generalize the Tanisaki ideal for a family of varieties that naturally extends Springer varieties, called Hessenberg varieties. In Section 4, we give tantalizing evidence that we have succeeded at least for a subclass of these Hessenberg varieties called Peterson varieties.

#### 1.2 Definition of a Hessenberg variety

Let  $h: \{1, 2, ..., n\} \longrightarrow \{1, 2, ..., n\}$  be a map subject to the constraint  $i \leq h(i) \leq h(i+1)$ . We call h a Hessenberg function. In this paper we will denote this function as an n-tuple  $h = (h_1, ..., h_n)$  where  $h_i = h(i)$ . A flag is a nested sequences of  $\mathbb{C}$ -vector spaces  $V_1 \subseteq V_2 \subseteq \cdots \subseteq V_n = \mathbb{C}^n$  where each  $V_i$  has dimension i. The collection of all such flags is called the full flag variety  $\mathfrak{F}$ . Fix a

nilpotent operator  $X \in \operatorname{Mat}_n(\mathbb{C})$ . We define a *Hessenberg variety* to be the following subvariety of the full flag variety:

$$\mathfrak{H}(X,h) = \{ \text{Flags} \in \mathfrak{F} \mid X \cdot V_i \subseteq V_{h(i)} \text{ for all } i \}.$$

Since conjugating the nilpotent X will produce a variety homeomorphic to  $\mathfrak{H}(X,h)$ , it suffices to fix the nilpotent X in its Jordan canonical form. Up to conjugation our nilpotent matrix has Jordan blocks of non-decreasing sizes  $\mu_1 \geqslant \cdots \geqslant \mu_s > 0$  so that  $\sum_{i=1}^s \mu_i = n$ . We may view  $\mu$  as a partition of n or as a Young diagram with row lengths  $\mu_i$ . Thus there is a one-to-one correspondence between Young diagrams and conjugacy classes of nilpotent operators.

For a fixed nilpotent X, there are two extreme cases. If h = (1, 2, ..., n), then  $\mathfrak{H}(X, h)$  is the Springer variety, which we denote as  $\mathfrak{S}_X$ . If h = (n, ..., n), then all flags satisfy the condition  $X \cdot V_i \subseteq V_{h(i)}$  for all i and hence  $\mathfrak{H}(X, h) = \mathfrak{F}$ . We will always take h to be in this range  $(1, 2, ..., n) \le h \le (n, ..., n)$ .

# 1.3 Using $(h, \mu)$ -fillings to compute the Betti numbers of Hessenberg varieties

In 2005, Tymoczko [12] gave a paving by affines of  $\mathfrak{H}(X,h)$ . This allowed her to give a combinatorial procedure for finding the dimensions of the graded parts of  $H^*(\mathfrak{H}(X,h))$ . Let the Young diagram  $\mu$  correspond to the Jordan canonical form of X as given in Subsection 1.2. Any injective placing of the numbers  $1, \ldots, n$  in a diagram  $\mu$  with n boxes is called a filling of  $\mu$ . It is called an  $(h-\mu)$ -filling if it adheres to the following rule: a horizontal adjacency  $k \mid j$  is allowed only if  $k \leq h(j)$ . If h and  $\mu$  are clear from context, then we often call this a permissible filling. When h = (3,3,3) all permissible fillings of  $\mu = (2,1)$  coincide with all possible fillings:

If h = (1, 3, 3) then it is clear that the fourth and fifth tableaux are not  $(h, \mu)$ -fillings since  $\boxed{2|1}$  and  $\boxed{3|1}$  are not allowable adjacencies for this given h.

A pair i, k is a dimension pair if i is below in the same column of k or anywhere to the left of k with i > k; and if some box with filling j happens to be adjacent on the right of k, then we must have  $i \le h(j)$ . The dimension of  $H^{2k}(\mathfrak{H}(X,h))$  is the number of permissible fillings that have k dimension pairs. In our example with h = (1,3,3), we have

We conclude  $H^0$  has dimension 1,  $H^2$  has dimension 2, and  $H^4$  has dimension 1.

# 1.4 The map $\Phi$ from $(h, \mu)$ -fillings to monomials $\mathcal{A}_h(\mu)$

To introduce the map from permissible fillings to monomials we provide some notation for the set of dimension pairs.

**Definition 1.4.1** ( $DP^T$  – set of dimension pairs of T). Fix  $\mu$  a partition of n. Let T be an  $(h, \mu)$ -filling of  $\mu$ . Define  $DP^T$  to be the set of pairs of distinct natural numbers  $\{x, y\}$  such that x and

y are a dimension-contributing pair according to Subsection 1.3 above. For a fixed  $y \in \{2, \dots, n\}$ , define

$$\mathrm{DP}_y^T := \left\{ (x,y) \mid \{x,y\} \in \mathrm{DP}^\mu \, \mathrm{and} \, \, x < y \right\}.$$

We say that the number of dimension-pairs of an  $(h, \mu)$ -filling T is the dimension of T.

The map  $\Phi$  is the following:

$$\Phi: (h, \mu)$$
-fillings  $\longmapsto \mathcal{A}_h(\mu)$  defined by  $T \longmapsto \prod_{\substack{(i,j) \in \mathrm{DP}_j^T \\ 2 \le j \le n}} x_j$ 

where the notation  $\mathcal{A}_h(\mu)$  is used to denote the image of this map. By abuse of notation we denote the linear span of these monomials by the same symbol. Denote the linear span of the  $(h, \mu)$ -fillings by the symbol  $M^{h,\mu}$ . Extending  $\Phi$  linearly, we get a map on vector spaces  $\Phi: M^{h,\mu} \to \mathcal{A}_h(\mu)$ .

Remark 1.4.2. Any monomial  $\mathbf{x}^{\alpha} \in \mathcal{A}_h(\mu)$  will be of the form  $x_2^{\alpha_2} \cdots x_n^{\alpha_n}$ . That is, the variable  $x_1$  can never appear in  $\mathbf{x}^{\alpha}$  since 1 will never be the larger number in a dimension-contributing pair.

**Theorem 1.4.3.** If  $\mu$  a partition of n, then  $\Phi$  is a well-defined degree-preserving map from the set of  $(h, \mu)$ -fillings to the monomials  $\mathcal{A}_h(\mu)$ . That is, r-dimensional  $(h, \mu)$ -fillings map to degree r monomials in  $\mathcal{A}_h(\mu)$ .

*Proof.* Let T be an  $(h, \mu)$ -filling of dimension r. Then T has r dimension pairs by definition. By construction  $\Phi(T)$  will have degree r. Hence the map is clearly degree-preserving.

# 2 The Springer setting

In this section we will fill in the details of Figure 2.1.

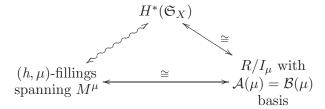


Figure 2.1: The Springer setting.

The map  $\Phi$  from  $(h,\mu)$ -fillings to our set of monomials  $\mathcal{A}_h(\mu)$  was shown in Theorem 1.4.3 to be a graded vector space morphism. We show this is actually a vector space isomorphism in Subsection 2.3. This map is given for arbitrary Hessenberg varieties. But since this section focuses on the classical Springer case, it is known that h = (1, 2, ..., n) so we omit the h and call our monomials  $\mathcal{A}(\mu)$ . Similarly, the Garsia-Procesi basis will be denoted  $\mathcal{B}(\mu)$  (as it is denoted in the literature [5]).

# **2.1** Remarks on the map $\Phi$ when h = (1, 2, ..., n)

Fix  $\mu$  a partition of n. Upon consideration of the combinatorial rules governing a permissible filling of a Young diagram, we see that if h = (1, 2, ..., n), then these  $(h, \mu)$ -fillings correspond to the set of row-strict tableaux – namely, the *tabloids*. Suppressing the h, we denote the linear span of these tabloids as the vector space  $M^{\mu}$  – this is the standard symbol for this space, commonly known as the permutation module corresponding to  $\mu$  (see expository work of Young [4]). In this new setting, our map  $\Phi$  is simply

$$\Phi: M^{\mu} \longmapsto \mathcal{A}(\mu)$$
 defined by  $T \longmapsto \prod_{\substack{(i,j) \in \mathrm{DP}_{j}^{T} \\ 2 \leq j \leq n}} x_{j}.$ 

And our general Theorem 1.4.3 is more precisely the following.

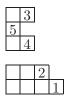
**Theorem 2.1.1.** If  $\mu$  is a partition of n, then  $\Phi$  is a well-defined degree-preserving map from the set of tabloids in  $M^{\mu}$  to the monomials  $\mathcal{A}(\mu)$ . That is, r-dimensional tabloids in  $M^{\mu}$  map to degree r monomials in  $\mathcal{A}(\mu)$ .

**Example 2.1.2.** Let  $\mu = (2,2,2)$  have the filling  $T = \underbrace{\begin{array}{c} 1 \ 2 \\ 3 \ 6 \end{array}}_{4 \ 5}$ . Then the contributing dimension pairs are (23), (24), (25), (26) and (34). Observe (23)  $\in \operatorname{DP}_3^T$ , (24), (34)  $\in \operatorname{DP}_4^T$ , (25)  $\in \operatorname{DP}_5^T$ , and (26)  $\in \operatorname{DP}_6^T$ . Hence the function above will take this tabloid to the monomial  $x_3 x_4^2 x_5 x_6 \in \mathcal{A}(\mu)$ .

# 2.2 The inverse map $\Psi$ from monomials in $\mathcal{A}(\mu)$ to $(h, \mu)$ -fillings

The map back from a monomial  $\mathbf{x}^{\alpha} \in \mathcal{A}(\mu)$  to an  $(h,\mu)$ -filling is not as transparent. We will construct the tableau by filling it in reverse order starting with the number n. The next definitions give us the language to speak about which boxes we can place n and the subsequent numbers.

**Definition 2.2.1** (Dimension-ordering of a composition). Let  $\rho$  be partition of n corresponding to a diagram of shape  $(\rho_1, \rho_2, \dots, \rho_s)$  that need not be a proper Young diagram. That is, the sequence neither has to weakly increase nor decrease and some  $\rho_i$  may even be zero. An ordered partition of this kind is often called a *composition* of n and is denoted  $\rho \vDash n$ . We define a *dimension-ordering* on  $\rho$  in the following manner. Order the boxes on the far-right of each row starting from the right-most column to the first column going from top to bottom each time. For example if  $\rho = (2, 1, 0, 3, 4) \vDash 12$ , then the ordering is



Notice imposing a dimension-ordering on a diagram will place exactly one number in the far-right box of each non-empty row.

**Definition 2.2.2** (Subfillings and subdiagrams of a composition). Let T be a filling of a composition  $\rho$  of n. If the values  $i+1, i+2, \ldots, n$  and their corresponding boxes are removed from T, then what remains is called a *subfilling of* T denoted as  $T^{(i)}$ . Ignoring the numbers in these remaining i boxes, the shape is called a *subdiagram of*  $\rho$  denoted  $\rho^{(i)}$ .

Observe that  $\rho^{(i)}$  need no longer be a composition. For example, let  $\rho = \square$  have filling  $T = \boxed{1 \ 3 \ 2}$ . Then  $T^{(2)}$  is  $\boxed{1}$   $\boxed{2}$ , and so  $\rho^{(2)}$  gives the subdiagram  $\square$  which is not a composition. The next definition gives a sufficient condition on T to ensure  $\rho^{(i)}$  is a composition.

**Definition 2.2.3** (Dimension-ordered filling of a composition). Let T be a filling of a composition  $\rho$  of n. If i is in the right-most box of some row of the subfilling  $T^{(i)}$  for each  $i \in \{1, \ldots, n\}$ , then we call T a dimension-ordered filling of  $\rho$ . We remark that for each i, the subdiagram  $\rho^{(i)}$  is a composition.

**Lemma 2.2.4.** Let T be a filling of a composition  $\rho$  of n. The following are equivalent:

- (a) T is a dimension-ordered filling of  $\rho$ .
- (b) T is a row-strict filling of  $\rho$ .

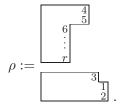
In particular, every dimension-ordered filling of a Young diagram  $\rho$  is a tabloid in  $M^{\rho}$ . And every tabloid arises from some dimension-ordered filling.

Proof. Let  $\rho$  be a composition of n and let T be some dimension-ordered filling. Suppose T is not row-strict. Then there exists some row in  $\rho$  with an adjacent filling of two numbers  $k \mid j$  such that k > j. However the subfilling  $T^{(k)}$  does not have k in the right-most box of this row which contradicts the hypothesis that T is a dimension-ordered filling. Hence T is row-strict, proving (a) implies (b). For the converse, suppose T is a row-strict filling that is not dimension-ordered. Then there would exist a filling i such that i is not in the far-right box of some nonzero row in  $T^{(i)}$ . Thus there is some k in this row that is smaller and to the right of i, contradicting the hypothesis that T is row-strict. Hence (b) implies (a).

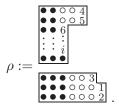
**Lemma 2.2.5.** Let  $\rho = (\rho_1, \rho_2, \dots, \rho_s)$  be a composition of n. Suppose that r of the s entries  $\rho_i$  are nonzero. We claim:

- (a) There exist exactly r positions where n can be placed in a row-strict composition.
- (b) Let T be a dimension-ordered filling of  $\rho$ . If n is placed in the box of T with dimension-ordering  $i \in \{1, ..., r\}$ , then n is in a dimension pair with exactly i-1 other numbers; that is,  $|\operatorname{DP}_n^T| = i-1$ .

*Proof.* Suppose  $\rho = (\rho_1, \rho_2, \dots, \rho_s)$  is a composition of n where r of the s entries are nonzero. Claim (a) follows by the definition of row-strict and the fact that n is the largest number in any filling of  $\rho \models n$ . To illustrate the proof of (b), consider the following schematic for  $\rho$ :



Enumerate the far-right boxes of each nonempty row (as in the figure above) using dimension-ordering with the numbers  $1, \ldots, r$ . Let T be a dimension-ordered filling of  $\rho$ . Suppose n lies in the box with dimension-ordering  $i \in \{1, \ldots, r\}$ . It suffices to count the number of dimension pairs with n, or simply  $|\operatorname{DP}_n^T|$  since n is the largest value in the filling. Thus we want to count the distinct values  $\beta$  such that  $(\beta, n) \in \operatorname{DP}_n^T$ . We need not concern ourselves with  $\beta$ -values in boxes in the same column below or anywhere left of the  $i^{th}$  dimension-ordered box for then  $(\beta, n) \in \operatorname{DP}_n^T$  would imply  $\beta > n$  which is impossible (see  $\bullet$ -shaded boxes in figure below). We also need not concern ourselves with any  $\beta$ -values in boxes that are in the same column above or anywhere to the right of the  $i^{th}$  dimension-ordered box if it has a neighbor j immediately right of it (see  $\circ$ -shaded boxes in figure below).



If so, then  $(\beta, n) \in \mathrm{DP}_n^T$  would imply  $n \leq h(j)$  which is impossible since h(j) < n. That leaves exactly the i-1 boxes which are dimension-ordered boxes that are in the same column above n or anywhere to the right of n. Hence  $|\mathrm{DP}_n^T| = i-1$  and (b) is shown.

**Lemma 2.2.6.** Suppose T is a row-strict filling of a composition  $\rho$  of n. For each  $i \in \{1, \ldots, n\}$ , we claim  $|\operatorname{DP}_i^{T^{(i)}}| = |\operatorname{DP}_i^T|$  holds.

*Proof.* Consider the subfilling  $T^{(i)}$ . All the existing pairs  $(\beta, i) \in \mathrm{DP}_i^{T^{(i)}}$  will still be valid dimension pairs in T if we restore the numbers  $i+1,\ldots,n$  and their corresponding boxes. And if j>i and (i,j) is a dimension pair, then (i,j) lies in  $\mathrm{DP}_j^T$  and not  $\mathrm{DP}_i^T$ . Thus the pairs with i as the larger number will remain the same.

**Lemma 2.2.7.** Fix  $\mu$  a partition of n. Let  $T \in M^{\mu}$ . Suppose  $\Phi(T) = \mathbf{x}^{\alpha}$ . For each  $i \in \{2, ..., n\}$ , consider the subdiagram  $\mu^{(i)}$  of  $\mu$  corresponding to the subfilling  $T^{(i)}$  of T. Then each  $\mu^{(i)}$  has at least  $\alpha_i + 1$  nonzero rows where  $\alpha_i$  is the exponent of the  $x_i$ -part of the monomial  $\mathbf{x}^{\alpha}$ .

Proof. Fix  $\mu$  a partition of n. Let  $T \in M^{\mu}$  and  $\mathbf{x}^{\alpha} \in \mathcal{A}(\mu)$  be  $\Phi(T)$ . By Remark 1.4.2,  $\mathbf{x}^{\alpha}$  is of the form  $x_2^{\alpha_2} \cdots x_n^{\alpha_n}$ . Suppose that the claim does not hold. Then there is some  $i \in \{2, \dots, n\}$  for which  $\mu^{(i)}$  has r nonzero rows and  $r < \alpha_i + 1$ . Lemma 2.2.5 implies the number of dimension pairs in  $\mathrm{DP}_i^{T^{(i)}}$  is at most r-1. Thus  $|\mathrm{DP}_i^{T^{(i)}}| \le r-1 < \alpha_i$ . Since  $|\mathrm{DP}_i^{T^{(i)}}| = |\mathrm{DP}_i^T|$  by Lemma 2.2.6, it follows that  $|\mathrm{DP}_i^T| < \alpha_i$ , contradicting the fact that variable  $x_i$  has exponent  $\alpha_i$ .

**Theorem 2.2.8** (A map from  $\mathcal{A}(\mu)$  back to Tabloids). Given  $\mu$  a partition of n, there exists a well-defined dimension-preserving map  $\Psi$  from the monomials  $\mathcal{A}(\mu)$  to the set of tabloids in  $M^{\mu}$ . That is, degree r monomials in  $\mathcal{A}(\mu)$  map to r-dimensional tabloids in  $M^{\mu}$ . Moreover,  $\mathcal{A}(\mu) \xrightarrow{\Psi} M^{\mu} \xrightarrow{\Phi} \mathcal{A}(\mu)$  is the identity.

Proof. Fix a partition  $\mu = (\mu_1, \mu_2, \dots, \mu_k)$  of n. Let  $\mathbf{x}^{\alpha}$  be a degree r monomial in  $\mathcal{A}(\mu)$ . Remark 1.4.2 reminds us that  $\mathbf{x}^{\alpha}$  is of the form  $x_2^{\alpha_2} \cdots x_n^{\alpha_n}$ . Our goal is to construct a map  $\Psi : \mathcal{A}(\mu) \to M^{\mu}$  such that  $\Psi(\mathbf{x}^{\alpha})$  is an r-dimensional tabloid in  $M^{\mu}$  and  $\Phi \circ \Psi(\mathbf{x}^{\alpha}) = \mathbf{x}^{\alpha}$ . Recall

 $\mathcal{A}(\mu)$  is the image of  $M^{\mu}$  under  $\Phi$  so we know there exists some tabloid  $T' \in M^{\mu}$  with  $|\mathrm{DP}_i^{T'}| = \alpha_i$  for each  $i \in \{2, \ldots, n\}$ .

We construct a filling T (not a priori the same as T') by giving  $\mu$  a precise dimension-ordered filling to be described next. Lemma 2.2.4 ensures T will lie in  $M^{\mu}$ . To construct T we iterate the step below with the triple-datum  $(\mu^{(i)}, i, x_i^{\alpha_i})$  of a composition  $\mu^{(i)}$  of i, an integer i, and the  $x_i^{\alpha_i}$ -part of  $\mathbf{x}^{\alpha}$ . Start with i = n in which case  $\mu^{(n)}$  is  $\mu$  itself, and decrease i by one each time and repeat the step below with the new triple-datum.

• Input the triple-datum. Impose a dimension-ordering on  $\mu^{(i)}$ . Place i in the box with dimension-order  $\alpha_i + 1$ . Lemma 2.2.7 ensures this box exists. If  $i \geq 2$ , then remove the box with the entry i to get a new subdiagram  $\mu^{(i-1)}$ . The remark in Definition 2.2.3 ensures  $\mu^{(i-1)}$  is a composition. Repeat this step with the new triple-datum  $(\mu^{(i-1)}, i-1, x_{i-1}^{\alpha_{i-1}})$ .

After iterating this for the i=2 case, the final number 1 is forced in the last remaining box. Replace all n-1 removed numbers and call this tableau T. We are left to show  $\Phi$  maps T to the original  $\mathbf{x}^{\alpha} \in \mathcal{A}(\mu)$  from which we started. It suffices to check that if the  $x_i$ -part of  $\mathbf{x}^{\alpha}$  has exponent  $\alpha_i$ , then  $|\mathrm{DP}_i^T| = \alpha_i$  for each  $i \in \{2, \ldots, n\}$ . By Lemma 2.2.5, it is clear at the initial i=n step that  $|\mathrm{DP}_n^T| = \alpha_n$ . At each step in the iteration after this initial step, we are removing one more box from  $\mu$ . At step i=m for m< n, we placed m into  $\mu^{(m)}$  in the box with dimension-order  $\alpha_m+1$  and hence  $|\mathrm{DP}_m^{T(m)}| = \alpha_m$  by Lemma 2.2.5. But  $|\mathrm{DP}_m^{T(m)}| = |\mathrm{DP}_m^T|$  by Lemma 2.2.6. Thus  $|\mathrm{DP}_m^T| = \alpha_m$  as desired. Hence given the monomial  $\mathbf{x}^{\alpha} \in \mathcal{A}(\mu)$ , we see by construction of  $T = \Psi(\mathbf{x}^{\alpha})$  that T has the desired dimension pairs to map back to  $\mathbf{x}^{\alpha}$  via the map  $\Phi$ . That is,  $\Phi \circ \Psi$  is the identity on  $\mathcal{A}(\mu)$ .

**Example 2.2.9.** Let  $\mu = (2,2,2)$  and consider the monomial  $x_3x_4^2x_5x_6$  from Example 2.1.2. We desire to show that indeed this monomial will map to the filling

1	2
3	6
4	5

which we have already shown maps to the monomial  $x_3x_4^2x_5x_6$  under  $\Phi$ . We have the following flowchart:

	a			a			a			a			a			2		1	2
	b		С	6	]	b	6	]	ь	6		3	6		3	6		3	6
	С	$\stackrel{6\mapsto 2}{\Longrightarrow}$		ь	$\stackrel{5\mapsto 2}{\Longrightarrow}$	С	5	$\stackrel{4\mapsto 3}{\Longrightarrow}$	4	5	$\stackrel{3\mapsto 2}{\Longrightarrow}$	4	5	$\stackrel{2\mapsto 1}{\Longrightarrow}$	4	5	$1 \stackrel{\text{forced}}{\Longrightarrow}$	4	5.

For ease we label the dimension-ordered boxes at each stage in small font with letters a, b, c where they mean 1st, 2nd, 3rd dimension-ordered boxes respectively. Place 6 in the second dimension-ordered box b since the exponent of  $x_6$  is 1. Place 5 in the second dimension-ordered box b since the exponent of  $x_5$  is 1. Place 4 in the third dimension-ordered box c since the exponent of  $x_4$  is 2. And so on.

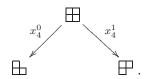
Remark 2.2.10. It follows actually that  $M^{\mu} \xrightarrow{\Phi} \mathcal{A}(\mu) \xrightarrow{\Psi} M^{\mu}$  is the identity. And hence  $\mathcal{A}(\mu)$  and  $M^{\mu}$  are isomorphic as graded vector spaces. This proof is a simple consequence of the fact that our monomials  $\mathcal{A}(\mu)$  coincide with the Garsia-Procesi basis  $\mathcal{B}(\mu)$ . We show this in the next subsection in Corollary 2.3.8.

# 2.3 $\mathcal{A}(\mu)$ coincides with the Garsia-Procesi basis $\mathcal{B}(\mu)$

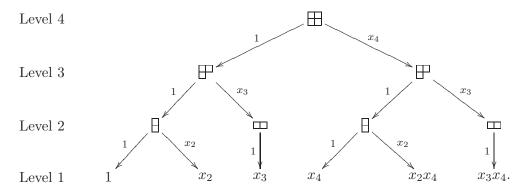
Garsia and Procesi construct a tree [5, pg.87] we call a *GP-tree* to define their monomial basis  $\mathcal{B}(\mu)$ . They use the French-style Ferrers diagrams, but we will use the convention of having our tableaux flush top and left. In this section we modify this tree's construction to deliver more information. For a given monomial  $\mathbf{x}^{\alpha} \in \mathcal{B}(\mu)$ , each path on our modified tree tells us the exact prescription to construct a tabloid T such that  $\Phi(T)$  equals  $\mathbf{x}^{\alpha}$ . In other words this gives  $\Psi$ . First we recall what Garsia and Procesi did. Then we give an example that makes this algorithm more transparent.

Definition 2.3.1 (GP-tree). Although Garsia and Procesi mention nothing of a dimension-ordering (recall Definition 2.2.1), we find it clearer to explain the combinatorics of building a GP-tree using this concept. If  $\mu$  is a partition of n, then the GP-tree of  $\mu$  is a tree with n levels constructed as follows. Let  $\mu$  sit alone at the top Level n. From a subdiagram  $\mu^{(i)}$  at Level i, we branch down to exactly r new subdiagrams at Level i-1 where r equals the number of nonzero rows of  $\mu^{(i)}$ . Note that this branching is injective – that is, no two Level i diagrams branch down to the same Level i-1 diagram. Label these r edges left to right with the labels  $x_i^0, x_i^1, \ldots, x_i^{r-1}$ . Impose a dimension-ordering on  $\mu^{(i)}$ . The subdiagram at the end of the edge labelled  $x_i^j$  for some  $j \in \{0, 1, \ldots, r-1\}$  will be exactly  $\mu^{(i)}$  with the box with dimension-ordering j+1 removed. If a gap in a column is created by removing this box, then correct the gap by pushing up on this column to make a proper Young diagram instead of a composition. At Level 1 there is a set of single box diagrams. Instead of placing single boxes at this level, put the product of the edge labels from Level n down to this vertex. These monomials are the basis for  $\mathcal{B}(\mu)$  [5, Theorem 3.1, pg.100].

**Example 2.3.2** (GP-tree for  $\mu = (2,2)$ ). Let  $\mu = (2,2)$ , which has shape  $\boxplus$ . We start at the top Level 4 with the shape (2,2). The first branching of the (2,2)-tree is



But we make the bottom-left non-standard diagram into a proper Young diagram by pushing the bottom-right box up the column. Our final GP-tree will look like the following:



These six monomials at Level 1 are the basis for  $\mathcal{B}(\mu)$ .

Each time a subdiagram is altered to make it look like a proper Young diagram, we lose useful information that can be used to reconstruct a tabloid in  $M^{\mu}$  from a given monomial in  $\mathcal{B}(\mu)$ . Our

construction below will take this into account, and give the precise prescription for constructing a filling from a monomial in  $\mathcal{B}(\mu)$ .

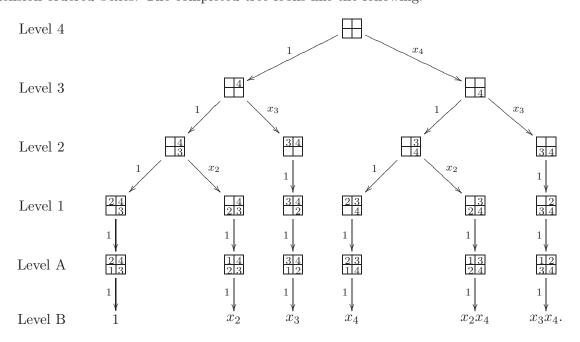
**Definition 2.3.3** (Modified GP-tree). Let  $\mu$  be a partition of n. The modified GP-tree for  $\mu$  is a tree with n+2 levels with the following construction. The top is Level n with diagram  $\mu$  at its vertex as in the GP-tree, however there are now two sublevels below Level 1 – namely Level A with the constructed tableaux and Level B with their corresponding monomials in  $\mathcal{B}(\mu)$ . The crucial modification is the diagram at the end of a branching edge.

• When branching down from Level i down to Level i-1 for  $i \geq 1$ , the new diagram at Level i-1 will be a composition  $\mu^{(i-1)}$  of i-1 with a partial filling of the values  $i, \ldots, n$  in the remaining n-(i-1) boxes of  $\mu$ . In the diagram at the end of the edge labelled  $x_i^j$ , instead of removing the box with dimension-ordering j+1 place the value i in this box.

Observe that we never move a box as was done in the GP-tree to create a Young diagram from a composition. Label the edge from Level A down to Level B with the label 1. At each vertex at Level B, put the product of the edge labels from Level n down to this vertex.

**Example 2.3.4.** Again consider the shape  $\mu = (2, 2)$ . Dimension order the Level 4 diagram like so  $\frac{a}{b}$ , then branch downward left placing 4 in the first dimension-ordered box we labelled as a. Branch downward right placing 4 in the second dimension-ordered box b. Ignoring the filled box, impose a dimension-ordering on the left composition of shape (1, 2) and the right composition of shape (2, 1). So far we get the following:

In each of these subdiagrams branch down to the next Level by placing 3 in the appropriate dimension-ordered boxes. The completed tree looks like the following:



**Theorem 2.3.5.** Let  $\mu$  be a Young diagram and consider its corresponding modified GP-tree. Each of the fillings at Level A are  $(h, \mu)$ -fillings. Moreover given a filling T, the image  $\Phi(T)$  will be the corresponding  $\mathbf{x}^{\alpha} \in \mathcal{B}(\mu)$  at the end of this path.

*Proof.* Fix  $\mu$  a partition of n. Consider a path in the modified GP-tree for  $\mu$ . From Level n to Level A, the numbers n through 1 are placed in reverse-order in the dimension-ordered boxes. Finally at Level A, a dimension-ordered filling T is completed. By Lemma 2.2.4, T is row-strict and hence is an  $(h, \mu)$ -filling.

Let T be a tableau at Level A, and let  $\mathbf{x}^{\alpha} = x_2^{\alpha_2} \cdots x_n^{\alpha_n}$  at Level B be the monomial below T. We claim that  $\Phi(T) = \mathbf{x}^{\alpha}$ . By Lemma 2.2.5, the cardinality of  $\mathrm{DP}_k^{T^{(k)}}$  equals  $\alpha_k$  where  $T^{(k)}$  is a  $k^{th}$ -subfilling of T (recall Definition 2.2.2). By Lemma 2.2.6,  $|\mathrm{DP}_k^{T^{(k)}}|$  will equal  $|\mathrm{DP}_k^T|$ . Hence T yields exactly  $\alpha_k$  dimension pairs in  $\mathrm{DP}_k^T$  so  $\Phi(T) = \mathbf{x}^{\alpha}$  as desired.

A surprising application of the modified GP-tree is that it counts the elements of  $M^{\mu}$ . The corollary gives  $\mathcal{A}(\mu) = \mathcal{B}(\mu)$ .

**Theorem 2.3.6.** Let  $\mu = (\mu_1, \dots, \mu_k)$  be a partition of n. The number of paths in the modified GP-tree for  $\mu$  is exactly  $|M^{\mu}| = \frac{n!}{\mu_1! \cdots \mu_k!}$ . In particular, Level A is composed of exactly all row-strict tableaux without repetition.

*Proof.* Firstly, the number of paths in the modified GP-tree is the same as in the standard GP-tree. Garsia and Procesi prove [5, Prop. 3.2] that the dimension of their quotient ring presentation equals  $\frac{n!}{\mu_1!\cdots\mu_k!}$  and hence  $|\mathcal{B}(\mu)| = |M^{\mu}|$ . Each of the paths in the modified GP-tree gives a unique  $(h,\mu)$ -filling at Level A by construction, and there are  $|\mathcal{B}(\mu)|$  such paths. Thus the fillings at Level A are not just some subset of row-strict tableaux. They are indeed all of them.

# Corollary 2.3.7. $A(\mu) = B(\mu)$

*Proof.* This follows since the image of all  $(h, \mu)$ -fillings under  $\Phi$  is  $\mathcal{A}(\mu)$ . The image of the Level A fillings in the modified GP-tree is  $\mathcal{B}(\mu)$ . Since both  $(h, \mu)$ -fillings and the Level A fillings coincide, the theorem above gives  $\mathcal{A}(\mu) = \mathcal{B}(\mu)$ .

Corollary 2.3.8.  $A(\mu)$  and  $M^{\mu}$  are isomorphic as graded vector spaces.

*Proof.* By Theorem 2.2.8,  $\Phi \circ \Psi$  is the identity on  $\mathcal{A}(\mu)$ . Since  $\mathcal{A}(\mu) = \mathcal{B}(\mu)$ , Theorem 2.3.6 implies the cardinality of  $\mathcal{A}(\mu)$  equals the cardinality of the generating set of tabloids in  $M^{\mu}$ . Thus  $\mathcal{A}(\mu)$  and  $M^{\mu}$  are isomorphic as graded vector spaces.

# 3 The regular nilpotent Hessenberg setting

When we fix the Hessenberg function  $h=(1,2,\ldots,n)$  and let the shape  $\mu$  (equivalently, the nilpotent X) vary, the image of  $\Phi$  is a very meaningful set of monomials. It is the Garsia-Procesi basis  $\mathcal{B}(\mu)$  for the cohomology ring of the Springer variety,  $H^*(\mathfrak{S}_X)$ . Moreover there is a well-defined inverse map  $\Psi$ . What if we now let h vary? Are these new monomials still meaningful? If we change the h-function,  $\Psi$  no longer maps reliably back to the original filling. For example if h=(1,3,3) then  $\Phi(\frac{3}{2})=x_3$ , but  $\Psi(x_3)=\frac{1}{3}$ . Attempts so far to define an inverse map that work for all h-functions and all shapes  $\mu$  have been unsuccessful.

However, when we fix the shape  $\mu = (n) = \square \cdots \square$  (equivalently, fix the nilpotent X to have exactly one Jordan block) and let the h-function vary, we get a very important family of varieties called the regular nilpotent Hessenberg varieties. In this setting the image of  $\Phi$  is indeed a meaningful set of monomials  $\mathcal{A}_h(\mu)$ . They coincide with a basis  $\mathcal{B}_h(\mu)$  of the polynomial quotient ring R/J (see Subsection 4.1) which we conjecture (with supporting data) is a presentation for the cohomology ring of the regular nilpotent Hessenberg varieties. Moreover we have a well-defined inverse map  $\Psi_h$  by constructing a different kind of tree in the spirit of our modified Garsia-Procesi tree. We call this an h-tableau-tree. In this section we will fill in the details of Figure 3.1.

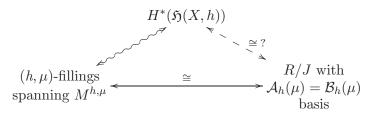


Figure 3.1: The regular nilpotent Hessenberg setting.

#### 3.1 Constructing an h-tableau-tree

Analogous to the Springer setting, we first build a tree we will call an h-tree whose leaves define a basis  $\mathcal{B}_h(\mu)$  for our quotient ring presentation R/J. Just as in the modified GP-tree, we will then take these leaves and build a prescription on how to construct the corresponding  $(h, \mu)$ -filling that maps to a particular basis element. The modified h-tree we build is called an h-tableau-tree. A construction very useful in this regular nilpotent setting is the concept of a  $\beta$ -tuple. This tuple has many rich connections to the Hessenberg functions, Dyck paths, Catalan numbers, and other combinatorial data. It will be explored more in upcoming work [8] and is lightly touched upon in Subsection 4.1. That subsection includes material primarily outside the scope of this paper. However since  $\beta$ -tuples are necessary in this section, we state its definition below.

**Definition 3.1.1** ( $\beta$ -tuple). Let h be the Hessenberg function  $(h_1, h_2, \ldots, h_n)$  where  $(1, 2, \ldots, n) \leq h \leq (n, n, \ldots, n)$  so that  $i \leq h_i \leq n$  for each i. The  $\beta$ -tuple corresponding to the h-function is  $\beta = (\beta_n, \beta_{n-1}, \ldots, \beta_1)$  where  $\beta_i = i - \#\{h_k | h_k < i\}$ .

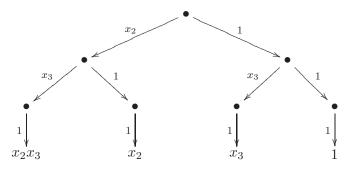
**Definition 3.1.2** (h-tree). Given  $\mu = (n)$  and a fixed Hessenberg function h, an h-tree has n+1 levels labeled from the top Level 1 to the bottom Level n+1. We start with one vertex at Level 1. For  $i \in \{2, \ldots, n\}$ , we go down from Level i-1 to Level i by letting each vertex at Level i-1 branch down to  $\beta_i$  distinct vertices at Level i injectively (i.e., no two Level i-1 vertices branch to the same Level i vertex). Below each vertex at Level i-1, label the  $\beta_i$  edges going down from this vertex with the labels  $\{x_i^{\beta_i-1}, x_i^{\beta_i-2}, \ldots, x_i^2, x_i, 1\}$  going left to right. Let each vertex at Level n branch down to a unique vertex at Level n+1. Label this connecting edge with the number 1. Replace the vertex at Level n+1 with the product of the edge labels connecting the top Level 1 vertex with this vertex.

Remark 3.1.3. The number of vertices at the bottom Level n+1 equals  $\prod_{i=1}^{n} \beta_i$ .

**Definition 3.1.4** (The set  $\mathcal{B}_h(\mu)$  of monomials). The collection of  $\prod_{i=1}^n \beta_i$  vertex labels at Level n+1 of the h-tree is a set of monomials called  $\mathcal{B}_h(\mu)$ .

Remark 3.1.5 (Monomial basis  $\mathcal{B}_h(\mu)$  for the quotient R/J).  $\mathcal{B}_h(\mu)$  is a basis of R/J where J is the ideal defined in Subsection 4.1. This ideal J in some sense generalizes [8] the Tanisaki ideal from the Springer setting.

**Example 3.1.6.** Let h = (2,3,3). Since  $\beta = (2,2,1)$ , we have the following tree.



Before we give the precise construction of the h-tableau-tree, we define a barless tableau and give a lemma that instructs us how to fill this object to construct a tableau.

**Definition 3.1.7** (Barless tableau). Fix n. A barless tableau is a diagram filled with some subset of  $\{1, \ldots, n\}$  without any bars until the  $n^{th}$  number is placed.

To build an  $(h, \mu)$ -filling out of a barless tableau, we flexibly insert numbers one at a time keeping in mind the order of the numbers but not their exact entries in the final tableau until the last filling is placed. We place the values  $1, \ldots, n$  in increasing order into the barless tableau satisfying an h-permissibility condition (see Subsection 1.3 for the permissible fillings). Suppose we have placed the numbers  $1, \ldots, i-1$ . We say the i-1 fillings are in h-permissible positions if each horizontal adjacency adheres to the rule: k is immediately left of j if and only if  $k \leq h(j)$ . The lemma below allows us to predict how many h-permissible positions are available for the placement of the next value, i.

**Lemma 3.1.8.** If  $h = (h_1, ..., h_n)$  and a barless tableau has fillings 1, 2, ..., i-1, then the number of possible h-permissible positions in which to place i into this tableau is exactly  $\beta_i$ .

Proof. Let  $h = (h_1, \ldots, h_n)$  be a Hessenberg function and  $\beta = (\beta_n, \beta_{n-1}, \ldots, \beta_1)$  be its corresponding  $\beta$ -tuple. Suppose a barless tableau has fillings  $1, 2, \ldots, i-1$ . Consider  $\beta_i$ . By definition  $\beta_i = i - \#\{h_k < i\}$  and so  $\#\{h_k < i\} = i - \beta_i$ . Since each  $h_k$  is at least k, only the values  $h_1, \ldots, h_{i-1}$  can possibly lie in the set  $\{h_k < i\}$ . The remaining  $(i-1) - (i-\beta_i) = \beta_i - 1$  of them satisfy  $i \le h_k$  which is the h-permissibility condition for a descent such as  $i \mid k$ . This accounts for  $\beta_i - 1$  h-permissible positions so far. Lastly, i can be placed to the right of the far-right entry, too, since i is larger than any number  $1, \ldots, i-1$  already in the barless tableau. This yields a total of  $(\beta_i - 1) + 1 = \beta_i$  possible h-permissible positions.

**Definition 3.1.9** (h-tableau-tree). Let  $h = (h_1, \ldots, h_n)$  be a Hessenberg function and  $\beta = (\beta_n, \beta_{n-1}, \ldots, 1)$  be its corresponding  $\beta$ -tuple. The h-tableau-tree is a tree with n+1 levels with the following construction. The number of edges and the edge labels will be exactly as they were in the h-tree, however the vertices will now be barless tableaux. The top is Level 1 and has a single barless tableau with the entry 1. At Level i, it has barless tableau(x) with entries  $1, \ldots, i$  in each one. We travel down from each Level i-1 barless tableau to the  $\beta_i$  different Level i barless tableaux by the following algorithm:

• A diagram at Level i-1 is a barless tableau with the entries  $1, \ldots, i-1$ . Place a bullet at each of the h-permissible positions. Lemma 3.1.8 asserts there will be exactly  $\beta_i$  bullet positions going left to right. There is a one-to-one correspondence between these bullets and the  $\beta_i$  edges going left to right. To get down to a diagram at Level i means replace the bullet corresponding to the traversed edge with the number i and erase all other bullets.

When we reach Level n, each barless tableau will contain the numbers  $1, \ldots, n$ . We may now place the bars into this tableau yielding a filling of  $\mu$ . Lastly, travel down from Level n down to Level n+1.

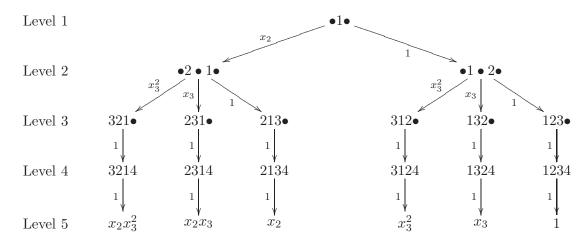


Figure 3.2: The h-tableau-tree for h = (3, 3, 3, 4).

In Figure 3.2, we give an example of an h-tableau-tree when h = (3, 3, 3, 4). The corresponding  $\beta$ -tuple is  $\beta = (1, 3, 2, 1)$ . For ease of viewing, we omit the barless tableaux' rectangular boundaries and just give the fillings. Compare this with Example 4.3.1.

Observe that the six Level 4 tableaux are  $(h, \mu)$ -fillings. There are only six possible  $(h, \mu)$ -fillings for this particular h-function and hence these are all the  $(h, \mu)$ -fillings. Further, each one maps to the Level 5 monomial in  $\mathcal{B}_h(\mu)$  below it under  $\Phi$ . We conclude the set of monomials  $\mathcal{A}_{(3,3,3,4)}(\mu)$  coincides with the R/J monomial basis  $\mathcal{B}_{(3,3,3,4)}(\mu)$  for this regular nilpotent shape  $\mu = (n)$ . We generalize these points in the next subsection where we exhibit the inverse map to  $\Phi$  in this regular nilpotent setting.

# 3.2 The inverse map $\Psi_h$ from monomials in $\mathcal{B}_h(\mu)$ to $(h, \mu)$ -fillings

Recall the function  $\Phi$  from  $(h,\mu)$ -fillings to the set  $\mathcal{A}_h(\mu)$  of monomials is given by the map

$$T \longmapsto \prod_{\substack{(i,j) \in \mathrm{DP}_j^T \\ 2 < j < n}} x_j.$$

Recall in the Springer setting that we first constructed the inverse map  $\Psi$  from  $\mathcal{A}(\mu)$  to  $(h, \mu)$ fillings, then proved  $\mathcal{A}(\mu) = \mathcal{B}(\mu)$ . In this regular nilpotent Hessenberg setting we will prove that  $\Phi$  is again a graded vector space isomorphism by first constructing an inverse map  $\Psi_h$  from  $\mathcal{B}_h(\mu)$ 

and then verifying  $\mathcal{A}_h(\mu) = \mathcal{B}_h(\mu)$ . In this new setting this plan of attack makes more sense since we know more about the structure of  $\mathcal{B}_h(\mu)$  (see Theorem 4.1.2), whereas in the Springer setting the basis  $\mathcal{B}(\mu)$  was given via a recursion formula [5, Equation 1.2]. As the concluding remarks after the Figure 3.2 example disclosed, we will show the following:

- 1. The Level n fillings in the h-tableau-tree are distinct  $(h, \mu)$ -fillings.
- 2. The number of  $(h, \mu)$ -fillings equals the number of leaves.
- 3. The Level n fillings are all possible  $(h, \mu)$ -fillings.
- 4.  $\Phi$  maps each of these fillings to the monomial  $\mathbf{x}^{\alpha} \in \mathcal{B}_h(\mu)$  below it at Level n+1.
- 5.  $\mathcal{A}_h(\mu) = \mathcal{B}_h(\mu)$ .

**Theorem 3.2.1.** The Level n fillings of an h-tableau-tree for  $h = (h_1, \ldots, h_n)$  are distinct  $(h, \mu)$ -fillings.

*Proof.* When going down from Level i-1 down to i, the value i is placed immediately to the left of a number  $k \in \{1, \ldots, i-1\}$  only if  $i \leq h(k)$ . That is, all fillings in the tree are h-permissible and hence the Level n fillings are  $(h, \mu)$ -fillings. Branching rules ensure all are distinct.

The next proof relies on two combinatorial facts about two numbers in question, namely the cardinalities of both the set of possible  $(h, \mu)$ -fillings and the set of leaves of an h-tableau-tree.

- Work of Sommers and Tymoczko [10] implies that the number of  $(h, \mu)$ -fillings of a one-row diagram of shape (n) equals  $\prod_{i=1}^{n} \nu_i$  where  $\nu_i = h_i i + 1$ . Let A be the multiset  $A := \{\nu_i\}_{i=1}^n$ .
- Remark 3.1.3 shows that the number of leaves of an h-tree (and consequently of an h-tableautree) is  $\prod_{i=1}^{n} \beta_i$  where  $\beta_i = i \#\{h_k < i\}$ . Let B be the multiset  $B := \{\beta_i\}_{i=1}^n$ .

The sets A and B are multisets. In these types of sets order is ignored, but multiplicity matters. For example  $\{1, 2, 3\} = \{2, 1, 3\}$  but  $\{1, 1, 2\} \neq \{1, 2\}$ .

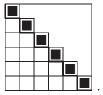
**Theorem 3.2.2.** The number of  $(h, \mu)$ -fillings equals the number of leaves in the h-tableau-tree.

*Proof.* It suffices to show the multisets A and B are equal. Represent a Hessenberg function  $h = (h_1, \ldots, h_n)$  pictorially by an n-by-n grid of boxes where we shade the top  $h_i$  boxes of column i. Our constraints on h force:

- (i)  $i \leq h_i \implies \text{All shaded columns touch the diagonal.}$
- (ii)  $h_i \leq h_{i+1} \implies$  Every box to the right of any shaded box is also shaded.

Remove the strictly upper triangular subdiagram from this h-shading. We call this an h-diagram (see Example 3.2.3 below). We may view the elements of A as a vector difference  $(\nu_i)_{i=1}^n = (h_1, \ldots, h_n) - (0, 1, \ldots, n-1)$ . So  $\nu_i$  equals the number of shaded boxes on or below the diagonal in column i. Regarding set B, observe that  $\#\{h_k < i\}$  equals the number of empty boxes in row i - these are the  $h_k$  that never touch row i. So  $\beta_i$  is the number of shaded boxes on or left of the diagonal in row i. Thus it suffices to show each column length  $\nu_i$  corresponds to exactly one row length  $\beta_i$ . We induct on the Hessenberg function.

**Base Case:** h = (1, 2, ..., n). This gives the following h-diagram:



Each shaded box contributes to both an  $\nu_i$  and a  $\beta_i$  of length 1. Clearly  $A = B = \{1, 1, ..., 1\}$ . **Induction Hypothesis:** Assume for some fixed Hessenberg function  $h = (h_1, ..., h_n)$  that A = B. Add a shaded box to its h-diagram in a position  $(i_0, j_0)$  so that the new Hessenberg function  $\tilde{h} = (h_1, ..., i_0, h_{j_0+1}, ..., h_n)$  does not violate the condition  $i_0 \leq h_{j_0+1}$ .

Claim: Any such available  $(i_0, j_0)$ -position is the vertex of an equal-armed L-shape. Thus

- (i)  $\nu_{j_0} = \beta_{i_0}$  necessarily in the original h-diagram,
- (ii)  $\nu_{j_0}$  and  $\beta_{i_0}$  both increase by 1 in the new  $\tilde{h}$ -diagram,
- (iii) no other  $\nu_i$  or  $\beta_j$  in the original h-diagram will change in the  $\tilde{h}$ -diagram,


and the theorem is proven. This step is clarified in Example 3.2.3.

Every box above  $(i_0, j_0)$  must be shaded up to the shaded diagonal box  $(j_0, j_0)$ . Call this length  $\tilde{\nu}$ . And since  $\tilde{h}$  is a Hessenberg function, every box to the right of  $(i_0, j_0)$  is shaded up to the shaded diagonal box  $(i_0, i_0)$ . Call this length  $\tilde{\beta}$ . Clearly  $\tilde{\nu} = \nu_{j_0} + 1 = (h_{j_0} - j_0 + 1) + 1 = h_{j_0} - j_0 + 2$ . The value  $\tilde{\beta}$  is just the number of boxes in row  $i_0$  from the position  $(i_0, j_0)$  to the diagonal  $(i_0, i_0)$  which we count as  $i_0 - j_0 + 1$ . Observe

$$i_0 = h_{j_0} + 1 \implies h_{j_0} + 2 = i_0 + 1$$
  
 $\implies h_{j_0} - j_0 + 2 = i_0 - j_0 + 1$   
 $\implies \tilde{\nu} = \tilde{\beta},$ 

and our claim holds. This completes the induction step, and we conclude that the multisets A and B are equal.

**Example 3.2.3** (Clarifying example for the induction step above). Let h = (3, 3, 4, 4, 5, 6). Then we have the following h-diagram:



In the following example,  $A = \{3, 2, 2, 1, 1, 1\}$  and  $B = \{1, 2, 3, 2, 1, 1\}$  reading the column lengths and row lengths respectively. To show the induction step in the proof above, notice there exists only three legal places to add a box: the positions (4, 2), (5, 4), or (6, 5). Adding a (4, 2)-box changes  $\nu_2$  from 2 to 3 and changes  $\beta_4$  from 2 to 3 also. More importantly, adding this specific box did not affect any other  $\nu_i$  or  $\beta_j$  values in A or B respectively.

Corollary 3.2.4. The Level n fillings are all possible  $(h, \mu)$ -fillings

*Proof.* Level n fillings are distinct  $(h, \mu)$ -fillings by Theorem 3.2.1. The claim follows immediately from the previous theorem.

Before we prove our main theorem on the inverse map  $\Psi_h$ , we need a lemma similar to Lemma 2.2.7 from the Springer setting.

**Lemma 3.2.5.** Fix n and let h be an arbitrary Hessenberg function. Let  $\mathbf{x}^{\alpha} \in \mathcal{B}_h(\mu)$ . Then  $\mathbf{x}^{\alpha}$  is of the form  $x_2^{\alpha_2} \cdots x_n^{\alpha_n}$ . Consider the h-tableau-tree. In any Level i-1 barless tableau in this tree, there will be at least  $\alpha_i + 1$  bullet positions available.

Proof. Let  $\mathbf{x}^{\alpha} \in \mathcal{B}_h(\mu)$ . By Theorem 4.1.2,  $\mathbf{x}^{\alpha}$  is of the form  $x_1^{\alpha_1} x_2^{\alpha_2} \cdots x_n^{\alpha_n}$  where each  $\alpha_i$  satisfies  $0 \leq \alpha_i \leq \beta_i - 1$  where  $\beta_i$  is defined as in Definition 3.1.1. Since  $\beta_1 = 1$  by definition, we have  $\alpha_1 = 0$  for all h. Therefore the  $x_1$ -variable never appears in  $\mathbf{x}^{\alpha}$ . Lemma 3.1.8 ensures that a Level i barless tableau will have  $\beta_i$  bullets. Thus the  $(\alpha_i + 1)^{th}$  bullet will always exist.

**Theorem 3.2.6** (A map from  $\mathcal{B}_h(\mu)$  to  $(h, \mu)$ -fillings). Given  $h = (h_1, \dots, h_n)$  and  $\mu$ , there exists a well-defined dimension-preserving map  $\Psi_h$  from the monomials  $\mathcal{B}_h(\mu)$  to the set of  $(h, \mu)$ -fillings. That is, degree r monomials in  $\mathcal{B}_h(\mu)$  map to r-dimensional  $(h, \mu)$ -fillings. Moreover,  $\mathcal{B}_h(\mu) \xrightarrow{\Psi_h} (h, \mu)$ -fillings  $\xrightarrow{\Phi} \mathcal{B}_h(\mu)$  is the identity.

Proof. Let  $\mathbf{x}^{\alpha} \in \mathcal{B}_h(\mu)$ . Suppose the degree of  $\mathbf{x}^{\alpha}$  is r. Our goal is to construct a map  $\Psi_h : \mathcal{B}_h(\mu) \to (h, \mu)$ -fillings such that  $\Psi_h(\mathbf{x}^{\alpha})$  is an r-dimensional  $(h, \mu)$ -filling and  $\Phi \circ \Psi_h(\mathbf{x}^{\alpha}) = \mathbf{x}^{\alpha}$ . Consider the  $(h, \mu)$ -filling T sitting at Level n directly above  $\mathbf{x}^{\alpha}$ . We claim T is our desired image of  $\mathbf{x}^{\alpha}$  under  $\Psi_h$ .

Lemma 3.2.5 ensures  $\mathbf{x}^{\alpha}$  is of the form  $x_2^{\alpha_2} \cdots x_n^{\alpha_n}$  and furthermore  $\alpha_2 + \alpha_3 + \cdots + \alpha_n = r$  since  $\mathbf{x}^{\alpha}$  has degree r. It suffices to show that the cardinality of  $\mathrm{DP}_i^T$  equals  $\alpha_i$  for each  $i \in \{2, \ldots, n\}$ . The actual path on the h-tableau-tree from Level 1 down to  $\mathbf{x}^{\alpha}$  at Level n+1 ensures the latter. Fix a  $k \in \{2, \ldots, n\}$ . Travel down this unique path from the Level k-1 to the Level k barless tableau. By construction to get to Level k, the number k is placed in the  $(\alpha_k + 1)^{th}$  bullet (which exists by Lemma 3.2.5) from the right in the Level k-1 barless tableau with fillings 1 through k-1 in it already. This Level k-1 barless tableau is of the following form:

$$\cdots \bullet B_{\alpha_k} \bullet \cdots \bullet B_2 \bullet B_1 \bullet$$

where each block  $B_i$  a string of numbers. The numbers  $1, \ldots, k-1$  are injectively distributed amongst all  $B_i$ . We claim there exists exactly one  $b_i$  in each  $B_i$ -block to the right of the placement of k at Level k-1 such that  $(b_i, k) \in \mathrm{DP}_k^T$ . Thus if we place k in the  $(\alpha_k + 1)^{th}$  bullet from the right, then  $\mathrm{DP}_k^T = \alpha_k$  and we are done.

Since all fillings in an h-tableau-tree are h-permissible, each block  $B_i$  is an ordered string of  $\gamma_i$  numbers  $b_{i,1}b_{i,2}\cdots b_{i,\gamma_i}$  in  $\{1,\ldots,k-1\}$  such that  $b_{i,r} \leq h(b_{i,r+1})$  for each  $r < \gamma_i$ . We claim k will be in dimension pair with only the far-right entry  $b_{i,\gamma_i}$  of each block  $B_i$  to its right. Recall to be a dimension pair  $(b,k) \in \mathrm{DP}_k^T$  in the one-row case, we must have

- (i) b is to the right of k and k > b holds, and
- (ii) if there exists a j immediately right of b, then  $k \leq h(j)$  holds also.

Since k is larger than every entry in the Level k-1 barless tableau, it is of course larger than every entry to its right. So we need not worry about (i). If there exists no j to the right of  $b_{i,\gamma_i}$ , then (ii) holds vacuously. If some j is eventually placed immediately right of  $b_{i,\gamma_i}$  then of course  $j \geq k+1$  thus  $k < k+1 \leq h(j)$  and (ii) holds. Lastly, if no j is placed and there exists a block

 $B_{i-1}$  immediately right of  $B_i$  in the final tableau T, then the element  $b_{i-1,1}$  is immediately right of  $b_{i,\gamma_i}$ . But clearly  $k \leq h(b_{i-1,1})$  since in the Level k-1 tableau there was a bullet placed left of the block  $B_{i-1}$ . Thus in every case, (ii) holds and we are done.

# 3.3 $\mathcal{A}_h(\mu)$ coincides with the basis of monomials $\mathcal{B}_h(\mu)$ for R/J

**Corollary 3.3.1.** For a given h, the set of monomials  $A_h(\mu)$  and  $B_h(\mu)$  are equal.

*Proof.* The Level n fillings are  $(h, \mu)$ -fillings by Theorem 3.2.1. In fact they are all the possible  $(h, \mu)$ -fillings by Corollary 3.2.4. Since the image of all  $(h, \mu)$ -fillings under  $\Phi$  is  $\mathcal{A}_h(\mu)$ , we have  $\mathcal{A}_h(\mu) = \mathcal{B}_h(\mu)$ .

Corollary 3.3.2.  $A_h(\mu)$  and  $M^{h,\mu}$  are isomorphic as graded vector spaces.

*Proof.* By Theorem 3.2.6,  $\Phi \circ \Psi_h$  is the identity on  $\mathcal{B}_h(\mu)$ . Since  $\mathcal{A}_h(\mu) = \mathcal{B}_h(\mu)$  and the number of paths in the h-tableau-tree is exactly  $\prod_{i=1}^n \beta_i = |M^{h,\mu}|$ , the cardinality of  $\mathcal{A}_h(\mu)$  equals the cardinality of the generating set of tabloids in  $M^{h,\mu}$ . Thus  $\mathcal{A}(\mu)$  and  $M^{h,\mu}$  are isomorphic as graded vector spaces.

**Example 3.3.3.** Let h = (2, 4, 4, 5, 5) which has corresponding  $\beta = (2, 3, 2, 2, 1)$ . The  $\beta$ -tuple tells us that the monomial  $x_2x_4^2x_5$  lies in  $\mathcal{B}_h(\mu)$ . Without drawing the whole filled tableau tree, we can construct the unique path that gives the corresponding  $(h, \mu)$ -filling. Omitting the barless tableau frames, we get

$$\bullet 1 \bullet \xrightarrow{x_2^1} \bullet 21 \bullet \xrightarrow{x_3^0} \bullet 21 \bullet 3 \bullet \xrightarrow{x_4^2} \bullet 4213 \bullet \xrightarrow{x_5^1} 54213.$$

Thus  $x_2x_4^2x_5 \mapsto T$  where T is the  $(h, \mu)$ -filling  $5 \mid 4 \mid 2 \mid 1 \mid 3$ . Conversely to recover the corresponding monomial from this filling T, we calculate the dimension-pairs. We write all pairs (ik) where k is left of i and i < k, including the pairs that get cancelled due to not satisfying the dimension pair condition: if some j is immediately right of i, then  $k \leq h(j)$ . We get the following:

$$(12) \in \mathrm{DP}_2^T, \quad (14), (24), (34) \in \mathrm{DP}_4^T, \quad \text{and} \ \ (15), (25), (35), (45) \in \mathrm{DP}_5^T \ .$$

Thus  $\Phi$  takes the filling T to the monomial  $x_2x_4^2x_5$  as desired.

Observe if we had a higher h-function (say h = (2,3,5,5,5)), then this same filling T = 5 4 2 1 3 would still be a legal h-filling, but now the dimension pair  $(15) \in DP_5^T$  will not be cancelled since  $5 \le h(3)$ . Thus  $\Phi: T \mapsto x_2 x_4^2 x_5^2$ . Conversely the inverse map will now take the new  $\beta$ -tuple into account and from this different monomial we will get the same T as we had gotten before. The only thing that changes is the extra bullet before the last arrow giving

•1• 
$$\xrightarrow{x_2^1}$$
 •21•  $\xrightarrow{x_3^0}$  •21 • 3•  $\xrightarrow{x_4^2}$  •421 • 3•  $\xrightarrow{x_5^2}$  54213.

Thus our algorithm is clearly h-dependent.

# 4 Future work, Tantalizing evidence, and Questions

We briefly describe the construction of the quotient ring R/J where  $R := \mathbb{Z}[x_1, \dots, x_n]$  and J is a combinatorially-described monomial ideal. We have evidence leading us to believe this is indeed a presentation for the cohomology ring  $H^*(\mathfrak{H}(X,h))$  of all regular nilpotent Hessenberg varieties.

The strengths of this presentation are in its ease of construction and the manner in which it reveals the integral cohomology of these special varieties. In forthcoming work [8] we will explore the rich development of the ideal J.

# 4.1 Constructing the ideal J and ring R/J

**Definition 4.1.1** (Modified complete symmetric functions). Let  $S \subseteq \{x_1, \ldots, x_n\}$ . We define  $\tilde{e}_r(S)$  to be the complete symmetric function of degree r in the variables S. For example  $\tilde{e}_2(x_3, x_4) = x_3^2 + x_3x_4 + x_4^2$ .

Let h be a Hessenberg function in our given range, and let  $\beta = (\beta_n, \beta_{n-1}, \dots, \beta_1)$  be its corresponding  $\beta$ -tuple (recall Definition 3.1.1). In [8], we define the ideal J as follows:

$$J := \langle \tilde{e}_{\beta_n}(x_n), \tilde{e}_{\beta_{n-1}}(x_{n-1}, x_n), \dots, \tilde{e}_{\beta_1}(x_1, \dots, x_n) \rangle.$$

**Theorem 4.1.2** (A Basis for R/J). Let J be our constructed ideal for a certain Hessenberg function h. Then we claim that R/J has basis  $\{x_1^{\alpha_1}x_2^{\alpha_2}\cdots x_n^{\alpha_n} \mid 0 \leq \alpha_i \leq \beta_i - 1, i = 1, \ldots, n\}$ .

### 4.2 A Conjecture and Peterson variety evidence

Conjecture 4.2.1. Fix  $\mu = (n)$  and let h be arbitrary. The quotient R/J is a presentation for the cohomology ring of a regular nilpotent Hessenberg variety. Moreover, this gives the cohomology with integer coefficients for the regular nilpotent Hessenberg variety  $\mathfrak{H}(X,h)$ .

The family of regular nilpotent Hessenberg varieties contains a small subclass of varieties called Peterson varieties. These are the  $\mathfrak{H}(X,h)$  for which X is a regular nilpotent operator and the Hessenberg function is defined as h(i) = i + 1 for i < n and h(n) = n. Harada and Tymoczko [6] recently gave the first general computation of this cohomology ring in terms of generators and relations. Their presentation is given via a Monk-type formula. Although computable, the presentation is computationally heavy. Computer software such as Macaulay 2 is needed to produce nice small examples and exhibit a basis (via Gröbner basis reduction). For small n examples, we explored the relationship between their presentation and mine. Thus far, the two are isomorphic as rings. Besides its ease of computation, a further advantage of my conjectural presentation is that it generalizes to all regular nilpotent Hessenberg varieties.

### 4.3 An elaborative example

**Example 4.3.1.** Let h = (3,3,3,4) be our Hessenberg function. We calculate  $\beta$  to be the tuple (1,3,2,1), yielding the ideal J  $\langle \tilde{e}_1(x_4), \tilde{e}_3(x_3,x_4), \tilde{e}_2(x_2,x_3,x_4), \tilde{e}_1(x_1,x_2,x_3,x_4) \rangle$ . More formally, we write

$$J = \begin{pmatrix} x_4, \\ x_3^3 + x_3^2 x_4 + x_3 x_4^2 + x_4^3, \\ x_2^2 + x_2 x_3 + x_2 x_4 + x_3^2 + x_3 x_4 + x_4^2, \\ x_1 + x_2 + x_3 + x_4 \end{pmatrix}.$$

The leading term ideal is  $\langle LT(J)\rangle = \langle x_4, x_3^3, x_2^2, x_1\rangle$  since the generators of J form a Gröbner basis. Thus the quotient R/J has basis

$$\left\{ x_1^{\alpha_1} x_2^{\alpha_2} x_3^{\alpha_3} x_4^{\alpha_4} \middle| \begin{array}{c} \alpha_1 = 0, & \alpha_2 = 0, 1 \\ \alpha_3 = 0, 1, 2, & \alpha_4 = 0 \end{array} \right\}.$$

So our basis  $\mathcal{B}_h(\mu)$  is  $\{1, x_2, x_3, x_2x_3, x_3^2, x_2x_3^2\}$  which agrees with Level 5 of the h-tableau-tree of Figure 3.2 as expected. It has the predicted size  $\prod_{i=1}^4 \beta_i = 1 \cdot 2 \cdot 3 \cdot 1 = 6$ . And similarly we should have exactly six possible  $(h, \mu)$ -fillings. These are given by the rule: a horizontal adjacency  $\boxed{k \mid j}$  is allowed only if  $k \leq h(j)$ . Thus descents of the form  $\boxed{3 \mid 2}$ ,  $\boxed{3 \mid 1}$ , and  $\boxed{2 \mid 1}$  are allowed. Notice the rule allows all adjacent ascents. Below we give these fillings, their corresponding dimension pairs, and their corresponding monomials given by the function  $\Phi$  on each filling.

1 2 3 4	2 1 3 4	1 3 2 4	2 3 1 4	3 1 2 4	3 2 1 4
<b>\$</b>	<b>\$</b>	<b>\$</b>	<b>\( \)</b>	<b>\$</b>	<b>\( \)</b>
no pairs	(12)	(23)	(12), (13)	(13), (23)	(12), (13), (23)
<b>\$</b>	<b>\$</b>	<b>‡</b>	<b>‡</b>	<b>\$</b>	<b>\$</b>
1	$x_2$	$x_3$	$x_2x_3$	$x_{3}^{2}$	$x_2x_3^2$

To our delight, we get the same monomials from the  $(h, \mu)$ -fillings as the basis of R/J.

#### 4.4 An open question

• [Question] We have an inverse map  $\Psi$  if we fix h = (1, 2, ..., n) and let  $\mu$  vary. We have an inverse map  $\Psi_h$  if we fix  $\mu = (n)$  and let h vary. Can we construct an inverse map  $\Psi_{h,\mu}$  which incorporates both the h-function and the shape  $\mu$ ?

### References

- [1] R. Biagioli, S. Faridi, and M. Rosas, *The Defining ideals of conjugacy classes of nilpotent matrices and a conjecture by Weyman*, International Mathematics Research Notices (2008).
- [2] C. De Concini and C. Procesi, Symmetric functions, conjugacy classes, and the flag variety, Invent. Math. **64** (1981), 203-230.
- [3] F. De Mari, C. Procesi, and M. A. Shayman, *Hessenberg varieties*, Trans. Amer. Math. Soc. **332** (1992), 529-534.
- [4] W. Fulton, *Young Tableaux*, vol. 35, London Math. Soc. Student Texts, Cambridge Univ. Press, Cambridge (1997).
- [5] A. Garsia and C. Procesi, On certain graded  $S_n$ -modules and the q-Kostka polynomials, Adv. Math. **94** (1992), 82-138.
- [6] M. Harada and J. Tymoczko, A positive Monk formula in the S<sup>1</sup>-equivariant cohomology of Type A Peterson varieties, arXiv:0908.3517v1 [math.AG].
- [7] B. Kostant, Lie group representations on polynomial rings, Amer. J. Math. 85 (1963), 327-404.
- [8] A. Mbirika, A Tanisaki ideal generalization using ideals of partial symmetric functions, in progress.

- [9] T. Springer, A construction of representations of Weyl groups, Invent. Math. 44 (1978), 279-293.
- [10] E. Sommers and J. Tymoczko, *Exponents for B-stable ideals*, Trans. Amer. Math. Soc. **358** (2006), no.8, 3493-3509.
- [11] T. Tanisaki, Defining ideals of the closure of conjugacy classes and representations of the Weyl groups, Tôhoku Math. J. **34** (1982), 575-585.
- [12] J. Tymoczko, Linear conditions imposed on flag varieties, Amer. J. Math. 128 (2006), 1587-1604.