The Observational Implications of Loop Quantum Cosmology

Jakub Mielczarek*

Astronomical Observatory, Jagiellonian University, 30-244 Cracow, Orla 171, Poland

and Laboratoire de Physique Subatomique et de Cosmologie,

53, avenue des Martyrs, 38026 Grenoble cedex, France

In this paper we consider realistic model of inflation embedded in the framework of loop quantum cosmology. Phase of inflation is preceded here by the phase of a quantum bounce. We show how parameters of inflation depend on the initial conditions established in the contracting, pre-bounce phase. Our investigations indicate that phase of the bounce easily sets proper initial conditions for the inflation. Subsequently we study observational effects that might arise due to the quantum gravitational modifications. We perform preliminary observational constraints for the Barbero-Immirzi parameter γ , critical density ρ_c and parameter λ . In the next step we study effects on power spectrum of perturbations. We calculate spectrum of perturbations from the bounce and from the joined bounce+inflation phase. Based on these studies we indicate possible way to relate quantum cosmological models with the astronomical observations. Using the Sachs-Wolfe approximation we calculate spectrum of the super-horizontal CMB anisotropies. We show that quantum cosmological effects can, in the natural way, explain suppression of the low CMB multipoles. We show that fine-tuning is not required here and model is consistent with observations. We also analyse other possible probes of the quantum cosmologies and discuss perspectives of their implementation.

I. INTRODUCTION

A main obstacle in formulating quantum theory of gravitational interactions is the lack of any empirical clue. Here the problem is that quantum gravity effects are expected to be significant at the energies approaching 10^{19} GeV (the Planck scale). With the present generation of accelerators, energies up to 10^3 GeV can be reached what is sixteen orders of magnitude below the Planck scale. Therefore direct experimental investigation of quantum gravity effects becomes inaccessible. In other words it is like probing atomic structure with Earth size resolution devices. This suggest that alternative methods of investigation ought to be taken into account. One, perhaps most promising, possibility of escape from this impasse are *indirect methods*. In this paper we consider one particular type of indirect probing of quantum gravitational effects, which based on cosmological observations.

In order to perform any quantitative predictions, mathematical model of the given process has to be known. The process considered here is behaviour of the universe in the Planck Epoch. In this epoch, evolution of the universe is determined by the quantum gravitational effects. In our considerations this phase is described by loop quantum cosmology (LQC) [1]. LQC base on nonperturbative approach to quantise gravity called loop quantum gravity (LQG) [2]. Starting point in formulating both LQG and LQC is parametrisation of the phase space of the gravitational field by SU(2) connection and by its conjugated momenta. These canonical fields are so called Ashtekar variables ($A = A_a^i \tau_i dx^a, E = E_a^i \tau^i \partial_a$) which take value in $\mathfrak{su}(2)$ and $\mathfrak{su}(2)^*$ algebras respectively and fulfil the Poisson bracket

$$\{A_a^i(\mathbf{x}), E_j^b(\mathbf{y})\} = \gamma \kappa \delta_a^b \delta_j^i \delta^{(3)}(\mathbf{x} - \mathbf{y})$$
(1)

where $\kappa = 8\pi G$ and γ is Barbero-Immirzi parameter. Parameter γ is unknown constant of the theory. However, because γ is related with a black hole entropy, its value can be recovered from comparison with Hawking-Bekenstein formula $S_{BH} = \frac{k}{4l_{\rm Pl}^2}A$. In our considerations we use value $\gamma = \gamma_{\rm M} = 0.2375$ calculated by Meissner in Ref. [3].

Loop quantum cosmology can be considered on the two levels: the first is purely quantum approach and the second is semi-classical, effective framework. The first approach is more complete with respect to effective approach. However the semi-classical approach is more useful in relating quantum cosmological effects with classical physics. Moreover, main features of the complete approach are sufficiently well reproduced by the effective approach. Because our aim here is to relate effects of LQC with subsequent classical evolution, the semiclassical approach will be more adequate. Therefore in all the considerations performed in this paper we base on semi-classical LQC.

In the cosmological applications, canonical variables (A, E) can be split for the homogeneous and perturbation parts:

$$A_a^i = \bar{A}_a^i + \delta A_a^i \quad \text{and} \quad E_j^b = \bar{E}_j^b + \delta E_j^b. \tag{2}$$

In this paper, cosmological background is described by the flat FRW metric, then $\bar{A}_a^i = \bar{p}\delta_a^i$ and $\bar{E}_j^b = \gamma \bar{k}\delta_j^b$. Here \bar{k} and \bar{p} are new canonical variables which fulfil the Poisson bracket $\{\bar{k}, \bar{p}\} = \frac{\kappa}{3V_0}$. The parameter V_0 is the fiducial cell which regularise integration over the infinite spatial part. The \bar{p} variable can be expressed in terms of the scale factor, $\bar{p} = a^2$ and $\bar{k} = \bar{p}/2\bar{p}$. Having canonical variables one can introduce Hamiltonian. The Hamiltonian can be also decomposed for the homogeneous and

^{*}Electronic address: jakub.mielczarek@uj.edu.pl

the background parts, $H_{\rm G}^{\rm phen} = \bar{H}_{\rm G}^{\rm phen} + \delta H_{\rm G}^{\rm phen}$. Here the upper index symbolise that classical Hamiltonian contains additional phenomenological quantum correction. The lower index indicate that the gravitational part is considered. However in the realistic models, the matter Hamiltonian also contribute, then $H^{\rm phen} = H_{\rm G}^{\rm phen} + H_{\rm m}$. In the considered models there is no quantum corrections to the matter Hamiltonian, what is indicated by the lack of the upper index. The matter Hamiltonian can be also decomposed for the homogeneous and perturbations parts. We will analyse such a case in this paper.

In this paper we consider effective LQC with a scalar field. In particular we concentrate our attention on the model with a massive potential. In this case it will be possible to investigate realisation of the inflationary phase. In this approach, parameters of inflation are dependent on the previous quantum cosmological evolution. We will consider perturbations in the emerging bounce+inflation scenario. This will allow us to relate quantum cosmological effects with classical perturbations. This finally let us to study LQC modifications of the CMB anisotropy.

The organisation of the text is the following. In Sec. II we introduce concept of cosmic bounce in the framework of the effective LQC. Subsequently in Sec. III we construct a model of inflation in the applied framework. We set initial conditions in the contracting phase and study how parameters of inflation vary with them. We show that phase of bounce can easily set proper initial conditions for the subsequent phase of inflation. In the next step, in Sec. IV, we discuss perturbations in the considered model. We restrict ourselves to the fluctuations of the scalar field. We calculate spectrum of the perturbations from the bounce and from the joined bounce+inflation phase. These results can be applied in calculating spectrum of the CMB anisotropies. In Sec. V, based on Sachs-Wolfe approximation, we calculate spectrum of temperature anisotropies in CMB. We show that phase of bounce can lead to suppression of the low multipoles in the spectrum of CMB anisotropies. Subsequently, in Sec. VI, we discuss other kinds of the observational probes of LQC. Finally in Sec. VII we summarise our results.

II. BACKGROUND DYNAMICS

In our considerations, Hamiltonian of the gravitational homogeneous part is given by

$$\bar{H}_{G}^{\text{phen}} = -\frac{3V_0}{\kappa} \sqrt{\bar{p}} \left(\frac{\sin\bar{\mu}\gamma\bar{k}}{\bar{\mu}\gamma}\right)^2.$$
 (3)

The crucial element of this Hamiltonian is the factor $\bar{\mu}$. This parameter contains details of the quantum modifications and when $\bar{\mu} \to 0$, the classical limit is recovered. The main ambiguity in LQC comes from the choice of $\bar{\mu}$. The mostly used form of $\bar{\mu}$ is this given by $\bar{\mu} = \sqrt{\frac{\Delta}{\bar{p}}}$

where $\Delta = 2\sqrt{3}\pi\gamma l_{\rm Pl}^2$. In our investigations we use this particular expression for $\bar{\mu}$. The choice of Δ is motivated by the existence of the gap in the spectrum of area operator in LQG. However, Δ is the result of the kinematic sector of LQG and extrapolation of this result to LQC is an assumption. This issue is discussed in Ref. [4, 5]. The problem here is that the relation between LQC and LQG is not fully understood. In particular it should be possible to derive LOC directly from LOG and then problem of ambiguities in LQC should be overcame. Recently one promising step has been done towards to derive LQC from LQG. In their work, Rovelli and Vidotto show how LQC can be derived in the spin networks formalism. Another possibility is those presented in [4, 6] where $\bar{\mu} = \lambda / \sqrt{\bar{p}}$ and λ is some unknown constant unrelated with Δ . From this point of view λ is some phenomenological parameter which should be determined from the observations rather from the theory.

Taking Hamilton equation $\dot{\bar{p}} = \{\bar{p}, \bar{H}_m + \bar{H}_G^{\text{phen}}\}$ together with the scalar constraint $\bar{H}_m + \bar{H}_G^{\text{phen}} = 0$ one can derive modified Friedmann equation

$$H^{2} := \left(\frac{1}{2\bar{p}}\frac{d\bar{p}}{dt}\right)^{2} = \frac{\kappa}{3}\rho\left(1 - \frac{\rho}{\rho_{c}}\right) \tag{4}$$

where

$$\rho_c = \frac{\sqrt{3}}{16\pi^2 \gamma^3 l_{\rm Pl}^4} = 0.82 \ m_{\rm Pl}^4 \tag{5}$$

is critical energy density. As one can find from Eq. (4) the physical solutions are allowed only for $\rho \leq \rho_c$. The $\rho = \rho_c$ is a turning point, commonly called a bounce. Moreover, while $\rho \to 0$ the classical dynamics is recovered. One can also find that maximal value of the Hubble factor defined in Eq. (4) is reached for $\rho_{\text{max}} = \frac{\rho_c}{2}$. The maximal value of the Hubble factor is $H_{\text{max}}^2 = \frac{\kappa}{12}\rho_c$. In Fig. 1 we show typical symmetric bounce obtained for the model with a free scalar field.

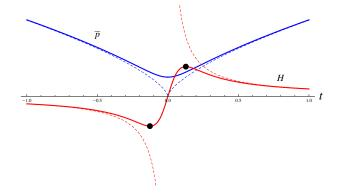


FIG. 1: Evolution of variable \bar{p} and Hubble factor H in the bouncing universe (thick lines) with a free scalar field. Dashed lines represents classical evolution. Dots represents the points $(t_{\pm}, \mp H_{\max}) = \left(\pm \frac{1}{\sqrt{3\kappa\rho_c}}, \mp \sqrt{\frac{\kappa}{12}\rho_c}\right).$

III. QUANTUM BOUNCE AND INFLATION

In this section we are going to construct realistic model of inflation embedded in the framework of effective loop quantum cosmology. Qualitative studies of inflation in LQC have been already performed in Ref. [7]. Issue of inflation in LQC has been raised also in Ref. [8, 9]. In our studies we model phase of inflation with the massive scalar field. Since we consider flat FRW model the equation for the homogeneous component of the field φ holds the classical form

$$\frac{d^2\bar{\varphi}}{dt^2} + 3H\frac{d\bar{\varphi}}{dt} + \frac{dV}{d\bar{\varphi}} = 0 \tag{6}$$

where massive potential is given by

$$V(\varphi) = \frac{m^2}{2}\varphi^2.$$
 (7)

Energy density of the considered homogeneous scalar field is

$$\rho = \frac{1}{2} \left(\frac{d\bar{\varphi}}{dt} \right)^2 + V(\bar{\varphi}). \tag{8}$$

Dynamics of the model is governed by the set of equations

$$\frac{dH}{dt} = \kappa \frac{P^2}{2} \left[\frac{2}{\rho_c} \left(\frac{P^2}{2} + V(\bar{\varphi}) \right) - 1 \right], \qquad (9)$$

$$\frac{d\bar{p}}{dt} = 2H\bar{p},\tag{10}$$

$$\frac{d\bar{\varphi}}{dt} = P, \tag{11}$$

$$\frac{dP}{dt} = -3HP - \frac{dV(\bar{\varphi})}{d\bar{\varphi}}.$$
(12)

Phase space of this system has been studied in Ref. [7]. Analogous dynamics for the closed FRW model has been studied recently in Ref. [10].

In our consideration we are going to restrict ourselves to the subset of initial conditions. We consider initial condition in the pre-bounce stage at the time t_0 . We make very general assumption that at this arbitrary time, field is placed in the bottom of the potential, therefore $\bar{\varphi}(t_0) = 0$. Since $\rho \leq \rho_c$ we obtain restriction for P at t_0 , namely $|P(t_0)| \leq \sqrt{2\rho_c}$. Taking particular value of $P(t_0)$ we can compute value of the Hubble factor

$$H(t_0) = -\sqrt{\frac{\kappa}{3} \frac{P^2(t_0)}{2} \left(1 - \frac{P^2(t_0)}{2\rho_c}\right)}.$$
 (13)

In the dynamical system defined by Eq. 9-12, one can distinguish subsystem $(H, \bar{\varphi}, P)$ whose evolution does not depend on \bar{p} . In this subsystem, initial conditions are specified by the value of $P(t_0)$, because $\bar{\varphi}(t_0) = 0$ and $H(t_0)$ is given by Eq. 13. Initial value of \bar{p} can be set arbitrary since only changes of \bar{p} have physical meaning.

In the subsequent part of this section we will show how parameters of inflation depend on the choice of $P(t_0)$ and m.

A. Analytical approximations

Dynamics of the considered model is nonlinear and cannot be traced analytically. However we can distinguish two regions where approximated analytical solutions can be found. The first is the phase of contraction and the second is the phase of slow-roll inflation. In this first phase, field oscillate in the bottom of the potential well. Therefore value of $\bar{\varphi} = 0$ is reached many times, what motivate our choice of the initial condition $\bar{\varphi}(t_0) = 0$. The oscillations are amplified when the moment of the bounce is approached. In this regime evolution of the field is approximated by

$$\bar{\varphi}(t) = C \frac{\cos[m(t-t_0)]}{\bar{p}^{3/4}}.$$
 (14)

In the subsequent phase of the slow-roll inflation, evolution of the scalar field is approximated by

$$\bar{\varphi}(t) = \bar{\varphi}_{\max} - \frac{m}{\sqrt{12\pi G}}t.$$
(15)

In Fig. 2 we show exemplary evolution of the scalar field for the considered model. We show also how approximated solutions fit to the solution obtained numerically. In the contracting phase, scalar field follows the approxi-

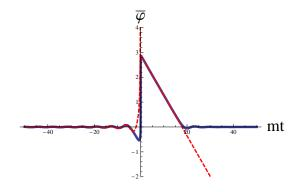


FIG. 2: Evolution of the field $\bar{\varphi}$. Dashed lines represents analytical approximations. Here $m = 10^{-4} m_{\text{Pl}}$ and $\bar{\varphi}_{\text{max}} = 2.9 m_{\text{Pl}}$.

mated solution given by Eq. 14. Therefore energy density behaves like $\rho \simeq \frac{C^2 m^2}{2\bar{p}^{3/2}}$. This is equivalent with the case of the universe filled by the dust matter. Corresponding evolution of the parameter \bar{p} is in this case given by

$$\bar{p}(t) = \left(-\frac{\sqrt{3\kappa}}{2}Cmt + \bar{p}_i^{3/4}\right)^{4/3}.$$
(16)

In the subsequent phase of the slow-roll inflation, the approximated solution is given by

$$\bar{p}(t) = \bar{p}_i \exp\left[\sqrt{\frac{16\pi G}{3}}m\left(\bar{\varphi}_{\max}t - \frac{m}{\sqrt{48\pi G}}t^2\right)\right].$$
 (17)

In Fig. 3 we show exemplary evolution of the canonical variable \bar{p} for the considered model. We show also how approximated solutions fit to the solution obtained numerically.

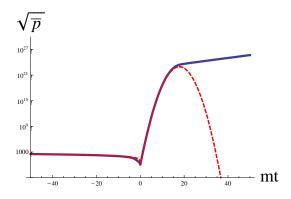


FIG. 3: Evolution of the variable \bar{p} . Dashed lines represents analytical approximations. Here $m = 10^{-4} m_{\rm Pl}$ and $\bar{\varphi}_{\rm max} = 2.9 m_{\rm Pl}$.

B. Conditions for inflation

When the field $\bar{\varphi}$ reaches a point of maximal displacement $\bar{\varphi}_{\text{max}}$ then turns back and consequently $P(\bar{\varphi}_{\text{max}}) = 0$. At this point energy of the field is given only by the potential part. Because the total energy density is restricted $\rho \leq \rho_c$, we obtain the following constraint

$$\left|\bar{\varphi}_{\max}\right| \le \frac{\sqrt{2\rho_c}}{m} = 1.3 \frac{m_{\rm Pl}^2}{m}.$$
 (18)

The parameter $\bar{\varphi}_{\text{max}}$ is important since gives good characterisation of the inflation. Moreover based on its value one can express e-folding number as follows

$$N \simeq 2\pi \frac{\bar{\varphi}_{\max}^2}{m_{\rm Pl}^2}.$$
 (19)

Based on this expression and Eq. 18 we obtain another bound

$$Nm^2 \le \frac{4\pi\rho_c}{m_{\rm Pl}^2} = 10.3 \ m_{\rm Pl}^2.$$
 (20)

In the bounds given by Eq. 18 and Eq. 20 we have assumed value of ρ_c given by Eq. 5. However these bounds can be seen also in the different way. Namely, having parameters of inflation one can restrict the value of ρ_c .

In the considered setup the value of $\bar{\varphi}_{\text{max}}$ depends only on $P(t_0)$ and m. It is worth to study how the value of $\bar{\varphi}_{\text{max}}$ is sensitive on them. The results of our investigation are shown in Tab. I.

In this table we collected values of $\bar{\varphi}_{max}$ obtained for the different values of initial parameters. The main conclusion coming from this data is that despite the substantial change of the parameters, the value of $\bar{\varphi}_{max}$ does not

$P(t_0) \neq m$	1	10^{-1}	10^{-2}	10^{-3}	10^{-4}	10^{-5}	10^{-6}
1	0.5	0.8	1.1	1.4	1.8	2.1	2.2
10^{-1}	0.9	1.1	1.5	1.8	2.2	2.4	2.7
10^{-2}	0.7	1.6	1.8	2.2	2.5	2.8	3.0
10^{-3}		1.3	2.2	2.5	2.9	3.2	3.4
10^{-4}			2.0	3.0	3.2	3.6	4.0
10^{-5}				2.7	3.7	3.9	4.2
10^{-6}					3.4	4.4	4.5
10^{-7}						4.1	5.0

TABLE I: Values of $\bar{\varphi}_{max}$ for the different $P(t_0)$ and m (all parameters in Planck units).

change considerably. Therefor no fine-tuning is required to obtain proper phase of inflation. Moreover it is worth to stress that phase of bounce indeed leads to the proper inflationary scenario. In the classical considerations the high value of $\bar{\varphi}_{max}$ has to be assumed, while in the LQC inspired model, this value can be obtained naturally.

C. Constraining $\rho_{\mathbf{c}}$, γ and λ

Now let us assume that parameters of inflation are given by $m = 10^{-6} m_{\rm Pl}$ and $\bar{\varphi}_{\rm max} = 3.4 m_{\rm Pl}$, what gives $N \simeq 73$. These values comes partially from the CMB observations and partially from the the requirement of solving the horizon problem. Based on these values and from Eq. 18 we obtain the following constraint

$$\rho_{\rm c} \ge 6 \cdot 10^{-12} m_{\rm Pl}^4. \tag{21}$$

This constraint is not very useful because is very week. However the point is just to show possibility of constraining and indicate the presently available cosmological bounds. Lets us also examine restriction of the Barbero-Immirzi parameter. Taking Eq. 5 together with the constraint Eq. 21 we obtain

$$\gamma \le 1222. \tag{22}$$

Now one can also constraint the value of parameter λ from the formulation presented in Ref. [6], where $\bar{\mu} = \lambda/\sqrt{\bar{p}}$. Here λ is phenomenological scale of the loop quantisation (polymerisation). Now $\rho_{\rm c} = \frac{3}{8\pi} \frac{m_{\rm Pl}^2}{\gamma^2 \lambda^2}$ and assuming $\gamma = \gamma_{\rm M} = 0.2375$ we obtain

$$\lambda \le 7 \cdot 10^4 l_{\rm Pl}.\tag{23}$$

IV. PERTURBATIONS

Cosmological perturbations are essential element in searching for the quantum gravitational signatures. It is because the super-horizontal modes of perturbations can carry information from the inflationary and even preinflationary epoch. Another important issue is that generation of perturbations can have quantum gravitational origin.

In LQC, as we already mentioned in Introduction, the perturbations are introduced according to Eq. 2. Perturbations ($\delta A, \delta E$) can be split for the:

• Scalar modes (coupled with a scalar field)

This type of perturbations with LQG corrections was studied in Ref. [11, 12, 13]. However until not only inverse volume corrections have been introduced systematically. Consistent introduction of the holonomy corrections to the scalar modes is still awaiting.

• Vector modes

This kind of perturbations are of the secondary importance in cosmology. It is because they are decaying modes and cannot affect the CMB substantially. Nevertheless this type of perturbations was studied in the context of LQC in Ref. [14].

• **Tensor modes** (gravitational waves)

Tensor modes in LQC were studied in numerous papers. In contrast to the other two types of perturbations, in this case also phenomenological implications were studied. The effect of inverse volume corrections were studied in Ref. [15, 16, 17] while effects of the holonomy corrections were investigated in Ref. [15, 18, 19, 20, 21]. In these papers, creation of gravitational waves was considered either during the phase of a bounce or during the phase of inflation. The next natural step here is to consider creation of the gravitational waves at the joined bounce+inflation phase considered in Sec. III.

I this section we will consider simplified model of perturbations. Namely we will consider perturbations of the matter field only. The gravitational field is set to be homogeneous. This is only idealisation, however many results from these studies can be extrapolated to the case of scalar and tensor perturbations.

A. Scalar field perturbations

Hamiltonian of the scalar field is given by

$$H_{\varphi} = \int_{V_0} d^3 \mathbf{x} \left(\frac{1}{2} \frac{\pi_{\varphi}^2}{\sqrt{|\det E|}} + \frac{1}{2} \frac{E_i^a E_b^b \partial_a \varphi \partial_b \varphi}{\sqrt{|\det E|}} + \sqrt{|\det E|} V(\varphi) \right). \quad (24)$$

Similarly like in the case of gravitational field, scalar field can be decomposed for homogeneous and perturbation parts

4

$$\varphi = \bar{\varphi} + \delta \varphi \quad \pi_{\varphi} = \bar{\pi}_{\varphi} + \delta \pi_{\varphi}. \tag{25}$$

Here homogeneous parts are defined as follows

$$\bar{\varphi}(t) = \frac{1}{V_0} \int_{V_0} d^3 \mathbf{x} \varphi(\mathbf{x}, t), \qquad (26)$$

$$\bar{\pi}_{\varphi}(t) = \frac{1}{V_0} \int_{V_0} d^3 \mathbf{x} \pi_{\varphi}(\mathbf{x}, t).$$
(27)

Equations of motion for the background and perturbation parts are given by

$$\dot{\bar{\varphi}} = \{\bar{\varphi}, H_{\varphi}\} = \bar{p}^{-3/2} \bar{\pi}_{\varphi}, \qquad (28)$$

$$\dot{\bar{\pi}}_{\varphi} = \{\bar{\pi}_{\varphi}, H_{\varphi}\} = -\bar{p}^{3/2} \frac{dV(\varphi)}{d\bar{\varphi}}, \qquad (29)$$

$$\delta \dot{\varphi} = \{ \delta \varphi, H_{\varphi} \} = \bar{p}^{-3/2} \delta \pi_{\varphi}, \qquad (30)$$
$$\delta \dot{\pi}_{\varphi} = \{ \delta \pi_{\varphi}, H_{\varphi} \} = \left(\sqrt{\bar{p}} \nabla^2 \delta \varphi \right)$$

$$- \bar{p}^{3/2} \frac{d^2 V(\bar{\varphi})}{d\bar{\varphi}^2} \delta\varphi \bigg).$$
 (31)

Combining equations (28) and (29) we obtain equation (6). Variable $\delta \varphi$ can be decomposed for the Fourier modes

$$\delta\varphi(\eta, \mathbf{x}) = \int \frac{d^3\mathbf{k}}{(2\pi)^3} \frac{u(\eta, \mathbf{k})}{\sqrt{p}} e^{i\mathbf{k}\cdot\mathbf{x}}.$$
 (32)

Based on this decomposition and on the equations (30) and (31) we obtain equation

$$\frac{d^2}{d\eta^2}u(\eta, \mathbf{k}) + [k^2 + m_{\text{eff}}^2]u(\eta, \mathbf{k}) = 0, \qquad (33)$$

where $k^2 = \mathbf{k} \cdot \mathbf{k}$ and

$$m_{\text{eff}}^2 = \bar{p} \frac{d^2 V(\bar{\varphi})}{d\bar{\varphi}^2} - \frac{1}{\sqrt{\bar{p}}} \frac{d^2 \sqrt{\bar{p}}}{d\eta^2}.$$
 (34)

In order to describe properties of the perturbations it is useful to introduce quantity called power spectrum which is defined as follows

$$\mathcal{P}_u = \frac{k^3}{2\pi^2} |u|^2. \tag{35}$$

In the following two subsections we compute this quantity for two quantum cosmological models. The first will be the model of the symmetric bounce with the free scalar field. The second will be the model with the joined bounce+inflation phase.

B. Symmetric bounce

As the first case we consider scalar field perturbations at the symmetric bounce. In the considered case the field is free, V = 0. We set the initial conditions to be the Minkowski vacuum

$$u_{\rm in} = \frac{e^{-ik\eta}}{\sqrt{2k}}.$$
(36)

This approximation works however only for the subhorizontal modes. With these initial conditions we solve the equation (33) numerically. Based on these computations we obtain the power spectrum of the field u in the post-bounce phase. We show the results in Fig. 4. In this figure, black straight line represent analytical ap-

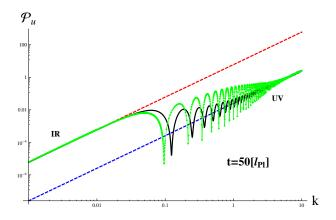


FIG. 4: Numerical power spectrum of the field u (green points). Black line represent the analytical spectrum given by Eq. 42 with $U_0 = 3m_{\rm Pl}^2$ and $\eta_0 = 0.1$. Dashed lines represents UV and IR limits given by Eq. 43 and Eq. 44.

proximation of the spectrum. In order to derive this approximation we assume

$$u_{\text{out}} = \frac{\alpha_k}{\sqrt{2k}} e^{-ik\eta} + \frac{\beta_k}{\sqrt{2k}} e^{ik\eta}.$$
 (37)

Here the relation $|\alpha_k|^2 - |\beta_k|^2 = 1$ holds, as a consequence of the normalisation condition. Now we base on the integral representation

$$u(\eta, \mathbf{k}) = u_{\rm in}(\eta, \mathbf{k}) + \frac{1}{k} \int_{-\infty}^{\eta} d\eta' U(\eta') \sin k(\eta - \eta') u(\eta, \mathbf{k})$$
(38)

of the Eq. 33 where $U(\eta) = -m_{\text{eff}}^2(\eta)$. Solving this equation in the first order of perturbative expansion we compute values of α_k and β_k . Performing approximation $U(\eta) = U_0 \Theta(\eta - \eta_0) \Theta(\eta_0 - \eta)$ where

$$U_0 := -m_{\text{eff}}^2(t=0) = \frac{\kappa}{3} \left(2\bar{\pi}_{\varphi}\rho_c\right)^{2/3}$$
(39)

we find

$$\alpha_k \approx 1 + \frac{i}{2k} \int_{-\infty}^{\infty} d\eta U(\eta) = 1 + i \frac{U_0 \eta_0}{k}, \quad (40)$$

$$\beta_k \approx -\frac{i}{2k} \int_{-\infty}^{\infty} d\eta U(\eta) e^{-2ik\eta} = -i \frac{U_0}{2k^2} \sin(2k\eta_0).$$
(41)

Now with use of definition of the power spectrum we obtain

$$\mathcal{P}_{u} = \left(\frac{k}{2\pi}\right)^{2} + \frac{U_{0}\left(\sin\left[2k\eta_{0}\right]^{2}U_{0} + 4k^{2}U_{0}\eta_{0}^{2} + 4k\sin\left[2k\eta_{0}\right]\left(k\sin\left[2\eta k\right] - \cos\left[2\eta k\right]U_{0}\eta_{0}\right)\right)}{16\pi k^{2}}$$
(42)

In the UV and IR limits, the power spectrum given by Eq. 42 behaves like

$$\mathcal{P}_{u}^{\mathrm{UV}} \rightarrow \left(\frac{k}{2\pi}\right)^{2},$$
(43)

$$\mathcal{P}_u^{\mathrm{IR}} \rightarrow \left(\frac{k}{2\pi}\right)^2 \left(1 + 4U_0\eta_0\eta + 4U_0^2\eta_0^2\eta^2\right). \quad (44)$$

The term in the second bracket in Eq. 44 is the difference between the UV and IR slopes in Fig. 42.

The spectrum obtained in this subsection is similar to this obtained in the case of gravitational waves in Ref. [18]. The difference is that in the case of the scalar field the effective mass $m_{\rm eff}^2$ is negative in vicinity of the bounce while in case of the gravitational waves with holonomy corrections, the effective mass is positive function during the whole evolution.

C. Bounce+Inflation model

Phase of symmetric bounce is very idealised situation. More physically relevant is the joined bounce+inflation phase. In this subsection we show simple analytical model of perturbations in this phase. It will be a model of perturbations created in the scenario described in Sec. III. In the contracting phase the sub-horizontal modes are given by Eq. 36. The subsequent phase of inflation is approximated by de Sitter phase where evolution of the scale factor is given by $a = -\frac{1}{H_0\eta}$. In this phase modes of fluctuations are given by superposition of Bunch-Davies modes

$$u_{\text{out}} = \frac{\alpha_k}{\sqrt{2k}} e^{-ik\eta} \left(1 - \frac{i}{k\eta}\right) + \frac{\beta_k}{\sqrt{2k}} e^{ik\eta} \left(1 + \frac{i}{k\eta}\right)$$
(45)

where relation $|\alpha_k|^2 - |\beta_k|^2 = 1$ holds. Performing matching conditions $u_{\rm in}(\eta_i) = u_{\rm out}(\eta_i)$ and $u'_{\rm in}(\eta_i) = u'_{\rm out}(\eta_i)$ we determinate coefficients

$$\alpha_k = -\frac{1 - 2ik\eta_i - 2k^2\eta_i^2}{2k^2\eta_i^2}, \tag{46}$$

$$\beta_k = -\frac{e^{-2ik\eta_i}}{2k^2\eta_i^2}.$$
(47)

(48)

Based on this we can derive the power spectrum. We show plot of this spectrum in Fig. 5.

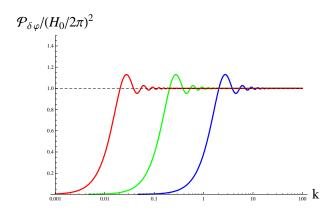


FIG. 5: Power spectrum of the field $\delta \varphi$. Here $\eta_i = -1, -10, -100$ (from right to left).

The obtained spectrum is characterised by the suppression for the low values of k. For the large k the spectrum holds the inflationary form. Another important feature are oscillations which are residue of the bouncing phase. We see that damping begins when $-\eta_i k \sim 1$. This corresponds to the k on horizon scale at time η_i . Based on this we define $k_* = -\frac{1}{\eta_i}$. At the time η_i a value of the scale factor is given by $a_i = -\frac{1}{H_0\eta_i}$, therefore $k_* = a_i H_0$. Defining the length scale $\lambda_* = a_i/k_*$ we obtain $\lambda_* = \frac{1}{H_0}$. Today value of the λ_* is given by $\lambda_* a_0/a_i$ where a_0 is the present value of a scale factor.

The similar power spectrum to this obtained here was derived also in Ref. [22, 23].

V. CMB ANISOTROPY

As we have shown, there are two effects of the bounce phase on the primordial power spectrum: damping of the low energy modes and oscillations. This first effect is dominant and in this section we are going to investigate its impact of the CMB anisotropy.

A. Sachs-Wolfe approximation

Because we expect that effects of the bounce can affect super horizontal modes, the Sachs-Wolfe approximation can be used to study resulting spectrum of CMB. In this approximation sub-horizontal evolution of the primordial plasma is neglected since it does not affect the considered modes. Expression for the CMB multipoles is given by

$$C_l = \frac{4\pi}{25} \int_0^\infty \frac{dk}{k} \mathcal{P}_{\mathcal{R}}(k) j_l^2(kD_\star)$$
(49)

where $D_{\star} = 1.4 \cdot 10^4$ Mpc is distance to last scattering shell. Moreover $\mathcal{P}_{\mathcal{R}}(k) \equiv \frac{k^3}{2\pi^2} |\mathcal{R}_{\mathbf{k}}|^2$ where $\mathcal{R} = -\frac{v}{z}$ and vis Mukhanov variable which fulfils equation

$$v^{''} + \left[k^2 - \frac{z^{''}}{z}\right]v = 0$$
 and where $z = \frac{\sqrt{\bar{p}}\dot{\varphi}}{H}$.

We see that while approximation $z''/z \approx a''/a$ holds, then evolution of v and u variables are the same. The validity of this approximation was indicated in Ref. [22, 23]. The assumption we made here is lack of the quantum modification to the equation for the v variable. However we do not have a right equation for the scalar modes in presence of holonomy corrections. In case of the tensor modes, it was shown in Ref. [18] that corrections to the mode equation do not change the spectrum significantly. It was shown that the shape of the spectrum is determined mainly by the background evolution. Therefore we assume here that the spectrum of the scalar perturbations is not affected significantly by the holonomy corrections to the mode equation. Then spectrum from the joined bounce and inflation phase should have generic form derived in Ref. IV. In order to build the analytic model we can average the spectrum over the substandard oscillations. Then the power spectrum from the joined bounce+inflation is approximated by

$$\mathcal{P}_{\mathcal{R}}(k) = \mathcal{A}_{\mathcal{R}}^2 \Theta(k - k_*) + \mathcal{A}_{\mathcal{R}}^2 \Theta(k_* - k) \left(\frac{k}{k_*}\right)^2 \quad (50)$$

Based on this spectrum one can derive analytical formula for the spectrum of the low multipoles of the CMB anisotropy. Instead of the variable C_l it is convenient to consider variable

$$C_l \equiv \frac{l(l+1)}{2\pi} C_l. \tag{51}$$

It is motivated by the fact that for the scale invariant Harrison-Zeldovich power spectrum, this quantity holds constant value. Performing integral (49) with the spectrum (50) we obtain

$$C_l = C_l^{\text{inflation}} + C_l^{\text{bounce}} \tag{52}$$

where

$$C_l^{\text{inflation}} = \frac{\mathcal{A}_{\mathcal{R}}^2}{25} \tag{53}$$

and

$$\mathcal{C}_{l}^{\text{bounce}} = \frac{\mathcal{A}_{\mathcal{R}}^{2}}{25} \frac{x_{*}^{2}}{4^{1+l}\Gamma^{2}(l+3/2)} \left[l_{2}F_{3}(1+l,1+l;l+3/2,2+l,2l+2;-x_{*}^{2}) - (1+l)_{1}F_{2}(l;l+3/2,2l+2;-x_{*}^{2}) \right].$$
(54)

Here we have introduced parameter $x_* = k_* D_*$. In Fig. 6 we show C_l spectrum with parameter $\mathcal{A}_{\mathcal{R}}^2 = 2.6 \cdot 10^{-9}$ set to fit the CMB data and $T_{\rm CMB} = 2.726$ K. We see that

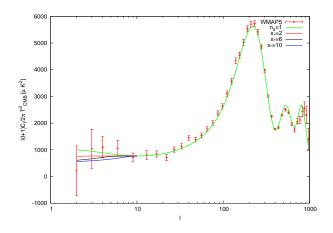


FIG. 6: Spectrum of CMB anisotropy.

effects of the bounce lead to suppression of the low multipoles in CMB, what is favoured observationally. This possibility was indicated earlier in Ref. [19, 23].

Value of parameter $\mathcal{A}^2_{\mathcal{R}}$ can be calculated from the slow-roll inflation model

$$\mathcal{A}_{\mathcal{R}}^2 = \frac{1}{2m_{\rm Pl}^2\epsilon} \left(\frac{H}{2\pi}\right)^2 \tag{55}$$

where ϵ is slow-roll parameter

$$\epsilon := \frac{1}{2\kappa} \left(\frac{1}{V} \frac{dV}{d\bar{\varphi}} \right)^2 = \frac{1}{4\pi} \frac{m_{\rm Pl}^2}{\bar{\varphi}^2}.$$
 (56)

Based on this we can calculate value of the Hubble factor at the beginning of inflation

$$H_0 = \frac{\sqrt{2\pi \mathcal{A}_{\mathcal{R}}^2} \ m_{\rm Pl}^2}{\bar{\varphi}_{\rm max}} = 3.8 \cdot 10^{-5} m_{\rm Pl} \tag{57}$$

where in the last equality we assumed $\bar{\varphi}_{\text{max}} = 3.4 m_{\text{Pl}}$.

Important limitation of the method based on the low multipoles in CMB comes from the so called *cosmic variance*. It is purely statistical effect which is significant at the horizontal scales. In case of CMB this corresponds to the low multipoles regime. Relative uncertainly coming from the cosmic variance is given by

$$\frac{\Delta C_l}{C_l} = \sqrt{\frac{2}{2l+1}}.$$
(58)

Taking for example l = 2 we obtain relative uncertainty equal 0.63. Therefore outcome of measurement is comparable with its uncertainty. This effect cannot be removed and impose substantial limitation on our approach to constraint quantum cosmological models.

B. Discussion

In the previous subsection we showed that bounce can leads to observed suppression of the low CMB multipoles. Now we would like to discuss whether this scenario is realistic and does non require fine-tuning. At the beginning we would like to however mention one important adjustment. Namely observed scale of cut-off in CMB spectrum overlaps with present size of cosmic horizon. This property was indicated in Ref. [22]. Therefore there is an intriguing possibility that observed cut-off is due to unknown evolution of the super-horizontal modes. Therefore it is not related with the pre-inflationary dynamics. Such an explanation seems to be more likely. However model of this super-horizontal damping does not exist yet.

It is indicated by the observations that present scale of cut-off $\lambda_*(t_0)$ is comparable with D_* , $\lambda_*(t_0) \approx D_*$. Therefore

$$D_{\star} \approx \lambda_{\star}(t_i) \frac{a_0}{a_i} = \lambda_{\star}(t_i) e^N \frac{T_{\text{GUT}}}{T_{\text{dec}}} (1 + z_{\text{dec}})$$
(59)

Because $\lambda_*(t_i) = 1/H_0$, taking Eq. 57 and Eq. 19 we obtain

$$2Ne^{2N} = \xi \tag{60}$$

where

$$\xi = \frac{2D_{\star}^{2}(2\pi)^{2}m_{\rm Pl}^{2}\mathcal{A}_{\mathcal{R}}^{2}}{(1+z_{\rm dec})^{2}} \left(\frac{T_{\rm dec}}{T_{\rm GUT}}\right)^{2}.$$
 (61)

It is worth to note that Eq. 60 has a form of the Lambert equation $W(z)e^{W(z)} = z$ which define Lambert W function, therefore $N = \frac{1}{2}W(\xi)$. In order to determinate parameter ξ we take $z_{\rm dec} \simeq 1070$, $T_{\rm dec} \simeq 0.2$ eV, $T_{\rm GUT} \simeq 10^{14}$ GeV and $\mathcal{A}_{\mathcal{R}}^2 = 2.6 \cdot 10^{-9}$. Based on this we obtain $\xi = 5.1 \cdot 10^{62}$ and subsequently N = 69.7. Now one can determinate second independent parameter of inflation e.g. m. We can easily derive equation

$$m \simeq \sqrt{\frac{3}{2}\mathcal{A}_{\mathcal{R}}^2} \frac{2\pi}{N} m_{\rm Pl}.$$
 (62)

which gives $m = 5.6 \cdot 10^{-6} m_{\rm Pl}$. As we see the obtained parameters of inflation are fully consistent with these usually considered. The model is in the full agreement with

the present observational facts. Moreover any fine-tuning is not needed to explain suppression of the low multipoles by the quantum cosmological effects.

VI. OTHER OBSERVATIONAL PROBES OF LQC

Beside the effect of suppression of the low multipoles also other potential probes of quantum cosmologies are available. In this section we review four possible approaches.

A. Polarisation of CMB

In Sec. V we have shown how the quantum cosmological effects can be related with the spectrum of CMB anisotropy. This method gives us one possible approach to constraint quantum cosmologies. However observations of CMB brings us much more information than only anisotropies of temperature. Another important measured quantity is polarisation of CMB radiation. This polarisation can be described by the spectrum, which depends on the primordial perturbations. While E-type polarisation depends on the both scalar and tensor components of perturbations, the B-type polarisation depends only on the tensor component. Spectrum of the E-type is already observed and can be used e.g. to constraint cutoff of the power spectrum. Recently such a study were performed in Ref. [24]. Based on the joined anisotropy and polarisation data it was shown that scale of cut-off in the power spectrum is $C = \frac{k_c}{10^{-4} \text{Mpc}^{-1}} < 4.2 \text{ at } 95\%$ confidence level. While the constraint based only on the polarisation gives C < 5.2. This result show that polarisation is a good tool to constraint the cut-off in the power spectrum. In particular while the considerations based only on the CMB anisotropies indicate a cut-off, the joined anisotropy and polarisation data indicate limit on the cut-off. This is crucial while constraining quantum cosmologies based on cut-offs resulting them.

The second, B-type polarisation, still remains unreachable observationally. However there is presently a huge effort to detect it. In particular mission like PLANCK aims to detect this type of polarisation. If the B-type polarisation will be measured then amplitude of the tensor power spectrum can be determined. In case of slow-roll inflation this amplitude is given by

$$\mathcal{A}_T^2 = \frac{8}{m_{\rm Pl}^2} \left(\frac{H}{2\pi}\right)^2. \tag{63}$$

Because $H^2 \simeq \frac{\kappa}{3}\rho$, the measurements of the B-type polarisation enable us to determine energy scale of inflation. Therefore absolute values of parameters N and m can be found. This give us also restriction on the pre-bounce initial condition, in particular on $P(t_0)$.

B. Non-Gaussianity

When different modes of perturbations interact one another then field becomes non-Gaussian. This interaction can be produced by the potential of the scalar field, higher order corrections in the perturbative expansion or by the quantum gravitational effects.

In case of the Gaussian field, all its statistical properties are fully described by the two point function $\langle \varphi_{\mathbf{k_1}} \varphi_{\mathbf{k_2}}^* \rangle = \delta^{(3)}(\mathbf{k_1} - \mathbf{k_2}) \frac{2\pi^2}{k^3} \mathcal{P}_{\varphi}(k)$ where $\mathcal{P}_{\varphi}(k)$ is power spectrum given by Eq. 35. In order to describe non-Gaussian effects it is necessary to consider higher order correlation functions. The first contribution of non-linearity comes in tree-point function

$$\langle \varphi_{\mathbf{k}_1} \varphi_{\mathbf{k}_2} \varphi_{\mathbf{k}_3} \rangle = \delta^{(3)} (\mathbf{k}_1 + \mathbf{k}_2 + \mathbf{k}_3) P_3(\mathbf{k}_1, \mathbf{k}_2, \mathbf{k}_3) \quad (64)$$

where $P_3(\mathbf{k_1}, \mathbf{k_2}, \mathbf{k_3})$ is called bispectrum. In case of the Gaussian field, this spectrum is equal zero.

The primordial non-Gaussianity, if present, could affect also the spectrum of CMB anisotropies leading to its non-Gaussianity. Present observations indicate however that CMB spectrum is nearly Gaussian. This give us constraint on the cosmological models with a huge amount of nonlinearity. In particular, based on these observations, some quantum cosmological models can be constrained or even excluded. For example preliminary studies on non-Gaussianity in LQC were performed in Ref. [25]. In these studies, non-Gaussianity is produced by the specific scalar field potential not by the quantum gravity effects itself. However, this model gives an example of non-Gaussianity production in the bouncing universe. It was shown that in this model, non-Gaussianity is produced in the vicinity of the points t_+ and t_- , where Hubble factor reach its maximal value. Another example of non-Gaussianity production in the bouncing cosmology can be found in Ref. [26]. In this paper production of the non-Gaussianity at the matter bounce is considered and indicate that this form of non-Gaussianity can be potentially distinguished from this produced during the inflationary phase.

C. Transplanckian modes

When the length of the mode of perturbation approaching the Planck scale then semi-classical approximation fails. The notion of continuous wave is missed and and fully quantum gravitational considerations have to be applied. Therefore these so called transplanckian modes cannot be studied with use of Quantum Field Theory on Curved Spaces as it was done in the present paper. More adequate would be application of Quantum Field Theory on Quantum Spaces as this studied in Ref. [27].

In Fig. 7 we show evolution of the different length scales in the bouncing universe. We see that modes with $\lambda > l_{\rm c}$ can be described by the semi-classical approximation. It is exactly the case considered in this paper.

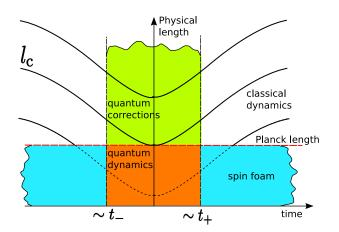


FIG. 7: Evolution of the different length scales in the bouncing universe.

However when $\lambda < l_c$ then new formulation has to be applied. This would lead to potentially new effects. However these transplanckian modes can decay before crossing the horizon during the inflation. Then any signature of the quantum gravity effects can be lost. However investigations as this performed in Ref. [28] suggest that effects of transplanckian modes can lead to potentially observational effects.

D. Large scale structures

If the quantum cosmologies can give imprints on CMB, then some of these effects could be seen also in the subsequent structures. The region of the low multipoles corresponds now to the largest visible distances in the Universe. Gravitational structures on these scales are called large scale structure (LSS). Therefore observations of the large scale structures are complementary to the observations of the low multipoles in CMB. These both methods were already applied to investigate effects of the bouncing cosmological scenario in Ref. [29]. In this paper authors predict oscillations in the power spectrum on the horizontal scales due to the bounce. However available observational data from e.g. SDSS are still not sufficient to probe these effects.

VII. SUMMARY

In this paper we have shown possible way to relate quantum cosmological models with astronomical observations. This method can be used to constraint models of the universe in the Planck Epoch. In particular we constrained Barmero-Immirzi parameter γ , critical density ρ_c and parameter λ . However, present constraints are still very week and ambiguous. The part of this ambiguity can be removed by fixing the parameters of inflation (N and m). Parameter N is today fixed by the requirement of solving the horizon problem. Then value of m is determined from the amplitude of CMB anisotropies. However problem of horizon do not appear in the bouncing cosmologies. Therefore at present we have fixed only relation between N an m but not the absolute values. In order to fix one of these parameters, other observable has to be measured. The most promising is amplitude of tensor perturbations. These perturbations produce B-type polarisation in CMB. Therefore, if this polarisation would be measured then parameters N and m can be fixed. This will enable us to perform less ambiguous constraint on the LQC parameters, in particular on ρ_c .

We have shown that phase of a bounce set proper initial conditions for inflation. Moreover parameters of inflation depends only logarithmically on the prebounce initial conditions. Subsequently we considered model of perturbations at the bounce and at the joined bounce+inflation phase. We showed that this second model can give explanation of the suppression of the low multipoles in CMB. Moreover we have indicated that model is fully consistent and scale of the cut-off agree with the present size of horizon. This indicate that finetuning is not required to produce suppression on the horizontal scales.

Beside the cosmological approach to constraint quantum gravity effects also other indirect methods are available. In particular astrophysical measurements of the Lorentz symmetry violation. It is in principle possible to derive quantitative predictions about this effect directly from LQG. However process of derivation require construction of the semi-classical states, where unknown phenomenological parameters appear. Since their values are unknown, predictive power of this approach is marginal. If these difficulties would be removed then this method can be complementary with the cosmological approach. Also the quantum effects on the gravitational collapses gives possible way to constraint the LQG. Here the results are less ambiguous, however it is harder to relate them with some astrophysical data.

As we see the difficulties lies here on both theoretical and empirical side. Without knowing the relation between the LQC and LQG we can treat parameters of this first rather as phenomenological. If these difficulties would not be overcome it will be hard to perform complementary constraints of the same parameters, based on different methods, e.g. observations of CMB and gamma ray bursts.

Acknowledgments

Author is very grateful to A. Barrau, T. Cailleteau, J. Grain and A. Gorecki for discussion and hospitality during the visit in Grenoble where this paper was completed.

- [1] M. Bojowald, Living Rev. Rel. 11 (2008) 4.
- [2] A. Ashtekar and J. Lewandowski, Class. Quant. Grav. 21 (2004) R53 [arXiv:gr-qc/0404018].
- [3] K. A. Meissner, Class. Quant. Grav. 21 (2004) 5245 [arXiv:gr-qc/0407052].
- [4] P. Dzierzak, J. Jezierski, P. Malkiewicz and W. Piechocki, arXiv:0810.3172 [gr-qc].
- [5] M. Bojowald, Class. Quant. Grav. 26 (2009) 075020 [arXiv:0811.4129 [gr-qc]].
- [6] P. Malkiewicz and W. Piechocki, arXiv:0903.4352 [gr-qc].
- [7] P. Singh, K. Vandersloot and G. V. Vereshchagin, Phys. Rev. D 74 (2006) 043510 [arXiv:gr-qc/0606032].
- [8] M. Artymowski, Z. Lalak and L. Szulc, JCAP 0901 (2009) 004 [arXiv:0807.0160 [gr-qc]].
- [9] X. Zhang and Y. Ling, JCAP 0708 (2007) 012 [arXiv:0705.2656 [gr-qc]].
- [10] J. Mielczarek, O. Hrycyna and M. Szydlowski, arXiv:0906.2503 [gr-qc].
- [11] M. Bojowald, H. H. Hernandez, M. Kagan, P. Singh and A. Skirzewski, Phys. Rev. D 74 (2006) 123512 [arXiv:gr-qc/0609057].
- [12] M. Bojowald, G. M. Hossain, M. Kagan and S. Shankaranarayanan, arXiv:0811.1572 [gr-qc].
- [13] M. Bojowald, G. M. Hossain, M. Kagan and S. Shankaranarayanan, Phys. Rev. D 78 (2008) 063547 [arXiv:0806.3929 [gr-qc]].
- [14] M. Bojowald and G. M. Hossain, Class. Quant. Grav. 24 (2007) 4801 [arXiv:0709.0872 [gr-qc]].
- [15] M. Bojowald and G. M. Hossain, Phys. Rev. D 77 (2008) 023508 [arXiv:0709.2365 [gr-qc]].

- [16] E. J. Copeland, D. J. Mulryne, N. J. Nunes and M. Shaeri, Phys. Rev. D **79** (2009) 023508 [arXiv:0810.0104 [astro-ph]].
- [17] J. Grain, A. Barrau and A. Gorecki, Phys. Rev. D 79 (2009) 084015 [arXiv:0902.3605 [gr-qc]].
- [18] J. Mielczarek, Phys. Rev. D **79** (2009) 123520 [arXiv:0902.2490 [gr-qc]].
- [19] J. Mielczarek, JCAP 0811 (2008) 011 [arXiv:0807.0712 [gr-qc]].
- [20] J. Grain and A. Barrau, Phys. Rev. Lett. **102** (2009) 081301 [arXiv:0902.0145 [gr-qc]].
- [21] A. Barrau and J. Grain, arXiv:0805.0356 [gr-qc].
- [22] C. R. Contaldi, M. Peloso, L. Kofman and A. Linde, JCAP 0307 (2003) 002 [arXiv:astro-ph/0303636].
- [23] Y. S. Piao, B. Feng and X. m. Zhang, Phys. Rev. D 69 (2004) 103520 [arXiv:hep-th/0310206].
- [24] M. J. Mortonson and W. Hu, Phys. Rev. D 80 (2009) 027301 [arXiv:0906.3016 [astro-ph.CO]].
- [25] J. Mielczarek, Phys. Lett. B 675 (2009) 273 [arXiv:0809.2469 [gr-qc]].
- [26] Y. F. Cai, W. Xue, R. Brandenberger and X. Zhang, JCAP 0905 (2009) 011 [arXiv:0903.0631 [astro-ph.CO]].
- [27] A. Ashtekar, W. Kaminski and J. Lewandowski, arXiv:0901.0933 [gr-qc].
- [28] U. H. Danielsson, Phys. Rev. D 66 (2002) 023511 [arXiv:hep-th/0203198].
- [29] Y. F. Cai, T. t. Qiu, J. Q. Xia and X. Zhang, Phys. Rev. D 79 (2009) 021303 [arXiv:0808.0819 [astro-ph]].