# COHOMOLOGY OF CONGRUENCE SUBGROUPS OF $SL_4(\mathbb{Z})$ . III

AVNER ASH, PAUL E. GUNNELLS, AND MARK MCCONNELL

ABSTRACT. In two previous papers [AGM02, AGM08] we computed cohomology groups  $H^5(\Gamma_0(N);\mathbb{C})$  for a range of levels N, where  $\Gamma_0(N)$  is the congruence subgroup of  $\mathrm{SL}_4(\mathbb{Z})$  consisting of all matrices with bottom row congruent to (0,0,0,\*) mod N. In this note we update this earlier work by carrying it out for prime levels up to N=211. This requires new methods in sparse matrix reduction, which are the main focus of the paper. Our computations involve matrices with up to 20 million non-zero entries. We also make two conjectures concerning the contributions to  $H^5(\Gamma_0(N);\mathbb{C})$  for N prime coming from Eisenstein series and Siegel modular forms.

#### 1. Introduction

In two previous papers [AGM02, AGM08] we computed the cohomology in degree 5 of congruence subgroups  $\Gamma_0(N) \subset \mathrm{SL}_4(\mathbb{Z})$  with trivial  $\mathbb{C}$  coefficients, where  $\Gamma_0(N)$  is the subgroup of  $\mathrm{SL}_4(\mathbb{Z})$  consisting of all matrices with bottom row congruent to (0,0,0,\*) mod N. The highest level we reached was N=83. We also computed some Hecke operators on these cohomology groups and identified the cohomology as either cuspidal or as coming from the boundary (Eisensteinian).

In this paper we concentrate on explaining new techniques we have developed to reduce very large sparse matrices. These techniques have enabled us to carry out our computations for much higher values of the level N. We explain in Section 2 that our algorithms differ from others in the literature because we must compute change of basis matrices. As an oversimplified illustration, imagine solving  $A\mathbf{x} = \mathbf{b}$  for an invertible matrix A. Classical dense methods produce an invertible change of basis matrix P where PA has a desirable form, and we solve for  $\mathbf{x}$  by computing  $P\mathbf{b}$ . When A is large and sparse, computing P is much too expensive if finding  $\mathbf{x}$  is our only goal. Iterative methods like Wiedemann's produce  $\mathbf{x}$  more simply. In this paper, however, we compute explicit cocycles in our cohomology groups, and compute their images under Hecke operators. As explained in (2.2), change of basis matrices are essential for this task. (See Section 2 for references. The illustration is oversimplified because the actual A have less than full rank and are not even square.)

1

<sup>1991</sup> Mathematics Subject Classification. Primary 11F75, 65F05, 65F50, Secondary 11F23, 11F46, 65F30, 11Y99, 11F67.

Key words and phrases. Automorphic forms, cohomology of arithmetic groups, Hecke operators, sparse matrices, Smith normal form, Eisenstein cohomology, Siegel modular forms, paramodular group.

AA wishes to thank the National Science Foundation for support of this research through NSF grant DMS-0455240. PG wishes to thank the National Science Foundation for support of this research through NSF grant DMS-0801214. We thank T. Ibukiyama and C. Poor for helpful conversations.

The linear algebra issues are compounded when computing the Smith normal form (SNF) of integer matrices. Modern SNF methods reduce mod p for a range of p, solve at each p by iterative methods, and lift to a final result over  $\mathbb{Z}$  by Chinese remaindering techniques. It seems unknown, though, how to find the SNF change of basis matrices by Chinese remaindering. Hence we use a different approach (2.1). See (2.3.6) for a comparison of times. Although iterative methods can be efficiently parallelized, this paper does not use parallel techniques.

In future installments of this project we will look at torsion classes in  $H^5(\Gamma_0(N); \mathbb{Z})$  as well as twisted coefficient modules. For the torsion classes, we will test Conjecture B of [Ash92] that asserts that they have attached Galois representations. The new sparse matrix techniques discussed here will be of great importance in carrying this project forward.

We continue to find that the cuspidal part consisted of functorial lifts of Siegel modular forms from paramodular subgroups of  $\operatorname{Sp}_4(\mathbb{Q})$  that are not Gritsenko lifts, as described in [AGM08] for levels N=61,73,79. We conjecture that these functorial lifts will always occur, at least for prime level, in Conjecture 2 of Section 4. These lifted forms correspond to selfdual automorphic representations on  $\operatorname{GL}(4)/\mathbb{Q}$ . We were hoping to find non-lifted cuspidal cohomology classes, which would correspond to non-selfdual automorphic representations. Unfortunately, we found none. We see no reason why they should not exist for larger N, but no one has proven their existence.

Our data for the boundary cohomology for prime level leads to our Conjecture 1 of Section 4 that identifies its constituents as various Eisensteinian lifts of certain classical cuspforms of weights 2 and 4, and of certain cuspidal cohomology classes for  $GL(3)/\mathbb{Q}$ . This conjecture is a refinement of Conjecture 1 of [AGM08].

We ought to have similar conjectures for composite level, but we don't have enough data to justify an attempt to make them. The size of the matrices and the complexity of computing the Hecke operators are greater the larger N or the more composite N is. Therefore at a certain point we stopped computing for composite N but were able to continue for prime N up to level 211. Similarly the size of the computation of the Hecke operators at a prime l increases dramatically with l, so that in fact for the new levels in this paper, we compute the Hecke operators at most for l=2.

The index of  $\Gamma_0(N)$  in  $\mathrm{SL}_4(\mathbb{Z})$  grows like  $O(N^3)$ . Thus the matrices we need to reduce are on the order of  $N^3 \times N^3$ . This growth in size is what makes this computational project so much more difficult to carry out for large N, compared to the cohomology of congruence subgroups of  $\mathrm{SL}_2(\mathbb{Z})$ ,  $\mathrm{SL}_3(\mathbb{Z})$ ,  $\mathrm{Sp}_4(\mathbb{Z})$ , and other lower rank groups. The implied constant in the  $O(N^3)$  is larger when N is composite, which is why we eventually had to restrict ourselves to prime N. Also the Hecke operator computations become much more lengthy for composite N.

Please refer to [AGM02] for explanations of why we look in degree 5, the decomposition of the cohomology into the cuspidal part and the part coming from the Borel–Serre boundary, and how we perform the computations. We also review there the number theoretic reasons for being interested in this cohomology, primarily because of connections to Galois representations and motives. In [AGM08] the reader will find how we identified the cuspidal part of the cohomology as lifted from  $GSp(4)/\mathbb{Q}$  and why this must be so for selfdual classes of prime level.

In [AGM02] we explained that the well-rounded retract W of the symmetric space for  $SL_4(\mathbb{R})$  is a contractible cell complex on which  $SL_4(\mathbb{Z})$  acts cellularly with finite stabilizers of orders divisible only by 2, 3 and 5, and that W has only finitely many cells modulo  $SL_4(\mathbb{Z})$ . Therefore we can use the chain complex  $C^*(W/\Gamma_0(N); \mathbb{F})$  to compute  $H^*(\Gamma_0(N); \mathbb{F})$  for any field  $\mathbb{F}$  of characteristic not equal to 2, 3 or 5. In practice we substitute a large finite field for  $\mathbb{C}$  as justified in [AGM02].

Also in [AGM02] we described explicitly and in detail how to handle the data structures needed to construct the chain complex from  $W/\Gamma_0(N)$  and hence to create the matrices whose nullspaces modulo column spaces are isomorphic to the cohomology.

In this paper we continue to use this set-up. The new thing here is the method explained in Section 2, which enables us to take N as far as 211.

In Section 3 we give the background on Eisenstein cohomology and Siegel modular forms needed to present our computational results and to formulate our conjectures. Finally, in Section 4 we state two conjectures about the structure of  $H^5(\Gamma_0(N);\mathbb{C})$  for N prime, give the results of our computations of  $H^5(\Gamma_0(N);\mathbb{C})$  for N prime,  $83 \leq N \leq 211$ , and verify the two conjectures in this range. The first, Conjecture 1, improves on [AGM02, Conjecture 1] by fixing the weight 4 part of the Eisensteinian cohomology to those weight 4 cuspforms f whose central special value vanishes. We also feel confident now of conjecturing that our list of classes for the boundary cohomology is complete in this case. The second, Conjecture 2, states exactly which cuspidal paramodular Siegel forms at prime level show up in the cuspidal cohomology.

### 2. Computational Methods

Our problem is to find  $H^5$  of a complex of free R-modules for some ring R,

$$(1) 0 \longleftarrow C^6 \stackrel{d^5}{\longleftarrow} C^5 \stackrel{d^4}{\longleftarrow} C^4 \longleftarrow \cdots$$

Let  $n_i = \text{rank } C^i$ . View the  $C^i$  as a space of column vectors, and represent the  $d^i$  as matrices. All the matrix entries lie in  $\mathbb{Z}$ . It is possible to carry out our computations over  $R = \mathbb{Z}$ , obtaining the torsion in the cohomology along with the free part. Our next paper (IV in this series) will study the torsion. In the present paper, we work over a field. However, we will intersperse remarks on the computational problem for more general R, with an eye to future papers in the series.

In principle we want to work over  $R = \mathbb{C}$ , because our purpose is to study automorphic forms. To avoid round-off error and numerical instability, however, we replace  $\mathbb{C}$  with a finite field  $\mathbb{F}_p$  of prime order p. If p is large enough, it is extremely likely that dim  $H^i(\Gamma_0(N); \mathbb{F}_p)$  will equal dim  $H^i(\Gamma_0(N); \mathbb{C})$  for the N we consider, and that Hecke computations will work compatibly. We generally use p = 12379, the fourth prime after 12345. We give details about the choice of p in (2.3.3).

The matrices are sparse matrices, meaning only a small fraction of the entries in each row and column are non-zero. Our largest matrices, those for  $d^4$ , have dimension  $n_5 \times n_4 \approx N^3/10 \times 25N^3/72$  for prime N. However, at most 6 of the entries in each column are non-zero, and at most 26 in each row. The 6 and 26 are independent of N. The matrices for  $d^5$  have dimension  $n_6 \times n_5 \approx N^3/96 \times N^3/10$  for prime N. All these estimates are a few times larger for composite N. We give more precise estimates for the  $n_i$  in (2.1.4). The relative sizes are shown in Figure 1.

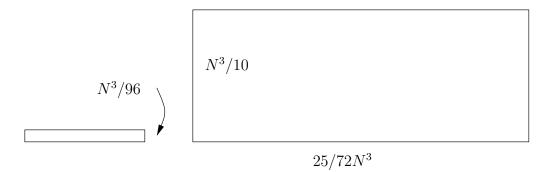


FIGURE 1. Relative sizes of the matrices  $d^5$ ,  $d^4$  in our cochain complex. We will exploit the fact that  $d^4$  is wider than its height.

Given an  $m \times n$  sparse matrix A, our fundamental computational task is to find the Smith normal form (SNF) decomposition

$$(2) A = PDQ.$$

Here  $P \in GL_m(R)$ ,  $Q \in GL_n(R)$ , D is zero except on the diagonal, and the non-zero diagonal entries satisfy  $d_{ii} \mid d_{i+1,i+1}$  for all i. There is a  $\rho$  with  $d_{ii} \neq 0$  for  $0 \leq i < \rho$  and  $d_{ii} = 0$  for  $i \geq \rho$ ; when R is a field,  $\rho$  is the rank of A. We call P and Q change of basis matrices.

To carry out the calculations, we used Sheafhom 2.2, a free software package written by the third author [McCb, McCa]. Sheafhom performs large-scale computations in the category of finitely-generated R-modules, where R is any principal ideal domain supporting exact computation. Most development work in Sheafhom has been for domains that are not fields, especially  $\mathbb Z$  and other rings of integers of class number 1. In this sense it differs from most of the sparse matrix literature, which looks at  $\mathbb R$  and  $\mathbb C$  [DER89, GVL96, Dav06, Mat03] or finite fields [Wie86, LO91, PS92, Tei98]. The differences are because we need to compute P and Q, as explained in the introduction. For matrices over  $\mathbb Z$ , one can find the SNF D matrix efficiently by reducing modulo a number of primes [DSV01] [DEVGU07], or by other techniques [HHR93] [BCP97]. Yet it is not clear how to find P and Q by reducing by multiple primes. The need for the change of basis matrices is why Sheafhom aims to work globally.

Fill-in is a concern in sparse linear algebra over any ring R. Imagine two vectors that both have a non-zero at  $i_0$ . Add a scalar multiple of the first to the second in order to zero out the value at  $i_0$ . In general, the result will have non-zeroes in the union of the positions where the originals had non-zeroes, apart from  $i_0$ . For very sparse vectors, the number of non-zeroes almost doubles. Fill-in is this growth in the number of non-zeroes.

A separate issue when R is infinite is *integer explosion*. Over  $\mathbb{Z}$ , the length (number of digits) of the product of two numbers is roughly the sum of the lengths of the factors. A vector operation that zeroes out one position will tend to increase the length of the numbers in the rest of the vector. Sheafhom's purpose is to avoid fill-in and integer explosion as much as possible. With  $R = \mathbb{F}_p$ , integer explosion is not an issue, and the focus is on avoiding fill-in.

We find the SNF by performing a sequence of *elementary operations*: permuting two columns, adding a scalar multiple of one column to another, and multiplying a column by a unit of R, plus the same for rows. The algorithm is described in (2.1.2).

Algorithms that operate on only one side of the matrix are more familiar. These include the Hermite normal form (HNF) A = HQ [Coh93, (2.4.2)]. Over a field, HNF is the same as Gaussian elimination on columns, with H in column-echelon form and  $Q \in GL_n(\mathbb{Z})$ .

In principle, we prefer SNF to HNF because we are working with cochain complexes. To evaluate Hecke operators on  $H^i$ , we need to compute with the map  $\ker d^i \to (\ker d^i)/(\operatorname{im} d^{i-1})$  that reduces cocycles modulo coboundaries. This requires the P matrix of  $d^{i-1}$  and the Q matrix of  $d^i$ . When computing all of  $H^*$ , it is natural to compute P and Q for  $d^*$  at the same time.

When the  $d^i$  are very large, however, we must compromise by omitting computation of the change-of-basis matrices that are not needed. Since this paper is about  $H^5$ , we compute for  $d^5$  only D and Q, and for  $d^4$  only P and D. The biggest savings arise because the largest matrices,  $d^4$ , are significantly wider than their height, as Figure 1 shows. The Q matrices for  $d^4$ , those on the longer side, are fortunately the ones we can forget.

HNF does have one advantange over SNF when one is forgetting the Q matrix: it can be computed by the following  $disk\ HNF$  algorithm. Write the whole matrix A to disk, then read it back in one column at a time. As one reads each column, one puts the matrix accumulated so far into HNF. Over  $R = \mathbb{F}_p$ , this means using standard Gaussian elimination on columns, with no special pivoting algorithm. Again, the savings arise because  $d^4$  has a short side and a long side. The echelon form never exceeds  $n_5 \times n_5$ , the square on the short side.

With the wrong matrices, though, disk HNF is a recipe for disaster. It can succeed only if the matrix has low co-rank. The co-rank of an  $m \times n$  matrix is  $\min(m,n)$  minus the rank  $\rho$  of the matrix. Assume  $m \leq n$  from now on (this holds for our  $d^5$  and  $d^4$ ), so the co-rank is  $m-\rho$ . Imagine that, after some work, one must put such a matrix into column-echelon form using Gaussian elimination. We claim that the echelon form will have a great deal of fill-in, no matter how cleverly the pivots are chosen. The echelon form will have  $\rho$  pivot rows with only a single non-zero entry. The remaining  $m-\rho$  rows will in general be dense—no pivot has had a chance to clear out their entries, and by the law of averages they will mostly be non-zero. Hence there are about  $(m-\rho) \cdot \rho = (\text{co-rank}) \cdot (\text{rank})$  non-zeroes in the echelon matrix. We cannot stop  $\rho$  from being large. But when  $m-\rho$  is also large, the product  $(m-\rho) \cdot \rho$  is prohibitively large. These observations are for the final result of a computation; usually fill-in is even worse in the middle of the computation, before all the pivot rows have been established.

The main technical observation of this paper is to use the change of basis matrices in a simple way to transform  $d^4$  into an equivalent matrix  $\eta$  of low co-rank. We start with SNF on  $\eta$ , switch to disk HNF when the fill-in of SNF forces us to do so, and rely on the low co-rank to make disk HNF succeed. The matrix  $\eta$  is defined in Equation 3 below.

In (2.1) and (2.2) we present these ideas more precisely.

2.1. Computing the SNF. Let A by an  $m \times n$  matrix with entries in a field R where exact computation is possible. We define elementary matrices  $P_l \in GL_m(R)$  as usual [Jac85, p. 182]. These are permutation, translation, and dilation matrices,

corresponding to the elementary operations listed above. Replacing A with  $P_lA$  or  $P_l^{-1}A$  performs an elementary row operation on A. Multiplying on the right by an elementary matrix  $Q_l \in GL_n(R)$  performs an elementary column operation.

2.1.1. The Markowitz algorithm. Markowitz [DER89, (7.2)] [HHR93] is a well-established approach to reducing fill-in. It is a greedy algorithm, reducing fill-in as much as possible at each step. Let  $a_{ij}$  be a non-zero matrix entry. Let  $r_i$  be the number of non-zero entries in  $a_{ij}$ 's row, and  $c_j$  the number in its column. If one adds a multiple of row i to row k in order to zero out the  $a_{kj}$  entry, one creates up to  $r_i - 1$  new non-zeroes in row k. Using row i to clear out the entire column j produces up to  $(r_i - 1)(c_j - 1)$  new entries. The Markowitz algorithm, in its simplest form, chooses at each step the pivot  $a_{ij}$  that minimizes the Markowitz count  $(r_i - 1)(c_j - 1)$ . (If k were k, we would also need to address integer explosion, by avoiding pivots with large absolute value even if they have low Markowitz count.)

It can be slow to compute the Markowitz count for all  $a_{ij}$ . One approach is to look at only a few rows with small  $r_i$ —say the smallest ten rows—and minimize the Markowitz count only for those rows. Early versions of the Sheafhom code used this approach. Currently, we prefer to avoid fill-in at whatever cost in speed, and we always search over all entries. To speed up the search, we store the  $r_i$  and  $c_j$  in arrays and update the arrays with every elementary operation.

2.1.2. Statement of the algorithm. We now describe Sheafhom 2.2's SNF algorithm. Implementation details are deferred to (2.3).

The main strength of the algorithm is the interplay between the Markowitz count and disk HNF when the co-rank is low. Outside these aspects, it is like many SNF algorithms [Jac85, (3.7)] [Coh93, (2.4.4)].

The algorithm uses an index c, the *pivot index* or *corner*, which just says the current pivot is at  $a_{cc}$ . The *active region* is where  $c \le i < m$  and  $c \le j < n$ . Outside the active region, the matrix has non-zeroes on the diagonal and nowhere else.

The parameter  $\tau$  controls when we switch from SNF to disk HNF. It is chosen by the user based on heuristics and experience; see (2.3.6) for details. The part of the algorithm with  $\tau$  is stated when we are forgetting the Q's, as we always do for  $d^4$ ; it would be easy to extend this part for the P's also.

If one does not need to remember P and Q, one simply omits the part of the algorithm that writes them out. Our implementation overwrites A with D.

Input: an  $m \times n$  sparse matrix  $A = (a_{ij})$  with entries in a field R. If we are not finding the Q change of basis matrices, we are given in addition a parameter  $\tau$  (defaulting to  $\tau = \infty$ ).

Output: A finite list  $(P_0, P_1, P_2, \dots)$  of  $m \times m$  elementary matrices, a finite list  $(\dots, Q_2, Q_1, Q_0)$  of  $n \times n$  elementary matrices, and an  $m \times n$  diagonal matrix D, such that

$$A = (P_0 P_1 P_2 \cdots) \cdot D \cdot (\cdots Q_2 Q_1 Q_0) = PDQ$$

as in Equation 2.

Step 0. Set c = 0.

Step 1. If the number of non-zeroes in the active region is  $\geq \tau$ , and if disk HNF has not run yet, run disk HNF on the active region. That is, write the active region to disk, find its column-echelon form while reading it back one column at a time,

and replace the old active region in memory with the echelon form, keeping track of the Q's.

Step 2. If the active region is entirely zero, including the case  $c = \min(m, n)$ , then return the lists of P's and Q's, return A overwritten with D, and terminate the algorithm.

Step 3. Choose a non-zero entry in the active region that minimizes the Markowitz count. This is the *pivot*. Use a row and column permutation if necessary to move the pivot to the  $a_{cc}$  position (this is *complete pivoting*). If the row permutation is  $A \to P_l^{-1}A$ , then append  $P_l$  to the right side of the list of P's. (Of course  $P_l = P_l^{-1}$  for order-two permutations.) Similarly, append the column permutation  $Q_l$  to the left side of the list of Q's.

Step 4. For all j with c < j < n and  $a_{cj} \neq 0$ , subtract a multiple of column c from column j to make  $a_{cj} = 0$ . For each of these elementary operations  $A \to AQ_l^{-1}$ , append  $Q_l$  to the left side of the list of Q's.

Step 5. For all i with c < i < m and  $a_{ic} \neq 0$ , subtract a multiple of row c from row i to make  $a_{ic} = 0$ . For each of these elementary operations  $A \to P_l^{-1}A$ , append  $P_l$  to the right side of the list of P's. (If R were not a field, steps 4 and 5 would need to be extended when  $a_{ij}/a_{cc}$  has a non-zero remainder for some  $a_{ij}$  in the active region.)

Step 6. Increment c and go to step 1.

2.1.3. Representing change-of-basis matrices. It is important that we return P and Q as lists of elementary matrices. The products  $P_0P_1P_2\cdots$  and  $\cdots Q_2Q_1Q_0$  are likely to be dense; we could never hold them in RAM, much less compute their inverses. Fortunately, it is easy to work with them as lists. Given a matrix B, compute QB by multiplying B on the left by  $Q_0$ ,  $Q_1$ , and so on. To compute  $Q^{-1}B$ , run through the  $Q_l$  in the opposite order, decreasing l, and multiply B on the left by  $Q_l^{-1}$ . Similar comments apply to the  $P_l$ , and to transposes.

The lists are still too big to fit in RAM, so we store them on disk. We read once through them every time we need to operate with P or Q. We use a text-based data format where each elementary matrix takes up only about 20 characters. Storing a translation matrix, for example, only requires storing the two indices and the value of the off-diagonal entry. Reading the elementary matrices in left-to-right order is straightforward. To read in right-to-left order, we use a pointer that steps backward through the file.

2.1.4. Sizes of the matrices. We will need more precise estimates for the  $n_i = \dim C^i$ . We refer the reader to [AGM02] for the definitions. The  $n_i$  are approximated by sums of terms of the form  $|\mathbf{P}^3(\mathbb{Z}/N\mathbb{Z})|/|\Gamma_{\sigma}|$ . Here  $\mathbf{P}^3 = \mathbf{P}^3(\mathbb{Z}/N\mathbb{Z})$  is projective three-space over the ring  $\mathbb{Z}/N\mathbb{Z}$ , and  $\Gamma_{\sigma}$  are the stabilizer groups of certain basis cells in the well-rounded retract W.

$$n_6 \approx \frac{1}{96} |\mathbf{P}^3|$$

$$n_5 \approx \left(\frac{1}{24} + \frac{1}{24} + \frac{1}{60}\right) |\mathbf{P}^3| = \frac{1}{10} |\mathbf{P}^3|$$

$$n_4 \approx \left(\frac{1}{8} + \frac{1}{6} + \frac{1}{24} + \frac{1}{72}\right) |\mathbf{P}^3| = \frac{25}{72} |\mathbf{P}^3|$$

If N has the prime factorization  $\prod p_i^{e_i}$ , then

$$|\mathbf{P}^{3}| = N^{3} \prod \frac{1 + p_{i} + p_{i}^{2} + p_{i}^{3}}{p_{i}^{3}}.$$

When N is prime, this reduces to the familiar formula  $|\mathbf{P}^3| = 1 + N + N^2 + N^3$ . In general, if we consider the set  $\{p_i\}$  of primes dividing N to be fixed, then  $|\mathbf{P}^3|$  is a constant times  $N^3$ , where the constant depends on the set. In the range of N we consider, up to the low 200's, the largest constant we encounter is 4.04, for  $N = 2 \cdot 3 \cdot 5 \cdot 7 = 210$ . This factor of 4 is why we said that our estimates for the  $n_i$  are a few times larger for composite N than for prime N.

The  $\approx$  symbols arise because the orbits of  $\Gamma_{\sigma}$  in W are generically of size  $|\Gamma_{\sigma}|$  but are occasionally smaller. What is more, we only count the orientable orbits. Experiments with N in the range 40 to 100 suggest that the error in the  $\approx$  is at worst 0.3% for prime N and 0.6% for composite N.

2.2. Computing cohomology. Let  $d^5$  and  $d^4$  be as in Formula 1, with  $n_i = \dim C^i$ . We now describe how we use Sheafhom to compute  $H^5$  of the complex.

First, compute the SNF  $d^5=(?)D_5Q_5$  with  $P_5$  omitted. Let  $\rho_5={\rm rank}\ D_5={\rm rank}\ d^5.$ 

Second, define

$$\eta = Q_5 d^4.$$

Since  $d^*$  is a cochain complex, the topmost  $\rho_5$  rows of  $\eta$  are zero. Delete these rows, still calling the matrix  $\eta$ . Thus  $\eta$  has dimension  $(n_5 - \rho_5) \times n_4$ .

Third, compute the SNF  $\eta = P_{\eta}D_{\eta}(?)$ , with  $Q_{\eta}$  omitted. Let  $\rho_{\eta} = \text{rank } D_{\eta} = \text{rank } \eta$ . Note that rank  $d^4 = \rho_{\eta}$ , since  $d^4$  and  $\eta$  differ only by a change of basis and deleting some zero rows.

We can now report the Betti number  $h_5 = \dim H^5$ :

$$h_5 = n_5 - \rho_5 - \rho_{\eta}$$
.

We need not only the Betti number, though, but an explicit list  $z_1, \ldots, z_{h_5}$  of cocycles in ker  $d^5$  that descend modulo im  $d^4$  to a basis of the cohomology. Let B be the  $(n_5 - \rho_5) \times h_5$  matrix with the identity in the bottom  $h_5 \times h_5$  block and zeroes elsewhere. Compute  $\bar{B} = P_{\eta}B$ . Add to the top of  $\bar{B}$  the  $\rho_5$  rows of zeroes that we deleted from  $\eta$ , still calling it  $\bar{B}$ . Then the columns of  $Q_5^{-1}\bar{B}$  are an appropriate list of cocycles  $z_j$ .

Our Hecke operator algorithm takes a cocycle y and maps it to its Hecke translate, a cocycle y'. For simplicity, assume  $y=z_j$ . The Hecke translate  $z'_j$  is generally not in the span of the  $z_j$ . Rather,  $z'_j=s_{1,j}z_1+\cdots+s_{h_5,j}z_{h_5}+b_j$ , where the  $s_{i,j}\in R$  are scalars and  $b_j\in \operatorname{im} d^4$  is a coboundary. Computing the  $s_{i,j}$  and  $b_j$  is straightforward, since  $Q_5$ ,  $P_\eta$ , and the  $z_j$  are all stored on disk. Ultimately, we express each Hecke operator as the  $h_5\times h_5$  matrix  $(s_{i,j})$  with respect to our cohomology basis.

2.2.1. Co-rank of  $\eta$ . Using  $\eta$  may seem in elegant because it violates the symmetry of a cochain complex. Since the complex is

$$0 \longleftarrow C^6 \stackrel{P_5D_5Q_5}{\longleftarrow} C^5 \stackrel{P_4D_4Q_4}{\longleftarrow} C^4 \longleftarrow \cdots,$$

it is more elegant to compute  $H^5$  using  $Q_5$  and  $P_4$ , which are both  $n_5 \times n_5$  matrices.

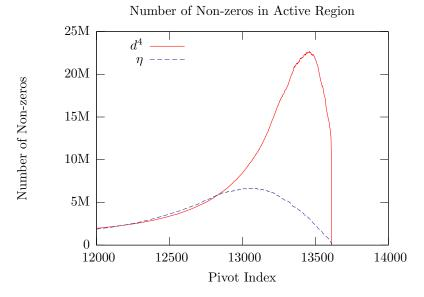


FIGURE 2. Size of the active region during an SNF computation for  $d^4$  and  $\eta$ . Here M denotes million.

However,  $\eta$  has one great virtue: by removing the rows of zeroes from its top, we have dropped its co-rank down to  $h_5$ . We observe that  $h_5$  is never more than 80 for the N we consider, while  $\rho_5$  could reach into the millions. This difference is what allows disk HNF to succeed.

Let us give more precise estimates. The Betti number  $h_6 = \dim H^6$  equals  $n_6 - \rho_5$  since our chain complex has only 0's after degree 6. We observe  $h_6$  is never more than about 40 in our range of N. Thus  $\rho_5 \approx N^3/96 - 40$ . Estimating  $h_5$  as 80, the rank  $\rho_{\eta} = \rho_4 \approx N^3/10 - (N^3/96 - 40) - 80$ . Both 40 and 80 are negligible for large N, so  $\rho_{\eta} \approx (1/10 - 1/96)N^3 = 43/480N^3$ . For  $\eta$ , the co-rank is again about 80, meaning the number of entries in  $\eta$ 's echelon form is (co-rank) · (rank)  $\approx 80 \cdot \rho_{\eta} = 80 \cdot (43/480)N^3 \approx 7N^3$ . But the number of entries in  $d^4$ 's echelon form is  $\approx (n_5 - \rho_4)\rho_4 \approx ((1/10)N^3 - (43/480)N^3) \cdot ((43/480)N^3) = (1/96)(43/480)N^6 \approx 0.0009N^6$ . At  $N \approx 200$ , the latter is  $\approx 7500N^3$ . In other words, the echelon form of  $d^4$  has about 1000 times more entries than the echelon form of  $\eta$  when N is near 200.

This analysis was for Gaussian elimination, not SNF. When we compute the SNF of matrices of large co-rank, we observe the same behavior empirically. Figure 2 compares the fill-in for the SNF computations of  $d^4$  and  $\eta$  at the same level N=53. Both matrices have 52766 columns and rank 13614. The example uses Markowitz only, not disk HNF. We show only the pivot indices  $c \geq 12000$ , since the graphs look the same to the left of that point. The fill-in for  $d^4$  is clearly the worse of the two, with a peak over three times higher than for  $\eta$ . In general, the SNF algorithm displays "catastrophic cancellation": the number of non-zeroes in the active region tends to grow rapidly until almost the end of the algorithm, when the number decreases sharply to zero. Catastrophic cancellation begins for  $d^4$  at row 13464 and for  $\eta$  at about row 13084.

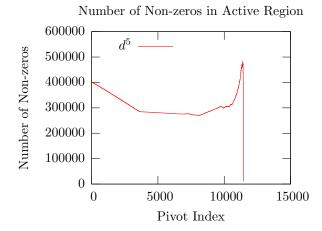


FIGURE 3. Size of the active region during an SNF computation for  $d^5$ .

The fill-in for our smaller matrix  $d^5$  is harder to predict. There are many columns with only one or two entries. These allow Markowitz to reduce the matrix with no fill-in at all, at least in the initial stages. Later, the number of non-zeroes grows rapidly as for  $d^4$ , with an even more precipitous cancellation at the end. Figure 3 gives the example for level N=103.

2.3. Implementation. Sheafhom 2.2 is written in Common Lisp, which is the ideal language for it in many ways. Common Lisp source code compiles to very efficient machine code; carefully-written Lisp is as fast as C++ [Gat00]. Yet writing high-level code in Lisp is easier than in C or C++. Like its inheritor Python, Lisp has an outer real-eval-print loop that promotes high-level thinking and rapid development. Type safety is built in. Lisp's object-oriented package CLOS is the most flexible of any language's. Arbitrary-precision integers and rationals are part of the language standard and can be very fast.

SHEAFHOM 2.1 and 2.2 were developed with Allegro Common Lisp (ACL) from Franz, Inc. Under Linux we use the free implementation Steel Bank Common Lisp (SBCL). SHEAFHOM 2.0 was developed in Java. SHEAFHOM 1.x was developed in Carnegie-Mellon University Common Lisp (CMUCL), the parent of SBCL. All the Lisps mentioned here produce high-quality compiled code.

Sheafhom 1.x was restricted to  $R = \mathbb{Q}$ , but had general support for the derived category of complexes of sheaves over cell complexes. It was also ported to Macaulay 2 [GS].

- 2.3.1. Overview of data structures. Any sparse matrix package uses data structures that store only the non-zero entries. Sheafhom stores a sparse matrix as an array of sparse vectors representing the columns. A sparse vector is a linked list of non-zero sparse elements. A sparse element represents an ordered pair (i, v) with  $i \in \mathbb{N}$ ,  $v \in R$ . When this sparse element occurs in column j, it means the i, j entry of the matrix has non-zero value v. The rest of (2.3) gives further details.
- 2.3.2. Testing platforms. To explain the test data we will present later, we give some details about the two machines we use most. Portland, our Windows machine, is a

laptop with a 1.30 GHz Celeron M processor and 992 MB of RAM, running ACL 8.1 under Windows XP 2002. Athens, our Linux machine, is a 64-bit laptop with a 2.20 GHz Intel Core2 Duo processor and 3.9 GB of RAM, running SBCL 1.0.12 under Linux 2.6 (Ubuntu 8).

2.3.3. Implementation of sparse elements. For general rings R, Sheafhom implements the indices  $i \in \mathbb{N}$  and values  $v \in R$  as objects. They are allocated on the heap, and contain type information needed to use them in an object-oriented way. For these rings, we store (i,v) as a pair of pointers to i and to v. The pair of pointers is a native data structure in Lisp, the cons, the fundamental building block for linked lists and tree structures.

The cons implementation is convenient, but, as in all languages, the indirection carries a penalty in efficiency. Lisp may store the numbers on a different memory page from the conses themselves, forcing the machine to flip back and forth between pages.

When  $R = \mathbb{F}_p$ , we implement sparse elements more efficiently. We typically use primes p a little less than  $2^{15}$ , so that sums and products in [0,p) can be computed in a 32-bit integer before reducing mod p. Let k be the smallest integer such that  $p < 2^k$ . (For our favorite prime 12379, k = 14.) Each  $v \in \mathbb{F}_p$  fits in k bits. We would like to pack (i,v) into a single 32-bit integer, but we cannot. With k = 14, say, there would only be 18 bits left for the index, and we need a larger range of indices than  $2^{18} \approx 10^6$ . Therefore, on a 32-bit machine, we pack (i,v) into an arbitrary-precision integer, but arrange things so the integer will fit into 32 bits at the critical stages of the computation. Let M be an upper bound on the number of rows in the matrix. We store (i,v) as the integer

$$(4) (M-i-1)\cdot 2^k + v.$$

Near the end of a computation, when space is critical, i will be close to M. Hence M-i-1 will be small and Formula 4 will fit in 32 bits.

On a 64-bit machine, we store (i, v) even more simply as

$$(5) i \cdot 2^k + v.$$

For us, this never exceeds a 64-bit integer. When k=14, for instance, it would exceed it only if  $i>2^{64-14}=2^{50}\approx 10^{15}$ , whereas our largest m are around  $10^6$  or  $10^7$ . By declaring the sparse element to be a 64-bit integer throughout the program, we avoid the separate heap allocations for i and v, the pair of pointers holding i and v, and the object-oriented indirection.

In all of Sheafhom's implementations of sparse elements, operations in the ring R really operate on the sparse elements. For instance, the sum of  $(i_1, v_1)$  and  $(i_2, v_2)$  is a new sparse element with value  $v_1 + v_2 \in R$  and with some i determined by the context, typically  $i = i_1$ .

2.3.4. Implementation of sparse vectors and matrices. Sheafhom's sparse matrix data structure is an array of sparse vectors giving the columns, together with arrays of the row lengths  $r_i$  and column lengths  $c_j$  used for Markowitz. Sheafhom implements a sparse vector as a singly linked list of sparse elements, sorted by increasing index i. The backbone of the linked list (as opposed to the sparse elements it holds) is again built from conses. Implementing vectors as a linked list is flexible, compared to constantly allocating and reallocating arrays in C. Lists grow in size

as fill-in occurs, and shrink as entries cancel each other out. As they shrink, the memory is reclaimed by the garbage collector.

SHEAFHOM includes a macro with-splicer as a mini-language for surgery on lists. with-splicer iterates down a list and offers read, insert, modify and delete operations for individual elements, plus splicing commands to add and remove larger chunks. We allocate as few new backbone conses as possible.

Implementing sparse vectors as singly-linked lists is flexible, as we have said, but it involves the usual risks because accessing a single element might take time linear in the length of the list. We can avoid this trap with a little care. To find the sum  $\mathbf{x} + \mathbf{y}$  of sparse vectors  $\mathbf{x}$  and  $\mathbf{y}$ , for example, we run through the vectors in parallel and accumulate the sum as we go. Similar comments apply to scalar multiplication, subtraction, and the dot product.

One place we might encounter quadratic behavior is step 5 of the SNF algorithm (2.1.2). If the pivot row and column have  $r_i$  and  $c_j$  entries respectively, a direct approach would require  $(r_i - 1)(c_j - 1)$  operations, each linear in the length of the column. The trick here is simply to put step 4 before step 5. Step 4 handles the column operations linearly as in the previous paragraph, and step 5 then has  $r_i = 1$ .

Another likely place for slow behavior is multiplying a sparse matrix B on the left by an elementary matrix. This includes the important computation of  $\eta$  (Equation 3). An elementary operation with rows i and j might involve a linear sweep down  $r_i + r_j$  columns. We handle this situation by taking the transpose of B, multiplying on the right by the transposes of the elementary matrices, and taking a final transpose to put everything back at the end. The transpose of B takes time linear in the number of entries, which for a sparse matrix is small by definition.

- 2.3.5. Comparison of sparse element implementations. Table 1 shows a test of speed and space requirements for the three implementations of sparse elements over  $\mathbb{F}_{12379}$  on our Linux machine. We timed the SNF computation for the  $d^4$  matrix for level N=53, the matrix of Figure 2. The matrix is  $15218\times52766$ . We used only the Markowitz portion of (2.1.2), no disk HNF. Since we were on a 64-bit machine, each sparse element in Formula (5) takes 8 bytes. Formula (4) has about the same space requirement, especially towards the end of a computation when i is close to M. The (i, v) representation requires 8 bytes for each of i and v, plus 16 bytes for the cons itself, for a total of 32 bytes. To all these figures we must add 16 bytes for the cons in the backbone of the sparse vector that holds the sparse element.
- 2.3.6. Overall speed and space requirements. To summarize, our implementations of sparse elements are optimized for both space and speed, and our sparse vector and matrix algorithms avoid speed traps leading to quadratic time unnecessarily. On the other hand, at the higher layers of the algorithm, we sacrifice speed, minimizing fillin at all costs. For instance, we mentioned in (2.1.1) that we do a full Markowitz scan at each pivot step. This takes about one third of the total time for the algorithm until we switch to disk HNF.

The largest matrix we have handled so far has size 845, 712  $\times$  3, 277, 686. This is the  $\eta$  matrix for level N=211. It has close to 20 million entries. We carried out the computation on our Linux machine, using the implementation of  $\mathbb{F}_{12379}$  in Formula 5. The sizes of  $d^5$  and  $d^4$  are 98, 351  $\times$  944, 046 and 944, 046  $\times$  3, 277, 686,

respectively. We reduced  $d^5$  using only the Markowitz portion of (2.1.2), with no disk HNF. We reduced  $\eta$  using both Markowitz and disk HNF, switching when the active region had  $\tau$  equal to about 116 million non-zeroes. Converting  $d^4$  to  $\eta$  as in (3) took significant time by itself, since it called for over three million elementary column operations on the transpose of  $d^4$ . How the running time broke down is shown in Table 2.

It is interesting to compare our running times with those in [DEVGU07]. They compute for  $GL_7(\mathbb{Z})$  at level N=1, while we do  $SL_4(\mathbb{Z})$  at N=211. The number of non-zero entries is roughly comparable, 37 million versus 20 million. Both computations took about one month. They computed mod p for several p, but used 50 processors; we did one p on one processor. We find ourselves joking that

$$GL_7 = GL_4 + 211^3.$$

Recall that  $\tau$  is the maximum number of non-zeroes allowed in the active region before switching from Markowitz to disk HNF. Table 3 shows the largest  $\tau$  we have used successfully. They depend on the chosen implementation of sparse elements, as well as on the operating system and version of Lisp. A + means we have relatively little data for this combination of parameters, and  $\tau$  could likely go higher than shown. Values without a + represent a reasonable maximum, determined by long experience and many out-of-memory crashes. The number of bytes is computed as in (2.3.5) for our Linux machine. On our Windows machine, a 32-bit integer counts 4 bytes, a cons 8 bytes.

implementation	total time	space per entry
(i, v) as a cons	$2768  \mathrm{sec}$	48 bytes
Formula 4	$1385  \mathrm{sec}$	24 bytes
Formula 5	$784  \mathrm{sec}$	24 bytes

Table 1. Comparison of sparse element implementations.

SNF of $d^5$	$\frac{1}{4}$ day
converting $d^4$ to $\eta$	$\frac{1}{5}\frac{1}{2}$ days
SNF of $\eta$ , Markowitz portion	$1\overline{2}$ days
SNF of $\eta$ , disk HNF portion	13 days

Table 2. Overall speed for level N = 211.

machine and RAM	implementation	$largest \tau$	space per entry	total space
Windows 1GB	(i, v) as a cons	30M	24	720MB
Windows 1GB	(4)	22M+	12	264MB+
Linux 4GB	(4)	42M+	24	1.0GB+
Linux 4GB	(5)	148M	24	3.55GB

Table 3. Maximum number of non-zeroes allowed in the active region.

2.3.7. Real-time display of sparsity patterns. Sheafhom can display a movie showing in real time how a matrix's non-zeroes change under one of our algorithms. Figure 4 is a snapshot of one frame of the movie. Each pixel represents a  $3\times 3$  submatrix, and is dark or light in proportion to how many of the nine entries in the submatrix are non-zero. The graphics module is written in Linj [Lei07], a Lisp-like language created by António Leitão. Linj works by using a translator program to turn Linj source code into highly readable Java source code, which is compiled with a standard Java compiler, then run like any Java program.

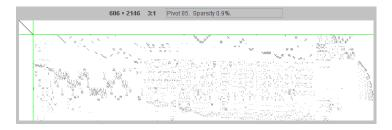


FIGURE 4. A snapshot of the sparsity pattern during an SNF computation.

2.3.8. Other approaches. We mention a few more sparse matrix techniques that appear in the literature.

Many scientific applications involve sparse matrices with a pattern, such as tridiagonal or banded diagonal. The matrices in this paper have no recognizable sparsity pattern. A matrix coming from a d-dimensional topological space would have a pattern in d dimensions, but not when flattened into a two-dimensional table of rows and columns.

The RSA challenge matrices described in [PS92] had some special properties. The columns on the left were very sparse, and could be used to clean out the somewhat denser columns on the right. Rows and columns with only two entries gave an even quicker reduction step [LO91]. The [DEVGU07] matrices had many rows with only one entry [DEVGU07, 2.6.4], a result of cancellation at the low level N=1. By and large, our matrices do not have these properties. The sparsity is almost entirely uniform. The  $d^5$  have a substantial fraction of columns with one or two entries, but not  $d^4$ .

Block-triangularization is another well-established technique for sparse matrices. Given an  $m \times n$  matrix A, we look for permutation matrices  $P_b$  and  $Q_b$  so that  $B = P_b A Q_b$  is block upper-triangular: it has square blocks down the diagonal and nothing but zeroes below the blocks. The matrix can then be reduced one block at a time, either to HNF or SNF. The upper-triangular part can be handled directly by back-solving. Since we only permute the matrix entries, there is no fill-in and no integer explosion. Assume for the moment that A is square and of full rank, and that after a row permutation the diagonal  $a_{ii}$  is all non-zero. For such A, the block-triangular form is unique, and the way to find it is well known [DER89, Ch. 6]. When A is not of full rank, the block decomposition is generalized to the Dulmage-Mendelsohn decomposition, which is roughly upper-triangular [Dav06, (8.4)]. In our case, A is a fraction of a percent away from full rank and from having non-zeroes down the diagonal; for square A of this type, finding the Dulmage-Mendelsohn decomposition takes about the same time and

space resources as block decomposition. So far these algorithms are polynomial time. A new idea is needed, however, when A is not square but rectangular, as it is for us. One can find the Dulmage-Mendelsohn decomposition of the left-hand  $m \times m$  square, then swap in columns from the wide section on the right in a way that shrinks the left-hand diagonal blocks. Deciding which columns to swap is in general an NP-hard problem. The third author has found good decompositions of some rectangular A using a heuristic for which columns to swap in. One iterates the procedure "do Dulmage-Mendelsohn, then swap in columns" many times. We defer the details to a future paper.

#### 3. Eisenstein Cohomology and Paramodular forms

In this section we provide the necessary background to state Conjectures 1 and 2 and explain our computational results in Section 4.

3.1. Hecke eigenclasses and Galois representations. We will describe some classes appearing in  $H^5(\Gamma_0(N); \mathbb{C})$  in terms of the Galois representations conjecturally attached to them. Thus we begin by recalling what this means [AGM08].

Let  $\xi \in H^5(\Gamma_0(N); \mathbb{C})$  be a Hecke eigenclass. In other words,  $\xi$  is an eigenvector for certain operators

$$T(l,k): H^5(\Gamma_0(N); \mathbb{C}) \to H^5(\Gamma_0(N); \mathbb{C}),$$

where k = 1, 2, 3 and l is a prime not dividing N. These operators correspond to the double cosets  $\Gamma_0(N)D(l,k)\Gamma_0(N)$ , where D(l,k) is the diagonal matrix with 4-k ones followed by k l's. (One can also define analogues of the operators  $U_l$  for  $l \mid N$ , although we do not consider them in this paper.) Suppose the eigenvalue of T(l,k) on  $\xi$  is a(l,k). We define the Hecke polynomial  $H(\xi)$  of  $\xi$  by

(6) 
$$H(\xi) = \sum_{k} (-1)^{k} l^{k(k-1)/2} a(l,k) T^{k} \in \mathbb{C}[T].$$

Now we consider the Galois side. Let  $\operatorname{Gal}(\bar{\mathbb{Q}}/\mathbb{Q})$  be the absolute Galois group of  $\mathbb{Q}$ . Let  $\rho \colon \operatorname{Gal}(\bar{\mathbb{Q}}/\mathbb{Q}) \to \operatorname{GL}_n(\bar{\mathbb{Q}}_p)$  be a continuous semisimple Galois representation unramified outside pN. Fix an isomorphism  $\varphi \colon \mathbb{C} \to \bar{\mathbb{Q}}_p$ . Then we say the eigenclass  $\xi$  is attached to  $\rho$  if for all l not dividing pN we have

$$\varphi(H(\xi)) = \det(1 - \rho(\operatorname{Frob}_l)T),$$

where  $\operatorname{Frob}_l \subset \operatorname{Gal}(\overline{\mathbb{Q}}/\mathbb{Q})$  is the Frobenius conjugacy class over l. Let  $\varepsilon$  be the p-adic cyclotomic character, so that  $\varepsilon(\operatorname{Frob}_l) = l$  for any prime l coprime to p. We denote the trivial representation by i.

3.2. **Eisenstein cohomology.** Let  $X = \mathrm{SL}_4(\mathbb{R})/\mathrm{SO}(4)$  be the global symmetric space, and let  $X^{\mathrm{BS}}$  be the partial compactification constructed by Borel and Serre [BS73]. The quotient  $Y := \Gamma_0(N) \backslash X$  is an orbifold, and the quotient  $Y^{\mathrm{BS}} := \Gamma_0(N) \backslash X^{\mathrm{BS}}$  is a compact orbifold with corners. We have

$$H^*(\Gamma_0(N); \mathbb{C}) \simeq H^*(Y; \mathbb{C}) \simeq H^*(Y^{\mathrm{BS}}; \mathbb{C}).$$

Let  $\partial Y^{\mathrm{BS}} = Y^{\mathrm{BS}} \smallsetminus Y$ . The Hecke operators act on the cohomology of the boundary  $H^*(\partial Y^{\mathrm{BS}}; \mathbb{C})$ , and the inclusion of the boundary  $\iota \colon \partial Y^{\mathrm{BS}} \to Y^{\mathrm{BS}}$  induces a map on cohomology  $\iota^* \colon H^*(Y^{\mathrm{BS}}; \mathbb{C}) \to H^*(\partial Y^{\mathrm{BS}}; \mathbb{C})$  compatible with the Hecke action. The kernel  $H_!^*(Y^{\mathrm{BS}}; \mathbb{C})$  of  $\iota^*$  is called the *interior cohomology*; it equals the image of the cohomology with compact supports. The goal of Eisenstein cohomology

is to use Eisenstein series and cohomology classes on the boundary to construct a Hecke-equivariant section  $s \colon H^*(\partial Y^{\mathrm{BS}}; \mathbb{C}) \to H^*(Y^{\mathrm{BS}}; \mathbb{C})$  mapping onto a complement  $H^*_{\mathrm{Eis}}(Y^{\mathrm{BS}}; \mathbb{C})$  of the interior cohomology in the full cohomology. We call classes in the image of s Eisenstein classes. (In general, residues of Eisenstein series can give interior, noncuspidal cohomology classes, with infinity type a Speh representation, but as noted in [AGM02], these do not contribute to degree 5.)

3.3. Paramodular forms. We now give some background on Siegel modular forms. We will skip the basic definitions, which can be found in many places (e.g. [vdG08]), and instead emphasize paramodular forms. Since our main application is cohomology of subgroups of  $SL_4(\mathbb{Z})$ , we will focus on  $Sp_4$ .

Let K(N) be the subgroup of  $\mathrm{Sp}_4(\mathbb{Q})$  consisting of all matrices of the form

The group K(N) is called the paramodular group. It contains as a subgroup the standard congruence subgroup  $\Gamma'_0(N)$  modeled on the Klingen parabolic; that is,  $\Gamma'_0(N) \subset \operatorname{Sp}_4(\mathbb{Z})$  is the intersection  $K(N) \cap \operatorname{Sp}_4(\mathbb{Z})$ . Paramodular forms are Siegel modular forms that are modular with respect to K(N). Clearly such forms are also modular with respect to  $\Gamma'_0(N)$ , although modular forms on the latter are not necessarily paramodular. Note also that in the embedding  $i : \operatorname{Sp}_4(\mathbb{Z}) \to \operatorname{SL}_4(\mathbb{Z})$ , we have  $i(\Gamma'_0(N)) = i(\operatorname{Sp}_4(\mathbb{Z})) \cap \operatorname{SL}_4(\mathbb{Z})$ .

The paramodular forms of interest to us are those of prime level N and weight 3; we denote the complex vector space of such forms by  $P_3(N)$ . One can show that  $P_3(N)$  consists entirely of cuspforms, i.e. there are no weight 3 paramodular Eisenstein series. Recently T. Ibukiayama [Ibu07] proved a general dimension formula for  $P_3(N)$ :

**Theorem 1.** [Ibu07, Theorem 2.1] Let N be prime and let  $\kappa(a)$  be the Kronecker symbol  $(\frac{a}{N})$ . Define functions  $f, g: \mathbb{Z} \to \mathbb{Q}$  by

$$f(N) = \begin{cases} 2/5 & \text{if } N \equiv 2, 3 \mod 5, \\ 1/5 & \text{if } N = 5, \\ 0 & \text{otherwise,} \end{cases}$$

and

$$g(N) = \begin{cases} 1/6 & \text{if } N \equiv 5 \bmod 12, \\ 0 & \text{otherwise.} \end{cases}$$

We have  $\dim P_3(2) = \dim P_3(3) = 0$ . For  $N \geq 5$ , we have

$$\dim P_3(N) = (N^2 - 1)/2880$$

$$+ (N+1)(1-\kappa(-1))/64 + 5(N-1)(1+\kappa(-1))/192$$

$$+ (N+1)(1-\kappa(-3))/72 + (N-1)(1+\kappa(-3))/36$$

$$+ (1-\kappa(2))/8 + f(N) + g(N) - 1.$$

For any N, the space of weight k paramodular forms contains a distinguished subspace  $P_3^{\rm G}(N)$  originally constructed by Gritsenko [Gri95]. This space is defined by a lift from the space  $J_{k,N}^{\rm cusp}$  of cuspidal  $Jacobi\ forms$  of weight k and index N

to  $P_3(N)$ . We will not define Jacobi forms here, and instead refer the reader to [EZ80] for background. For our purposes, we will only need to know the dimension  $\dim P_3^{\rm G}(N) = \dim J_{3,N}^{\rm cusp}$ . Formulas for the dimensions of spaces of Jacobi forms can be found in [EZ80, pp. 121, 131-132]; the following reformulation is due to N. Skoruppa:

Theorem 2. We have

(7) 
$$\dim J_{3,N}^{cusp} = \sum_{j=1}^{m-1} s(k+2j-1) - \left\lfloor \frac{j^2}{4m} \right\rfloor,$$

where s(k) is the dimension of the space of cuspidal elliptic modular forms of full level and weight k.

Let  $P_3^{nG}(N)$  be the Hecke complement in  $P_3(N)$  of the subspace  $P_3^{G}(N)$  of Gritsenko lifts. The dimension of this space is easily determined by Theorems 1 and 2

We conclude our discussion of paramodular forms by defining the Hecke polynomial attached to an eigenform. More details can be found in [PY09]. Let l be a prime not dividing N. Then associated to l there are two Hecke operators  $T_l$  and  $T_{l^2}$ . For an eigenform  $h \in P_3(N)$  we denote the corresponding eigenvalues by  $\delta_l$ ,  $\delta_{l^2}$ :

$$T_l h = \delta_l h$$
,  $T_{l^2} h = \delta_{l^2} h$ .

We define the Hecke polynomial attached to h by

(8) 
$$H_{\rm Sp}(h) = 1 - \delta_l T + (\delta_l^2 - \delta_{l^2} - l^2) T^2 - \delta_l l^3 T^3 + l^6 T^4.$$

This polynomial is essentially the local factor at l attached to the spinor L-function for h.

# 4. Conjectures and computational results

In this section we present two conjectures on the structure of  $H^5(\Gamma_0(N); \mathbb{C})$  for N prime, and conclude by describing our computational evidence for them.

- 4.1. **Notation.** We begin by fixing notation for the different constituents of the cohomology.
  - Weight two holomorphic modular forms: Let  $\sigma_2$  be the Galois representation attached to a holomorphic weight 2 newform f of level N with trivial Nebentypus. Let  $\alpha$  be the eigenvalue of the classical Hecke operator  $T_l$  on f. Let  $\text{IIa}(\sigma_2)$  and  $\text{IIb}(\sigma_2)$  be the Galois representations in the first two rows of Table 5 (see p. 21).
  - Weight four holomorphic modular forms: Let  $\sigma_4$  be the Galois representation attached to a holomorphic weight 4 newform f of level N with trivial Nebentypus. Let  $\beta$  be the eigenvalue of the classical Hecke operator  $T_l$  on f. Let  $IV(\sigma_4)$  be the Galois representation in the third row of Table 5.
  - Cuspidal cohomology classes from subgroups of  $\operatorname{SL}_3(\mathbb{Z})$ : Let  $\tau$  be the Galois representation conjecturally attached to a pair of nonselfdual cuspidal cohomology classes  $\eta, \eta' \in H^3(\Gamma_0^*(N); \mathbb{C})$ , where  $\Gamma_0^*(N) \subset \operatorname{SL}_3(\mathbb{Z})$  is the congruence subgroup with bottom row congruent to (0,0,\*) modulo N. Let  $\gamma$  be the eigenvalue of the Hecke operator  $T_{l,1}$  on  $\eta$ , and let  $\gamma'$  be its complex conjugate. Let  $\operatorname{IIIa}(\tau)$  and  $\operatorname{IIIb}(\tau)$  be the Galois representations in the last two rows of Table 5.

If f is a weight 2 or weight 4 eigenform as above, or a weight 3 paramodular eigenform, we denote by  $d_f$  the degree of the extension of  $\mathbb Q$  generated by the Hecke eigenvalues of f. We say that two eigenforms f, g are Galois conjugate if there is an automorphism  $\sigma \in \operatorname{Gal}(\overline{\mathbb Q}/\mathbb Q)$  such that the Hecke eigenvalues of f are taken into those of g by  $\sigma$ . We say f, g are equivalent if g is a  $\mathbb Q$ -linear combination of f and its Galois conjugates. We extend these notions in the obvious way to eigenclasses  $g \in H^3(\Gamma_0^*(N); \mathbb C)$ .

For any modular form of weight k with Fourier expansion  $f(z) = \sum_n a_n e^{2\pi i n z}$ , let L(s, f) be the Dirichlet series  $\sum_n a_n / n^s$ . The series L(s, f) can be completed to a function  $\Lambda(s, f)$  satisfying a functional equation of the shape  $s \to k - s$ .

# 4.2. Eisenstein cohomology.

**Conjecture 1.** Let N be prime. Then the cohomology group  $H^5(\Gamma_0(N); \mathbb{C})$  contains the following Eisenstein subspaces:

- (1) For each equivalence class of weight two holomorphic newforms of level N, choose a representative f with associated Galois representation σ<sub>2</sub>. Then there are two d<sub>f</sub>-dimensional subspaces in the cohomology, one attached to the Galois representation IIa(σ<sub>2</sub>), and the other to the Galois representation IIb(σ<sub>2</sub>).
- (2) For each equivalence class of weight four holomorphic newforms of level N, choose a representative f with associated Galois representation  $\sigma_4$ . Then if the central special value  $\Lambda(2, f)$  vanishes, there is a  $d_f$ -dimensional subspace in the cohomology attached to the Galois representation  $IV(\sigma_4)$ .
- (3) For each equivalence class of nonselfdual cuspidal cohomology classes in  $H^3(\Gamma_0^*(p);\mathbb{C})$ ,  $\Gamma_0^*(p) \subset SL_3(\mathbb{Z})$ , choose a representative  $\eta$  and let  $\tau$  be the conjecturally associated Galois representation. Then there are two  $d_{\eta}$ -dimensional subspaces, one attached to the Galois representation  $IIIa(\tau)$ , and the other to the Galois representation  $IIIb(\tau)$ .

Furthermore, for N prime this is a complete description of the Eisenstein subspace of  $H^5(\Gamma_0(N); \mathbb{C})$ .

In our earlier paper [AGM08], we also gave a conjecture about some Eisenstein subspaces of  $H^5$ . In fact, for weight 2 modular forms and for  $SL_3$ -cuspidal cohomology, there is no difference between [AGM08, Conjecture 1] and the conjecture here. The new part is in the contribution of the weight 4 modular forms. In [AGM08], our data was only sufficient to suggest that the weight 4 forms f appearing were those whose completed L-functions  $\Lambda(s,f)$  have a minus sign in their functional equations. Certainly this contains the subspace of forms whose central special value vanishes, but there are additional forms that also contribute (cf. Example 1 below).

Because of our extensive computations, we feel confident that Conjecture 1 completely describes the Eisenstein subspace for prime level. However, Conjecture 1 is not true for composite N, as already remarked in the paragraph after [AGM08, Example 1].

## 4.3. Paramodular forms.

**Conjecture 2.** For N prime, choose an equivalence class of eigenforms in  $P_3^{nG}(N)$ , and let h be a representative. Let  $d_h$  be the degree of the extension of  $\mathbb{Q}$  generated by the eigenvalues of h. Then the cuspidal cohomology  $H^5_{cusp}(\Gamma_0(N);\mathbb{C})$  contains a

 $2d_h$ -dimensional subspace of Hecke eigenclasses. If  $\xi$  is a class in this eigenspace, then the Hecke polynomial (6) of  $\xi$  agrees with that of h from (8):

$$H(\xi) = H_{\rm Sp}(h).$$

**Remark 1.** This equality means that  $\xi$  is the functorial lift of h with respect to the natural inclusion of L-groups:  ${}^L\mathrm{GSp}_4 \to {}^L\mathrm{GL}_4$ .

4.4. Computational results. These are listed in Table 4, which shows our computed Betti numbers and the dimensions of the constituents of the cohomology predicted by Conjectures 1 and 2. For levels  $\leq 101$ , we checked that the Hecke polynomial for l=2 is correct.

Example 1. We consider the case N=127. There are two weight 2 eigenforms, with Hecke eigenvalues defining respectively a cubic and a septic field. There are three weight 4 eigenforms, with Hecke eigenvalues defining fields of degrees 1, 13, and 17. The degree 13 eigenform has minus sign in the functional equation of its L-function, which means its central special value vanishes. However, there is also another vanishing at this level: the rational eigenform also has vanishing central special value, vanishing that is not forced by the sign of the functional equation. Thus together these modular forms account for a  $2 \times 10 + 14 = 34$  dimensional subspace of  $H^5(\Gamma_0(N); \mathbb{C})$ .

For the rest of the cohomology, we must consider  $SL_3$  and paramodular contributions. There is no cuspidal cohomology for  $\Gamma_0^*(127) \subset SL_3(\mathbb{Z})$ . The space of non-Gritsenko lifts has dimension 3. Thus we see an additional 6-dimensional subspace of  $H^5$  coming from these Siegel modular forms, which means dim  $H^5(\Gamma_0(127);\mathbb{C}) \geq 40$ . Indeed our computations indicate that this Betti number equals 40.

#### References

[AGM02] Avner Ash, Paul E. Gunnells, and Mark McConnell, Cohomology of congruence subgroups of  $SL_4(\mathbb{Z})$ , J. Number Theory **94** (2002), no. 1, 181–212.

[AGM08]  $\longrightarrow$ , Cohomology of congruence subgroups of SL(4,  $\mathbb{Z}$ ). II, J. Number Theory 128 (2008), no. 8, 2263–2274.

[Ash92] Avner Ash, Galois representations attached to mod p cohomology of GL(n, Z), Duke Math. J. 65 (1992), no. 2, 235–255.

[BCP97] Wieb Bosma, John Cannon, and Catherine Playoust, The Magma algebra system. I. The user language, J. Symbolic Comput. 24 (1997), no. 3-4, 235–265, Computational algebra and number theory (London, 1993).

[BS73] A. Borel and J.-P. Serre, Corners and arithmetic groups, Comm. Math. Helv. 48 (1973), 436–491.

[Coh93] Henri Cohen, A course in computational algebraic number theory, Graduate Texts in Mathematics, vol. 138, Springer-Verlag, Berlin, 1993.

[Dav06] Timothy A. Davis, Direct methods for sparse linear systems, Fundamentals of Algorithms, vol. 2, Society for Industrial and Applied Mathematics (SIAM), Philadelphia, PA, 2006.

[DER89] I. S. Duff, A. M. Erisman, and J. K. Reid, Direct methods for sparse matrices, second ed., Monographs on Numerical Analysis, The Clarendon Press Oxford University Press, New York, 1989, Oxford Science Publications.

[DEVGU07] Jean-Guillaume Dumas, Philippe Elbaz-Vincent, Pascal Giorgi, and Anna Urbańska, Parallel computation of the rank of large sparse matrices from algebraic K-theory, PASCO'07, ACM, New York, 2007, pp. 43–52.

[DSV01] Jean-Guillaume Dumas, B. David Saunders, and Gilles Villard, On efficient sparse integer matrix Smith normal form computations, J. Symbolic Comput. 32 (2001), no. 1-2, 71–99, Computer algebra and mechanized reasoning (St. Andrews, 2000).

Level	$S_2(N)$	$S_4(N)_0$	$SL_3$	$P_3^{\mathrm{nG}}(N)$	$H^5(\Gamma_0(N);\mathbb{C})$
83	7	7	0	0	21
89	7	8	2	1	28
97	7	11	0	2	29
101	8	9	0	2	29
103	8	10	0	2	30
107	9	10	0	0	28
109	8	12	0	3	34
113	9	12	0	1	32
127	10	14	0	3	40
131	11	11	0	2	37
137	11	15	0	2	41
139	11	14	0	4	44
149	12	15	0	4	47
151	12	15	0	5	49
157	12	18	0	7	56
163	13	19	0	4	53
167	14	15	0	4	51
173	14	18	0	6	58
179	15	17	0	4	55
181	14	20	0	10	68
191	16	17	0	6	61
193	15	23	0	10	73
197	16	22	0	7	68
199	16	20	0	10	72
211	17	23	0	10	77

TABLE 4. Betti numbers and constituents of Conjectures 1 and 2. The entries are the dimensions of the spaces in the headings, which are as follows: (i)  $S_2(N)$  denotes weight 2 cuspidal modular forms of level N and trivial character, (ii)  $S_4(N)_0$  denotes weight 4 modular forms of level N, trivial character, and with vanishing central special value, (iii)  $\operatorname{SL}_3$  denotes the cuspidal cohomology of the congruence subgroup  $\Gamma_0^*(N) \subset \operatorname{SL}_3(\mathbb{Z})$ , and (iv)  $P_3^{\operatorname{nG}}(N)$  denotes weight 3 paramodular forms of level N that are not Gritsenko lifts. In all cases  $2 \times (\operatorname{second} + \operatorname{fourth} + \operatorname{fifth}) + \operatorname{third}$  equals the dimension of  $H^5(\Gamma_0(N); \mathbb{C})$ .

[EZ80] M. Eichler and D. Zagier, Jacobi forms, Birkhäuser, 1980.

[Gat00] Erann Gat, Lisp as an alternative to Java, Intelligence 11 (2000), no. 4, 21-24, www.flownet.com/gat/papers/lisp-java.pdf.

[Gri95] Valeri Gritsenko, Arithmetical lifting and its applications, Number theory (Paris, 1992–1993), London Math. Soc. Lecture Note Ser., vol. 215, Cambridge Univ. Press, Cambridge, 1995, pp. 103–126.

[GS] Dan Grayson and Mike Stillman, Macaulay 2 software package, www.math.uiuc.edu/Macaulay2.

[GVL96] Gene H. Golub and Charles F. Van Loan, Matrix computations, third ed., Johns Hopkins Studies in the Mathematical Sciences, Johns Hopkins University Press, Baltimore, MD, 1996.

IIa	$\sigma_2 \oplus \varepsilon^2 \oplus \varepsilon^3$	$(1-l^2T)(1-l^3T)(1-\alpha T+lT^2)$
IIb	$i \oplus \varepsilon^2 \sigma_2 \oplus \varepsilon$	$(1-T)(1-lT)(1-l^2\alpha T + l^5T^2)$
IV	$\sigma_4 \oplus \varepsilon \oplus \varepsilon^2$	$(1-lT)(1-l^2T)(1-\beta T+l^3T^2)$
IIIa	$ au \oplus \varepsilon^3$	$(1-l^3T)(1-\gamma T+l\gamma' T^2-l^3T^3)$
IIIb	$i\oplusarepsilon au$	$ (1-T)(1-l\gamma T+l^3\gamma'T^2-l^6T^3) $

TABLE 5. Galois representations and Hecke polynomials for Eisenstein classes. See Sections 3 and 4 for explanation of notation.

[HHR93] George Havas, Derek F. Holt, and Sarah Rees, Recognizing badly presented Z-modules, Linear Algebra Appl. 192 (1993), 137–163, Computational linear algebra in algebraic and related problems (Essen, 1992).

[Ibu07] T. Ibukiyama, Dimension formulas of Siegel modular forms of weight 3 and supersingular abelian varieties, Proceedings of the Fourth Spring Conference on Modular Forms and Related Topics, Siegel Modular Forms and Abelian Varieties, 2007, pp. 39–60.

[Jac85] Nathan Jacobson, Basic Algebra I, 2nd ed., W. H. Freeman and Co., 1985.

[Lei07] António Leitão, Migration of Common Lisp programs to the Java platform—The Linj approach, CSMR '07: Proceedings of the 11th European Conference on Software Maintenance and Reengineering, IEEE Computer Society, 2007, pp. 243–251.

[LO91] B. A. LaMacchia and A. M. Odlyzko, Solving large sparse linear systems over finite fields, Advances in Cryptology - CRYPTO '90, Lecture Notes in Computer Science, no. 537, Springer Verlag, 1991.

[Mat03] The MathWorks, MATLAB, version 6.5.1, 2003.

[McCa] Mark McConnell, Sheafhom 2.1, www.lispwire.com/entry-math-sheafhom-des.

[McCb] \_\_\_\_\_, Sheafhom software package, www.geocities.com/mmcconnell17704/math.html.

[PS92] Carl Pomerance and J. W. Smith, Reduction of huge, sparse matrices over finite fields via created catastrophes, Experiment. Math. 1 (1992), no. 2, 89–94.

[PY09] C. Poor and D. Yuen, Paramodular cusp forms, preprint, 2009.

[Tei98] J. Teitelbaum, Euclid's algorithm and the Lanczos method over finite fields, Math. Comp. 67 (1998), no. 224, 1665–1678.

[vdG08] Gerard van der Geer, Siegel modular forms and their applications, The 1-2-3 of modular forms, Universitext, Springer, Berlin, 2008, pp. 181–245.

[Wie86] Douglas H. Wiedemann, Solving sparse linear equations over finite fields, IEEE Trans. Inform. Theory **32** (1986), no. 1, 54–62.

BOSTON COLLEGE, CHESTNUT HILL, MA 02445

E-mail address: Avner.Ash@bc.edu

University of Massachusetts Amherst, Amherst, MA 01003

E-mail address: gunnells@math.umass.edu

CENTER FOR COMMUNICATIONS RESEARCH, PRINCETON, NEW JERSEY 08540

 $E ext{-}mail\ address: {\tt mwmccon@idaccr.org}$