#### ON GENERALIZING LUTZ TWISTS

#### JOHN B. ETNYRE AND DISHANT M. PANCHOLI

ABSTRACT. We give a possible generalization of a Lutz twist to all dimensions. This reproves the fact that every contact manifold can be given a non-fillable contact structure and also shows great flexibility in the manifolds that can be realized as cores of overtwisted families. We moreover show that  $\mathbb{R}^{2n+1}$  has at least three distinct contact structures.

This version of the paper contains both the texts of the published version of the paper together with an Erratum to the published version appended to the end.

#### 1. Introduction

Lutz twists have been a fundamental tool in studying contact structures in dimension 3. They have been used to construct contact structures on all closed oriented 3-manifolds and to manipulate the homotopy class of the plane field of a given contact structure. In particular, Lutz [14] used this construction to give the first proof that all homotopy classes of plane fields can be realized by contact structures. We recall that a Lutz twist alters a contact structure on a solid torus neighborhood of a transverse curve by introducing an  $S^1$ -family of overtwisted disks (see below for a precise definition). An overtwisted disk in a contact 3-manifold  $(M,\xi)$  is an embedded disk in M that is tangent to  $\xi$  only along its boundary and at one interior point. A contact manifold is called overtwisted if it contains an overtwisted disk and otherwise it is called tight. Starting with Eliashberg's fundamental paper [4] defining the tight versus overtwisted dichotomy, these notions have taken a central role in 3 dimensional contact geometry. Overtwisted contact structures are completely classified [2] and exhibit a great deal of flexibility, appearing to be fairly topological in nature. Much of the insight into such structures has come from careful analysis of the Lutz twist construction and natural questions that arose from it.

There is not a great deal known about contact structures in dimensions above 3. Specifically, there are few constructions of contact structures and few tools to manipulate a given contact structure. We introduce one such tool by giving a possible generalization of a Lutz twist to all odd dimensions. As a consequence we reprove and slightly strengthen a result proved by Niederkrüger and van Koert in [19] that every (2n+1)–dimensional manifold that has a contact structure can be given a non-fillable contact structure. The proof in fact produces an embedded overtwisted family (that is a plastikstufe in the language of [17]) by changing the given contact structure in a small neighborhood of any (n-1)–dimensional isotropic submanifold B (with trivial conformal symplectic normal bundle). The overtwisted family is modeled on B (that is B is the elliptic singular locus of the family, see Subsection 2.3 below). This construction is analogous to creating an overtwisted disk in dimension three by performing a Lutz twist along a knot in the neighborhood of a point (an overtwisted disk is a 3–dimensional overtwisted family). Overtwisted families, in dimensions above three, were first considered in [17] as an obstruction to symplectic fillability of a contact structure, though precursors of them go back to Gromov's work [11]. In [20] Presas gave the first examples of overtwisted families in a closed contact manifold of dimension greater than three.

Our main result is the following.

**Theorem 1.1.** Let  $(M, \xi)$  be a contact manifold of dimension 2n + 1 and let B be an (n - 1)-dimensional isotropic submanifold with trivial conformal symplectic normal bundle. Then we may alter  $\xi$  in any neighborhood of B to a

contact structure  $\xi'$  that contains an overtwisted family modeled on B. Moreover, we may assume that  $\xi'$  is homotopic to  $\xi$  through almost contact structures.

A corollary is the following result originally proven, modulo the statement about the homotopy class of almost contact structures and core of the overtwisted family, via a delicate surgery construction in [19] based on subtle constructions in [20]. We call a contact structure *ps-overtwisted* if it contains an overtwisted family. (We use the prefix "ps" in agreement with the literature where it stands for "plastikstufe". Though we are using the more descriptive term "overtwisted family" instead of "plastikstufe", we retain the word "ps-overtwisted" for lack of better terminology. Moreover, we can think of the "ps" has referring to "possibly", as it is unclearly if this is the correct generalization of overtwisted to higher dimensions.)

**Theorem 1.2.** Every odd dimensional manifold that supports a contact structure also supports a ps-overtwisted, and hence non (semi-positive) symplectically fillable, contact structure in the same homotopy class of almost contact structure. Moreover, we can assume the overtwisted family is modeled on any (n-1)-dimensional isotropic submanifold with trivial conformal symplectic normal bundle.

We also observe the following non uniqueness result which can also be found in [18].

**Theorem 1.3.** There are at least three distinct contact structures on  $\mathbb{R}^{2n+1}$ ,  $n \geq 1$ .

We remark that our proof relies on cut-and-paste techniques and branch cover techniques that seem to be new to the literature. These techniques should be useful in constructing contact structures on higher dimensional manifolds and will be more fully explored and systematized in a future paper.

Acknowledgements. The first author was partially supported by NSF Grant DMS-0804820. We are grateful for valuable comments Klaus Niederkrüger made on a first draft of this paper. We also thank the original referees of the paper who pointed out a gap in the original proof of our main result and made many other valuable suggestions concerning the manuscript and exposition. We finally thank the second referee who also made many valuable suggestions to improve the paper.

## 2. BACKGROUND AND NOTATION

In this section we recall some well known results and establish notation necessary in the rest of the paper. Specifically in Subsection 2.1 we prove various Darboux type theorems about contact structures that agree on compact subsets. In Subsection 2.3 we define overtwisted families. This definition involves the "characteristic distribution" of a submanifold of a contact manifold and has various equivalent formulations, just as there are several equivalent definitions of overtwisted disks in a contact 3-manifold. To clarify these equivalent formulations we discuss characteristic distributions in Subsection 2.2. In Subsection 2.4 we recall a few basic facts about almost contact structures. Finally in Subsection 2.5 we recall the notion of Lutz twist in dimension 3 and set up notation that will be used in the following sections.

2.1. **Neighborhoods of submanifolds of a contact manifold.** A simple application of a Moser type argument yields the following result.

**Proposition 2.1.** Let N be a compact submanifold of M and let  $\xi_0$  and  $\xi_1$  be two oriented contact structures on M such that  $\xi_0|_N = \xi_1|_N$ . Moreover, assume we have contact forms  $\alpha_i$  for  $\xi_i$  such that  $d\alpha_0|_N = d\alpha_1|_N$ . Then there are open neighborhoods  $U_0$  and  $U_1$  of N and a contactomorphism  $\phi: (U_0, \xi_0) \to (U_1, \xi_1)$  that is fixed on N.

*Proof.* Set  $\alpha_t = t\alpha_1 + (1-t)\alpha_0$ . Noting that  $\ker(\alpha_t) = \ker(\alpha_0)$  along N and  $d\alpha_t = d\alpha_0$  on N we see that  $\alpha_t$  is contact in some neighborhood of N. Thus  $\xi_t = \ker \alpha_t$  now gives a family of contact structures in a neighborhood of N that agree along N. A standard application of Moser's argument [16] now gives a family of open neighborhoods  $V_t, V_t'$  of N and maps  $\phi_t : V_t' \to V_t$  fixed along N such that  $\phi_t^* \alpha_t = h_t \alpha_0$  for some positive functions  $h_t$ . Setting  $U_0 = V_1'$  and  $U_1 = V_1$ , the map  $\phi_1$  is the desired contactomorphism.  $\square$ 

Recall if  $(M, \xi)$  is a contact manifold with contact structure  $\xi$  and  $\alpha$  is a (locally defined) contact form for  $\xi$  then for all  $x \in M$  the 2–form  $(d\alpha)_x$  is a symplectic form on  $\xi_x$ . Since any other contact form defining

 $\xi$  differs from  $\alpha$  by multiplication by a positive function (we always assume a contact form for  $\xi$  evaluates positively on a vector positively transverse to  $\xi$ ), we see there is a well-defined conformal symplectic structure on  $\xi$ .

A submanifold  $L \subset M$  is called *isotropic* if  $T_x L \subset \xi_x$  for all  $x \in L$ . If M has dimension 2n + 1 then the dimension of an isotropic L must be less than or equal to n since  $T_x L$  is an isotropic subspace of the symplectic space  $(\xi_x, (d\alpha)_x)$ . If the dimension of L is n then L is called *Legendrian*. Given an isotropic L its conformal symplectic normal bundle is the quotient bundle with fiber

$$CSN(L)_x = (T_x L)^{\perp} / T_x L,$$

where  $(T_xL)^{\perp}$  is the  $d\alpha$ -orthogonal subspace of  $T_xL$  in  $\xi_x$ . One may easily check that  $CSN(L)_x$  has dimension 2(n-l) where l is the dimension of L and as bundles

$$T_x L \oplus \xi_x / (T_x L)^{\perp} \oplus CSN(L)_x \oplus \mathbb{R} \cong \xi_x \oplus \mathbb{R} = T_x M,$$

where the  $\mathbb R$  factor can be taken to be spanned by any Reeb field for  $\xi$ . (All bundle isomorphisms preserve conformal symplectic structures where they are defined.) One may easily check that the bundle  $\xi/(TL)^{\perp}$  is isomorphic to  $T^*L$ . So the only term on the left hand side that is not determined by the topology of L is CSN(L) which depends on the isotropic embedding of L in  $(M,\xi)$ . We now have the following result that easily follows from the above discussion and Proposition 2.1 (once one notices that the conformal symplectic normal bundles can be identified such that the symplectic structures induced by given contact forms agree).

**Proposition 2.2** (Weinstein 1991, [21]). Let  $(M_0, \xi_0)$  and  $(M_1, \xi_1)$  be two contact manifolds of the same dimension and let  $L_i$  be an isotropic submanifold of  $(M_i, \xi_i)$ , i = 0, 1. If there is a diffeomorphism  $\phi : L_0 \to L_1$  that is covered by a conformal symplectic bundle isomorphism  $\Phi : CSN(L_0) \to CSN(L_1)$  then there are open sets  $U_i$  of  $L_i$  in  $M_i$  and a contactomorphism  $\overline{\phi} : (U_0, \xi_0) \to (U_1, \xi_1)$  that extends  $\phi : L_0 \to L_1$ .

2.2. Characteristic distributions. Let C be a k-dimensional submanifold of the (2n+1)-dimensional contact manifold  $(M, \xi)$ . The singular distribution

$$(C_{\mathcal{E}})_x = T_x C \cap \xi_x \subset T_x C$$

is called the *characteristic distribution*. Where the intersection is transverse the distribution has dimension k-1. We say C is a *foliated submanifold* if the non-singular (that is transverse) part of  $C_{\xi}$  is integrable. We say C is a *maximally foliated submanifold* if it is a foliated submanifold and the dimension of C is n+1 (so all the leaves of  $C_{\xi}$  are locally Legendrian submanifolds of  $(M, \xi)$ ).

The characteristic distribution can be quite complicated as can be its singularities. Here we clarify a few points that will show up in the definition of overtwisted families in the next subsection. This allows for more flexibility in the definition of overtwisted families which, in turn, makes working with overtwisted families easier. In particular we consider codimension 1 and 2 submanifolds of a maximally foliated submanifold C that are tangent to  $\xi$ .

By way of motivation we recall the 3-dimensional situation. In particular an overtwisted disk is usually defined to be a disk D with characteristic foliation  $D_{\xi}$  having  $\partial D$  as a leaf and a single elliptic singularity. Alternately one could ask that there is a single elliptic singularity and  $\partial D$  is an isolated singular set. In particular the exact form of the foliation near  $\partial D$  or whether  $\partial D$  is a leaf or a singular set is irrelevant in the sense that given any overtwisted disk of a particular form near  $\partial D$  we can arrange any other suitable form. Moreover, on the level of foliations there are many types of elliptic singularities, but again the exact form is irrelevant for the definition of an overtwisted disk. We will establish similar results for the characteristic distribution of a maximally foliated submanifold.

2.2.1. Neighborhoods of closed leaves. Suppose L is a compact subset of the (n+1)-dimensional maximally foliated submanifold C of the contact manifold  $(M,\xi)$ . Further suppose L is tangent to  $\xi$  and has dimension n. Thus L is a Legendrian submanifold and hence has a neighborhood contactomorphic to a neighborhood of the zero section in the jet space  $J^1(L) = T^*L \times \mathbb{R}$ . And thus by Proposition 2.2 studying the characteristic distribution on C near L can be done by studying embeddings of  $L \times (-\epsilon, \epsilon)$  into  $J^1(L)$ .

Now given any closed manifold B suppose that  $L=B\times S^1$  and that L has a neighborhood  $N\cong L\times [-1,1]$  (or if L is the boundary of C then  $N\cong L\times [0,1]$ ) in C with  $L=L\times \{0\}$ . Here we consider the situation that  $\partial(N-L)$  is transverse to the foliation  $C_\xi$  and N-L is (non-singularly) foliated by leaves of the form  $B\times \mathbb{R}$ . There are two cases we wish to consider. The first is if L is also a non-singular leaf of  $C_\xi$  and the second is when L consists entirely of singular points of  $C_\xi$  and in addition that each leaf in N-L is asymptotic to  $B\times \{\theta\}\subset L$  for some  $\theta$  and distinct leaves have distinct asymptotic limits. By working in  $J^1(L)$ , one can show that either one of these situations is equivalent to the other (that is given one, you can  $C^0$  deform C near L, fixing L, so that you obtain the other). Anytime we see an L as in one of these situations we say the leaves of  $C_x$  approach L nicely. This is analogous to the situation in dimension 3 where the boundary of a Seifert surface for a Legendrian knot with Thurston-Bennequin invariant 0 can be taken to be a leaf of the characteristic foliation or a circle of singularities.

2.2.2. Singular sets. We now consider the case of a submanifold S of C of dimension n-1 that consists entirely of singularities of  $C_{\xi}$ . So S is an isotropic submanifold of  $(M,\xi)$ . We also assume that S is an isolated singular set, that is there are no other singularities of  $C_{\xi}$  in some neighborhood of S. We call S normally symplectic if the conformal symplectic normal bundle is trivial and  $T_pS \oplus CSN_p(S) = T_pC$  for all  $p \in S$ . Thus we may find a product neighborhood  $N = S \times D^2$  of S in C such that  $\{p\} \times D^2$  is tangent to the conformal symplectic normal bundle along S. In this situation S has a neighborhood in M that is contactomorphic to a neighborhood of the zero section in  $T^*S$  in the contact manifold

$$(T^*S \times \mathbb{R} \times D^2, \ker(\lambda_{can} + (dz + r^2 d\theta)))$$

where z is the coordinate on  $\mathbb{R}$  and  $D^2$  is the unit disk in the plane with polar coordinate  $(r,\theta)$ . (If this is not clear see the proof of Lemma 3.1 below.) Moreover this contactomorphism takes C to a submanifold of  $T^*S \times \mathbb{R} \times D^2$  that is tangent to the zero section times  $D^2$  along the zero section times  $\{(0,0)\}$ . We say S is nicely normally symplectic if C in  $T^*S \times \mathbb{R} \times D^2$  can be parameterized by a map of the following form

$$f(p, r, \theta) = (\sigma_0(p), g(p, r, \theta), (r, \theta))$$

where  $\sigma_0$  is the zero section of  $T^*S$  and  $g:(S\times D^2)\to\mathbb{R}$  is some function such that  $g_p(r,\theta)=g(p,r,\theta)$  has graph tangent to the 0 map at (0,0) for all  $p\in S$ . Since S is an isolated singular set it is easy to see that the foliation induced on each  $\{p\}\times D^2$  has a non-degenerate singularity at the origin (since the disk is tangent to the conformal symplectic normal bundle there) and moreover the type, elliptic or hyperbolic, of the singularity cannot change for different  $p\in S$ . We call S a normally elliptic singular set provided the singularity on  $\{p\}\times D^2$  is elliptic. Similarly, we call S a normally hyperbolic singular set provided the singularity on  $\{p\}\times D^2$  is hyperbolic. One may now easily check that if S is an elliptic singular set then we may isotope C near S such that C is still a maximally foliated submanifold, the topology of the leaves in  $C\setminus S$  has not changed and  $C=S\times\{0\}\times D^2$  in  $T^*S\times \mathbb{R}\times D^2$ .

- 2.3. Overtwisted families. Let  $(M, \xi)$  be a contact manifold of dimension 2n + 1. An overtwisted family modeled on B, a closed (n-1)-dimensional manifold, (originally called *plastikstufe* in [17]) is an embedding  $P = B \times D^2$  in M, where  $D^2$  is the unit disk in  $\mathbb{R}^2$ , such that
  - (1) the characteristic distribution  $P_{\xi} = TP \cap \xi$  is integrable,
  - (2)  $B = B \times \{(0,0)\}$  is an isotropic submanifold and the singular set of  $P_{\xi}$ ,
  - (3) B is a normally elliptic singular set of  $P_{\xi}$ ,
  - (4)  $\partial P = B \times \partial D^2$  is a leaf of  $P_{\xi}$ ,
  - (5) all other leaves of  $P_{\xi}$  are diffeomorphic to  $B \times (0,1)$ , and approach  $\partial P$  nicely near one end and approach the normally elliptic singularity B at the other end.

We sometimes call B the *core* of the overtwisted family. It is easy to see from the discussion in the last section that we may assume that  $\partial P$  is also an isolated singular set of P with leaves nicely approaching it, since given this we can slightly perturb P near  $\partial P$  such that  $\partial P$  is a non-singular leaf of  $P_{\xi}$  as in the definition above.

A contact manifold  $(M, \xi)$  of dimension 2n+1 is called *ps-overtwisted* if it contains an overtwisted family modeled on any (n-1)-dimensional manifold. It is not clear if this is the correct generalization of overtwisted to higher dimensional manifolds, though it does have some of the properties of 3 dimensional overtwisted contact manifolds. Currently the main evidence that this is a good generalization of 3-dimensional overtwisted contact structures is the following theorem.

**Theorem 2.3** (Niederkrüger 2006, [17]). If  $(M, \xi)$  is a ps-overtwisted contact manifold then it cannot be symplectically filled by a semi-positive symplectic manifold. If the dimension of M is less than 7 then it cannot be filled by any symplectic manifold.

Recall that a 2n-dimensional symplectic manifold  $(X,\omega)$  is called semi-positive if every element  $A \in \pi_2(X)$  with  $\omega(A) > 0$  and  $c_1(A) \geq 3 - n$  satisfies  $c_1(A) > 0$ . Note all symplectic 4 and 6 manifolds are semi-positive as are Stein and exact symplectic manifolds. It seems likely that the semi-positivity condition can be removed, but we do not address that issue here.

2.4. Almost contact structures. Recall that an (oriented) almost contact structure is a reduction of the structure group of a (2n+1)-dimensional manifold M to  $U(n)\times 1$ , that is a splitting of the tangent bundle  $TM=\eta\oplus\mathbb{R}$  where  $\eta$  is a U(n) bundle and  $\mathbb{R}$  is the trivial bundle. Clearly a co-oriented contact structure induces an almost contact structure as it splits the tangent bundle into  $\xi\oplus\mathbb{R}$ .

In dimension 3 any oriented manifold M has an almost contact structure since the tangent bundle is trivial and the homotopy classes of almost contact structures are in one to one correspondence with homotopy classes of oriented plane fields. In higher dimensions the situation is more difficult. It is known, for example, that in dimensions 5 and 7 a manifold M has an almost contact structure if and only if its third integral Stiefel-Whitney class vanishes:  $W_3(M)=0$ . See [10, 15]. Of course this condition is equivalent to the second Stiefel-Whitney class  $w_2(M)$  having an integral lift. In dimension 5 the homotopy classes of almost contact structures on a simply connected manifold are in one to one correspondence with integral lifts of  $w_2(M)$ . The correspondence is achieved by sending an almost contact structure to its first Chern class (recall any U(n)-bundle has Chern classes).

2.5. Three dimensional Lutz twists and Giroux torsion. As we wish to generalize Lutz twists from the 3–dimensional setting we digress for a moment to recall this construction. Consider the contact structures  $\xi_{std}$  and  $\xi_{ot}$  on  $S^1 \times \mathbb{R}^2$  given, respectively, by

$$\xi_{std} = \ker(d\phi + r^2 \, d\theta)$$

and

$$\xi_{ot} = \ker(\cos r \, d\phi + r \sin r \, d\theta)$$

where  $\phi$  is the coordinate on  $S^1$  and  $(r,\theta)$  are polar coordinates on  $\mathbb{R}^2$ . Let  $T_{std}(a)$  be the torus  $S^1 \times \{r=a\}$  in  $S^1 \times \mathbb{R}^2$  with the contact structure  $\xi_{std}$  and  $T_{ot}(a)$  the same torus in  $S^1 \times \mathbb{R}^2$  together with the contact structure  $\xi_{ot}$ . Furthermore set  $S_{std}(a)$  to be the solid torus in  $S^1 \times \mathbb{R}^2$  bounded by  $T_{std}(a)$  with the contact structure  $\xi_{std}$  and  $S_{ot}(a)$  the same torus with contact structure  $\xi_{ot}$ . Finally set  $A_{std}(a,b) = \overline{S_{std}(b) - S_{std}(a)}$  and similarly for  $A_{ot}(a,b)$ . If we are only concerned with the solid torus or thickened torus and not the contact structure on it we will drop the subscript from the notation. That is for example S(a) is the solid torus  $S^1 \times D_a^2$  where  $D_a^2$  is a disk or radius a.

Given any b>0 one can use the fact that  $r\tan r$  takes on all positive values on  $(\pi,\frac{3\pi}{2})$  and  $(2\pi,\frac{5\pi}{2})$  to see there is a unique  $b_\pi\in(\pi,\frac{3\pi}{2})$  and  $b_{2\pi}\in(2\pi,\frac{5\pi}{2})$  such that the characteristic foliation on  $T_{std}(b)$  is the same as the characteristic foliation on  $T_{ot}(b_\pi)$  and  $T_{ot}(b_{2\pi})$ . Since the characteristic foliation determines a contact structure in the neighborhood of a surface, one can find some a with b-a>0 sufficiently small and an  $a_\pi\in(\pi,b_\pi)$  and  $a_{2\pi}\in(2\pi,b_{2\pi})$  such that there is a contactomorphism  $\psi_\pi$ , respectively  $\psi_{2\pi}$ , from  $A_{std}(a,b)$  to  $A_{ot}(a_\pi,b_\pi)$ , respectively  $A_{ot}(a_{2\pi},b_{2\pi})$ . Moreover, one may explicitly construct  $\psi_\pi$  and  $\psi_{2\pi}$  in such a way that  $\psi_{2\pi}$  preserves the  $\phi$  and  $\theta$  coordinates and  $\psi_\pi$  sends them to their negatives.

Now given a transverse curve K in a contact 3-manifold  $(M,\xi)$  there is a neighborhood N of K in M that is contactomorphic to  $S_{std}(b)$  in  $(S^1 \times \mathbb{R}^2, \xi_{std})$ . A half Lutz twist on K is the process of changing the contact structure  $\xi$  by removing  $S_{std}(a) \subset N$  from M and gluing in  $S_{ot}(b_\pi)$  using  $\psi_\pi$  to glue  $A_{std}(a,b) \subset N$ 

 $(M \setminus S_{std}(a))$  to  $A_{ot}(a_{\pi}, b_{\pi}) \subset S_{ot}(b_{\pi})$ . Similarly a Lutz twist (or sometimes called full Lutz twist) is performed by gluing  $S_{ot}(b_{2\pi})$  in place of N using  $\psi_{2\pi}$ . The subset  $S_{ot}(\pi)$  of  $S_{ot}(b_{2\pi})$  is called a Lutz tube.

We now review a similar construction. Consider the manifold  $T^2 \times [0,1]$  with coordinates  $(\theta,\phi,r)$ . A 1-form of the type  $k(r)\,d\phi+l(r)\,d\theta$  will be contact if k(r)l'(r)-k'(r)l(r)>0. Moreover the contact structure is completely determined, see [8, 12], by the slope of the characteristic foliation  $a=-\frac{l(0)}{k(0)}$  on  $T^2\times\{0\}$ , the slope of the characteristic foliation  $b=-\frac{l(1)}{k(1)}$  on  $T^2\times\{1\}$  and the number, n, of times that  $-\frac{l(r)}{k(r)}=a$  for  $r\in(0,1)$ . (Notice that the contact condition implies the curve (k(r),l(r)) is monotonically winding around the origin in  $\mathbb{R}^2$  and thus that  $-\frac{l(r)}{k(r)}$  is monotonically decreasing with r, here of course slope  $\infty=-\infty$  is allowed.) We say that the contact structure has Giroux torsion  $\frac{n}{2}$ . We denote the corresponding contact structure by  $\xi_n^{(a,b)}$  and any contact form for this contact structure of the form discussed above by  $\alpha_n^{(a,b)}$ . To connect this new notation to our notation above we notice that  $A_{std}(a,b)$  above is contactomorphic

To connect this new notation to our notation above we notice that  $A_{std}(a,b)$  above is contactomorphic to  $(T^2 \times [0,1], \xi_0^{(a^2,b^2)})$  and  $A_{ot}(a,b)$  is contactomorphic to  $(T^2 \times [0,1], \xi_0^{(a \tan a, b \tan b)})$  if  $b-a < \pi$  or, more generally,  $(T^2 \times [0,1], \xi_n^{(a \tan a, b \tan b)})$  if  $n\pi < b-a < (n+1)\pi$ .

Notice that given a transverse curve K as above, we can find in a neighborhood  $S_{std}(b)$  of K a thickened torus  $T^2 \times [0,1]$  with a contact structure  $\xi_0^{(-\frac{1}{n+1},-\frac{1}{n})}$ . Let  $S^{2\pi}(b)$  be the solid torus with contact structure obtained from the one on  $S_{std}(b)$  by replacing  $\xi_0^{(-\frac{1}{n+1},-\frac{1}{n})}$  by  $\xi_2^{(-\frac{1}{n+1},-\frac{1}{n})}$ . It is easy to show that  $S^{2\pi}(b)$  is isotopic to  $S_{ot}(b_{2\pi})$  by an isotopy fixed on the boundary. So a full Lutz twist can be achieved by replacing  $S_{std}(b)$  with  $S^{2\pi}(b)$ . (One may similarly describe a half Lutz twist.) Thus we may think of performing a Lutz twist as adding Giroux torsion along a compressible torus.

We end this section by recalling that, up to contactomorphism, the tight contact structures on  $\mathbb{T}^3$  are

$$\xi_n = \ker(\alpha_n = \cos(n\phi) d\theta_1 + \sin(n\phi) d\theta_2)$$

where  $(\phi, \theta_1, \theta_2)$  are the coordinates on  $T^3$  and n is positive, [13]. Notice that  $\xi_n$  is obtained from  $\xi_{n-1}$  by adding Giroux torsion.

#### 3. Generalized Lutz Twists

An isotropically parameterized family of transverse curves in a (2n + 1)-dimensional contact manifold  $(M, \xi)$  is a smooth map

$$\psi: B \times S^1 \to M$$

such that  $\psi(\{p\} \times S^1)$  is a curve transverse to  $\xi$  for all  $p \in B$  and  $\psi(B \times \{\phi\})$  is an isotropic submanifold of  $(M, \xi)$  for all  $\phi \in S^1$ . We say the family is *embedded* if  $\psi$  is an embedding. Proposition 2.1 easily yields the following result.

**Lemma 3.1.** Let  $(M, \xi)$  be a contact manifold of dimension 2n + 1. Suppose we have an embedded isotropically parameterized family of transverse curves  $B \times S^1$  in  $(M, \xi)$ , where the dimension of B is n - 1. Moreover assume that the isotropic submanifold  $B \times \{\phi\}$  has trivial conformal symplectic normal bundle. Then  $B \times S^1$  has a neighborhood N in  $(M, \xi)$ , contactomorphic to a neighborhood of  $Z \times S^1 \times \{(0, 0)\}$  in the contact manifold

$$(T^*B \times S^1 \times D^2, \ker(\lambda_{can} + (d\phi + r^2 d\theta)))$$

where Z is the zero section in  $T^*B$ ,  $\phi$  is the angular coordinate on  $S^1$ ,  $D^2$  is the unit disk in the plane with polar coordinate  $(r, \theta)$  and  $\lambda_{can}$  is the canonical 1-form on  $T^*B$ .

*Proof.* Choose a diffeomorphism f from  $B \times S^1$  in M to  $B \times S^1$  in  $T^*B \times S^1 \times D^2$  that respects the product structure. We can choose the normal bundle  $\nu$  to  $B \times S^1$  in both manifolds to be contained in the contact hyperplanes. As the conformal symplectic normal bundle to B is trivial we have  $\nu_x = \xi_x/(T_xB)^\perp \oplus \mathbb{R}^2$  and  $\xi_x = T_xB \oplus \nu_x$ . Thus extending our diffeomorphism f to a neighborhood of  $B \times S^1$  we can assume that it takes the contact hyperplanes along  $B \times S^1$  in M to the contact hyperplanes along  $B \times S^1$  in  $T^*B \times S^1 \times D^2$ . In addition, we can scale our bundle map along the conformal symplectic normal direction such that it actually preserves the symplectic structure induced by the contact forms. Thus our extension of f can be

assumed to preserve the exterior derivative of our contact forms along  $B \times S^1$ . Now Proposition 2.1 gives the desired contactomorphic neighborhoods.

A neighborhood of  $B \times S^1$  as given in Lemma 3.1 is contactomorphic to

$$N_{\epsilon} \times S^1 \times D_h^2$$

where  $N_{\epsilon}$  is a neighborhood of the zero section in  $T^*B$  and  $D_b^2$  is a disk of radius b. Using the notation from Subsection 2.5, this is contactomorphic to  $N_{\epsilon} \times S_{std}(b)$ . Denote by P the smooth manifold  $N_{\epsilon} \times S(b)$  with no particular contact structure on it.

**Lemma 3.2.** There is a contact structure on P that agrees with the contact structure  $\ker(\lambda_{can} + (d\phi + r^2d\theta))$  near the boundary and agrees with the one on  $N_{\epsilon} \times S_{ot}(b_{2\pi})$  on  $N_{\epsilon''} \times S(b)$  for some positive  $\epsilon'' \ll \epsilon$ .

We define the (*generalized*) Lutz twist of  $(M, \xi)$  along  $B \times S^1$  to be the result of removing  $N_{\epsilon} \times S(b)$ , with the standard contact structure, from M and replacing it with the contact structure constructed in the lemma.

We call the contact manifold P, with the contact structure described in Lemma 3.2, a Lutz tube with core B. Given that there is a Lutz tube with core B as claimed in Lemma 3.2 the following theorem is almost immediate.

**Theorem 3.3.** Let  $(M, \xi)$  be a contact manifold of dimension 2n + 1. Suppose we have an embedded isotropically parameterized family of transverse curves  $B \times S^1$  in  $(M, \xi)$ , where the dimension of B is n - 1. Moreover assume that the isotropic submanifold  $B \times \{\phi\}$  has trivial conformal symplectic normal bundle. Then we may alter  $\xi$  in any neighborhood of  $B \times S^1$  to a contact structure  $\xi'$  that is ps-overtwisted. Moreover there is an  $S^1$ -family of overtwisted families modeled on B in  $\xi'$ .

To see how this theorem generalizes a Lutz twist in dimension 3, notice that the only possibility for a connected B in a contact 3-manifold  $(M,\xi)$  is  $B=\{pt\}$ . So the embedded isotropically parameterized family of transverse curves in this case is simply a transverse knot  $K \subset M$ . Clearly the Lutz tube  $S_{ot}(\pi)$  is an  $S^1$ -family of overtwisted disks.

*Proof.* The modification mentioned in the theorem is, of course, a (full) Lutz twist. It is clear that this can be performed in any arbitrarily small neighborhood of  $B \times S^1$ . We are left to check that we have an  $S^1$ -family of the embedded overtwisted families modeled on B, but this is obvious as one easily checks that  $B \times \{\phi\} \times D_{\pi}^2$ , where B is thought of as the zero section of  $T^*B$ , is an overtwisted family modeled on B for each  $\phi \in S^1$  contained in B.

3.1. **Preliminaries for constructing a Lutz tube with the core** *B***.** The purpose of this section is to motivate as well as set up the preliminaries for the proof of Lemma 3.2 which will establish the existence of the Lutz tube with core *B*. We start by setting up some preliminary notation (and will use notation established in Subsection 2.5).

Suppose we are given the standard contact structure  $\xi_{std} = \ker \alpha_{std}$ , where  $\alpha_{std} = d\phi + r^2 d\theta$  on  $S(\delta) = S^1 \times D^2_{\delta}$ . We can choose  $0 < \delta'' < \delta' < \delta$  and set

$$\alpha_{ot} = \ker(k(r) d\phi + l(r) d\theta)$$

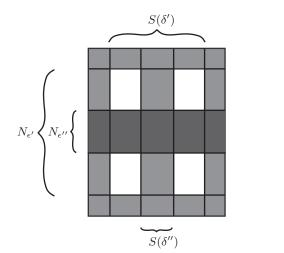
where k and l are chosen such that l'(r)k(r) - k'(r)l(r) > 0, k(r) = 1 and  $l(r) = r^2$  for  $r \in [0, \delta''] \cup [\delta', \delta]$  and the curve (k(r), l(r)) winds around the origin once as r runs from 0 to  $\delta$ .

Let  $N_{\epsilon}$  be a neighborhood of the zero section  $Z \subset T^*B$  and denote the Liouville form by  $\lambda_{can}$ . Choose some  $0 < \epsilon'' \ll \epsilon' < \epsilon$ . Recall we want to replace  $\ker(\lambda_{can} + \alpha_{std})$  on  $N_{\epsilon''} \times S(\delta)$  with  $\ker(\lambda_{can} + \alpha_{ot})$ .

We begin to define a contact structure  $\xi$  on  $N_{\epsilon} \times S(\delta)$  as follows.

$$\xi = \begin{cases} \ker(\lambda_{can} + \alpha_{std}) & \text{on } \left( \overline{(N_{\epsilon} - N_{\epsilon'})} \times S(\delta) \right) \cup (N_{\epsilon} \times A(\delta', \delta)) \cup (N_{\epsilon} \times S(\delta'')) \\ \ker(\lambda_{can} + \alpha_{ot}) & \text{on } N_{\epsilon''} \times S(\delta). \end{cases}$$

The left hand side of Figure 1 shows the region where the contact structure is already defined. Notice that  $\ker(\lambda_{can} + \alpha_{std})$  and  $\ker(\lambda_{can} + \alpha_{ot})$  agree on  $N_{\epsilon''} \times A(\delta', \delta)$  and on  $N_{\epsilon''} \times S(\delta'')$  and thus  $\xi$  is well defined where it is defined. Notice that in the case when B is a point we have already defined the contact structure



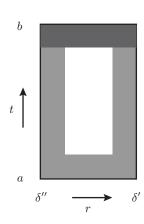


FIGURE 1. On the left is the manifold  $N_{\epsilon} \times S(\delta)$ . The lighter shaded regions are where the contact form is given by  $\ker(\lambda_{can} + \alpha_{std})$  and the darker shaded regions are where it is given by  $\ker(\lambda_{can} + \alpha_{ot})$ . The contact structure needs to be extended over the unshaded regions. On the right is the rt-coordinates of the manifold  $\overline{(N_{\epsilon'} - N_{\epsilon''})} \times A(\delta'', \delta')$  written as  $W \times [a,b] \times [\delta'',\delta'] \times S^1 \times S^1$ . The lighter shaded region is where the contact form is given by  $\lambda + e^t \alpha_{std}$  and on the darker shaded region the contact form is given by  $\lambda + e^t \alpha_{ot}$ . The contact structure needs to be extended over the unshaded region.

on all of P and it clearly corresponds to the (full) Lutz twist. When B has positive dimension we claim that  $\xi$  may be extended over the rest of  $N_{\epsilon} \times S(\delta)$ . That is we need to extend  $\xi$  over  $\overline{(N_{\epsilon'} - N_{\epsilon''})} \times A(\delta'', \delta')$ .

To this end we notice that if we denote by  $\lambda$  the 1-form  $\lambda_{can}$  restricted to the unit cotangent bundle W of  $T^*B$  then there is a diffeomorphism from  $\overline{(N_{\epsilon'}-N_{\epsilon''})}$  to  $[\epsilon'',\epsilon']\times W$  that takes the 1-form  $\lambda_{can}$  to  $t\lambda$ , where t is the coordinate on  $[\epsilon'',\epsilon']$ . Moreover,  $A(\delta'',\delta')=S^1\times \overline{(D_{\delta'}^2-D_{\delta''}^2)}$  can be written  $S^1\times [\delta'',\delta']\times S^1$ , with coordinates  $(\phi,r,\theta)$ . Setting  $a=-\ln\epsilon'$  and  $b=-\ln\epsilon''$  we can write  $\overline{(N_{\epsilon'}-N_{\epsilon''})}\times A(\delta'',\delta')$  as  $W\times [a,b]\times [\delta'',\delta']\times S^1\times S^1$ . This identification is orientation preserving where we have sent t to  $e^{-t}$  and the last three coordinates are  $(r,\theta,\phi)$ . Near t=a,t=b and  $r=\delta'',\delta'$  we have (the germ of) a contact form defined as the kernel of  $e^{-t}\lambda+\alpha$  where  $\alpha$  is either  $\alpha_{std}$  or  $\alpha_{ot}$ . Of course this contact structure is also defined by  $\lambda+e^t\alpha$ . So we see that we need to construct a contact structure on  $\overline{(N_{\epsilon'}-N_{\epsilon''})}\times A(\delta'',\delta')$  that is equal to the kernel of  $\lambda$  plus the symplectization of  $\alpha_{std}$  near t=a and  $r=\delta'',\delta'$  and equal to the kernel of  $\lambda$  plus the symplectization of  $\alpha_{ot}$  near t=b. See the right hand side of Figure 1.

More specifically we can assume that the neighborhoods where  $\alpha_{ot}$  and  $\alpha_{std}$  agree and the coordinates on  $S^1 \times S^1$  are chosen in such a way that near  $\{a\} \times [\delta'', \delta'] \times S^1 \times S^1$  the 1-form is diffeomorphic to  $e^t \alpha_0^{(0,\infty)}$ . (See Section 2.5 for the notation being used here. Also notice that we have chosen coordinates on  $S^1 \times S^1$  so that  $\alpha_0^{(0,\infty)}$  is the appropriate form to use, instead of the form  $\alpha_0^{((\delta'')^2,(\delta')^2)}$  which we would have to use if not for the coordinate change. This simplifies notation and makes the construction easier to follow. To see that such a choice of coordinates is possible we notice that  $\delta''$  and  $\delta'$  can be chosen so that the the smallest integral vectors spanning the characteristic foliations on  $T_{std}(\delta'')$  and  $T_{std}(\delta')$  from an integral basis for  $\mathbb{Z}^2$ .) Similarly near  $\{b\} \times [\delta'', \delta'] \times S^1 \times S^1$  the 1-form is diffeomorphic to  $e^t \alpha_2^{(0,\infty)}$ .

Now to motivate a possible approach for extending the contact structure  $\xi$  over all of  $N_\epsilon \times S(\delta)$ , we notice that if we could construct an exact symplectic structure  $d\beta$  on  $[0,1] \times [0,1] \times T^2$  such that near  $\{0\} \times [0,1] \times T^2$  and  $[0,1] \times \{0,1\} \times T^2$  the 1-form  $\beta = e^t \alpha_0^{(0,\infty)}$  and near  $\{1\} \times [0,1] \times T^2$  we have  $\beta = e^t \alpha_2^{(0,\infty)}$  then we could extend  $d\beta$  to an exact symplectic structure on  $\mathbb{R} \times [0,1] \times T^2$  that looks like the symplectization of  $\alpha_0^{(0,\infty)}$  for negative t and like the symplectization of  $\alpha_2^{(0,\infty)}$  for t larger than 1. By rescaling the exact symplectic form

if necessary and choosing a and b sufficiently far apart (notice we can clearly do this as  $N_{\epsilon}$  minus the zero section is exact symplectomorphic to  $(-\infty,c)\times W$  for some c) there will be some subset of  $W\times \mathbb{R}\times [0,1]\times T^2$  with contact form  $\lambda+\beta$  that has a neighborhood of its boundary contactomorphic to a neighborhood of the boundary of  $W\times [a,b]\times [\delta'',\delta']\times S^1\times S^1$ . Of course it is well known that such an exact symplectic cobordism (even non-exact) cannot exist as it would allow one to construct symplectic fillings of overtwisted contact structures. But we will show below that there is a contact structure on  $W\times [0,1]\times [0,1]\times T^2$  that looks like this one near the boundary and hence we can finish the argument as above.

3.2. A construction of a Lutz tube with the core B. From the discussion at the end of the last section it is immediate that Lemma 3.2, and hence the existence of a Lutz tube with core B, will be established once we demonstrate the following lemma.

**Lemma 3.4.** In the notation of Section 2.5, there is a contact structure on  $W \times ([0,1] \times [0,1]) \times T^2$  such that the following properties are satisfied:

- (1) near  $W \times \{0\} \times [0,1] \times T^2$  and  $W \times [0,1] \times \{0,1\} \times T^2$  the contact structure is contactomorphic to  $\lambda + e^t \alpha_0^{(0,\infty)}$ , and
- (2) near  $W \times \{1\} \times [0,1] \times T^2$  the contact structure is contactomorphic to  $\lambda + e^t \alpha_2^{(0,\infty)}$ .

We establish Lemma 3.4 by first considering a similar lemma for the manifold  $W \times [0,1] \times T^3$ . Here the new manifold can be thought of as being obtained from the old one by identifying the boundary of  $[0,1] \times T^2$  by the identity. Once we prove the lemma stated below, Lemma 3.4 will follow by removing a suitable portion of the manifold  $W \times [0,1] \times T^3$ .

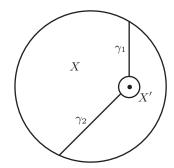
**Lemma 3.5.** There exists a contact structure on  $W \times ([0,1] \times S^1) \times T^2$  such that near one boundary component  $W \times \{0\} \times S^1 \times T^2$  the contact structure is contactomorphic to  $\lambda + e^t \alpha_1$  and near the boundary component  $W \times \{1\} \times S^1 \times T^2$  it is contactomorphic to  $\lambda + e^t \alpha_1$  and  $\alpha_2$  are the contact forms on  $T^3$  defined in Section 2.5.

*Proof.* Consider the cotangent bundle  $T^*T^2 = \mathbb{R}^2 \times T^2$  with coordinates  $(p_1, p_2, \theta_1, \theta_2)$ . The 1-form  $\beta = p_1 d\theta_1 + p_2 d\theta_2$  is the primitive of the symplectic form  $d\beta$  on  $\mathbb{R}^2 \times T^2$ . Moreover given any point p in  $\mathbb{R}^2$  the lift of the radial vector field  $v_p$  centered at p in  $\mathbb{R}^2$  to  $\mathbb{R}^2 \times T^2$  is an expanding vector field for  $d\beta$ . Let X be the disk of radius, say, 10 in  $\mathbb{R}^2 \times T^2$ , and let  $p = (5,0) \in \mathbb{R}^2$ . The expanding vector field  $v_p$  is transverse to  $\partial X$  so  $\partial X = T^3$  is a hypersurface of contact type. Note  $T^3$  in this context is naturally thought of as  $S^1 \times T^2$  with coordinates  $(\phi, \theta_1, \theta_2)$ . The contact structure induced on  $\partial X$  is easily seen to be  $f(\phi) d\theta_1 + g(\phi) d\theta_2$  where  $(f(\phi), g(\phi))$  parameterize an ellipse about the origin in  $\mathbb{R}^2$ . Thus the contact structure on  $T^3$  is the unique strongly fillable contact structure  $\xi_1$  on  $T^3$  (of course this is also obvious since X is a strong filling of the contact structure). Similarly if X' is a disk of radius one about p times  $T^2$  then it is also a strong symplectic filling of  $(T^3, \xi_1)$ . Moreover,  $\overline{X-X'}$  is an exact symplectic cobordism from the symplectization of  $(T^3, \xi_1)$  (this is the boundary component of  $\overline{X-X'}$  coming from the boundary of X') to the symplectization of Figure 2.

Let  $Y = W \times X$  and  $\eta = \lambda + \beta$ . Clearly  $\eta$  is a contact form on Y. We now need an auxiliary observation whose proof we give below.

**Lemma 3.6.** In any open neighborhood of  $S = W \times \{(0,0)\} \times T^2$  in Y, S may be isotoped such that it is a contact submanifold of Y.

It is well known, and easy to prove [7], that if  $\pi:Y'\to Y$  is any two-fold cover branched over a contact submanifold S then Y' has a contact structure that agrees with the pullback contact structure away from a neighborhood of the branch locus. We briefly recall this general construction as the details will be needed below. If  $\alpha$  is a contact form on Y then  $\pi^*\alpha$  is a contact form on Y' away from the branch locus. Near the branch locus let  $\gamma$  be a connection 1–form on the normal circle bundle and let  $f:Y'\to\mathbb{R}$  be a function that is 1 near the branch locus, zero outside a slightly larger neighborhood and radially decreasing in between. For small  $\epsilon$  the form  $\pi^*\alpha + \epsilon f(x)(d(x))^2\gamma$  where d(x) is the distance from x to the branch locus, can easily be shown to be contact.



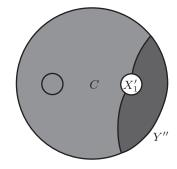


FIGURE 2. The disks X and X'' in the  $p_1p_2$ -plane are shown on the left, together with the point p and the curves  $\gamma_1$  and  $\gamma_2$  used in the proof of Lemma 3.4. On the right the  $p_1p_2$ -part of Y' and  $X_1'$  is shown. The entire shaded region is the  $p_1p_2$ -part of Y''. The lighter shaded region is the  $p_1p_2$ -part of the manifold C constructed in the proof of Lemma 3.4.

Set  $Y'' = \overline{Y' - X_1'}$  where  $X_1'$  is one of the two connected components of  $\pi^{-1}(W \times X')$ . See the right hand side of Figure 2. Notice that  $\partial Y''$  has two components  $B_1 \cup B_2$ . A neighborhood of one of them,  $B_1$  say, is also the boundary of  $W \times X_1'$  and it is clearly contactomorphic to a neighborhood of  $W \times \{0\} \times T^3$  in  $W \times [0,1] \times T^3$  with the contact form  $\lambda + e^t \alpha_1$  and  $B_1 = W \times \{0\} \times T^3$ . The other boundary component  $B_2$  is also the boundary of Y' and has a neighborhood contactomorphic to a neighborhood of  $W \times \{1\} \times T^3$  in  $W \times [0,1] \times T^3$  with contact form  $\lambda + e^t \alpha_2$  and  $B_2 = W \times \{1\} \times T^3$ . Thus Y'' is the desired contact manifold.

We now establish our auxiliary lemma.

Proof of Lemma 3.6. We adapt a construction from [1]. In particular see that paper for more on open book decompositions, but briefly an open book decomposition of a manifold M is a codimension two submanifold N with trivial normal bundle together with a locally trivial fibration  $\pi:(M-N)\to S^1$  such that the closure of the fibers are submanifolds of M whose boundaries are N. A contact structure  $\xi$  is supported by the open book decomposition if there is a contact 1–form  $\alpha$  such that  $\alpha$  is contact when restricted to N and  $d\alpha$  is a symplectic form on the fibers of  $\pi$ . In addition, we also need the orientation induced on N by  $\alpha$  and on N by the fibers, which are in turn oriented by  $d\alpha$ , to agree. As every contact structure  $\xi$  on M has an open book decomposition supporting it, see [9], it was shown in [1] that one can use this structure to construct a contact structure on  $M \times T^2$ . We show that the construction in that paper can be used to give the desired embedding of  $W \times T^2$  into Y.

Let  $(N,\pi)$  be an open book decomposition of W that supports the contact structure  $\ker \lambda$ . So  $\pi: (W-N) \to S^1$  is a fiber bundle. Choose a function  $f: [0,\infty) \to \mathbb{R}$  that is equal to the identity near 0, increasing near 0 and then constant. Fixing a metric on W, let  $\rho$  be the distance function from N and set  $F: W \to \mathbb{R}^2$  to be  $F(x) = f(\rho(x))\pi(x)$ . Denote the coordinate functions of F by  $F_1$  and  $F_2$ . (Even though  $\pi(x)$  is not defined for  $x \in N$  we can still define F(x) since  $f(\rho(x)) = 0$  there.) We define the embedding of  $W \times T^2$  into  $W \times X'$  by,

$$\Phi(x, \theta_1, \theta_2) = (x, F_1(x), F_2(x), \theta_1, \theta_2).$$

Notice that  $\Phi^*(\lambda + \beta) = \lambda + F_1(x) d\theta_1 + F_2(x) d\theta_2$ . One may easily check that this is a contact form, or see [1].

We finish the proof of Lemma 3.2 by establishing Lemma 3.4.

Proof of Lemma 3.4. Set  $\gamma_1=\{(p_1,p_2): p_1=5, p_2\geq 0\}\cap X$  and  $\gamma_2=\{(p_1,p_2): p_1=p_2+5, p_2\leq 0\}\cap X$ . Notice that  $\gamma_i, i=1,2$ , is a flow line of  $v_p$ . We consider the lift of  $H_i=W\times\gamma_i\times T^2$  to Y' that intersects  $X_1'$ . Let C be the closure of the component of  $Y''-(H_1\cup H_2)$  containing the branch locus. Notice that topologically C is  $W\times [0,1]\times [0,1]\times T^2$ . One easily sees that a neighborhood of  $W\times \{0\}\times [0,1]\times T^2$  is contactomorphic to the kernel of  $\lambda$  plus the symplectization of the 1-form  $\alpha_0^{(0,1)}$  on  $[0,1]\times T^2$ . Similarly

a neighborhood of  $W \times \{1\} \times [0,1] \times T^2$  is contactomorphic to the kernel of  $\lambda$  plus the symplectization of the 1–form  $\alpha_2^{(0,1)}$ . Moreover, since the branched covering map is a local diffeomorphism away from the branch locus we see that near  $W \times [0,1] \times \{0,1\} \times T^2$  the contact form is  $\lambda$  plus the symplectization of the 1–form  $\alpha_0^{(0,1)}$ . Notice that there is a diffeomorphism of  $[0,1] \times T^2$  that takes  $\alpha_k^{(0,1)}$  to  $\alpha_k^{(0,\infty)}$ . We can use this diffeomorphism to pull back the contact structure just constructed to the contact structure described in the lemma.  $\square$ 

## 4. From isotropic submanifolds to parameterized families of transverse curves

In this section we prove our main theorem concerning Lutz twists by finding an embedded isotropically parameterized family of transverse curves given an isotropic submanifold of dimension n-1 in a (2n+1)-dimensional contact manifold.

**Lemma 4.1.** Let  $(M, \xi)$  be a contact manifold of dimension 2n + 1. If B is an (n - 1)-dimensional isotropic submanifold of a contact manifold  $(M, \xi)$  with trivial conformal symplectic normal bundle then B has a neighborhood contactomorphic to a neighborhood of the zero section of  $T^*B$  in the contact manifold

$$(T^*B \times \mathbb{R}^3, \ker(\lambda_{can} + (dz + r^2 d\theta))),$$

where  $(r, \theta, z)$  are cylindrical coordinates on  $\mathbb{R}^3$  and  $\lambda_{can}$  is the canonical 1–form on  $T^*B$ .

*Proof.* By Proposition 2.2 we know that the conformal symplectic normal bundle of an isotropic submanifold determines the contact structure in a neighborhood of the submanifold. The lemma follows as the zero section of  $T^*B$  sitting inside  $T^*B \times \mathbb{R}^3$  clearly has trivial conformal symplectic normal bundle (in fact it can be readily identified with  $\ker(dz + r^2 d\theta)$  in  $T\mathbb{R}^3 \subset T(T^*B \times \mathbb{R}^3)$  which along the zero section is just the  $r\theta$ -plane in  $\mathbb{R}^3$ ).

Suppose B is an (n-1)-dimensional isotropic submanifold of a contact manifold  $(M,\xi)$  with trivial conformal symplectic normal bundle. Let N be the neighborhood of B in M that is contactomorphic to a neighborhood of the zero section in  $T^*B \times \mathbb{R}^3$  given in Lemma 4.1. If K is any transverse curve in  $(D^3, \ker(dz + r^2 d\theta))$  then consider  $B' = B \times K$  in  $T^*B \times D^3 \cong N \subset M$  where we are thinking of B as the zero section of  $T^*B$ . Clearly B' is an embedded isotropically parameterized family of transverse curves.

We are now ready to prove our main result.

*Proof of Theorem 1.1.* Given an (n-1)-dimensional isotropic submanifold B of  $(M,\xi)$  with trivial conformal symplectic normal bundle, Lemma 4.1 and the discussion above yield the desired embedded isotropically parameterized family of transverse curves  $B' = S^1 \times B$  in any arbitrarily small neighborhood of B. Theorem 3.3 now allows us to perform a generalized Lutz twist on B'.

In order to show that the homotopy class of almost contact structure is unchanged during this operation we will construct a 1–parameter family of almost contact structures that starts with the contact structure obtained by performing a generalized Lutz twist and ends with the original contact structure. The homotopy will be through confoliations. In the construction we use the notation from Subsection 3.1 and the proof of Lemma 3.6.

We begin by making a preliminary isotopy of our contact structures that will simplify our argument later. Denote by  $\beta_{ot}$  the contact form on  $P=N_{\epsilon}\times S(b)$  satisfying the properties described in Lemma 3.2 and let  $\beta_{st}$  denote the standard contact form on P. Let k(t,r) be a function with support in  $[0,\epsilon'')\times (\delta'',\delta')$  where it is strictly positive. Consider the forms  $\beta_{st}+k(t,r)\,dr$  and  $\beta_{ot}+k(t,r)\,dr$ . Notice that if the supremum of k is sufficiently small they define contact structures isotopic to the contact structures defined by the contact forms  $\beta_{st}$  and  $\beta_{ot}$ , respectively. Abusing notation slightly we will continue to denote these forms by  $\beta_{st}$  and  $\beta_{ot}$ , respectively.

We will break the rest of the argument into three steps. In the first step we homotope the Lutz twisted contact structure (all homotopies will be through almost contact structures) to a confoliation on  $W \times [a,b] \times [\delta'',\delta'] \times T^2$  given as the kernel of a particularly simple 1–form. This homotopy is fixed near the boundary so extends over all of M. In the second step we further homotope the confoliation to agree with  $\xi$  on  $W \times I$ 

 $[a,b] \times [\delta'',\delta'] \times T^2$  in such a way that the homotopy clearly extends over all of M except  $N_{\epsilon''} \times S(\delta)$ . In the last step we complete the homotopy to  $\xi$  by extending the homotopy from step two to  $N_{\epsilon''} \times S(\delta)$ .

**Step 1:** In this step we homotope our contact structure to a confoliation on  $W \times [a,b] \times [\delta'',\delta'] \times T^2$  that is given as the kernel of a particularly simple 1–form. To this end we set  $S_s$  to be the embedding of  $W \times T^2$  into Y given by

$$\Phi_s(x, \theta_1, \theta_2) = (x, sF_1(x), sF_2(x), \theta_1, \theta_2),$$

where we use the notation from Lemma 3.6. Using a Riemannian metric on Y we can extend this to a 1– parameter family of embeddings of the normal disk-bundle  $W \times D^2 \times T^2$  into Y. (Notice that we can assume each of the disk-bundles have the same radius r < 1.) Let  $\pi_s : Y'_s \to Y$  be the two fold branched cover of Y over  $S_s$ . We have the 1-parameter family of 1-forms  $\alpha_s = \pi_s^* \alpha$  on Y'. Fix a function  $f:[0,1] \to [0,1]$ that is 1 near 0, 0 past r and decreasing elsewhere. Let  $\zeta_s = f(d_s(x))(d_s(x))^2 \gamma_s$  where  $d_s: Y' \to \mathbb{R}$  is the distance from the branch locus of  $\pi_s$ , and  $\gamma_s$  is the connection 1-form on the normal disk bundle to the branch locus. We can extend  $\zeta_s$  to all of Y' and they will be a smooth family of 1-forms. As discussed above, or see [7], for small enough  $c_s$  the 1-form  $\alpha_s + c_s \zeta_s$  will be contact for  $s \neq 0$ . We can choose the  $c_s$ smoothly so that they are decreasing with s and  $c_0 = 0$ . Thus  $\xi_s = \ker(\alpha_s + c_s \zeta_s)$  is a 1-parameter family of hyperplane fields on Y' that are contact for  $s \neq 0$  and give a confoliation for s = 0. We claim that  $\xi_0$  has an almost complex structure that makes it into an almost contact structure that is homotopic through almost contact structures to the almost contact structures on  $\xi_s$  for  $s \neq 0$ . To see this fix a metric on Y' and let vbe the (oriented) unit normal vector to  $\xi_0$ . Since  $\xi_s$  is a smooth family of hyperplane fields there is some small s such that  $\xi_s$  is also transverse to v. We can now project  $\xi_s$  along v onto  $\xi_0$ . This projection will be a bundle isomorphism  $\xi_s \to \xi_0$  thus we can use it to define an almost complex structure on  $\xi_0$ . Similarly if we take  $\xi'_u = \ker((1-u)(\alpha_s + c_s\zeta_s) + u(\alpha_0 + c_0\zeta_0))$ , for  $u \in [0,1]$ , then we can use this projection to define an almost complex structure on  $\xi'_u$  for all u. That is  $\xi_0$  with this almost complex structure is homotopic through almost contact structures to  $\xi_s$ . We notice that  $\alpha_0$  is  $\lambda + \beta$  where  $\beta$  is a 1–form on  $D^2 \times T^2$ . (Recall that  $Y' = W \times D^2 \times T^2$ .) So  $\xi_0$  can be decomposed as  $\xi' \oplus D$  where D is a 4-dimensional distribution. The projection map  $p: Y' \to D^2 \times T^2$  maps D isomorphically onto the tangent space of  $D^2 \times T^2$ . We can use this isomorphism to put an almost complex structure on  $D^2 \times T^2$  which will be used below.

We have homotoped our contact structure to an almost contact structure on  $W \times [a,b] \times [\delta'',\delta'] \times T^2$  that is given as the kernel of  $\lambda + \beta$ , but notice that the homotopy is fixed near the boundary of our manifold so this is a homotopy of almost contact structures on our entire manifold.

Step 2: We will further homotope the almost contact structure on  $W \times [a,b] \times [\delta'',\delta'] \times T^2$  to be  $\lambda + e^t \alpha_{std}$ . For this consider the 1-parameter family of 1-forms  $\beta_s = \lambda + e^t \left(s\alpha_{std} + (1-s)\beta\right)$ . Notice that  $\xi_s = \ker \beta_s$  is always a hyperplane field and  $\xi_s = \xi' \oplus D_s$  where  $\xi' = \ker \lambda$  is the contact structure on W and  $D_s$  is a 4-dimensional distribution. Moreover if  $p: W \times [a,b] \times [\delta'',\delta'] \times T^2 \to [a,b] \times [\delta'',\delta'] \times T^2$  is the projection, then dp is an isomorphism from  $D_s$  to the tangent space of  $[a,b] \times [\delta'',\delta'] \times T^2$ . We can use this isomorphism to induce an almost complex structure on  $D_s$  for all s and thus  $\xi_s$  is an almost contact structure (as  $\xi'$  clearly has an almost complex structure since it is contact).

**Step 3:** We are left to extend the homotopy above over the region  $N_{\epsilon''} \times S(\delta)$ . Notice that we can assume that there is some  $\eta$  such that

$$W \times [a, a + \eta] \times [\delta'', \delta'] \times T^2 = (W \times [a, b] \times [\delta'', \delta'] \times T^2) \cap (N_{\epsilon''} \times S(\delta)).$$

Thus we already have our homotopy defined on part of  $N_{\epsilon''} \times D_{\delta}$ . If we consider the 1-forms  $\beta_s = \lambda_{can} + (s\alpha_{std} + (1-s)\alpha_{ot}) + k(t,r)\,dr$  then  $\xi_s = \ker\beta_s$  is a hyperplane field on  $N_{\epsilon''} \times S(\delta)$  that extends the above homotopy, so we are left to see there is an almost complex structure on these hyperplane fields. (Notice that here is where we needed the term k so as to guarantee that  $\beta_s$  is non-singular.) To that end notice that  $\xi_s = \xi'_s + D_s$  where  $D_s = \ker((s\alpha_{std} + (1-s)\alpha_{ot}) + k(t,r)\,dr)$  on  $S^1 \times D^2$  and  $\xi'_s$  is a 2(n-1)-dimensional bundle that maps under the differential of the projection map  $N_{\epsilon''} \times S(\delta) \to N_{\epsilon''}$  isomorphically onto the tangent space of  $N_{\epsilon''}$ . Since  $d\lambda_{can}$  gives the tangent space to  $N_{\epsilon}$  a U(n-1) structure, we can use this isomorphism to give  $\xi'_s$  an almost complex structure. Moreover,  $D_s$  is an oriented 2-dimensional bundle and hence has an almost complex structure. Thus  $\xi_s$  has an almost complex structure for all s. It is clear

that where  $\beta_s$  is contact this almost complex structure agrees with the one induced by  $d\beta_s$  and hence agrees with the one constructed in Step 2. Thus we see this is a homotopy of almost contact structures and our proof is complete.

Using Theorem 1.1 we may now easily show all manifolds admitting contact structures admit ps-overtwisted ones.

*Proof of Theorem* 1.2. Let  $\xi$  be a contact structure on M. In a Darboux ball inside of M with coordinates  $(x_1, y_1, \ldots, x_n, y_n, z)$  and contact structure  $\ker(dz - \sum y_i \, dx_i)$  take a unit sphere B in the  $\{x_i\}$ -subspace. It is clear that B is an isotropic submanifold of M with trivial conformal symplectic normal bundle. Thus we may apply Theorem 1.1 to alter  $\xi$  to a contact structure containing an overtwisted family parameterized by B.

The statement about finding an overtwisted family with any core is proven in Theorem 5.6 below.  $\Box$ 

Proof of Theorem 1.3. Let  $\xi = \ker(dz - \sum_{i=1}^n y_i \, dx_i)$  be the standard contact structure on  $\mathbb{R}^{2n+1}$  where we are using Cartesian coordinates  $(x_1, y_1, \ldots, x_n, y_n, z)$ . Let  $\xi'$  be the result of performing a Lutz twist along some embedded isotropically parameterized family of transverse curves contained in some compact ball in  $\mathbb{R}^{2n+1}$ . Let  $B_i$  be a ball of radius  $\frac{1}{4}$  about the integral points on the z-axis and let  $\xi''$  be the result of performing a Lutz twist along some embedded isotropically parameterized family of transverse curves contained in each of the  $B_i$ . Clearly  $\xi$  can be contact embedded in any contact 2n+1 manifold (by Darboux's theorem), but neither  $\xi'$  nor  $\xi''$  can be embedded in a Stein fillable contact structure (like the standard contact structure on  $S^{2n+1}$ ), thus they are not contactomorphic to  $\xi$ . Finally notice that  $\xi'$  has the property that any compact set in  $\mathbb{R}^{2n+1}$  is contained in another compact set whose complement can be embedded in any contact manifold, whereas  $\xi'$  does not have this property. Thus  $\xi'$  is not contactomorphic to  $\xi''$ .

Remark 4.2. From Lemma 4.1 it is almost immediate that we can construct a contact structure on  $\mathbb{R}^{2n+1}$  which has an embedded overtwisted family modeled on any core which is parameterized by a closed embedding of  $\mathbb{R}$ . This is analogous to the unique "overtwisted at infinity" contact structure  $\ker(\cos r\,dz + r\sin r\,d\theta)$  on  $\mathbb{R}^3$  obtained by performing a "Lutz twist along the z-axis" in three dimension. In [18] a contact structure on  $\mathbb{R}^{2n+1}$  is constructed which contains a generalized overtwisted family at infinity (termed a generalized plastikstufe in that paper). With this in mind, it would be interesting to know the answer to the following question:

**Question 4.3.** *Is there a unique contact structure on*  $\mathbb{R}^{2n+1}$  *which contains an embedded overtwisted family parameterized by*  $\mathbb{R}$  *in the complement of any compact subset of*  $\mathbb{R}^{2n+1}$ .

## 5. FURTHER DISCUSSION

In the first subsection below we discuss a crude form of a half Lutz twist in high dimensions. The problem with this form of a Lutz twist is that it involves altering not only the contact structure on a manifold but the manifold itself. None the less this construction illustrates other ways the techniques in this paper can be used in constructing contact structures with various properties.

From our main theorem we see that the generalized full Lutz twist discussed in this paper does not affect the homotopy class of an almost contact structure, but one could ask how other modifications of a contact structure near a submanifold could affect the homotopy class of an almost contact structure. In the second subsection we discuss this issue. In the last subsection below we consider which submanifolds of a contact manifold can be the core of an overtwisted family (that is, which submanifolds can be the elliptic singularity of an overtwisted family).

5.1. **Generalized half Lutz twists.** It is interesting to observe that the branched cover construction in Lemma 3.2 cannot be used to perform a half Lutz twist. However one can modify that construction to perform a half Lutz twist at the expense of changing the topology of the ambient manifold.

Let  $(M, \xi)$  be a contact manifold of dimension 2n+1 and let B be an (n-1)-dimensional isotropic submanifold with trivial conformal symplectic normal bundle. According to the discussion in Section 4 we can, in any neighborhood of B, find a contact embedding of a neighborhood  $N_{\epsilon} \times S_{std}(d)$  in M where

 $N_{\epsilon}$  is a neighborhood of the zero section in  $T^*B$  and  $S_{std}(d)$  is the solid torus with contact structure from Section 2.5. Let W be the unit conormal bundle for B in  $T^*B$  which we may think of as a submanifold of the neighborhood above. Taking an  $S^1$  from the  $S_{std}(d)$  factor we see an embedding of  $W \times S^1$  in the above neighborhood. The submanifold  $W \times S^1$  has a neighborhood  $W \times S^1 \times D^3$  in M. Let M' be the manifold obtained from M by removing  $W \times S^1 \times D^3$  and gluing in its place  $N_{\epsilon} \times S^1 \times S^2$ .

**Proposition 5.1.** Let  $(M, \xi)$  be a contact manifold of dimension 2n+1 and let B be an (n-1)-dimensional isotropic submanifold with trivial conformal symplectic normal bundle. With the notation above we may extend  $\xi|_{M-(N_{\epsilon}\times S_{std}(d))}$  over M' to obtain a contact structure  $\xi'$  such that for some  $\epsilon''<\epsilon$  the contact structure  $\xi'$  on  $N_{\epsilon''}\times S(d)$  is contactomorphic to  $N_{\epsilon''}\times S_{ot}(d_{\pi})$ .

Proof. Following the outline in Subsection 3.1 we can define the desired contact structure on  $N_{\epsilon} \times S(d)$  everywhere except on  $W \times [a,b] \times [\delta'',\delta'] \times S^1 \times S^1$ . In the paper [6], Gay and Kirby construct an exact near symplectic structure on  $[a,b] \times [\delta'',\delta'] \times S^1 \times S^1$  that can be used as described at the end of Subsection 3.1 to try to extend the contact structure on all of  $N_{\epsilon} \times S(d)$ . More precisely, there is a 1-form  $\beta$  such that  $d\beta$  is symplectic on  $[a,b] \times [\delta'',\delta'] \times S^1 \times S^1$  away from a curve  $\{(c,c',\theta)\} \times S^1$ , where  $c \in (a,b),c' \in (\delta'',\delta')$  and  $\theta \in S^1$ . Thus  $\lambda + \beta$  is a contact form on  $W \times [a,b] \times [\delta'',\delta'] \times S^1 \times S^1$  away from  $W \times \{(c,c',\theta)\} \times S^1$  and has the necessary boundary conditions to glue to the desired contact structure. Let U be a neighborhood of  $W \times \{(c,c',\theta)\} \times S^1$ . It is shown in [6] that a neighborhood of the boundary of U is contactomorphic to  $W \times [x,y] \times S^1 \times S^2$  with the contact form  $\lambda + e^t\alpha'$  where  $\alpha'$  is a contact form on  $S^1 \times S^2$  giving the minimally overtwisted contact structure (that is the one in the same homotopy class of plane fields as the foliation of  $S^1 \times S^2$  by  $S^2$ 's). Consider U as  $[-y,-x] \times W \times S^1 \times S^2$  where we use the identity diffeomorphism on most factors and  $t \mapsto -t$  on the interval factor. Notice this is an orientation preserving diffeomorphism and the contact form in these coordinates can be taken to be  $e^t\lambda + \alpha'$ . Now we can glue in a neighborhood of the zero section in  $T^*B$  times  $S^1 \times S^2$  and extend the contact structure over this (using  $\lambda_{can} + \alpha'$ ).

Since the construction given in the proposition above changes the topology of the ambient manifold, it is not reasonable to think of it as a "real" half Lutz twist. So we are left with the following question.

**Question 5.2.** *Is there a way to perform a half Lutz twist without changing the topology of the manifold?* 

5.2. Almost contact structures and Lutz twists. As discussed in Subsection 2.4 an obstruction to two almost contact structures being homotopic is the Chern classes of the almost contact structure. In dimension 3 it is well known that Lutz twisting affects the first Chern class of the contact structure. In higher dimensions this is not the case.

In the proof of Theorem 1.1 above we showed that the homotopy class of almost contact structure is unchanged by a Lutz twist, but one might ask if the homotopy class can be affected with a generalized half Lutz twist (should one ever be defined that, unlike the construction in the previous subsection, does not change the topology of the ambient manifold).

**Proposition 5.3.** Let  $(M, \xi)$  be a closed contact (2n+1)-manifold for n>1. Suppose  $B\times S^1$  is an embedded isotropically parameterized family of transverse curves in  $(M, \xi)$  with B of dimension n-1. If  $\xi'$  is obtained from  $\xi$  by altering the contact structure in a neighborhood of  $B\times S^1$  then the Chern classes of  $c_k(\xi)$  and  $c_k(\xi')$  are equal for  $k<\frac{n+1}{2}$ .

Note that the proposition implies that the first Chern class of a contact structure cannot be affected by a Lutz twist except in dimension 3.

*Proof.* One can easily construct a handle decomposition of M in which a neighborhood of  $B \times S^1$  can be taken to be a union of handles of index larger than or equal to n+1. Moreover the contact structures  $\xi$  and  $\xi'$  are the same outside a neighborhood of  $B \times S^1$ , that is away from the handles that make up the neighborhood. As  $c_k$  is the primary obstruction to the existence of a (n-k+1)-frame over the 2k skeleton of M we see that  $c_k$  of  $\xi$  and  $\xi'$  must be the same for 2k < n+1.

In dimension 3 one can use Lutz twists to produce contact structures in any homotopy class of almost contact structure. One might hope to do this in higher dimensions as well, but clearly Proposition 5.3 shows

our notion of Lutz twist (even a more general one than defined here) cannot achieve this. So we ask the following question.

**Question 5.4.** *Is there some other notion of Lutz twisting that affects all the Chern classes of a contact structure?* 

Or more to the point we have the following question.

**Question 5.5.** Is there some notion of Lutz twisting, or some other modification of a contact structure, that will guarantee that any manifold M admitting a contact structure admits one in every homotopy class of almost contact structure?

5.3. Cores of overtwisted families. In [20] the ps-overtwisted contact structures came from ps-overtwisted contact structures of lower dimension. More precisely, the core of the overtwisted families constructed in dimension 2n+1 were constructed as a product of  $S^1$  and an overtwisted family in dimension 2n-1. Starting in dimension 3 where the core is just a point, one sees that all the cores of overtwisted families constructed in [20] are tori of the appropriate dimension. The ps-overtwisted contact structures constructed in [19] were constructed by taking the previous examples and performing surgery on the ambient manifold without affecting the overtwisted family. Thus, once again, we see that all the overtwisted families are modeled on tori. From our construction we can show the following result.

**Theorem 5.6.** Let  $(M, \xi)$  be a contact manifold of dimension 2n + 1. Given any (n - 1)-dimensional isotropic submanifold B in  $(M, \xi)$  with trivial conformal symplectic normal bundle there is a contact structure  $\xi'$  on M that contains an overtwisted family modeled on B. Moreover, if B is any abstract (n - 1)-dimensional manifold (that is not necessarily already embedded in M) with trivial complexified tangent bundle, then there is a contact structure on M with overtwisted family modeled on B.

*Proof.* The first statement is clear as we can find an embedded isotropically parameterized family of transverse curves  $B \times S^1$  as in Section 4 and then use Theorem 3.3 to perform a Lutz twist to produce a contact structure  $\xi'$  with an overtwisted family modeled on B.

For the second statement we need to see that given a B with the required properties we can embed it in  $(M,\xi)$  as an isotropic submanifold with trivial conformal symplectic normal bundle. It is clear, due to the dimensions involved, that B can be embedded in a ball in M. It is well known that isotropic submanifolds of dimension less than n satisfy an h-principle [3]. This h-principle states that if an embedding  $\psi: B \to M$  is covered by a bundle map TB to  $\xi$  sending the tangent planes of B to isotropic spaces in  $\xi$  then the embedding can be isotoped to an isotropic embedding. Thus we need to construct a bundle map TB to  $\psi^*\xi$  sending  $T_pB$  to an isotropic subspace of  $(\psi^*\xi)_p$ . In the end we will also want the conformal symplectic normal bundle to be trivial. This implies that we need to see a bundle isomorphism from  $T(T^*B) \oplus \mathbb{C}$  to  $\psi^*\xi$ . Since  $\psi$  can be taken to have its image in a Darboux ball of M we can assume that  $\psi^*\xi$  is the trivial bundle  $\mathbb{C}^n$ . Now it is clear that if  $T(T^*B) \cong TB \otimes \mathbb{C}$  is trivial then we have such an isomorphism.

From this theorem we see that it is easy to produce overtwisted families modeled on many manifolds. In particular, any oriented 2-manifold, respectively 3-manifold, can be realized as the core of an overtwisted family in a contact 7, respectively 9, manifold. Moreover, the vanishing of the first Pontryagin class of the tangent bundle of a simply connected 4-manifold is sufficient to guarantee it can be made the core of an overtwisted family in a contact 11-manifold. (To see this, notice that the vanishing of the Pontryagin class implies the vanishing of the second Chern class of the complexified tangent bundle and thus there is a complex 3-frame for the complexified tangent bundle. Thus the complexified tangent bundle splits as a trivial complex 3-dimensional bundle and a line bundle. The complex line bundle must also be trivial for if not the first Chern class of the complexified tangent bundle would be non-zero.) It would be very interesting to know the answer to the following question.

**Question 5.7.** If  $(M^{2n+1}, \xi)$  contains an overtwisted family modeled on B does it also contain an overtwisted family modeled on any, or even some, other (n-1)-manifold B' (satisfying suitable tangential conditions)?

In dimension 3, overtwisted contact structures are very flexible and various questions about them usually have a topological flavor. That is, if something is true topologically then it is frequently true for overtwisted

contact structures. For example, if two overtwisted contact structures are homotopic as plane fields in dimension 3 then they are isotopic, [2]. We also know that any overtwisted contact structure is supported by a planar open book (just like any 3–manifold), [5]. Thus if overtwisted families are the "right" generalization of overtwisted disks to higher dimensional manifolds then we would expect to have similar results. An affirmative answer to the question above would essentially say you have a lot of flexibility in the cores of overtwisted families. Theorem 5.6 is a step in that direction.

#### REFERENCES

- [1] Frédéric Bourgeois. Odd dimensional tori are contact manifolds. Int. Math. Res. Not., (30):1571-1574, 2002.
- [2] Yakov Eliashberg. Classification of overtwisted contact structures on 3-manifolds. Invent. Math., 98(3):623–637, 1989.
- [3] Yakov Eliashberg and Nikolai Mishachev. *Introduction to the h-principle*, volume 48 of *Graduate Studies in Mathematics*. American Mathematical Society, Providence, RI, 2002.
- [4] Yakov Eliashberg. Contact 3-manifolds twenty years since J. Martinet's work. Ann. Inst. Fourier (Grenoble), 42(1-2):165–192, 1992.
- [5] John B. Etnyre. Planar open book decompositions and contact structures. Int. Math. Res. Not., (79):4255-4267, 2004.
- [6] David T. Gay and Robion Kirby. Constructing symplectic forms on 4-manifolds which vanish on circles. Geom. Topol., 8:743–777 (electronic), 2004.
- [7] Hansjörg Geiges. An introduction to contact topology, volume 109 of Cambridge Studies in Advanced Mathematics. Cambridge University Press, Cambridge, 2008.
- [8] Emmanuel Giroux. Convexité en topologie de contact. Comment. Math. Helv., 66(4):637-677, 1991.
- [9] Emmanuel Giroux. Géométrie de contact: de la dimension trois vers les dimensions supérieures. In *Proceedings of the International Congress of Mathematicians, Vol. II (Beijing, 2002)*, pages 405–414, Beijing, 2002. Higher Ed. Press.
- [10] John W. Gray. Some global properties of contact structures. Ann. of Math. (2), 69:421-450, 1959.
- [11] Mikhail Gromov. Pseudoholomorphic curves in symplectic manifolds. Invent. Math., 82(2):307–347, 1985.
- [12] Ko Honda. On the classification of tight contact structures. I. Geom. Topol., 4:309–368 (electronic), 2000.
- [13] Yutaka Kanda. The classification of tight contact structures on the 3-torus. Comm. Anal. Geom., 5(3):413-438, 1997.
- [14] Robert Lutz. Sur quelques propriétés des formes differentielles en dimension trois. Thèse, Strasbourg, 1971.
- [15] William S. Massey. Obstructions to the existence of almost complex structures. Bull. Amer. Math. Soc., 67:559-564, 1961.
- [16] Dusa McDuff and Dietmar Salamon. *Introduction to symplectic topology*. Oxford Mathematical Monographs. The Clarendon Press Oxford University Press, New York, second edition, 1998.
- [17] Klaus Niederkrüger. The plastikstufe—a generalization of the overtwisted disk to higher dimensions. Algebr. Geom. Topol., 6:2473–2508, 2006.
- [18] Klaus Niederkrüger and Francisco Presas. Some remarks on the size of tubular neighborhoods in contact topology and fillability. arXiv.org:0812.2108, 2008.
- [19] Klaus Niederkrüger and Otto van Koert. Every contact manifolds can be given a nonfillable contact structure. *Int. Math. Res. Not. IMRN*, (23):Art. ID rnm115, 22, 2007.
- [20] Francisco Presas. A class of non-fillable contact structures. Geom. Topol., 11:2203–2225, 2007.
- [21] Alan Weinstein. Contact surgery and symplectic handlebodies. Hokkaido Math. J., 20(2):241–251, 1991.

# Erratum to: "On generalizing Lutz twists"

The proof of Lemma 3.5 in [EP] is incorrect and while the exact statement can be recovered the proof will not allow for the proof of Lemma 3.4 which is what is needed for the main results in the paper. One may give a proof of Lemma 3.4 based on recent work of Borman, Eliashberg and Murphy [BEM], thus recovering all the main theorems in the paper. Using this approach automatically creates an "overtwisted" contact structure and does not give an explicit construction of the contact structure. Below we repair the proof of Lemma 3.4 using [BEM] and also give a more explicit (overtwisted free) proof in dimension five as well as an approach that might be able to recover the original result when the dimension is congruent to 1 modulo 4 without the use of overtwisted contact structures. Another explicit proof in the five dimensional case can be found in [E].

*Acknowledgement:* We thank Yasha Eliashberg for pointing out the error in the proof of Lemma 3.5 in [EP]. We also apologize for taking so long to produce this erratum. The first author gratefully acknowledges the support of the NSF grant DMS-1309073.

## 6. OVERTWISTED CONTACT STRUCTURE APPROACH

We begin by recalling some notation from Section 3 of [EP] and the statement of Lemma 3.4. See [EP] for more details.

Suppose we are given the standard contact structure  $\xi_{std} = \ker \alpha_{std}$  on  $S^1 \times D^2_{\delta}$ , where  $D^2_{\delta}$  is the disk of radius  $\delta$  about the origin in  $\mathbb{R}^2$  and  $\alpha_{std} = d\phi + r^2 d\theta$ . We can choose  $0 < \delta'' \ll \delta' < \delta$  and set

$$\alpha_{ot} = k(r) d\phi + l(r) d\theta$$

where k and l are chosen so that l'(r)k(r) - k'(r)l(r) > 0, k(r) = 1 and  $l(r) = r^2$  for  $r \in [0, \delta''] \cup [\delta', \delta]$  and the curve (k(r), l(r)) winds around the origin once as r runs from 0 to  $\delta$ . One can preform a full Lutz twist by replacing  $\xi_{std}$  with  $\xi_{ot} = \ker \alpha_{ot}$  on  $S^1 \times D^2_{\delta}$ .

For any manifold B let  $N_{\epsilon}$  be a neighborhood of the zero section in  $T^*B$  and denote the Liouville form by  $\lambda_{can}$ . Choose some  $0 < \epsilon'' \ll \epsilon' < \epsilon$ . Recall we want to replace  $\ker(\lambda_{can} + \alpha_{std})$  on  $N_{\epsilon'} \times S^1 \times D^2_{\delta}$  with  $\ker(\lambda_{can} + \alpha_{ot})$ .

We begin to define a contact structure  $\xi$  on  $N_\epsilon \times S^1 \times D^2_\delta$  as follows.

$$\xi = \begin{cases} \ker(\lambda_{can} + \alpha_{std}) & \text{ on } \left( \overline{(N_{\epsilon} - N_{\epsilon'})} \times S^{1} \times D_{\delta}^{2} \right) \\ & \cup \left( N_{\epsilon} \times S^{1} \times \overline{(D_{\delta}^{2} - D_{\delta'}^{2})} \right) \\ & \cup \left( N_{\epsilon} \times S^{1} \times D_{\delta''}^{2} \right) \\ \ker(\lambda_{can} + \alpha_{ot}) & \text{ on } N_{\epsilon''} \times S^{1} \times D_{\delta}^{2}. \end{cases}$$

Notice that  $\ker(\lambda_{can} + \alpha_{std})$  and  $\ker(\lambda_{can} + \alpha_{ot})$  agree on  $N_{\epsilon''} \times S^1 \times \left(\overline{(D_\delta^2 - D_{\delta'}^2)} \cup D_{\delta''}^2\right)$  and thus  $\xi$  is well-defined where it is defined. We claim that  $\xi$  may be extended over the rest of  $N_\epsilon \times S^1 \times D_\delta^2$ . That is we need to extend  $\xi$  over  $\overline{(N_{\epsilon'} - N_{\epsilon''})} \times S^1 \times \overline{(D_{\delta'}^2 - D_{\delta''}^2)}$ .

To this end we notice that if we denote by  $\lambda$  the 1-form  $\lambda_{can}$  restricted to the unit cotangent bundle W of  $T^*B$  then there are numbers a and b and a diffeomorphism of  $\overline{(N_{\epsilon'}-N_{\epsilon''})}$  to  $[-b,-a]\times W$  that takes the 1-form  $\lambda_{can}$  to  $e^t\lambda$  where t is the coordinate on [-b,-a]. Thus we can write  $\overline{(N_{\epsilon'}-N_{\epsilon''})}\times S^1\times \overline{(D_{\delta'}^2-D_{\delta''}^2)}$  as  $W\times [a,b]\times [\delta'',\delta']\times T^2$ . This identification is orientation preserving where we have sent t to -t. Near t=a,t=b and  $r=\delta',\delta''$  we have (the germ of) a contact form defined as the kernel of  $e^{-t}\lambda+\alpha$  where  $\alpha$  is either  $\alpha_{std}$  or  $\alpha_{ot}$ . Of course this contact structure is also defined by  $\lambda+e^t\alpha$ . So we see that we need to construct a contact structure on  $W\times [a,b]\times [\delta'',\delta']\times T^2$  that is equal to the kernel of  $\lambda$  plus the symplectization of  $\alpha_{ot}$  near t=a and t=a0, t=a1, t=a2, t=a3 and t=a4, t=a3, t=a4, t=a4, t=a5, t=a

Lemma 3.4 from [EP] asserts such a contact structure exists. It is easy to check that  $\alpha_{ot}$  and  $\alpha_{std}$  restricted to  $[\delta'', \delta'] \times T^2$  are homotopic, rel boundary, as plane fields. Let  $\alpha_t$  be the homotopy. Now  $e^{-t}\lambda + \alpha_{f(t)}$ , for some function f(t), extends the contact form above to a nonsingular form on all of  $W \times [a, b] \times [\delta'', \delta'] \times [a, b]$ 

 $T^2$ . Moreover its kernel splits as  $\xi^2 \oplus \xi'$  where  $\xi^2$  is contained in the tangent space of  $[\delta'', \delta'] \times T^2$  and  $\xi'$  projects isomorphically onto the tangent space of  $W \times [a,b]$ . Thus  $\xi'$  inherits an complex structure from  $e^{-t}\lambda$  and  $\xi^2$  inherits one as an oriented plane field. Thus we have constructed an almost contact structure on  $W \times [a,b] \times [\delta'',\delta'] \times T^2$  that extends our given contact structure. The main result of [BEM] implies this almost contact structure is homotopic to an actual contact structure by a homotopy that is fixed outside any open neighborhood of the "non-contact" region. The resulting contact structure can be taken to be the one promised by Lemma 3.4 in [EP]. We finally note that the almost contact structure constructed above, and hence the contact structure, is homotopic through almost contact structures to the original contact structure.

## 7. CONVEXITY/CONCAVITY APPROACH

We begin with two simple observations.

**Lemma 7.1.** Suppose there is a contact structure on a manifold X such that a boundary component of X has a neighborhood of the form  $[a,b] \times M \times S^1$  where  $\{b\} \times M \times S^1$  is  $\partial X$  and the contact structure is given by the kernel of  $d\theta + e^t \eta$  for contact form  $\eta$  on M,  $\theta$  the angular coordinate on  $S^1$ , and t the coordinate on [a,b]. Then the contact structure can be altered near this boundary component so that it is given by the kernel of  $-d\theta + e^{-t}\eta$ .

This result was established in the proof of Theorem 1 in [GS]. Our second observation is a simple corollary of [BCS].

**Lemma 7.2.** Given any contact from  $\eta$  on a manifold M, there is a contact structure on  $X = I \times M \times S^1$ , where I is some interval, such that each boundary component has a neighborhood of the form  $[a,b] \times M \times S^1$  with  $\{b\} \times M \times S^1$  the boundary component and the contact form is given here by  $d\theta + e^t \eta$ .

**Remark 7.3.** We will only need to use Lemma 7.2 in the case  $M = S^2 \times S^1$  and the contact structure  $\xi$  is the one obtained from the tight one via a full Lutz twist. In this case we do not need to use [BCS] but can get a contact structure on  $[a,b] \times (S^2 \times S^1) \times S^1$  by noting that the unit cotangent bundle of  $S^2 \times S^1$  is  $S^2 \times (S^2 \times S^1)$  with a contact structure into which  $(S^2 \times S^1, \xi)$  embeds as  $\{p\} \times S^2 \times S^1$ . Taking another point q near p we get another contact embedding of  $(S^2 \times S^1, \xi)$ . The desired contact structure is then constructed as in the proof below.

Proof. To construct this desired contact structure we start with the contact structure  $\xi = \ker \eta$  on M and notice that [BCS] give a contact structure on  $S^2 \times M$  such that for two points  $p_1$  and  $p_2$  in  $S^2$  the submanifolds  $\{p_i\} \times M$  are contact embeddings of  $(M,\xi)$ . Thus these two submanifolds have neighborhoods  $N_i$  of the form  $D^2 \times M$  with contact form  $r^2 d\theta + \eta'$ , where  $\eta' = f\eta$  for some positive function f, and we can think of  $C = \overline{(S^2 \times M) - (N_1 \cup N_2)}$  as a trivial cobordism from  $\partial N_1 = S^1 \times M$  to  $\partial N_2 = S^1 \times M$ , which of course is diffeomorphic to  $I \times M \times S^1$ . Now near the boundary  $\partial(D^2 \times M)$  we have a neighborhood  $[a,b] \times S^1 \times M$  so that the contact form can be written  $e^t d\theta + \eta'$ . This contact structure is also given by the form  $d\theta + e^{-t}\eta'$ . By gluing a piece of the symplectization of  $\eta$  times  $S^1$  to this boundary component we can arrange the form to be  $d\theta + e^{-t}\eta$  (but for different interval [a,b]). To think of  $[a,b] \times S^1 \times M$  as a neighborhood of a boundary component of C we need to have the outward normal first (recall  $\{a\} \times S^1 \times M$  is a boundary component of C0 and move C1 to be the final factor in the product. So to give an oriented neighborhood of C2 we use the (orientation preserving) diffeomorphism  $[a,b] \times S^1 \times M \to [-b,-a] \times M \times S^1$  given by  $(t,\theta,p) \mapsto (-t,p,\theta)$ . This sends the contact form to  $d\theta + e^t\alpha$  and thus gives the desired form near the boundary of C.

*Conjecture.* Lemmas 7.1 and 7.2 are both true with  $S^1$  is replaced with a manifold W whose dimension is congruent to 1 modulo 4 with a contact form  $\lambda$  in place of  $d\theta$ .

**Remark 7.4.** We note that if W has dimension congruent to 3 module 4 then the two forms in Lemma 7.1 would not give the same orientation on X and hence one cannot hope for a direct analog of the lemma in this case.

**Remark 7.5.** Using overtwisted contact structures one can prove the conjecture, so the conjecture is really asking for an "overtwisted fee", and hopefully more explicit, proof. To see how to prove the conjecture pertaining to Lemma 7.1 using overtwisted contact structures recall that proof of the conjecture in [GS] for the  $W=S^1$  case basically constructs a contact structure on  $[a,b] \times M \times S^1$  that near each boundary looks like  $e^{\pm t} \eta \pm d\theta$  and then symplectically glues this to X. The construction in that paper applied to  $[a,b] \times M \times W$  will yield an almost contact structure that is

contact near the boundary and has the desired form near the boundary. We now get the desired contact structure from [BEM]. One can find similar functions to construct an almost contact structure that can be used to prove Lemma 7.2 with the results from [BEM].

We will use the lemmas above to show how to recover the proof of the main results in [EP] in dimension 5 and note that if the above conjecture is true then we also recover the main results in dimensions congruent to 1 modulo 4. A key tool we will use are round 1–handles.

7.1. **Round 1–handles.** We now show how to attach a round 1–handle to a 4–manifold and consider its effect on the symplectic and contact geometry of the manifold and its boundary.

First on the purely topological level notice that we are attaching  $h_r^1 = D^1 \times D^2 \times S^1$  to a 4-manifold X along  $S^0 \times D^2 \times S^1$ . That is we are gluing  $h_r^1$  to X along two solid tori. Attaching the round handle removes these two solid tori from  $\partial X$  and glues in  $D^1 \times S^1 \times S^1 = D^1 \times T^2$ , a thickened torus.

If X is a symplectic manifold with convex boundary then we can attach a round 1-handle along a pair of Legendrian knots  $L_1 \cup L_2$  in  $\partial X$ . More specifically we pick a point on each Legendrian knot and attach a Stein 1-handle to X so that its attaching sphere is precisely these two points. The effect on  $\partial X$  is to do a (possibly internal) connected sum and thus in the boundary of X with the 1-handle attached we have the Legendrian knot  $L = L_1 \# L_2$  (more specifically L is the union of the parts of the  $L_i$  outside the attaching regions of the 1-handle and two arc running over the boundary of the 1-handle). Now attach a Stein 2-handle to L. The result will be X with a round 1-handle attached and the symplectic structure of X extended over the round handle so that the new boundary is still convex. (Of course if X was an exact symplectic manifold the so is the result of attaching the round 1-handle.)

What happens to the contact structure on the boundary of X when a round 1-handle is attached is described in the following lemma.

**Lemma 7.6.** Let X be a symplectic manifold strongly filling the contact manifold  $(M, \xi)$  and let X' be the result of attaching a round 1-handle along the Legendrian knots  $L_1$  and  $L_2$ . The boundary of X' will be denoted  $(M', \xi')$ . The contact manifold  $(M', \xi')$  can be gotten from  $(M, \xi)$  by removing standard neighborhoods of the  $L_i$  and then gluing the resulting boundaries together by an orientation reversing diffeomorphism that preserves the meridians and contact framing on the tori.

Proof. Let  $N_i$  be a standard neighborhood of  $L_i$ . Recall that means that the boundary of  $N_i$  is convex with two dividing curves each of slope  $tb(L_i)$ . We can assume the above procedure for attaching a round 1-handle is done on the interior of the  $N_i$ . Notice that the resulting manifold the tori  $\partial N_1$  and  $\partial N_2$  co-bound a thickened torus  $N = T^2 \times [0,1]$  and the contact structure on M' - N agrees with the one on  $M - (N_1 \cup N_2)$ . It is easy to see that the meridian of  $N_1$  is isotopic to the meridian of  $N_2$  by an isotopy going over the boundary of the attached 1-handle. We now claim there is an annulus in N over which we can isotope a dividing curve of  $N_1$  to a dividing curve of  $N_2$ . To see this notice we can band sum a dividing curve on  $N_1$  to one on  $N_2$  and that will result in a curve  $\gamma$  on the boundary of a neighborhood of  $L_1 \# L_2$  with slope  $tb(L_1) + tb(L_2)$ . Since the Thurston-Bennequin number of  $L_1 \# L_2$  is  $tb(L_1) + tb(L_2) + 1$  we see that after Legendrian surgery on  $L_1 \# L_2$  the curve  $\gamma$  bounds a disk. This disk plus the band sum disk will form an annuls in M' with boundary a dividing curve on  $\partial N_1$  and one on  $\partial N_2$ .

Thus the contact structure on N is one that induces dividing curves of the same slope on its two boundary tori. We claim the contact structure on N is invariant in the [0,1] direction (that is N is just a neighborhood of a convex torus). This will finish the proof. To see this consider  $S^1 \times S^2 \cup S^1 \times S^2$  with the unique tight contact structure on it. Let  $L_1$  be a Legendrian in the first copy of  $S^1 \times S^2$  that is isotopic to  $S^1 \times \{pt\}$  and similarly for  $L_2$  in the second copy of  $S^1 \times S^2$ . This contact manifold is Stein fillable by  $S^1 \times D^3 \cup S^1 \times D^3$  and the result of attaching a round 1-handle will be the manifold  $S^1 \times D^3$ . Thus the M' in this case is  $S^1 \times S^2$  with its unique tight contact structure. If T did not have a vertically invariant contact structure on it then it would have some number of  $\pi$  twists and thus the contact structure on  $S^1 \times S^2$  would be overtwisted contradicting the fact that it is fillable.

7.2. Contact structures on  $D^3 \times S^1 \times S^1$ . The next theorem is the main result in this section and is stated only in the 5-dimensional case where it follows from Lemma 7.1 and 7.2, but the reader may easily check that the higher dimensional analog will also follow from the conjecture in dimensions congruent to 1 modulo 4.

**Theorem 7.7.** There is a contact structure on  $D^3 \times S^1 \times S^1$  such that near the boundary, which we write  $[a,b] \times (S^2 \times S^1) \times S^1$ , it is given by the contact form

$$e^t \alpha_{ot} + d\theta$$
,

where t is the coordinate on [a,b],  $\alpha_{ot}$  is the contact form on  $S^2 \times S^1$  giving the contact structure obtained from the unique tight contact structure by a full Lutz twist along  $\{pt\} \times S^1$  and  $\theta$  is the angular coordinate on the last  $S^1$  factor.

We begin with the following preliminary result.

**Lemma 7.8.** Let  $(M, \xi)$  be any contact (2n+1)-manifold. There is a contact structure on  $T^2 \times D^2 \times M$  such that near the boundary, which we write as  $[a, b] \times T^3 \times M$ , it is given by the contact form

$$e^t \alpha_2 + \alpha$$
,

where t is the coordinate on [a, b],  $\alpha_2$  is the contact from on  $T^3$  defined in Section 2.5 of the original paper [EP] (and corresponds to the Giroux torsion 1 contact structure on  $T^3$ ) and  $\alpha$  is a contact form for  $\xi$  on M.

*Proof.* On  $\mathbb{R}^2 \times T^2$  we have the 1–form  $\beta = p_1 d\theta_1 + p_2 d\theta_2$  where  $(p_1, p_2, \theta_1, \theta_2)$  are the obvious coordinates. Let  $X = D \times T^2$  where D is some disk about the origin in  $\mathbb{R}^2$ . Clearly  $X \times M$  is a contact manifold with contact form  $\beta + \alpha$ . In [EP], Lemma 3.6, we showed that  $T^2 \times M$  may be embedded in an arbitrarily small neighborhood of  $\{(0,0)\} \times T^2 \times M$  so that it is a contact submanifold. Now let Y be the double cover of  $X \times M$  branched over this submanifold. It is well known that Y has an induced contact structure, [G], that is just the pull-back contact structure away from the branching locus. One may easily check, or see the proof of Lemma 3.5 in [EP], that Y is precisely the manifold claimed in the lemma.

*Proof of Theorem* 7.7. We start with the contact structure on  $I \times (S^2 \times S^1) \times S^1$  given in Lemma 7.2 for the contact form  $\alpha_{ot}$  on  $S^1 \times S^2$ .

Notice that  $S^2 \times S^1$  with the contact structure  $\ker \alpha_{ot}$  can be understood as follows. There are two transverse curves  $T_i = S^1 \times \{p_i\}, i = 1, 2,$  and their compliment is  $T^2 \times (a,b)$  with a contact structure that is tangent to the (a,b) factor and rotates through an angle of  $5\pi$  (notice that we could have said  $(2k+1)\pi$  for any  $k \geq 1$  here due to the flexibility of overtwisted contact structures). Thus there are obvious Legendrian knots  $L_i$  approximating  $T_i$  with contact twisting 0 (measured in the product framing). If we attach a round 1-handle along  $L_1 \cup L_2$  then the result will be  $T^3$  with the contact structure  $\ker \alpha_2$ . Adding this Stein cobordism times  $S^1$  to the upper boundary of  $I \times S^2 \times S^1 \times S^1$  we obtain a manifold  $Y \times S^1$  where Y is a cobordism from  $S^2 \times S^1$  to  $T^3$  and one boundary component has a neighborhood of the form  $[-1,0] \times S^2 \times S^1 \times S^1$  with contact from given by  $e^t\alpha_{ot} + d$  theta and the other has a neighborhood of the form  $[a,b] \times T^3 \times S^1$  with contact from  $e^t\alpha_2 + d\theta$  (and  $\{b\} \times T^3 \times S^1$  is the boundary component of  $Y \times S^1$ ). We can now use Lemma 7.1 to alter this contact form near  $T^3 \times S^1$  so that it has the form  $e^{-t}\alpha_2 - d\theta$ . We can now glue this to the contact manifold  $T^2 \times D^2 \times S^1$  from Lemma 7.8 (where we use the contact form  $d\theta$  on  $M = S^1$ ). The result is a contact structure on  $D^3 \times S^1 \times S^1$  of the desired form. (This is easy to see as we clearly have a manifold of the form  $Y' \times S^1$  where Y' is  $D^2 \times T^2$  with a 2 and 3-handle attached so as to have upper boundary  $S^2 \times S^1$ .)

7.3. Completion of the proof (modulo the conjecture). Refer to the notation from Section 6. Recall we need to construct a contact structure on  $\overline{(N_{\epsilon'}-N_{\epsilon''})}\times S^1\times D^2_{\delta'}$  that is equal to the kernel of  $\lambda$  plus the symplectization of  $\alpha_{std}$  near t=a and  $r=\delta'$  and equal to the kernel of  $\lambda$  plus the symplectization of  $\alpha_{ot}$  near t=b.

In Theorem 7.7 we constructed a contact structure on  $D^3 \times S^1 \times S^1$  such that near the boundary it has the form  $e^t \alpha_{ot} + d\theta$ . Recall that the contact structure on  $S^2 \times S^1$  has two transverse knots  $K_1$  and  $K_2$  such that their complements is a  $T^2 \times \{a,b\}$  on which the contact structure is always tangent to the (a,b) factor and induces linear foliations on the tori  $T^2 \times \{pt\}$  that rotate  $3\pi$  as (a,b) is traversed. Let  $L_1$  be a Legendrian

approximation of  $K_1$ . Let  $L_2$  be a Legendrian approximation of the core transverse knot in  $S^1 \times D_{\delta'}$ . We can now attach a round 1-handle to  $[-1,0] \times S^2 \times S^1$  and  $[a,b] \times S^1 \times D_{\delta'}$  (with the structure  $e^t \alpha_{std}$ ). Notice that the upper boundary of the resulting manifold is  $S^1 \times D_{\delta'}$  with, by Lemma 7.6, the contact structure given by  $\alpha_{ot}$ . Thus when crossed with  $S^1$  we can glue in the rest of  $D^3 \times S^1 \times S^1$  resulting in a manifold diffeomorphic to  $S^1 \times [a,b] \times S^1 \times D_{\delta'}$  with a contact structure as desired. As discussed on at the end of Section 3.1 in [EP] we can use this contact structure to complete our Lutz twist.

#### REFERENCES

- [BEM] M. Borman, Y. Eliashberg, and E. Murphy. Existence and classification of overtwisted contact structures in all dimensions. *ArXiv e-prints*, April 2014.
- [BCS] Jonathan Bowden, Diarmuid Crowley, and András I. Stipsicz. The topology of Stein fillable manifolds in high dimensions I. *Proc. Lond. Math. Soc.* (3), 109(6):1363–1401, 2014.
- [E] John B. Etnyre. Contact structures on 5-manifolds. Preprint 2012, arXiv:1210.5208.
- [EP] John B. Etnyre and Dishant M. Pancholi. On generalizing Lutz twists. J. Lond. Math. Soc. (2), 84(3):670-688, 2011.
- [G] Hansjörg Geiges. An introduction to contact topology, volume 109 of Cambridge Studies in Advanced Mathematics. Cambridge University Press, Cambridge, 2008.
- [GS] Hansjörg Geiges and András I. Stipsicz. Contact structures on product five-manifolds and fibre sums along circles. *Math. Ann.*, 348(1):195–210, 2010.

SCHOOL OF MATHEMATICS, GEORGIA INSTITUTE OF TECHNOLOGY, 686 CHERRY St., ATLANTA, GA 30332-0160 *E-mail address*: etnyre@math.gatech.edu *URL*: http://math.gatech.edu/~etnyre

 $\label{lem:mathematics} Mathematics \ Group, \ International \ Centre \ for \ Theoretical \ Physics, \ Trieste, \ Italy \ \textit{E-mail address}: \ \texttt{dishant@ictp.it}$