Chemical Yields from Supernovae and Hypernovae

Ken'ichi Nomoto^{1,2}, Shinya Wanajo^{1,2}, Yasuomi Kamiya^{1,2}, Nozomu Tominaga³, and Hideyuki Umeda²

¹Institute for the Physics and Mathematics of the Universe, University of Tokyo Kashiwanoha 5-1-5, Kashiwa, Chiba 277-8568, Japan email: nomoto@astron.s.u-tokyo.ac.jp

²Department of Astronomy, University of Tokyo, Bunkyo-ku, Tokyo 113-0033, Japan ³National Astronomical Observatory, Mitaka, Tokyo 113-0033, Japan

Abstract. We review the final stages of stellar evolution, supernova properties, and chemical yields as a function of the progenitor's mass M. (1) 8 - 10 M_{\odot} stars are super-AGB stars when the O+Ne+Mg core collapses due to electron capture. These AGB-supernovae may constitute an SN 2008S-like sub-class of Type IIn supernovae. These stars produce little α -elements and Fepeak elements, but are important sources of Zn and light p-nuclei. (2) 10 - 90 M_{\odot} stars undergo Fe-core collapse. Nucleosynthesis in aspherical explosions is important, as it can well reproduce the abundance patterns observed in extremely metal-poor stars. (3) 90 - 140 M_{\odot} stars undergo pulsational nuclear instabilities at various nuclear burning stages, including O and Si-burning. (4) 140 - 300 M_{\odot} stars become pair-instability supernovae, if the mass loss is small enough. (5) Very massive stars with $M \gtrsim 300 M_{\odot}$ undergo core-collapse to form intermediate mass black holes.

Keywords. Galaxy: halo — gamma rays: bursts — nuclear reactions, nucleosynthesis, abundances — stars: abundances — stars: AGB — supernovae: general

1. Core-Collapse Supernovae and Progenitor Masses

The final stages of massive star evolution, supernova properties, and their chemical yields depend on the progenitor's masses M as follows (e.g., Arnett 1996):

- (1) 8 $10~M_{\odot}$ stars: These stars are on the AGB phase when the O+Ne+Mg core collapses due to electron captures. The exact mass range depends on the mass loss during the AGB phase. They undergo weak explosions being induced by neutrino heating. These stars produce little α -elements and Fe-peak elements, but are important sources of Zn and light p-nuclei. These AGB supernovae may constitute an SN 2008S-like sub-class of Type IIn supernovae.
- (2) 10 $90~M_{\odot}$ stars: These stars undergo Fe-core collapse to form either a neutron star (NS) or a black hole (BH), and produce a large amount of heavy elements from α -elements and Fe-peak elements. Observations have shown that the explosions of these Fe-core collapse supernovae are quite aspherical. In the extreme case, the supernova energy is higher than $10^{52}~{\rm erg~s^{-1}}$, i.e. a Hypernova. Nucleosynthesis in these jet-induced explosions is in good agreement with the abundance patterns observed in extremely metal-poor stars.
- (3) 90 140 M_{\odot} stars: These massive stars undergo nuclear instabilities and associated pulsations (ϵ -mechanism) at various nuclear burning stages depending on the mass loss and thus metallicity. In particular, if the mass loss is negligible, pulsations of O-cores and/or Si-cores due to O, Si-burning could produce dynamical mass ejection. Eventually, these stars undergo Fe-core collapse.

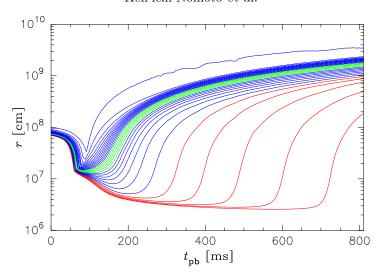


Figure 1. The change in the radius as a function of post-bounce time for material ejected from the collapsing O-Ne-Mg core (Kitaura *et al.* 2006).

- (4) $140 300 M_{\odot}$ stars: If these very massive stars (VMS) do not lose much mass, they become pair-instability supernovae (PISN). The star is completely disrupted without forming a BH and thus ejects a large amount of heavy elements, especially Fe.
- (5) Stars with $M \gtrsim 300 M_{\odot}$: These VMSs are too massive to be disrupted by PISN but undergo core collapse (CVMS), forming an intermediate-mass black hole (IMBH). Some mass ejection could be possible, associated with the possible jet-induced explosion.

Here we summarize the properties of the above supernovae and chemical yields in some detail.

2. 8 - 10 M_{\odot} AGB Stars undergoing Electron Capture Supernovae

 $2.1. \ \ Collapse \ \ of \ O+Ne+Mg \ \ Core \ \ induced \ \ by \ Electron \ \ Capture$

For 8 - 10 M_{\odot} stars, electrons become degenerate already in a C+O core. In a semi-degenerate C+O core, neutrino cooling leads to off-center ignition of carbon when the C+O core mass exceeds the critical mass of 1.06 M_{\odot} . The off-center carbon burning shell moves inward all the way to the center due to heat conduction (Nomoto 1984; Timmes & Woosley 1992; Garcia-Berro *et al.* 1997).

After exhaustion of carbon in the central region, an O+Ne+Mg core forms. The core mass does not exceed the critical mass of $1.37\,M_\odot$ for neon ignition and, hence, neon burning is never ignited (Nomoto 1984). Then the O+Ne+Mg core becomes strongly degenerate. The envelope becomes similar to the asymptotic giant-branch (super-AGB) stars (Hashimoto, Iwamoto, & Nomoto 1993; Poelarends et al. 2008) with a thin He burning shell that undergoes thermal pulses and s-process nucleosynthesis.

The final fate depends on the competition between the mass loss that reduces the envelope mass and the increase in the core mass through the H-He shell burning. If the mass loss is fast, an O+Ne+Mg white dwarf is formed, which could be the case for 8 M_{\odot} - $M_{\rm up}$ stars, where $M_{\rm up} \sim 9 \pm 0.5 M_{\odot}$ being smaller for smaller metallicity (Poelarends *et al.* 2008). For $M_{\rm up}$ - 10 M_{\odot} stars, the core mass grows to 1.38 M_{\odot} and the central density reaches 4 × 10⁹ g cm⁻³. The electron Fermi energy exceeds the threshold

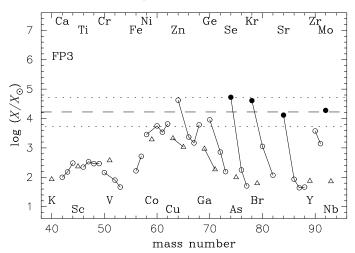


Figure 2. Mass fractions of isotopes (after decay) in the ejecta of model FP3 (Wanajo *et al.* 2009) relative to their solar values (Lodders 2003) as a function of the mass number. The even-Z and odd-Z isotopes are denoted by open circles and triangles, respectively. The p-nuclei are represented by filled symbols. The dotted horizontal lines indicate a "normalization band" between the largest production factor and a factor of ten smaller than that, along with the median value (*dashed line*).

for electron captures $^{24}\mathrm{Mg}(\mathrm{e}^-,\nu)$ $^{24}\mathrm{Na}$ (e⁻, ν) $^{20}\mathrm{Ne}$ and $^{20}\mathrm{Ne}$ (e⁻, ν) $^{20}\mathrm{F}$ (e⁻, ν) $^{20}\mathrm{O}$. The resultant decrease in Y_e triggers collapse (Nomoto 1987).

The hydrodynamical behavior of collapse and bounce is somewhat different from the iron core collapse of more massive stars (Fig. 1: Kitaura *et al.* 2006). The explosion energy is as low as $E \sim 10^{50}$ erg. The explosion is also suggested be close to spherical, thus producing little pulsar kick. The existence of pulsars in globular clusters might be explained by the electron capture supernovae (Kalgera *et al.* 2008).

2.2. Nucleosynthesis in Electron Capture Supernovae

Nucleosynthesis in the supernova explosion of a $9 M_{\odot}$ star has been investigated (Hofman *et al.* 2008; Wanajo *et al.* 2009) using thermodynamic trajectories taken from the explosion model (Kitaura *et al.* 2006). Here we summarize the results by Wanajo *et al.* (2009).

- 1. The unmodified model produces small amounts of α -elements and iron, but large amounts of $^{64}\mathrm{Zn}$, $^{70}\mathrm{Ge}$, and in particular, $^{90}\mathrm{Zr}$, with some light p-nuclei (e.g., $^{92}\mathrm{Mo}$; Fig. 2). This is due to the ejection of a large amount of neutron-rich matter ($Y_e = 0.46-0.49$), and might put severe constraints on the frequency of occurrence of this type of supernovae (Hofman et~al.~2008). However, the production of $^{90}\mathrm{Zr}$ does not serve as a strong constraint, because it is easily affected by a small variation of Y_e (see below).
- 2. The overproduction of 90 Zr becomes more moderate if the minimum Y_e is only 1-2% larger than that in the unmodified model. Such a change in the initial Y_e profile might be caused by convection that is not considered in the 1-D simulation (Kitaura et~al.~2006). In this case (model FP3: Fig. 2), the largest overproduction, which is shared by 64 Zn, 70 Se, and 78 Kr, falls to one-tenth that of the unmodified model. The 64 Zn production provides an upper limit to the occurrence of exploding O-Ne-Mg cores at about 20% of all core-collapse supernovae.
- 3. The ejecta mass of 56 Ni is $0.002-0.004\,M_{\odot}$, much smaller than the $\sim 0.1\,M_{\odot}$ in more massive progenitors. Convective motions near the mass cut may also affect the

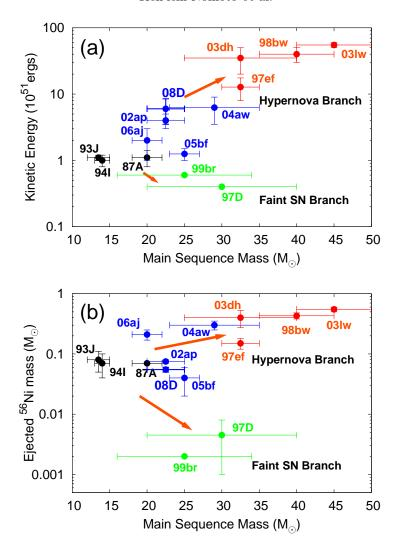


Figure 3. Upper: The kinetic explosion energy E as a function of the main sequence mass M of the progenitors for several supernovae/hypernovae. Hypernovae are the SNe with $E_{51} > 10$. Lower: Same as the upper panel, but for the ejected mass of 56 Ni.

 Y_e -distribution and thus the ⁵⁶Ni mass. See Wanajo *et al.* (2008) for a recent comparison between the electron capture supernova yields and abundances in the Crab Nebula.

2.3. Connection to Faint Supernovae

The expected small amount of 56 Ni as well as the low explosion energy of electron capture supernovae have been proposed as an explanation of the observed properties of low-luminosity SNe IIP, such as SN 1997D (Chugai & Utrobin 2000; Kitaura et al. 2006) and of the low luminosity of SN 2008S-like transients (Prieto et al. 2008; Thompson et al. 2008). The estimated 56 Ni masses of $\sim 0.002-0.008\,M_{\odot}$ for observed low-luminosity SNe II-P (Zampieri et al. 2003; Hendry et al. 2005) are in reasonable agreement with the presented results from O-Ne-Mg core explosions. An alternative possibility of such supernovae is that more massive stars ($\gtrsim 20\,M_{\odot}$) with low explosion energies suffer from fall-

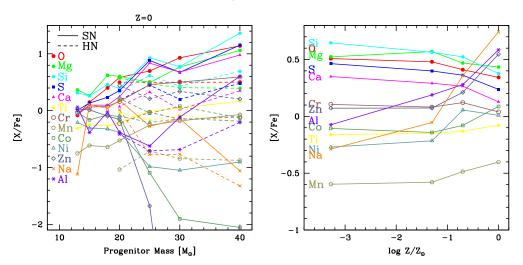


Figure 4. (Left:) Relative abundance ratios as a function of progenitor mass with Z=0. The solid and dashed lines show normal SNe II with $E_{51}=1$ and HNe. (Right:) The IMF weighted abundance ratios as a function of metallicity of progenitors, where the HN fraction $\epsilon_{\rm HN}=0.5$ is adopted. Results for Z=0 are plotted at $\log Z/Z_{\odot}=-4$ (Nomoto et al. 2006; Kobayashi et al. 2006).

back of freshly synthesized 56 Ni (Turatto et~al.~1998; Nomoto et~al.~2003; Zampieri et~al.~2003). A recent analysis of the progenitors of SNe IIP by Smartt et~al.~(2008) favors low mass progenitors. A lack of α -elements such as O and Mg in the case of collapsing O-Ne-Mg cores will be a key to spectroscopically distinguish between these two scenarios.

Recently, the progenitor of SN 2008S was discovered in the infrared, and it has been suggested that it was an AGB star (Prieto *et al.* 2008). If so, SN 2008S could belong to the electron capture supernovae.

The envelope of the AGB star is carbon-enhanced (Nomoto 1987). Then dust could easily be formed to induce mass loss. This may result in a deeply dust-enshrouded object such as the progenitor of SN 2008S (Prieto et al. 2008; Thompson et al. 2008). This might also imply that the mass range of the stars that end their lives as O-Ne-Mg supernovae is $\sim 9.5-10\,M_{\odot}$; their frequency, $\sim 7-8\%$ of all the core-collapse events, satisfies the constraint from our nucleosynthesis results (< 30%).

3. 10 - 90 M_{\odot} Stars undergoing Aspherical Explosions

These stars undergo Fe-core collapse and become Type II-P (plateau) supernovae (SNe II-P) if the red-supergiant-size H-rich envelope remains, and Type Ibc supernovae if the H-rich envelope has been stripped off by a stellar wind or Roche-lobe overflow. These SNe are the major sources of heavy elements from C to the Fe-peak.

Their yields depend on the progenitor's mass M, metallicity, and the explosion energy E. From the comparison between the observed and calculated spectra and light curves of supernovae, we can estimate M and E as shown in Figure 3 (Nomoto $et\ al.\ 2006$).

Three SNe (SNe 1998bw, 2003dh, and 2003lw) are associated with long Gamma-Ray Bursts (GRBs) (e.g., Woosley & Bloom 2006). The progenitors of these GRB-SNe tend to be more massive than $\sim 30 M_{\odot}$. Also GRB-SNe are all very energetic with the kinetic energy E exceeding 10^{52} erg, more than 10 times the kinetic energy of normal core-collapse

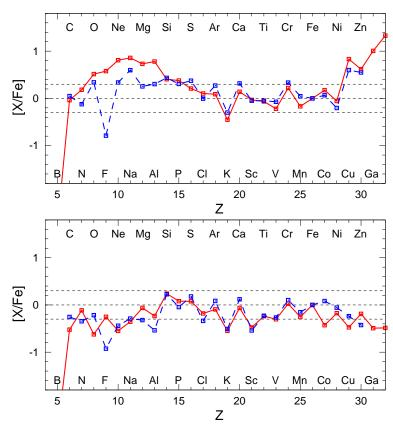


Figure 5. (*Upper*): Comparison of yields for $M=15M_{\odot}, Z=0.02$, and $E=1\times 10^{51}$ erg (red-solid: Nomoto *et al.* 2006; blue-dashed: Limongi *et al.* 2000). (*Lower*): Same as upper, but for $M=25M_{\odot}$.

SNe. Here we use the term 'Hypernova (HN)' to describe such hyper-energetic supernovae with $E_{51} = E/10^{51}$ erg $\gtrsim 10$ (Fig.3; Nomoto *et al.* 2004, 2006; Kobayashi *et al.* 2006).

3.1. Supernova and Hypernova Yields

Theoretical models of stellar evolution depend on the treatment of complicated physical processes, such as mixing due to convection and rotation, convective overshooting, mass loss, etc. Thus SN yields obtained by various groups are not necessarily in agreement. Figure 5 compares the yields of the models with $E=1\times 10^{51}$ erg and Z=0.02 for $M=15M_{\odot}$ (upper) and $M=25M_{\odot}$ (lower) (Nomoto et al. 2006; Limongi et al. 2000). These models include mass loss but not rotation. It is seen that two yields are in good agreement.

Figure 6 (upper) compares the yields of models with $E=1\times 10^{51}$ erg and Z=0.00 for $M=20M_{\odot}$ between the three groups (Nomoto et al. 2006; Limongi et al. 2000; Heger & Woosley 2008). These three yields are in good agreement. The smooth pattern in Heger & Woosley (2008) is due to the mixing-fallback effect (Umeda & Nomoto 2002) being taken into account in their model. This implies that the difference in the treatment of such mixing-fallback during the explosion is larger than other differences in presupernova models among the three groups.

Figure 6 (upper) also compares the observed averaged abundance pattern of the EMP stars (Cayrel et al. 2004) with the three theoretical models. We note that theoretical

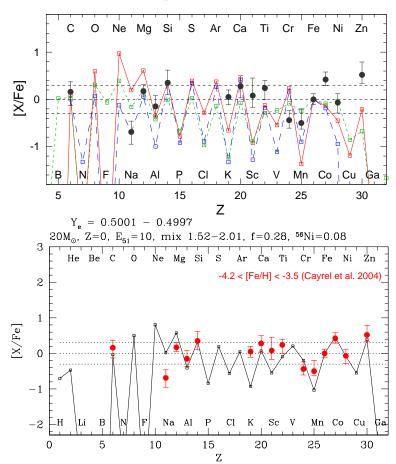


Figure 6. Averaged elemental abundances of stars with [Fe/H] = -3.7 (Cayrel *et al.* 2004) compared with yields for $M = 20M_{\odot}$ and Z = 0.0 (upper: Nomoto *et al.* 2006; Limongi *et al.* 2000; Heger & Woosley 2008) and the hypernova yield (lower: $20 M_{\odot}$, $E_{51} = 10$).

predictions of Zn, Co, Ti/Fe are much smaller than the observed ratios. The underproduction of these elements relative to Fe is much improved in the hypernova models (lower); this suggests that hypernovae play an important role in the chemical enrichment during early galactic evolution.

In the following section, therefore, we focus on nucleosynthesis in the high energy jet-induced explosions (Tominaga et al. 2007; Tominaga 2009). In the jet-like explosion, fallback can occur even for $E>10^{52}$ erg.

3.2. Nucleosynthesis in Jet-Induced Explosions and GRB-SN Connection

The observed late-time spectra indicate that the explosions of these Fe-core collapse supernovae are quite aspherical (Maeda *et al.* 2008; Modjaz *et al.* 2008). The extreme case is the hyper-aspherical explosions induced by relativistic jet(s) as seen in the GRB-SNe.

Recent studies of nucleosynthesis in jet-induced explosions have revealed the connection between GRBs and EMP stars as summarized in Figure 7 (Tominaga *et al.* 2007; Tominaga 2009). In this model for the $40M_{\odot}$ star, the jets are injected at a radius $R_0 \sim 900$ km with energy deposition rates in the range $\dot{E}_{\rm dep}$, $51 \equiv \dot{E}_{\rm dep}$, $10^{51} {\rm ergs \, s^{-1}} = 10^{51} {\rm ergs \, s^{-1}} = 10^{51} {\rm ergs \, s^{-1}}$

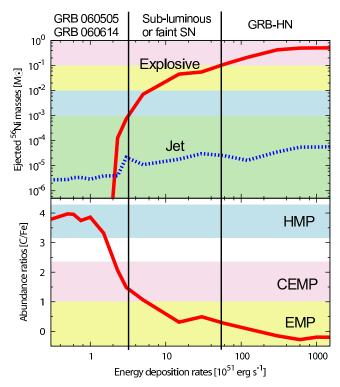


Figure 7. Upper: The ejected ⁵⁶Ni mass (red: explosive nucleosynthesis products, blue: the jet contribution) as a function of the energy deposition rate (Tominaga et al. 2007). The background color shows the corresponding SNe (red: GRB-HNe, yellow: sub-luminous SNe, blue: faint SNe, green: GRBs 060505 and 060614). Vertical lines divide the resulting SNe according to their brightness. Lower: the dependence of abundance ratio [C/Fe] on the energy deposition rate. The background color shows the corresponding metal-poor stars (yellow: EMP, red: CEMP, blue: HMP stars).

0.3-1500. The diversity of $\dot{E}_{\rm dep}$ is consistent with the wide range of the observed isotropic equivalent γ -ray energies and timescales of GRBs (Amati *et al.* 2007 and references therein). Variations of activities of the central engines, possibly corresponding to different rotational velocities or magnetic fields, may well produce the variation of $\dot{E}_{\rm dep}$.

The ejected $M(^{56}\mathrm{Ni})$ depends on \dot{E}_{dep} as follows (Fig. 7). Generally, higher \dot{E}_{dep} leads to the synthesis of larger $M(^{56}\mathrm{Ni})$ in explosive nucleosynthesis because of higher postshock densities and temperatures (e.g., Maeda & Nomoto 2003; Nagataki *et al.* 2006). If $\dot{E}_{\mathrm{dep},51} \gtrsim 60$, we obtain $M(^{56}\mathrm{Ni}) \gtrsim 0.1 M_{\odot}$, which is consistent with the brightness of GRB-HNe. Some C+O core material is ejected along the jet direction, but a large amount of material along the equatorial plane falls back.

For $\dot{E}_{\rm dep,51} \gtrsim 60$, the remnant mass is initially $M_{\rm rem}^{\rm start} \sim 1.5 M_{\odot}$ and grows as materials is accreted from the equatorial plane. The final BH mass is generally larger for smaller $\dot{E}_{\rm dep}$. The final BH masses range from $M_{\rm BH}=10.8 M_{\odot}$ for $\dot{E}_{\rm dep,51}=60$ to $M_{\rm BH}=5.5 M_{\odot}$ for $\dot{E}_{\rm dep,51}=1500$, which are consistent with the observed masses of stellar-mass BHs (Bailyn *et al.* 1998). The model with $\dot{E}_{\rm dep,51}=300$ synthesizes $M(^{56}{\rm Ni})\sim 0.4 M_{\odot}$, and the final mass of BH left after the explosion is $M_{\rm BH}=6.4 M_{\odot}$.

For low energy deposition rates ($\dot{E}_{\rm dep,51} < 3$), in contrast, the ejected ⁵⁶Ni masses ($M(^{56}{\rm Ni}) < 10^{-3}M_{\odot}$) are smaller than the upper limits for GRBs 060505 and 060614 (Della Valle *et al.* 2006; Fynbo *et al.* 2006; Gal-Yam *et al.* 2006).

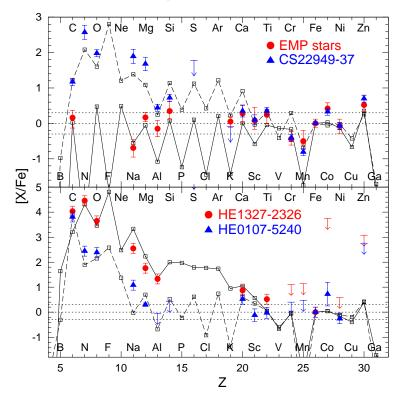


Figure 8. A comparison of the abundance patterns between metal-poor stars and models (Tominaga et al. 2007). Upper: typical EMP stars (red dots, Cayrel et al. 2004) and CEMP (blue triangles, CS 22949–37, Depagne et al. 2002) and models with $\dot{E}_{\rm dep,51}=120$ (solid line) and = 3.0 (dashed line). Lower: HMP stars: HE 1327–2326, (red dots, e.g., Frebel et al. 2005), and HE 0107–5240, (blue triangles, Christlieb et al. 2002, Bessell & Christlieb 2005) and models with $\dot{E}_{\rm dep,51}=1.5$ (solid line) and = 0.5 (dashed line).

If the explosion is viewed from the jet direction, we would observe the GRB without SN re-brightening. This may be the situation for GRBs 060505 and 060614. In particular, for $\dot{E}_{\rm dep,51} < 1.5$, ⁵⁶Ni cannot be synthesized explosively, and the jet component of the Fe-peak elements dominates the total yields (Fig. 8). The models eject very little $M(^{56}{\rm Ni})$ ($\sim 10^{-6}M_{\odot}$).

For intermediate energy deposition rates (3 $\lesssim \dot{E}_{\rm dep,51} <$ 60), the explosions eject $10^{-3} M_{\odot} \lesssim M(^{56} {\rm Ni}) < 0.1 M_{\odot}$, and the final BH masses are $10.8 M_{\odot} \lesssim M_{\rm BH} < 15.1 M_{\odot}$. The resulting SN is faint ($M(^{56} {\rm Ni}) < 0.01 M_{\odot}$) or sub-luminous ($0.01 M_{\odot} \lesssim M(^{56} {\rm Ni}) < 0.1 M_{\odot}$).

3.3. Abundance Patterns of Extremely Metal-Poor Stars

The abundance ratio [C/Fe] depends on $\dot{E}_{\rm dep}$ as follows. Lower $\dot{E}_{\rm dep}$ yields larger $M_{\rm BH}$ and thus larger [C/Fe], because the infall reduces the amount of inner core material (Fe) relative to that of outer material (C) (see also Maeda & Nomoto 2003). As in the case of $M(^{56}{\rm Ni})$, [C/Fe] changes dramatically at $\dot{E}_{\rm dep,51} \sim 3$.

The observed abundance patterns of EMP stars are good indicators of SN nucleosynthesis because the Galaxy was effectively unmixed at [Fe/H] < -3 (e.g., Tumlinson 2006). They are classified into three groups according to [C/Fe]:

(1) [C/Fe] ~ 0 , normal EMP stars (-4 < [Fe/H] < -3, e.g., Cayrel et al. 2004);

Table 1. Stability of Pop III and Pop I massive stars: \bigcirc and \times indicate that the star is stable or unstable, respectively. The *e*-folding time for the fundamental mode is shown after \times in units of 10^4 yr (Nomoto *et al.* 2003).

$M(M_{\odot})$ 8	0 100	120	150	180	300
) (7.02)				

- (2) $[C/Fe] \gtrsim +1$, Carbon-enhanced EMP (CEMP) stars (-4 < [Fe/H] < -3, e.g., CS 22949–37, Depagne *et al.* 2002);
- (3) [C/Fe] $\sim +4$, hyper metal-poor (HMP) stars ([Fe/H] < -5, e.g., HE 0107–5240, Christlieb et al. 2002; Bessell & Christlieb 2005; HE 1327–2326, Frebel et al. 2005).

Figure 8 shows that the abundance patterns of the averaged normal EMP stars, the CEMP star CS 22949–37, and the two HMP stars (HE 0107–5240 and HE 1327–2326) are well reproduced by the models with $\dot{E}_{\rm dep,51}=120,\ 3.0,\ 1.5,\ {\rm and}\ 0.5,\ {\rm respectively}.$ The model for the normal EMP stars ejects $M(^{56}{\rm Ni})\sim 0.2M_{\odot}$, i.e., a factor of 2 less than SN 1998bw. On the other hand, the models for the CEMP and the HMP stars eject $M(^{56}{\rm Ni})\sim 8\times 10^{-4}M_{\odot}$ and $4\times 10^{-6}M_{\odot}$, respectively, which are always smaller than the upper limits for GRBs 060505 and 060614. The N/C ratio in the models for CS 22949–37 and HE 1327–2326 is enhanced by partial mixing between the He and H layers during presupernova evolution (Iwamoto et al. 2005).

To summarize, (1) the explosions with large energy deposition rate, $\dot{E}_{\rm dep}$, are observed as GRB-HNe, and their yields can explain the abundances of normal EMP stars, and (2) the explosions with small $\dot{E}_{\rm dep}$ are observed as GRBs without bright SNe and can be responsible for the formation of the CEMP and the HMP stars. We thus propose that GRB-HNe and GRBs without bright SNe belong to a continuous series of BH-forming massive stellar deaths with relativistic jets of different $\dot{E}_{\rm dep}$.

4. $90-140M_{\odot}$ Stars undergoing Pulsational Nuclear Instabilities

These massive stars undergo nuclear instabilities and associated pulsations (ϵ -mechanism) at various nuclear burning stages. Because of the large contribution of radiation pressure in these stars, dynamical stability is very close to neutral. Even a slight contribution of electron-positron pair creation affects the stability. Thus the pulsation behavior is sensitive to their mass, mass loss rate, and metallicity.

To determine the above upper mass limit, the non-adiabatic stability of massive Pop III (Z=0) stars has been analyzed (Ibrahim et al. 1981; Baraffe et al. 2001; Nomoto et al. 2003). As summarized in Table 1 (Nomoto et al. 2003), the critical mass of a Pop III star is $128M_{\odot}$, while that of a Pop I star is $94M_{\odot}$. This difference stems from the very compact structure (with high central temperature) of Pop III stars. Stars more massive than the critical mass will undergo pulsation and mass loss. We note that the e-folding time of instability is much longer for Pop III stars than Pop I stars with the same mass, and thus the mass loss rate is much lower. Thus, massive Pop III stars could survive the instabilities without losing much mass.

Massive Pop III stars are formed through mass accretion, starting from a tiny core through collapse (e.g., Yoshida *et al.* 2008). Such an evolution with mass accretion starting from $M \sim 1 M_{\odot}$ has recently been studied by Ohkubo *et al.* (2006, 2008).

Figure 9 shows the evolutionary tracks of the central density and temperature in the later phases. For the models with mass accretion (M-2, YII), the central entropy in the

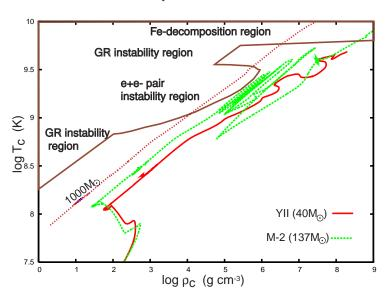


Figure 9. Evolutionary tracks of the central temperature and central density of very massive stars (Ohkubo *et al.* 2009). The numbers in brackets are the final masses for models YII and M-2. The $1000M_{\odot}$ stars (Ohkubo *et al.* 2006) are also shown.

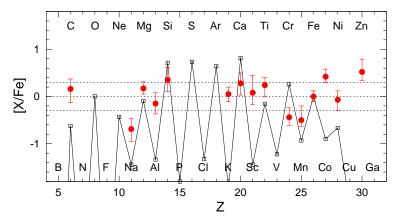


Figure 10. Comparison of the abundance patterns in the pair-instability supernova model $(M = 200M_{\odot}; \text{Umeda \& Nomoto 2002})$ and extremely metal-poor stars (Cayrel *et al.* 2004).

early stage is low, corresponding to the small stellar mass. During the main-sequence phase, the stellar mass increases to $\sim 40 M_{\odot}$ (YII) and $\sim 137 M_{\odot}$ (M-2), and the density-temperature track shifts toward corresponding higher entropy through hydrogen burning.

The star YII ($\sim 40 M_{\odot}$) ends its life in Fe-core collapse to form a black hole. The star M-2, whose final mass is $137 M_{\odot}$, undergoes nuclear instability due to oxygen and silicon burning and pulsates, as seen in Figure 9. Such pulsations are seen in stars with masses $90 M_{\odot} \lesssim M \lesssim 140 M_{\odot}$ (Nomoto et al. 2005; Woosley et al. 2007; Umeda & Nomoto 2008; Ohkubo et al. 2009). In the extreme case, the pulsation could induce dynamical mass ejection and optical brightening as might be observed in the brightest SN 2006gy (Woosley et al. 2007). The nuclear energy released is not sufficient to explode the whole star. After several oscillations, the star finally collapses to form a black hole.

5. 140 - 300 M_{\odot} Stars undergoing Pair-Instability Supernovae

These very massive stars (VMS) undergo pair-creation instability and are disrupted completely by explosive oxygen burning, as pair-instability supernovae (PISNe) (e.g., Barkat *et al.* 1967; Arnett 1996; Umeda & Nomoto 2002; Heger & Woosley 2002).

The abundance patterns of the ejected material for the 200 M_{\odot} star (Umeda & Nomoto 2002) are compared with EMP stars (Cayrel *et al.* 2004) in Figure 10. It is clear that PISN ejecta cannot be consistent with the large C/Fe observed in HMP stars and other Crich EMP stars. Also, the abundance ratios of iron-peak elements ([Zn/Fe] < -0.8 and [Co/Fe] < -0.2) in the PISN ejecta cannot explain the large Zn/Fe and Co/Fe ratios in typical EMP stars.

Therefore, the supernova progenitors that are responsible for the formation of EMP stars are most likely in the range of $M \sim 20-140~M_{\odot}$, but not more massive than 140 M_{\odot} . The absence of any indication of PISNe in EMP stars might imply that 140 - 300 M_{\odot} stars might not have formed from accretion in Pop III stars, or underwent significant mass loss, thus evolving into Fe core-collapse.

6. Very Massive Stars with $M>300M_{\odot}$ and Intermediate Mass Black Holes

It is possible that the First Stars were even more massive than $\sim 300 M_{\odot}$, if rapid mass accretion continues during the whole main-sequence phase of Pop III stars (Ohkubo *et al.* 2006, 2008). [Another possible scenario for any metallicity is that VMSs are formed by merging of less massive stars in the environment of very dense star clusters (e.g., Ebisuzaki *et al.* 2001; Portezies Zwart & van den Heuvel 2007)].

Such massive stars undergo core-collapse (CVMS: core-collapse VMS) as seen from the $1000~M_{\odot}$ star track in Figure 9. If such stars formed rapidly rotating black holes, jet-like mass ejection could produce processed material (Ohkubo et al. 2006). In fact, for moderately aspherical explosions, the patterns of nucleosynthesis match the observational data of both intracluster medium and M82 (Ohkubo et al. 2006). This result suggests that explosions of CVMS contribute significantly to the chemical evolution of gases in clusters of galaxies. For Galactic halo stars, predicted [O/Fe] ratios are smaller than the observational abundances. This result may support the view that Pop III CVMS could be responsible for the origin of intermediate mass black holes (IMBH).

This research has been supported in part by World Premier International Research Center Initiative (WPI Initiative), MEXT, Japan, and by the Grant-in-Aid for Scientific Research of the JSPS (18104003, 18540231, 20540226) and MEXT (19047004, 20040004).

References

Amati, L., Della Valle, M., Frontera, F., et al. 2007, $A \mathcal{E}\!A$ 463, 913

Arnett, W. D. 1996, Supernovae and Nucleosynthesis (Princeton: Princeton Univ. Press)

Bailyn, C.D., Jain, R.K., Coppi, P., & Orosz, J.A. 1998, ApJ 499, 367

Baraffe, I., Heger, A., & Woosley, S.E. 2001, Ap.J 550, 890

Barkat, Z., Rakavy, G., & Sack, N. 1967, PRL 18, 379

Bessell, M. S., & Christlieb, N. 2005, in V. Hill et al. (eds.), From Lithium to Uranium, Proc. IAU Symposium No. 228 (Cambridge: Cambridge Univ. Press), 237

Cayrel, R., et al. 2004, A&A 416, 1117

Christlieb, N., et al. 2002, Nature 419, 904

Chugai, N.N., & Utrobin, V.P. 2000, A&A 354, 557

Della Valle, M., et al. 2006, Nature 444, 1050

Depagne, E., et al. 2002, A&A 390, 187

Ebisuzaki, T., et al. 2001, ApJ 562, L19

Frebel, A., et al. 2005, Nature 434, 871

Fynbo, J.P.U., et al. 2006, Nature 444, 1047

Gal-Yam, A., et al. 2006, Nature 444, 1053

Garcia-Berro, E., Ritossa, C., & Iben, I., Jr. 1997, ApJ 485, 765

Hashimoto, M., Iwamoto, K., & Nomoto, K. 1993, ApJ 322, L206

Heger, A., & Woosley, S.E. 2002, ApJ 567, 532

Heger, A., & Woosley, S.E. 2008, ApJ submitted (arXiv:0803.3161)

Hendry, M. A., et al. 2005, MNRAS 359, 906

Hoffman, R.D., Müller, B., & Janka, H.-Th. 2008, ApJ 676, L127

Ibrahim, A., Boury, A., & Noels, A. 1981, A&A 103, 390

Iwamoto, K., Mazzali, P.A., Nomoto, K., et al. 1998, Nature 395, 672

Iwamoto, N., Umeda, H., Tominaga, N., Nomoto, K., & Maeda, K. 2005, Science 309, 451

Kalgero, J., et al. 2008, ApJ 670, 774

Kitaura, F.S., Janka, H.-Th., & Hillebrandt, W. 2006, A&A 450, 345

Kobayashi, C., Umeda, H., Nomoto, K., Tominaga, N., & Ohkubo, T. 2006, ApJ 653, 1145

Limongi, M., Straniero, & Chieffi, A. 2000, ApJS 129, 625

Lodders, K. 2003, ApJ 591, 1220

Maeda, K., & Nomoto, K. 2003, ApJ 598, 1163

Maeda, K., et al. 2008, Science 319, 1220

Modjaz, M., Kirshner, R.P., Blondin, S., Challis, P., & Matheson, T. 2008, ApJ 687, L9

Nagataki, S., Mizuta, A., & Sato, K. 2006, ApJ 647, 1255

Nomoto, K. 1984, ApJ 277, 791

Nomoto, K. 1987, ApJ 322, 206

Nomoto, K., Maeda, K., Umeda, H., Ohkubo, T., Deng, J., & Mazzali, P. 2003, in *IAU Symp. 212, A Massive Star Odyssey*, ed. V. D. Hucht, *et al.* (San Fransisco: ASP), 395 (astro-ph/0209064)

Nomoto, K., et al. 2004, in C.L. Fryer (ed.), Stellar Collapse (Astrophysics and Space Science: Kluwer), 277 (astro-ph/0308136)

Nomoto, K., et al. 2005, in The Fate of Most Massive Stars, ed. R. Humphreys & K. Stanek (ASP Ser. 332), 374 (astro-ph/0506597)

Nomoto, K., et al. 2006, Nuclear Phys A 777, 424 (astro-ph/0605725)

Ohkubo, T., Umeda, H., Maeda, K., Nomoto, K., Suzuki, T., Tsuruta, S., & Rees, M. J. 2006, ApJ 645, 1352

Ohkubo, T., Nomoto, K., Umeda, H., Yoshida, N., & Tsuruta, S. 2009, ApJ submitted (arXiv:0902.4573)

Poelarends, A. J. T., Herwig, F., Langer, N., & Heger, A. 2008, Ap.J 675, 614

Portezies Zwart, S. F., & van den Heuvel, E. P. J. 2007, Nature 450, 388

Prieto, J. L., et al. 2008, ApJ 681, L9

Smartt, S.J., Eldridge, J.J., Crockett, R.M., & Maund, J.R. 2008, MNRAS submitted (arXiv:0809.0403)

Thompson, T. A., et al. 2008, ApJ submitted (arXiv:0809.0510)

Timmes, F. X., & Woosley, S. E., 1992, ApJ 396, 649

Tominaga, N., Maeda, K., Umeda, H., Nomoto, K., Tanaka, et al. 2007, ApJ 657, L77

Tominaga, N. 2009, ApJ 690, 526

Tumlinson, J. 2006, ApJ 641, 1

Turatto, M., et al. 1998, ApJ 498, L129

Umeda, H., & Nomoto, K. 2002, ApJ 565, 385

Umeda, H., & Nomoto, K. 2008, ApJ 673, 1014

Wanajo, S., Nomoto, K., Janka, H.-T., Kitaura, F. S., & Müller, B. 2009, ApJ 695, 208

Woosley, S. E., & Bloom, J.S. 2006, ARA&A 44, 507

Woosley, S. E., Blinnikov, S., & Heger, A. 2007, Nature 450, 390

Yoshida, N., Omukai, K., & Hernquist, L. 2008, Science 321, 669

Zampieri, L., et al. 2003, MNRAS 338, 711