Classical and relativistic orbital effects of Sun's mass loss and the Earth's fate

Lorenzo Iorio¹

© Springer-Verlag ••••

Abstract We calculate the classical and general relativistic effects induced by an isotropic mass loss of a body on the orbital motion of a test particle around it. Concerning the Newtonian case, we perturbatively obtain negative secular rates for the osculating semimajor axis a, the eccentricity e and the mean anomaly \mathcal{M} , while the argument of pericenter ω does not undergo secular precession. Moreover, the anomalistic period is different from the Keplerian one and is larger than it. The true orbit, instead, expands, as shown by a numerical integration of the equations of motion in Cartesian coordinates. It is shown that, in fact, this is in agreement with the decreasing of a and e because they refer to the osculating Keplerian ellipses which approximate the trajectory at each instant. By assuming for the Sun $\dot{M}/M = -9 \times 10^{-14} \text{ yr}^{-1}$ it turns out that the Earth's perihelion position is displaced outward by 3 mm along the fixed line of apsides after each revolution. By applying our results to the phase in which the radius of the Sun, already moved to the Red Giant Branch of the Hertzsprung-Russell Diagram, will become as large as 1.20 AU in 1 Myr, we find that the Earth's perihelion position on the fixed line of the apsides will increase by only 10^{-2} AU (for $\dot{M}/M = -2 \times 10^{-7} \text{ yr}^{-1}$). Thus, even without invoking tidal effects and drag, the Earth should not avoid the engulfment in the expanded solar photosphere. The effects induced by general relativity consist of secular positive rates of the semimajor axis and the eccentricity. They are completely negligible in the present and future evolution of the Solar System.

Keywords gravitation – relativity – stars: mass-loss – celestial mechanics – methods: analytical – methods: numerical

Lorenzo Iorio

INFN-Sezione di Pisa. Permanent address for correspondence: Viale Unità di Italia 68, 70125, Bari (BA), Italy.

1 Introduction

In this paper we deal with the problem of determining the orbital effects induced by an isotropic variation of the mass of a central body on the motion of a test particle around it both in classical mechanics and in general relativity. This problem, although interesting in itself, is not only an academic one because of the relevance that it may have on the ultimate destiny of planetary companions in many stellar systems in which the host star experiences a mass loss, like our Sun (Schröder & Smith 2008). Another problem, related to the present one, which has recently received attention is the observationally determined secular variation of the Astronomical Unit (Krasinsky & Brumberg 2004; Standish 2005; Noerdlinger 2008; Klioner 2008). Moreover, increasing accuracy in astrometry pointing towards microarcsecond level (Jin, Imants & Perryman 2008), and long-term stability in clocks (Oskay et al. 2006) require to consider the possibility that smaller and subtler perturbations will be soon detectable in the Solar System.

Many treatments of the mass loss-driven orbital dynamics in the framework of the Newtonian mechanics, based on different approaches and laws of variation of the central body's mass, can be found in literature; see, e.g., (Jeans 1924, 1961; Armellini 1935; Hadjidemetriou 1963, 1966; Deprit 1983; Kevorkian & Cole 1996; Krasinsky & Brumber 2004; Noerdlinger 2008) and references therein. However, they are sometimes rather confused and involved giving unclear results concerning the behavior of the Keplerian orbital elements and the true orbit.

The plan of the paper is as follows. In Section 2 we will use the standard Gauss perturbative scheme to unambiguously work out the secular variations experienced by all the Keplerian orbital elements of a test particle moving in the gravitational field of a central mass experiencing a variation of its GM linear in

time. Then, we will clarify the meaning of the results obtained by performing a numerical integration of the equations of motion in order to visualize the true trajectory followed by the planet. Finally, we will apply our results to the future Sun-Earth scenario. In Section 3 we will work within the general relativistic gravito-electromagnetic framework by calculating the gravito-electric effects on all the Keplerian orbital elements of a freely falling test particle in a non-stationary gravitational field. Section 4 is devoted to a discussion of the findings of other researchers while Section 5 summarizes our results.

2 The Newtonian scenario

By defining

$$\mu \equiv GM \tag{1}$$

at a given epoch t_0 , the acceleration of a test particle orbiting a central body experiencing a variation of μ is, to first order in $t - t_0$,

$$\mathbf{A} = -\frac{\mu(t)}{r^2} \hat{\mathbf{r}} \approx -\frac{\mu}{r^2} \left[1 + \left(\frac{\dot{\mu}}{\mu} \right) (t - t_0) \right] \hat{\mathbf{r}}, \tag{2}$$

with $\dot{\mu} = \dot{\mu}|_{t=t_0}$; it is assumed constant throughout the temporal interval of interest $\Delta t = t - t_0$, as it is the case for most of the remaining lifetime of the Sun as a Main Sequence (MS) star (Schröder & Smith 2008). Note that $\dot{\mu}$ can, in principle, be due to a variation of both the Newtonian gravitational constant G and the mass M of the central body, so that

$$\frac{\dot{\mu}}{\mu} = \frac{\dot{G}}{G} + \frac{\dot{M}}{M}.\tag{3}$$

Note that, while the orbital angular momentum is conserved, this does not happen for the energy.

By limiting ourselves to the Solar System, it is quite realistic to assume that

$$\left(\frac{\dot{\mu}}{\mu}\right)(t-t_0) \ll 1\tag{4}$$

over most of its remaining lifetime: indeed, since \dot{M}/M is of the order of $10^{-14}~\rm yr^{-1}$ for the Sun (Schröder & Smith 2008), the condition of eq. (4) is satisfied for the remaining ≈ 8 Gyr before the Sun will approach the Red Giant Branch (RGB) in the Hertzsprung-Russell Diagram (HRD). Thus, we can treat it perturbatively with the standard methods of celestial mechanics. The unperturbed Keplerian ellipse

at epoch t_0 , assumed coinciding with the time of the passage at perihelion t_p , is characterized by

$$r = a(1 - e\cos E),$$

$$dt = \left(\frac{1 - e\cos E}{n}\right) dE,$$

$$\cos f = \frac{\cos E - e}{1 - e\cos E},$$

$$\sin f = \frac{\sqrt{1 - e^2}\sin E}{1 - e\cos E},$$
(5)

where a and e are the semimajor axis and the eccentricity, respectively, which fix the size and the shape of the orbit, $n=\sqrt{\mu/a^3}$ is its unperturbed Keplerian mean motion, f is the true anomaly, reckoned from the pericentre, and E is the eccentric anomaly. This would be the path followed by the particle for any $t>t_p$ if the mass loss would suddenly cease at t_p . Instead, the true path will be different because of the perturbation induced by $\dot{\mu}$ and the orbital parameters of the osculating ellipses approximating the real trajectory will slowly change in time.

The Gauss equation for the variation of the semimajor axis a is (Roy 2005)

$$\frac{da}{dt} = \frac{2e}{n\sqrt{1 - e^2}} \left(A_r \sin f + A_t \frac{p}{r} \right),\tag{6}$$

where A_r and A_t are the radial and transverse, i.e. orthogonal to the direction of $\hat{\mathbf{r}}$, components, respectively, of the disturbing acceleration, and $p = a(1 - e^2)$. In our

$$A = A_r = -\frac{\dot{\mu}}{r^2} (t - t_p), \tag{7}$$

i.e. we have an entirely radial perturbing acceleration; note that for $\dot{\mu} < 0$, i.e. a decrease in the body's GM, the total gravitational attraction felt by the test body, given by eq. (2), is reduced with respect to the epoch t_p . In order to have the secular, i.e. averaged over one orbital revolution, rate of the semimajor axis eq. (7) must be inserted into eq. (6), evaluated onto the unperturbed Keplerian ellipse with eq. (5) and finally integrated over $ndt/2\pi$ from 0 to 2π . Note that, from eq. (5), it can be obtained

$$t - t_p = \frac{E - e\sin E}{n}. (8)$$

As a result we have

$$\left\langle \frac{da}{dt} \right\rangle = -\frac{e}{\pi} \left(\frac{\dot{\mu}}{\mu} \right) a \int_0^{2\pi} \frac{(E - e \sin E) \sin E}{(1 - e \cos E)^2} dE$$
$$= 2 \left(\frac{e}{1 - e} \right) \left(\frac{\dot{\mu}}{\mu} \right) a. \tag{9}$$

Note that if μ decreases a gets reduced as well: $\langle \dot{a} \rangle < 0$ The Gauss equation for the variation of the eccentricity is (Roy 2005)

$$\frac{de}{dt} = \frac{\sqrt{1 - e^2}}{na} \left\{ A_r \sin f + A_t \left[\cos f + \frac{1}{e} \left(1 - \frac{r}{a} \right) \right] \right\}. \tag{10}$$

For $A = A_r$, it reduces to

$$\frac{de}{dt} = \left(\frac{1 - e^2}{2ae}\right) \frac{da}{dt},\tag{11}$$

so that

$$\left\langle \frac{de}{dt} \right\rangle = (1+e) \left(\frac{\dot{\mu}}{\mu} \right);$$
 (12)

also the eccentricity gets smaller for $\dot{\mu} < 0$.

As a consequence of the found variations of the semimajor axis and the eccentricity, the osculating orbital angular momentum per unit mass, defined by $L^2 = \mu a(1 - e^2)$, remains constant: indeed, by using eq. (9) and eq. (12), it turns out

$$\left\langle \frac{dL^2}{dt} \right\rangle = \mu \left\langle \dot{a} \right\rangle (1 - e^2) - 2\mu a e \left\langle \dot{e} \right\rangle = 0.$$
 (13)

The osculating total energy $\mathcal{E} = -\mu/2a$ decreases according to

$$\left\langle \frac{d\mathcal{E}}{dt} \right\rangle = \frac{\mu}{2a^2} \left\langle \dot{a} \right\rangle = \left(\frac{e}{1-e}\right) \frac{\dot{\mu}}{a}.$$
 (14)

The Gauss equation for the variation of the pericentre ω is (Roy 2005)

$$\frac{d\omega}{dt} = \frac{\sqrt{1 - e^2}}{nae} \left[-A_r \cos f + A_t \left(1 + \frac{r}{p} \right) \sin f \right] - \cos i \frac{d\Omega}{dt},$$
(15)

where i and Ω are the the inclination and the longitude of the ascending node, respectively, which fix the orientation of the osculating ellipse in the inertial space. Since $d\Omega/dt$ and di/dt depend on the normal component A_{ν} of the disturbing acceleration, which is absent in our case, and $A=A_{r}$, we have

$$\left\langle \frac{d\omega}{dt} \right\rangle = \frac{\sqrt{1 - e^2}}{2\pi e} \left(\frac{\dot{\mu}}{\mu} \right) \times \int_0^{2\pi} \frac{(E - e\sin E)(\cos E - e)}{(1 - e\cos E)^2} dE = (16)$$

the osculating ellipse does not change its orientation in the orbital plane, which, incidentally, remains fixed because $A_{\nu}=0$.

The Gauss equation for the mean anomaly \mathcal{M} , defined as $\mathcal{M} = n(t - t_p)$, (Roy 2005) is

$$\frac{d\mathcal{M}}{dt} = n - \frac{2}{na}A_r \frac{r}{a} - \sqrt{1 - e^2} \left(\frac{d\omega}{dt} + \cos i \frac{d\Omega}{dt}\right). \quad (17)$$

It turns out that, since

$$-\frac{2}{na}A_r\frac{r}{a}dt = \frac{2\dot{\mu}}{n^3a^3}(E - e\sin E)dE,\tag{18}$$

$$\left\langle \frac{d\mathcal{M}}{dt} \right\rangle = n + 2\left(\frac{\dot{\mu}}{\mu}\right);$$
 (19)

the mean anomaly changes uniformly in time at a slower rate for $\dot{\mu} < 0$. Moreover, the osculating Keplerian period

$$P^{\text{Kep}} = \frac{2\pi}{n} = 2\pi \sqrt{\frac{a^3}{\mu}},\tag{20}$$

which, by definition, yields the time elapsed between two consecutive perihelion crossings in absence of perturbation, decreases according to

$$\left\langle \frac{dP^{\text{Kep}}}{dt} \right\rangle = \frac{3}{2} P^{\text{Kep}} \frac{\langle \dot{a} \rangle}{a} = \frac{6\pi e \dot{\mu}}{(1-e)} \left(\frac{a}{\mu}\right)^{3/2}.$$
 (21)

Another consequence of the time variation of μ is that, although the perihelion does not secularly precess, the Keplerian period P^{Kep} does not anymore coincide with the anomalistic period P, i.e. the time elapsed between two consecutive crossings of the pericentre. From eq. (17) it is also possible to find an (approximate) expression for P. From the Kepler equation

$$\mathcal{M} = E - e \sin E,\tag{22}$$

it follows

$$dM = (1 - e\cos E)dE; (23)$$

by using it into eq. (17) it is possible to obtain

$$\frac{dt}{dE} \approx \frac{1 - e \cos E}{n} \left\{ 1 - \left(\frac{\dot{\mu}}{\mu}\right) \left[\frac{E - e \sin E}{n(1 - e \cos E)} \right] \times \left[2 - \left(\frac{1 - e^2}{e}\right) \frac{\cos E - e}{(1 - e \cos E)^2} \right] \right\}.$$
(24)

Its integration from 0 to 2π yields

$$P = \frac{2\pi}{n} \left[1 - \frac{2\pi}{n} \left(\frac{\dot{\mu}}{\mu} \right) \right]. \tag{25}$$

The anomalistic period P of the osculating ellipse is, thus, larger than P^{Kep} ; note that $P \to P^{\text{Kep}}$ for $\dot{\mu} \to 0$.

The variation of such an osculating quantity is

$$\left\langle \frac{dP}{dt} \right\rangle = \left\langle \frac{dP^{\text{Kep}}}{dt} \right\rangle \left[1 - 2 \left(\frac{\dot{\mu}}{\mu} \right) P^{\text{Kep}} \right] < 0.$$
 (26)

At first sight the results obtained here may be rather confusing: if the gravitational attraction of the Sun reduces in time because of its mass loss the orbits of the planets should expand (see the numerically integrated trajectory plotted in Figure 1 below), while we have seen that the semimajor axis and the eccentricity undergo secular decrements. Moreover, we found that the anomalistic period P, which does not coincide with the Keplerian one, decreases, while we expect that the orbital period increases. In fact, there is no contradiction and our analytical results do vield us realistic information on the evolution of a planet. Indeed, a and e refer to the osculating Keplerian ellipses which, at any instant, approximate the true trajectory which, instead, is not an ellipse being not bounded. Let us start at t_p from the osculating pericentre of the Keplerian ellipse corresponding to chosen initial conditions: let us use a heliocentric frame with the x axis oriented along the osculating pericentre. After a revolution, i.e. when the true radius vector of the planet has swept an angular interval of 2π , the planet finds itself again on the x axis, but at a larger distance from the starting point because of the orbit expansion induced by the Sun's mass loss. It is not difficult to understand that the osculating Keplerian ellipse approximating the trajectory at this perihelion passage is oriented as before because there is no variation of the (osculating) pericentre but has smaller semimajor axis and eccentricity; thus, it does not surprise that the related osculating anomalistic period decreases. And so on, revolution after revolution, until the perturbation theory can be applied, i.e. until $\dot{\mu}/\mu(t-t_p) << 1$. In Figure 1 the situation described so far is illustrated. For illustrative purposes we enhanced the overall effect by assuming $\dot{\mu}/\mu \approx 10^{-2} \text{ yr}^{-1}$ for the Sun; the initial conditions for the planet correspond to an unperturbed Keplerian ellipse with a = 1 AU, e = 0.8 with the present-day value of the Sun's mass in one of its foci. Note that the true orbital period, intended as the time elapsed between two consecutive crossings of the perihelion, is larger than the unperturbed Keplerian one which would amount to 1 yr for the Earth: indeed, after 2 yr the planet has not yet reached the perihelion for its second passage.

Now, if we compute the change Δr in the length of the osculating radius vector after a revolution we know how much the true path has expanded after two consecutive perihelion passages. By differentiating

$$r = a(1 - e\cos E) \tag{27}$$

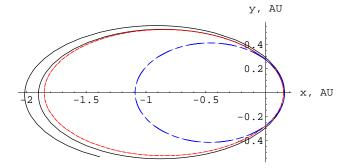


Fig. 1 Black continuous line: true trajectory obtained by numerically integrating the perturbed equations of motion in Cartesian coordinates over 2 years; the disturbing acceleration of eq. (2) has been adopted. The planet starts from the perihelion on the x axis. Just for illustrative purposes a mass loss rate of the order of 10^{-2} yr⁻¹ has been adopted for the Sun; for the planet initial conditions corresponding to a = 1 AU, e = 0.8 have been chosen. Red dashed line: unperturbed Keplerian ellipse at $t = t_0 = t_p$. Blue dash-dotted line: osculating Keplerian ellipse after the first perihelion passage. As can be noted, its semimajor axis and eccentricity are smaller than those of the initial unperturbed ellipse. Note also that after 2 years the planet has not yet reached the perihelion as it would have done in absence of mass loss.

one gets

$$dr = (1 - e\cos E)da - a\cos Ede + ae\sin EdE.$$
 (28)

Since

$$da = -\frac{2\mu e}{n^3 a^2} \frac{(E - e\sin E)\sin E}{(1 - e\cos E)^2} dE,$$
 (29)

and

$$de = -\frac{(1 - e^2)\dot{\mu}}{n^3 a^2} \frac{(E - e\sin E)\sin E}{(1 - e\cos E)^2} dE,$$
 (30)

it follows

$$\begin{split} \Delta r(E) &= \int_0^E \left\{ \frac{\dot{\mu}}{n^3 a^2} \left[\frac{(w-e\sin w)\sin w}{1-e\cos w} \right] \right. \\ &\times \left[\frac{(1-e^2)\cos w}{(1-e\cos w)} - 2e \right] + ae\sin w \right\} d (31) \end{split}$$

For the Earth, by assuming a=1 AU, e=0.01 and $\dot{\mu}/\mu=-9\times 10^{-14}~\rm yr^{-1},$ eq. (31) yields

$$\Delta r(2\pi) = 3 \times 10^{-3} \text{ m.}$$
 (32)

This means that at every revolution the position of the Earth is shifted along the true line of the apsides (which coincides with the osculating one because of the absence of perihelion precession) by 3 mm. By assuming that the Sun will continue to lose mass at the same rate for

other 8.14 Gyr, when it will move to the RGB in the HR diagram, the Earth will be only 2×10^{-4} AU more distant than now from the Sun at the perihelion. After entering the RG phase things will dramatically change because in only 1 Myr the Sun will have lost mass at a rate of about $2 \times 10^{-7} \text{ yr}^{-1}$ expanding up to 1.20 AU (Schröder & Smith 2008). In the meantime, according to our perturbative calculations, the perihelion distance of the Earth will only increase by 0.04 AU, thus preventing our planet to escape from engulfment in the expanding solar photosphere. In fact, by inspecting Figure 4 of (Schröder & Smith 2008) it appears that in the last Myr of the RGB a moderate variation of \dot{M}/M occurs giving rise to an acceleration of the order of $\ddot{M}/M \approx 10^{-13} \text{ yr}^{-2}$. Thus, a further quadratic term of the form

$$\left(\frac{\ddot{\mu}}{\mu}\right)\frac{(t-t_0)^2}{2}\tag{33}$$

should be accounted for in the expansion of eq. (2). A perturbative treatment yields adequate results for such a phase 1 Myr long since over this time span eq. (33) would amount to $\approx 5 \times 10^{-2}$. However, there is no need for detailed calculations: indeed, it can be easily noted that the radial shift after one revolution is

$$\Delta r(2\pi) \propto \left(\frac{\ddot{\mu}}{\mu}\right) \frac{a^4}{\mu}.$$
 (34)

After 1 Myr eq. (34) yields a variation of the order of 10^{-9} AU, which is clearly negligible.

Since the approximate calculations of other researchers often refer to circular orbits, it is interesting to consider also such limiting case in which other nonsingular osculating orbital elements must be adopted. The eccentricity and the pericentre lose their meaning: thus, it is not surprising that eq. (12), although formally valid for $e \to 0$, yields a meaningless result, i.e. the eccentricity would become negative. Instead, the semimajor axis is still valid and eq. (9) predicts that $\langle \dot{a} \rangle = 0$ for $e \to 0$. The constancy of the osculating semimajor axis is not in contrast with the true trajectory, as clearly showed by Figure 2. Again, the true orbital period is larger than the Keplerian one which, contrary to the eccentric case, remains fixed. The radial shift per revolution is

$$\Delta r(2\pi)|_{e=0} = -\frac{\pi \dot{\mu}}{2n^3 a^2}.$$
 (35)

3 The general relativistic case

The field equations of general relativity are non-linear, but in the slow-motion ($\overrightarrow{\beta} = \mathbf{v}/c \ll 1$) and weak-field

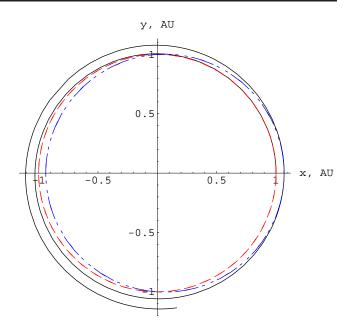


Fig. 2 Black continuous line: true trajectory obtained by numerically integrating the perturbed equations of motion in Cartesian coordinates over 2 years; the disturbing acceleration of eq. (2) has been adopted. The planet starts from a point on the x axis. Just for illustrative purposes a mass loss rate of the order of 10^{-2} yr⁻¹ has been adopted for the Sun; for the planet initial conditions corresponding to a = 1 AU, e = 0.0 have been chosen. Red dashed line: unperturbed Keplerian circle at $t = t_0$. Blue dash-dotted line: osculating Keplerian circle after the first x axis crossing. As can be noted, its semimajor axis and eccentricity are equal to those of the initial unperturbed circle. Note also that after 2 years the planet has not yet reached the x axis as it would have done in absence of mass loss.

 $(U/c^2 \ll 1)$ approximation they get linearized resembling to the linear equations of the Maxwellian electromagnetism; here v and U are the magnitudes of the typical velocities and the gravitational potential of the problem under consideration. This scenario is known as gravitoelectromagnetism (Mashhoon 2001, 2007). In this case the space-time metric is given by

$$ds^{2} = \left(1 - 2\frac{\Phi}{c^{2}}\right)c^{2}dt^{2} + \frac{4}{c}\left(\mathbf{H}\cdot d\mathbf{r}\right)dt - \left(1 + 2\frac{\Phi}{c^{2}}\right)\delta_{ij}dx^{i}dx^{j}, \tag{36}$$

where, far from the source, the dominant contributions to the gravitoelectromagnetic potentials can be expressed as

$$\Phi = \frac{\mu}{r}, \ \mathbf{H} = \frac{G \mathbf{J} \times \mathbf{r}}{c r^3}.$$
 (37)

Here **J** is the proper angular momentum of the central body of mass M and r is so that $r \gg GM/c^2$ and $r \gg J/(Mc)$; c is the speed of light in vacuum.

For a non-stationary source the geodesic equations of motion yield (Bini et al. 2008), among other terms, $-\beta^{i}(3-\beta^{2})\Phi_{,0}$, i=1,2,3 which, to order $\mathcal{O}(c^{-2})$, reduces to

$$\mathbf{A} = -3\frac{\dot{\mu}}{c^2}\frac{\mathbf{v}}{r} = -3\frac{GM}{c^2}\left(\frac{\dot{G}}{G} + \frac{\dot{M}}{M}\right)\frac{\mathbf{v}}{r}.$$
 (38)

For $\dot{\mu} < 0$ such a perturbing acceleration is directed along the velocity of the test particle. Although of no practical interest, being of the order of 10^{-24} m s⁻² in the case of a typical Sun-planet system with $\dot{M}/M = -9 \times 10^{-14} \ \rm yr^{-1}$, we will explicitly work out the orbital effects of eq. (38); the effects of the temporal variations of **J** have already been worked out elsewhere (Iorio 2002; Bini et al. 2008).

Also in this case we will use the Gauss perturbative case. Since the radial and transverse components of the unperturbed velocity are

$$v_r = \frac{nae\sin f}{\sqrt{1 - e^2}},\tag{39}$$

$$v_t = \frac{na(1 + e\cos f)}{\sqrt{1 - e^2}},\tag{40}$$

the radial and transverse components of eq. (38), evaluated onto the unperturbed Keplerian orbit, are

$$A_r = -\frac{3\dot{\mu}}{c^2} \frac{ne\sin E}{(1 - e\cos E)^2},\tag{41}$$

$$A_t = -\frac{3\dot{\mu}}{c^2} \frac{n\sqrt{1 - e^2}}{(1 - e\cos E)^2}.$$
 (42)

After lengthy calculations they yield

$$\left\langle \frac{da}{dt} \right\rangle = -\frac{6\dot{\mu}}{c^2} \left(\frac{2}{\sqrt{1 - e^2}} - 1 \right),\tag{43}$$

$$\left\langle \frac{de}{dt} \right\rangle = \frac{3\dot{\mu}\mu}{c^2 a^4 e} (2 - e) \left(1 - \frac{1}{\sqrt{1 - e^2}} \right). \tag{44}$$

Contrary to the classical case, now both the osculating semimajor axis and the eccentricity increase for $\dot{\mu} < 0$. It turns out that the pericentre and the mean anomaly do not secularly precess. Also in this case the inclination and the node are not affected because $A_{\nu} = 0$.

The qualitative features of the motion with the perturbation of eq. (38) are depicted in Figure 3 in which the magnitude of the relativistic term has been greatly enhanced for illustrative purposes.

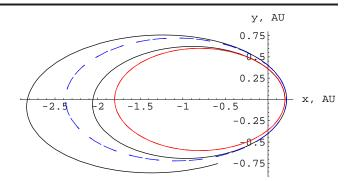


Fig. 3 Black continuous line: true trajectory obtained by numerically integrating over 3 years the equations of motion perturbed by eq. (38). The planet starts from the perihelion on the x axis. Just for illustrative purposes a factor $-3\mu/c^2$ of the order of 5×10^{-2} AU yr⁻¹ has been adopted for the Sun; for the planet initial conditions corresponding to a=1 AU, e=0.8 have been chosen. Red dashed line: unperturbed Keplerian ellipse at $t=t_0=t_p$. Blue dash-dotted line: osculating Keplerian ellipse after the first perihelion passage. As can be noted, its semimajor axis and eccentricity are larger than those of the initial unperturbed ellipse.

4 Discussion of other approaches

Here we will briefly review some of the results obtained by others by comparing with ours.

Hadjidemetriou (1963) uses a tangential perturbing acceleration proportional to the test particle's velocity v,

$$\mathbf{A} = -\frac{1}{2} \left[\frac{\dot{\mu}}{\mu(t)} \right] \mathbf{v},\tag{45}$$

and a different perturbative approach by finding that, for a generic mass loss, the semimajor axis secularly increases and the eccentricity remains constant. In fact, with the approach followed here it would be possible to show that, to first order in $(\dot{\mu}/\mu)(t-t_0)$, $\langle \dot{a} \rangle = -(\dot{\mu}/\mu)a$ and $\langle \dot{e} \rangle = 0$ and that the true orbit is expanding, although in a different way with respect to eq. (2) as depicted by Figure 4 in which the magnitude of the mass-loss has been exaggerated for better showing its orbital effects. However, it must be noted that a term like eq. (45) is inadmissible in any relativistic theory of gravitation because it violates the Lorentz invariance. Indeed, this fact is explicitly shown for general relativity by Bini et al. (2008) where the full equations of motion of a test particle in a non-stationary gravitoelectromagnetic field are worked out (see, eq. (14) of (Bini et al. 2008)). In deriving them it is admitted that, in general, $\Phi = \Phi(t, \mathbf{r})$, but no gravitoelectric terms like eq. (45) occur. Instead, eq. (2) is compatible with eq. (14) of (Bini et al. 2008).

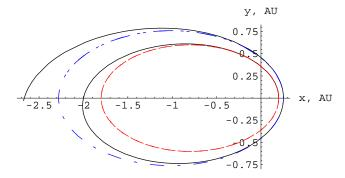


Fig. 4 Black continuous line: true trajectory obtained by numerically integrating the perturbed equations of motion in Cartesian coordinates over 2 years; the disturbing acceleration of eq. (45) has been used. The planet starts from the perihelion on the x axis. Just for illustrative purposes a mass loss rate of the order of 10^{-1} yr⁻¹ has been adopted for the Sun; for the planet initial conditions corresponding to a=1 AU, e=0.8 have been chosen. Red dashed line: unperturbed Keplerian ellipse at $t=t_0=t_p$. Blue dash-dotted line: osculating Keplerian ellipse after the first perihelion passage. As can be noted, its semimajor axis is larger than that of the initial unperturbed ellipse, while the eccentricity remained constant. Note also that after 2 years the planet has not yet reached the perihelion as it would have done in absence of mass loss.

Schröder & Smith (2008) try to derive the orbital expansion by means of equations valid, instead, for orbits with constant radius only, i.e. $v^2/r = \mu(t)/r^2$ and L = vr. Then, they assume that non only v but also r vary and put $v(t) = \sqrt{\mu(t)/r}$, which is, instead, valid for circular orbits of constant radius only, into L = v(t)r(t) = vr getting $\mu(t)r(t) = \mu r$, where in our notation r and μ refers to the initial epoch t_0 .

Noerdlinger (2008), following Jeans (1961) and Kevorkian & Cole (1996), assumes for the variation of a quantity identified by him with the semimajor axis the following expression

$$a(t)\mu(t) = a\mu: (46)$$

thus, his semimajor axis gets larger. Note that such an equation is the same obtained by Schröder & Smith (2008). By assuming a variation of μ linear in time eq. (46) would yield an increase of a according to

$$\dot{a} = -\left(\frac{\dot{\mu}}{\mu}\right)a > 0; \tag{47}$$

cfr. with our eq. (9). As a consequence of the constancy of $L^2 = \mu(t)a(t)[1 - e(t)^2]$ and of eq. (46) he obtains that the eccentricity remains constant, i.e.

$$\dot{e} = 0; \tag{48}$$

cfr. with our eq. (12). Moreover, another consequence of eq. (46) obtained by Noerdlinger (2008) is that the Keplerian period increases as

$$\frac{P^{\text{Kep}}(t)}{P^{\text{Kep}}} = \left[\frac{\mu}{\mu(t)}\right]^2;\tag{49}$$

cfr. with our eq. (21). Should the quantities dealt with by Noerdlinger are to be identified with the usual osculating Keplerian elements, his results would be incompatible with the real dynamics of a test particle in the field of a linearly mass-losing body, as we have shown. The quantity obtained by us which exhibits the closest resemblance with eq. (47) seems to be the secular variation of r for e=0; indeed, from eq. (31) it can be obtained

$$\left\langle \frac{dr}{dt} \right\rangle_{e=0} = -\frac{1}{4} \left(\frac{\dot{\mu}}{\mu} \right) a > 0. \tag{50}$$

Apart from matters of interpretation, the quantitative results are different. Indeed, we obtain for the Earth a secular variation of the semimajor axis of -2×10^{-4} m yr⁻¹ and a shift in the radial position along the fixed line of the apsides of $+3 \times 10^{-3}$ m yr⁻¹, while Noerdlinger (2008) gets a secular rate of his semimajor axis, identified with the Astronomical Unit, of about $+1 \times 10^{-2}$ m yr⁻¹. Note that Noerdlinger uses for the Sun $\dot{M}/M = 9 \times 10^{-14}$ yr⁻¹ as in the present work.

Krasinsky & Brumberg (2004) deal, among other things, with the problem of a mass-losing Sun in the framework of the observed secular increase of the Astronomical Unit for which, starting with an equation of motion like eq. (2), they obtain an equation like eq. (47). A mass-loss rate of $3 \times 10^{-14} \text{ yr}^{-1}$, considered somewhat underestimated by Noerdlinger (Noerdlinger 2008), yields an increase of the Astronomical Unit of $3 \times 10^{-3} \text{ m yr}^{-1}$.

Concerning the observationally determined increase of the Astronomical Unit, more recent estimates from processing of huge planetary data sets by Pitjeva point towards a rate of the order of 10^{-2} m yr⁻¹ (Pitjeva 2005, 2008). It may be noted that our result for the secular variation of the terrestrial radial position on the line of the apsides would agree with such a figure by either assuming a mass loss by the Sun about one order of magnitude larger than the assumed -9×10^{-14} yr^{-1} or, by retaining it, a decrease of the Newtonian gravitational constant $\dot{G}/G \approx -3 \times 10^{-13} \text{ yr}^{-1}$. Such a value for the temporal variation of G is compatible with the present-day results from Lunar Laser Ranging (Williams et al. 2004) $\dot{G}/G = (4 \pm 9) \times 10^{-13} \text{ yr}^{-1}$. This possibility is envisaged by Williams et al. (2007) which use $\dot{a}/a = -\dot{G}/G$ by speaking about a small radial drift of $-(6 \pm 13) \times 10^{-2}$ m yr⁻¹ in an orbit at 1 AU. Incidentally, let us note that should we identify the variation of AU with our secular radial shift of the perihelion position along the fixed line of the apsides, its value of the order of mm yr⁻¹ would avoid, at least in the near future, the problems of redefining the AU raised by Noerdlinger (2008) because the present-day realistic accuracy in determining it from observational data sets about 1 cy long is of the order of 1 m.

gravitoelectromagnetism which predicts a perturbing gravitoelectric tangential force proportional to \mathbf{v}/r . We found that both the semimajor axis and the eccentricity secularly increase; the other Keplerian elements remain constant. Such effects are completely negligible in the present and future evolution of the Solar System.

5 Conclusions

Resuming our results, we, first, started in the framework of the Newtonian dynamics by using a radial perturbing acceleration linear in time and straightforwardly treated it with the standard Gaussian scheme. We found that the semimajor axis a, the eccentricity eand the mean anomaly \mathcal{M} secularly decrease while the argument of pericentre ω remains unchanged. Moreover, the Keplerian period P^{Kep} , no longer coincident with the apsidal period P which turns out to be larger, decreases. The radial distance from the central body, taken on the fixed line of the apsides, experiences a secular increase Δr . For the Earth such an effect amounts to about 3 mm yr^{-1} . By numerically integrating the equations of motion in Cartesian coordinates we found that the real orbital path expands after every revolution, the line of the apsides does not change and the apsidal period is larger than the unperturbed Keplerian one. We have also clarified that such results are not in contrast with those analytically obtained for the Keplerian orbital elements which, indeed, refer to the osculating ellipses approximating the true trajectory at each instant. Then we applied our results to the evolution of the Sun-Earth system in the distant future with particular care to the phase in which the Sun, moved to the RGB of the HR, will expand up to 1.20 AU in order to see if the Earth will avoid to be engulfed by the expanded solar photosphere. Our answer is negative because, even considering a small acceleration in the process of the solar mass-loss, it turns out that at the end of such a dramatic phase lasting about 1 Myr the perihelion distance will have increased by only $\Delta r \approx 10^{-2}$ AU, contrary to the estimates by Schröder & Smith (2008) who argue an increment of about 0.5 - 0.6 AU. In the case of a circular orbit, the osculating semimajor axis remains unchanged, as confirmed by a numerical integration of the equations of motion which also shows that the true orbital period increases and is larger than the unperturbed Keplerian one which remains fixed. Finally, we computed the orbital effects of a secular variation of the Sun's mass in the framework of the general relativistic linearized

References

Armellini G., 1935, The Observatory, 58, 158

Bini D., Cherubini C., Chicone, C., Mashhoon B., 2008, arXiv:0803.0390v1 [gr-qc]

Deprit A., 1983, Celest. Mech., 31, 1

Hadjidemetriou J.D., 1963, Icarus, 2, 440

Hadjidemetriou J.D., 1966, Icarus, 5, 34

Iorio L., 2002, IJMPD, 11, 781

Jeans J.H., 1924, MNRAS, 85, 2

Jeans J.H., 1961, Astronomy and Cosmogony, Dover, New York

Jin W., Imants P., Perryman M., eds, 2008, A Giant Step: from Milli- to Micro-arcsecond Astrometry. Proceedings of the IAU Symposium 248, 2007, Cambridge University Press, Cambridge

Kevorkian J., Cole J.D., 1996, Multiple Scale and Singular Perturbation Methods, Springer, New York & Berlin

Klioner S.A., 2008, AA, 478, 951

Krasinsky G.A., Brumberg V.A., 2004, Celest. Mech. Dyn. Astron., 90, 267

Mashhoon B., 2001, in Pascual-Sánchez J.-F., Floría L., San Miguel A., Vicente F., eds, Reference Frames and Gravitomagnetism, World Scientific, Singapore, pp. 121-132

Mashhoon B., 2007, in Iorio L., ed, Measuring Gravitomagnetism: A Challenging Enterprise, NOVA, Hauppauge, pp. 29-39

Noerdlinger P.D., 2008, arXiv:0801.3807v1 [astro-ph]

Oskay W.H. et al., 2006, PRL, 97, 020801

Pitjeva E.V., 2005, cited by Standish, E.M., in Kurtz D.W. ed, Transits of Venus: New Views of the Solar System and Galaxy. Proceedings IAU Colloquium 196, 2004, Cambridge University Press, Cambridge, p. 177

Pitjeva E.V., 2008, personal communication to P. Noerdlinger

Roy A. E., 2005, Orbital motion. Fourth edition, Institute of Physics, Bristol

Schröder K.P., Smith R.C., 2008, MNRAS, 386, 155

Standish E.M., 2005, in Kurtz D.W., ed, Transits of Venus: New Views of the Solar System and Galaxy. Proceedings of the IAU Colloquium 196, 2004, Cambridge University Press, Cambridge, pp. 163-179

Williams J.G., Turyshev S.G., Boggs D.H., 2004, PRL, 93, 261101

Williams J.G., Turyshev S.G., Boggs D.H., 2007, PRL, 98, 059002